AGENDA IRVINE RANCH WATER DISTRICT BOARD OF DIRECTORS REGULAR MEETING

September 24, 2012

PLEDGE OF ALLEGIANCE

CALL TO ORDER 5:00 P.M., Board Room, District Office

15600 Sand Canyon Avenue, Irvine, California

ROLL CALL Directors Reinhart, LaMar, Swan, Withers and President Matheis

NOTICE

If you wish to address the Board on any item, including Consent Calendar items, please file your name with the Secretary. Forms are provided on the lobby table. Remarks are limited to five minutes per speaker on each subject. Consent Calendar items will be acted upon by one motion, without discussion, unless a request is made for specific items to be removed from the Calendar for separate action.

COMMUNICATIONS TO THE BOARD

- 1. A. Written:
 - B. Oral: Mrs. Joan Irvine Smith relative to the Dyer Road Wellfield.
- 2. ITEMS RECEIVED TOO LATE TO BE AGENDIZED

Recommendation: Determine that the need to discuss and/or take immediate action on item(s) introduced come to the attention of the District subsequent to the agenda being posted.

CONSENT CALENDAR Resolution No. 2012-40 Items 3-7

3. MINUTES OF REGULAR BOARD MEETING

Recommendation: That the minutes of the September 10, 2012 Regular Board Meeting be approved as presented.

4. RATIFY/APPROVE BOARD OF DIRECTORS' ATTENDANCE AT MEETINGS AND EVENTS

Recommendation: That the Board ratify/approve the meetings and events for Steven LaMar, Mary Aileen Matheis, Douglas Reinhart, Peer Swan and John Withers.

CONSENT CALENDAR - Continued

Resolution No. 2012-40

Items 3-7

5. DISTRICT STRATEGIC MEASURES DASHBOARD

Recommendation: That the Board receive and file the Strategic Measures Dashboard and Information items.

6. <u>AUGUST 2012 FINANCIAL REPORTS</u>

Recommendation: That the Board receive and file the Treasurer's Investment Summary Report and the Monthly Interest Rate Swap Summary for August 2012; approve the August 2012 Summary of Payroll ACH payments in the total amount of \$1,363,244.60, and approve the August 2012 Accounts Payable Disbursement Summary of Warrants Nos. 331996 through 332971, workers' compensation distributions, wire transfers, payroll withholding distributions and voided checks in the total amount of \$20,589,023.20.

7. REIMBURSEMENT AGREEMENT WITH SHEA BAKER RANCH ASSOCIATES

Recommendation: That the Board authorize the General Manager to execute a Reimbursement Agreement with Shea Baker Ranch Associates for the construction of capital facilities for a total estimated cost of \$647,900.

OTHER BUSINESS

8. CLOSED SESSION

CONFERENCE WITH LABOR NEGOTIATORS - Government Code Section 54957.6. Agency Designated Representatives: Paul Cook, Janet Wells, Jim Payne and Jim Moss. Employee Organization: Irvine Ranch Water District Employees Association

OPEN SESSION

ACTION CALENDAR

9. <u>MEMORANDUM OF UNDERSTANDING WITH THE IRVINE RANCH WATER DISTRICT EMPLOYEES ASSOCIATION</u>

Recommendation: That the Board authorize the General Manager to execute the Memorandum of Understanding between Irvine Ranch Water District and the Irvine Ranch Water District Employees Association (IRWDEA), subject to non-substantive changes.

ACTION CALENDAR - Continued

10. FINAL RESOLUTION TO AMEND CALPERS CONTRACT

Recommendation: That the Board adopt a final resolution to approve an Amendment to Contract between the Board of Administration California Public Employees Retirement System (CalPERS) and the Board of Directors of Irvine Ranch Water District.

Reso No. 2012-

11. 2013 MEDICAL INSURANCE COVERAGE RENEWAL

Recommendation: That the Board authorize the continuance of the District's health care coverage with CalPERS for the calendar year 2013 and approve changes in employee contribution levels as recommended.

12. ON-CALL CONSTRUCTION INSPECTION SERVICES

Recommendation: That the Board authorize the General Manager to execute a Professional Services Agreement with AndersonPenna in the amount of \$400,000 for on-call construction inspection services.

13. <u>POTABLE WATER SYSTEM HYDRAULIC MODEL CONSULTANT SELECTION</u>

Recommendation: That the Board authorize a budget increase to the FY 2012-13 Capital Budget for project 11384 (1095) by \$66,000, from \$401,500 to \$467,500; approve an Expenditure Authorization in the amount of \$467,500 for project 11384 (1095); and authorize the General Manager to execute a Professional Services Agreement with AKM Consulting Engineers in the amount of \$359,690 for development of the potable water system hydraulic model, project 11384 (1095).

14. WELLS 21 AND 22 DESALTER CONTRACT CHANGE ORDER

Recommendation: That the Board approve an Expenditure Authorization in the amount of \$1,659,600 and approve Contract Change Order No. 17 in the amount of \$302,496 to Pascal & Ludwig Constructors for the Wells 21 and 22 Desalter, project 10286 (1081).

OTHER BUSINESS - Continued

Pursuant to Government Code Section 54954.2, members of the Board of Directors or staff may ask questions for clarification, make brief announcements, make brief reports on his/her own activities. The Board or a Board member may provide a reference to staff or other resources for factual information, request staff to report back at a subsequent meeting concerning any matter, or direct staff to place a matter of business on a future agenda. Such matters may be brought up under the General Manager's Report or Directors' Comments.

OTHER BUSINESS - Continued

| 15. | A. | General Manager's Repo | rt |
|-----|----|------------------------|----|
| | | | |

- B. Directors' Comments
- C. CLOSED SESSION: Conference with Legal Counsel ANTICIPATED LITIGATION Government Code Section 54956.9 (b) (1) significant exposure to litigation concerning a claim filed by Lisa and Shawn Williams on behalf of themselves and a class of similarly situated homeowners against IRWD under the Government Tort Claims Act, on file with the District (one potential case)
- D. Adjourn

Availability of agenda materials: Agenda exhibits and other writings that are disclosable public records distributed to all or a majority of the members of the Irvine Ranch Water District Board of Directors in connection with a matter subject to discussion or consideration at an open meeting of the Board of Directors are available for public inspection in the District's office, 15600 Sand Canyon Avenue, Irvine, California ("District Office"). If such writings are distributed to members of the Board less than 72 hours prior to the meeting, they will be available from the District Secretary of the District Office at the same time as they are distributed to Board Members, except that if such writings are distributed one hour prior to, or during, the meeting, they will be available at the entrance to the Board of Directors Room of the District Office.

The Irvine Ranch Water District Board Room is wheelchair accessible. If you require any special disability-related accommodations (e.g., access to an amplified sound system, etc.), please contact the District Secretary at (949) 453-5300 during business hours at least seventy-two (72) hours prior to the scheduled meeting. This agenda can be obtained in alternative format upon written request to the District Secretary at least seventy-two (72) hours prior to the scheduled meeting.

September 24, 2012

Prepared and

Submitted by: L. Bonkowsl

Approved by: P. Cook

CONSENT CALENDAR

MINUTES OF REGULAR BOARD MEETING

SUMMARY:

Provided are the minutes of the September 10, 2012 Regular Board meeting for approval.

FISCAL IMPACTS:

None.

ENVIRONMENTAL COMPLIANCE:

Not applicable.

COMMITTEE STATUS:

Not applicable.

RECOMMENDATION:

THAT THE MINUTES OF THE SEPTEMBER 10, 2012 REGULAR BOARD MEETING BE APPROVED AS PRESENTED.

LIST OF EXHIBITS:

Exhibit "A" - Minutes

EXHIBIT "A"

MINUTES OF REGULAR MEETING - SEPTEMBER 10, 2012

The regular meeting of the Board of Directors of the Irvine Ranch Water District (IRWD) was called to order at 5:00 p.m. by President Matheis on September 10, 2012 in the District office, 15600 Sand Canyon Avenue, Irvine, California.

Directors Present: Matheis, LaMar, Swan, and Withers

Directors Absent: Reinhart

Also Present: General Manager Cook, Acting Director of Finance/Treasurer Jacobson, Executive Director of Operations Pedersen, Executive Director of Engineering Burton, Executive Director of Water Policy Heiertz, Director of Human Resources Wells, Director of Administrative Services Mossbarger, Secretary Bonkowski, Legal Counsel Arneson, Mr. Jim Reed, Mr. Bruce Newell, Mr. John Dayer, Ms. Kirsten McLaughlin, Mr. Wayne Clark, Mr. Don Chadd, and other members of the public and staff.

WRITTEN COMMUNICATION: None.

ORAL COMMUNICATION:

Mr. Don Chadd reported that he is a candidate for the open Board of Director position for Division 6 on the MWDOC's Board, and if elected in November, is planning to attend future IRWD Board meetings.

Mrs. Joan Irvine Smith's assistant addressed the Board of Directors with respect to the Dyer Road wellfield. She said it was her understanding that currently wells 2, 4, 5, 7, C-8, C-9, 10, 12, 15, 16 and 17 will operate in accordance with the District's annual pumping plan. Wells 1, 3, 6, 11, 13, and 14 will be off. This was confirmed by Mr. Cook, General Manager of the District.

With respect to the OCWD annexation of certain IRWD lands, on June 5, 2009, IRWD received a letter from OCWD noting that OCWD has completed the formal responses to comments they previously received on the draft program Environmental Impact Report. The letter further noted that with this task completed, OCWD has exercised its right to terminate the 2004 Memorandum of Understanding (MOU) regarding annexation. OCWD also indicated that due to the lack of progress on the annexation issue, the draft program Environmental Impact Report will not be completed. On June 8, 2009, OCWD completed the Long-Term Facilities Plan which was received and filed by the OCWD Board in July 2009. Staff has been coordinating with the City of Anaheim (Anaheim) and Yorba Linda Water District (YLWD) on their most recent annexation requests and has reinitiated the annexation process with OCWD. IRWD, YLWD and Anaheim have negotiated a joint MOU with OCWD to process and conduct environmental analysis of the annexation requests. The MOU was approved by the OCWD Board on July 21, 2010. This was confirmed by Mr. Cook.

With respect to the Groundwater Emergency Service Plan, IRWD has an agreement in place with various south Orange County water agencies, MWDOC and OCWD, to produce additional

groundwater for use within IRWD and transfer imported water from IRWD to south Orange County in case of emergencies. IRWD has approved the operating agreement with certain south Orange County water agencies to fund the interconnection facilities needed to affect the emergency transfer of water. MWDOC and OCWD have also both approved the operating agreement. This was confirmed by Mr. Cook.

CONSENT CALENDAR

General Manager Cook provided a correction on item No. 5 noting that the President and Secretary will execute the amendment on the Settlement Agreement for the El Toro Groundwater Remediation project as has been the practice on previous amendments. There being no objection, on MOTION by Swan, seconded and unanimously carried, CONSENT CALENDAR ITEMS 3 THROUGH 5 WERE APPROVED AS FOLLOWS:

3. MINUTES OF BOARD MEETING

Recommendation: That the minutes of the August 27, 2012 Regular Board Meeting be approved as presented.

4. RATIFY/APPROVE BOARD OF DIRECTORS' ATTENDANCE AT MEETINGS AND EVENTS

Recommendation: That the Board ratify/approve the meetings and events for Steven LaMar, Mary Aileen Matheis, Douglas Reinhart, John Withers and Peer Swan.

5. <u>EL TORO GROUNDWATER REMEDIATION PROJECT EXECUTION OF THIRD</u> SETTLEMENT AGREEMENT AMENDMENT

Recommendation: That the Board authorize the President and Secretary to execute the Third Amendment to the Settlement Agreement for the El Toro Groundwater Remediation project.

ACTION CALENDAR

INFORMATION TECHNOLOGY SERVICES ASSESSMENT FINDINGS, RECOMMENDATIONS, AND PROPOSED BUDGETED POSITION ADDITIONS AND CHANGES

General Manager Cook reported that in May 2010, the Board authorized the procurement of Enterprise Resource Planning (ERP) system licenses from Oracle for the replacement of the District's aged financial management and human resources systems. Mr. Cook said that based on the changes that have occurred with the implementation of Oracle technology, and the anticipated investments in utility billing and maintenance management applications, staff determined that an assessment of the information technology service delivery and staffing is needed. He said that the objective of the assessment is to provide the District with a clear definition of the staffing and skill level required to support a level of service that maximizes the return on its information technology investment. In March 2012, staff recommended that the

Page 2 September 10, 2012

District retain a consultant to conduct an Information Technology (IT) Assessment, with an emphasis on the District's evolving Oracle technical environment as well as anticipated investments in utility billing and enterprise asset management applications.

Using a PowerPoint presentation, Director of Administrative Services Mossbarger provided an overview of the Information Technology Services Assessment findings by Pacific Technologies, Inc. (PTI) which included an assessment on the IT staffing levels, skills, and service delivery structure. Mr. Mossbarger reported that PTI's findings are that the District is not well positioned to support the shift to a packaged software environment; the District is understaffed and is missing some of the skills required to support its targeted, commercial off-the-shelf (COTS) software architecture; and there is a lack of District-wide IT governance. He said that its recommendation include adding three full-time employees over time to support District software applications; developing a detailed succession plan and training, recruiting and/or contracting personnel to fill IT skill gaps; establishing an IT service desk supported by modern help desk automation; introducing a more structured approach – without imposing more overhead – to IT governance at the District; and adding information technology as a quarterly agenda item for the District's senior staff meetings and utilizing this forum to address key decisions (e.g., scope boundaries for the new EAM) and policy setting (e.g., adoption of cloud-based technologies).

Director Swan reported that this item was reviewed and approved by the Finance and Personnel Committee on September 4, 2012. Director Withers suggested that a future item be submitted to the Finance and Personnel Committee relative to key milestones as well as a listing of accomplishments. On MOTION by Swan, seconded and unanimously carried, THE BOARD APPROVED THE ADDITION OF THREE FULL-TIME REGULAR POSITIONS, TWO POSITION UPGRADES, AND ONE TITLE CHANGE; AUTHORIZED AN INCREASE OF \$291,000 FOR SALARY AND BENEFITS TO THE CURRENT FISCAL YEAR 2012-13 OPERATING BUDGET; AND ADOPTED THE FOLLOWING RESOLUTION BY TITLE:

RESOLUTION NO. 2012-38

RESOLUTION OF THE BOARD OF DIRECTORS
OF IRVINE RANCH WATER DISTRICT,
RESCINDING RESOLUTION NO. 2012-22 AND
ESTABLISHING A REVISED SCHEDULE OF POSITIONS
AND SALARY RATE RANGES

ENTERPRISE RESOURCES PLANNING SYSTEM IMPLEMENTATION UPDATE, CONSULTANT VARIANCE AND EXPENDITURE AUTHORIZATION APPROVALS

General Manager Cook reported that the District is currently operating the first wave of implementation of the Oracle Enterprise Resource Planning (ERP) software which focuses on financial management and human resources as well as the second wave which focuses on payroll, employee self-service and benefits administration. Mr. Cook said that the ERP system is now functioning on a transactional basis and that it has resolved many stabilization issues and continues to work toward optimization through business intelligence and reporting capabilities to achieve the District's expected results.

Page 3 September 10, 2012

Assistant Controller Smithson reported that AST Corporation is the system's implementation consultant engaged by the District in August 2010 to design and implement Waves 1 and 2 in the sum of \$3,425,440. In February 2011, the Board approved Variance No. 1 in the sum of \$401,874 to implement hardware and software to ensure high-availability of the ERP system so that system users would not be impacted by a computer failure as well as a comprehensive data protection, data availability, and disaster recovery solution for the Oracle database. In November 2011 the Board approved a second variance in the sum of \$486,500 to provide additional Waves 1 and 2 stabilization services working with District staff and Oracle on various transactional items as well as the design and implementation of additional data elements and dashboard reporting for the Oracle Business Intelligence system which will ultimately become the primary source of reporting on financial and other data.

Mr. Smithson said that the District currently requires variances to both existing AST contracts for additional services which include: 1) Variance No. 2 in the sum of \$84,000 for Remote Managed Services will provide additional resources to resolve Oracle application and database issues as well as working with the staff to achieve consistent database optimization; and 2) Variance No. 3 in the total sum of \$136,000 for implementation services to provide additional Wave 1 and Wave 2 stabilization services to work with staff and Oracle on various transactional items; and.

Director Swan reported that this item was reviewed and approved by the Finance and Personnel Committee on September 4, 2012. On <u>MOTION</u> by Swan, seconded and unanimously carried, THE BOARD APPROVED VARIANCE NO. 2 WITH AST CORPORATION FOR ITS REMOTE MANAGED SERVICES CONTRACT IN THE AMOUNT OF UP TO \$84,400; APPROVED VARIANCE NO. 3 WITH AST CORPORATION FOR IMPLEMENTATION SERVICES IN THE AMOUNT OF UP TO \$136,100; APPROVED EXPENDITURE AUTHORIZATIONS FOR PROJECTS 1278 AND 1660, IN THE SUM OF \$110,000 EACH; AND APPROVED ADDITIONS TO THE FY 2012-13 CAPITAL BUDGET FOR PROJECTS 1278 AND 1660, IN THE SUM OF \$110,000 EACH.

REVISED PERSONNEL POLICIES AND PROCEDURES

General Manager Cook reported that staff has developed the Personnel Policies and Procedures to consistently address personnel-related issues at the District. Mr. Cook said that to keep current with state and federal law, implement best practices in administering Human Resource policies, and correctly reflect practices in conducting District business, it is necessary to update these policies periodically. He said that staff recommends that the Board adopt a resolution establishing revised personnel policies and rescinding Resolution No. 2011-28 dated September 12, 2011 which includes changes to the following policies: Policy No. 2 – General Policies Policy No. 8 – Salary; Policy No. 18 – Vacation; Policy No. 33 – Injury and Illness Prevention Program; Policy No. 34 – Employee Personal Computer Purchase Plan; Policy No. 36 – Performance Recognition Program; Policy No. 37 – Commuter Trip Reduction (Ridesharing) Plan; Policy No. 38 – Safety Shoe and Prescription Safety Eyewear; Policy No. 41 – Flexible Advantage Plan; and Policy No. 45 – Conflict of Interest.

Page 4 September 10, 2012

Mr. Cook said the revision to Policy No. 36 – Performance Recognition Program is included in this resolution revising the above-mentioned policies which has been the subject of multiple discussions at past Board and Finance and Personnel Committee meetings. New language is being proposed for Policy No. 36 to clarify how this policy is administered by staff.

Director Swan reported that this item was reviewed by the Finance and Personnel Committee on September 4, 2012 and that all of the policies were recommended for the Board's approval with the exception of Policy No. 36 - Performance Recognition Awards. He provided an overview of how he would like to see the policy managed with oversight by the Board prior to distribution before the end of the fiscal year or that no single award exceed \$1,000. Director LaMar reported that there was a discussion at the Committee meeting and he believes it is the Board's role to set policy with the General Manager distributing the awards accordingly. Director Withers concurred with Director LaMar's position. Following discussion, and on MOTION by LaMar, seconded and carried (LaMar, Matheis, and Withers voting aye, Swan voting no but stated that he supported all of the policies with the exception of Policy No. 36, and Reinhart absent), THE BOARD ADOPTED THE FOLLOWING RESOLUTION BY TITLE:

RESOLUTION NO. 2012-39

RESOLUTION OF THE BOARD OF DIRECTORS OF IRVINE RANCH WATER DISTRICT, RESCINDING RESOLUTION NO. 2011-28 AND ESTABLISHING REVISED PERSONNEL POLICIES (FOR POLICY NOS. 2, 8, 18, 33, 34, 36, 37, 38, 41, AND 45)

ESTABLISHING CONNECTION FEES IN IMPROVEMENT DISTRICTS 184/284

General Manager Cook reported that the District will need to establish and adopt a connection fee for redevelopment in Improvement Districts (IDs) 184/284 for a commercial development that will be converting to a residential development in the Foothill Ranch area (Project).

Assistant Controller Smithson reported that a property owner within IDs 184/284 is converting the property from a commercial to a residential development and has requested a connection fee for this redevelopment which represents a credit for the initial connection fee paid and addresses the increased demands identified in the development. Mr. Smithson said that the Foothill Ranch development is unique in that an agreement was executed in 1988 with the District that provided for the developer to pay 50% of the "Project" cost as identified in the Plan of Works. The agreement also called for 50% of any remaining funds to be returned to the developer 30 days after acceptance by IRWD of all components of the Project. In February 2002, an agreement was reached with the Foothill Ranch company that reimbursed the developer \$800,000 and entitled the District to utilize the collection of connection fees, user rates, standby or acreage assessments and any other fees or charges permitted by law to provide funding for future capital costs. The reimbursement utilized the cash runs to identify fund balances at ultimate development to identify a sharing of the remaining balance.

The District has previously had redevelopment conversions from commercial to residential in other IDs. When proof of the initial connection fee was available, credit for the demands already

Page 5 September 10, 2012

funded was taken into consideration. Because these IDs are unique, staff recommends establishing a connection fee for the commercial IDs of the Foothill Ranch development.

Mr. Smithson reviewed factors that play a significant role in the generation of the proposed residential redevelopment rate in IDs 184/284. Because the connection fee was for the Project, the contribution will be allocated to all parcels based on their demand requirements.

Director Swan reported that this item was presented to the Finance and Personnel Committee on September 4, 2012. Following an inquiry by Director Swan relative to regional allocations, on <u>MOTION</u> by Swan, seconded by LaMar, THIS ITEM IS CONTINUED FOR DISCUSSION AT THE OCTOBER 2, 2012 FINANCE AND PERSONNEL COMMITTEE.

<u>OPERATIONS CENTER CHILLER REPLACEMENT – EXPENDITURE AUTHORIZATIONS AND CONSTRUCTION AWARD</u>

Executive Director of Operations Pedersen reported that the 18 year-old chiller unit for the Operations Center is nearing the end of its service life as it has suffered numerous refrigerant leaks on three of the four integrated compressors, and multiple repairs have been required on the two copper inlet supply lines and the heat exchanger tubing. Mr. Pedersen said that the proposed replacement chiller increases the building's cooling capacity to 170 tons, and substitutes two modern energy efficient screw compressors for the existing four reciprocating compressors which will result in an energy savings of 633 kilowatt-hours per year. In addition, the replacement chiller will qualify for a one-time rebate of \$2,700 from the Southern California Edison Business Solutions Program.

Mr. Pedersen said that staff invited four contractors with suitable heating, ventilation and air conditioning experience to submit bids for the project. Three contractors submitted bids: Ram Air Engineering, Inc., Mesa Energy Systems, Inc. and Air Control Systems, Inc. The apparent low bidder is Air Control Systems, Inc. with a bid of \$205,800. Air Control Systems, Inc. has 34 years of experience handling heat, ventilation and air conditioning projects and is well qualified for the project. On MOTION by LaMar, seconded and unanimously carried, THE BOARD APPROVED EXPENDITURE AUTHORIZATIONS IN THE AMOUNTS OF \$114,600 FOR PROJECT 11588 (1316), \$109,600 FOR PROJECT 21588 (1499) AND \$25,000 FOR PROJECT 31588 (1319) AND AUTHORIZED THE GENERAL MANAGER TO EXECUTE A CONSTRUCTION CONTRACT WITH AIR CONTROL SYSTEMS, INC. IN THE AMOUNT OF \$205,800 FOR THE OPERATIONS CENTER CHILLER REPLACEMENT PROJECTS 11588 (1316), 21588 (1499) AND 31588 (1319).

GENERAL MANAGER'S REPORT

General Manager Cook reported that as mentioned in last week's Weekly Report to the Board, the alternative IRWD Logo design which was trademarked in 2007 will be expiring soon, and staff will forego reregistering it.

Mr. Cook reminded the Board of the upcoming September 21, 2012 Strategic Planning Workshop.

September 10, 2012

He further said that he will be traveling to Bakersfield with staff on Wednesday relative to groundwater recharge matters.

DIRECTORS' COMMENTS

Director LaMar reported on his attendance at a recent MWDOC Board meeting with an update by Mr. Jeff Kightlinger on the Bay Delta as well as a WACO meeting.

Director Swan reported on his attendance at a WACO meeting. He further reported on his attendance at a MWDOC/OCWD Joint Committee meeting and noted discussion on the Bay Delta Conservation Plan.

Director Matheis said she is looking forward to attending the upcoming CSDA conference in San Diego this month.

CLOSED SESSION

President Matheis said that a Closed Session will be held as follows:

CONFERENCE WITH LABOR NEGOTIATORS – Government Section 54957.6. Agency Designated Representatives: Paul Cook, Janet Wells, Jim Moss and Jim Payne. Employee Organization: Irvine Ranch Water District Employees Association

OPEN SESSION

Following the Closed Session, the meeting was reconvened with Directors Swan, LaMar, and Matheis present (Director Withers left at 7:00 p.m.) and Reinhart absent. No action was reported.

ADJOURNMENT

President Matheis adjourned the meeting.

Approved and signed this 24th day of September, 2012.

| President, IRVINE RANCH WATER DISTRICT | |
|----------------------------------------|--|
| | |
| | |
| Secretary, IRVINE RANCH WATER DISTRICT | |

| APPROVED AS TO FORM: |
|----------------------|
|----------------------|

Legal Counsel - Bowie, Arneson, Wiles and Giannone

September 24, 2012

Prepared and

Submitted by: N. Savedra

Approved by: P. Cook

CONSENT CALENDAR

RATIFY/APPROVE BOARD OF DIRECTORS' ATTENDANCE AT MEETINGS AND EVENTS

SUMMARY:

Pursuant to Resolution 2006-29 adopted on August 28, 2006, approval of attendance of the following events and meetings are required by the Board of Directors.

Events/Meetings

| Ctorron | LaMon |
|---------|-------|
| Steven | Lamar |

| 10/11/12 | CORO Los Angeles-4 th Annual Water Conference |
|----------|----------------------------------------------------------|
| 10/26/12 | CUWA/CMUA Urban Water Forum, Sacramento, CA |
| 11/02/12 | NWRI The Clarke Prize Conference |

Mary Aileen Matheis

| 9/18/12 | Monthly meeting with Paul Cook regarding District activities |
|-------------|--------------------------------------------------------------|
| 11/02/12 | NWRI The Clarke Prize Conference |
| 10/29-30/12 | CalDesal Annual Desalination Conference, Irvine, CA |
| 12/12-14/12 | CRWUA Annual Conference |

Douglas Reinhart

| 9/19/12 | ACWA Regions 8, 9 & 10 Briefing, Irvine, CA |
|-------------|---------------------------------------------------------------------|
| 9/26/12 | Nine South County Agencies Meeting at Moulton Niguel Water District |
| 10/29-30/12 | CalDesal Annual Desalination Conference, Irvine, CA |
| 12/12-14/12 | CRWUA Annual Conference |

Peer Swan

| 9/25/12 | ACWA Integrated Water Management Planning Session, Sacramento |
|-------------|---------------------------------------------------------------|
| 9/26/12 | MWD-Southern California Water Dialogue Meeting |
| 10/19/12 | ACWA Region 9 & 10 Joint Program Seminar |
| 12/12-14/12 | CRWUA Annual Conference |
| | |

John Withers

| 10/11/12 | CORO Los Angeles-4 th Annual Water Conference |
|----------|----------------------------------------------------------|
| 10/19/12 | ACWA Region 9 & 10 Joint Program Seminar |
| 11/02/12 | NWRI The Clarke Prize Conference |

September 24, 2012

Prepared and Submitted by: Various Approved by: Paul Cook / Col.

CONSENT CALENDAR

DISTRICT STRATEGIC MEASURES DASHBOARD

SUMMARY:

Provided as Exhibits "A", "B", and "C" are the Strategic Measures Dashboard and informational items for Board review.

RECOMMENDATION:

THAT THE BOARD RECEIVE AND FILE THE STRATEGIC MEASURES DASHBOARD AND INFORMATION ITEMS.

EXHIBITS:

Exhibit "A" - Strategic Measures Dashboard

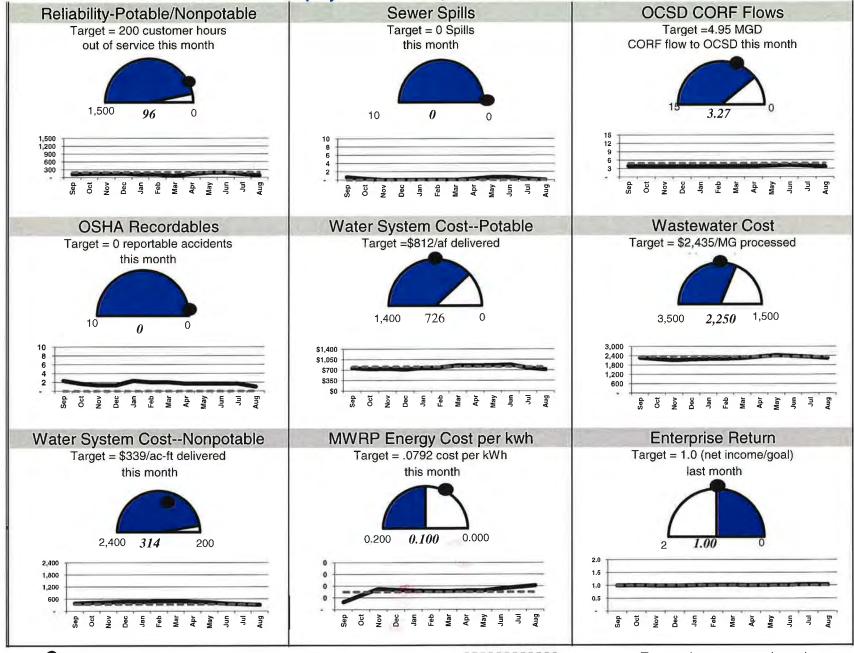
Exhibit "B" - Dyer Road Wellfield Status

Exhibit "C" - Reservoir Data

STRATEGIC MEASURES DASHBOARD

August 2012

Note: The more blue area displayed on the dial, the more favorable the measure.



Target shown on gauge00.00 Figure for Current Month

A-1

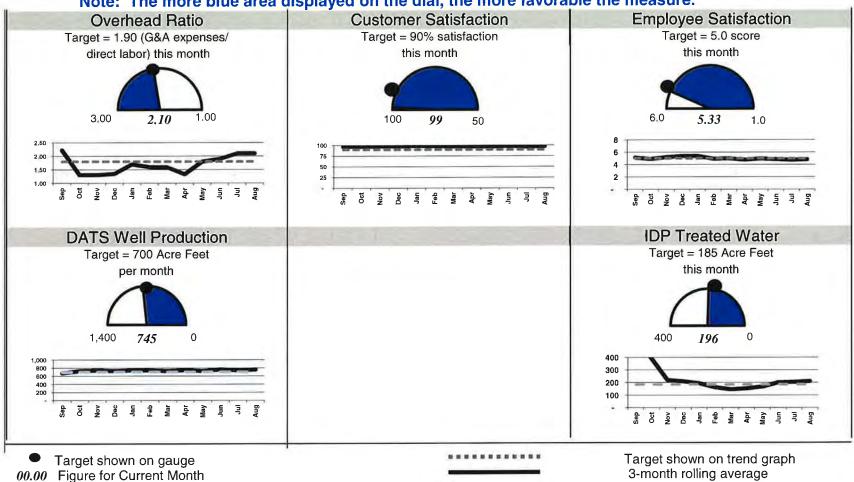
Target shown on trend graph 3-month rolling average

IRVINE RANCH WATER DISTRICT

STRATEGIC MEASURES DASHBOARD

August 2012

Note: The more blue area displayed on the dial, the more favorable the measure.



Reliability-Potable/Nonpotable

MONTHLY STATUS REPORT

Metric Owner:

Water Ops

Definition of Measure:

The relative magnitude of system outages due to failures or scheduled maintenance for Potable and Non Potable Water.

Method:

Summation of the time any part of the system was out of service times the number of customers affected by the given outage during the month.

Data Collection

Data was derived from the CSR database for customer based reports of "no water" and from the work order database for scheduled maintenance requiring the shut down of water service during repairs.

Current Issues

MONTHLY DATA

1. None

April 2012

May 2012

June 2012

July 2012

August 2012

231.20

252.60

66.30

62.80

96.30

Sewer Spills

MONTHLY STATUS REPORT

Metric Owner:

Gregory Springman

Collection System Manager

Definition of Measure:

Number of sewer overflows of any quantity, regardless of cause, in IRWD's sanitary sewer collection system. This does not include spills from private sewers within IRWD's service area. IRWD has no control over private spills and is not responsible for them. However, it should be noted that IRWD will assist the County Health Care Agency in responding to and cleaning up private spills in the interest of the community.

Method:

Total number of IRWD sewer spills

Data Collection

Data is obtained from the California State Water Boards CIWQS data base for reporting SSO's.

Current Issues

- April, 2012-Newport Coast Marriott, blockage occurred in a sewer easement due to root intrusion.
 gals SSO with 50 gals of wastewater released into the environment. All wastewater spilled soaked into the grass covered easement.
- 2. May, 2012 MWRP North interceptor trunk sewer main break caused by pile driving activities during MWRP expansion. The break occurred on the 48" VCP trunk sewer main. 9,425 gals SSO with 9,425 gals of wastewater contained and recovered.

| <u>Month</u> | <u>Value</u> | <u>Goal</u> | From: | September 2011 |
|----------------|--------------|-------------|-------|----------------|
| September 2011 | 0 | | Thru: | August 2012 |
| October 2011 | 0 | | Goal: | 0 |
| November 2011 | 0 | | | |
| December 2011 | 0 | | | |
| January 2012 | 0 | | | |
| February 2012 | 0 . | | | |
| March 2012 | . 0 | | | |
| April 2012 | 1.00 | | | |
| May 2012 | 1.00 | | | |
| June 2012 | 0 | | | |
| July 2012 | 0 | | | |
| August 2012 | 0 | | | |
| | | | | |

OCSD CORF Flows

MONTHLY STATUS REPORT

Metric Owner: Wayne Posey

Director of Wastewater Operations

Definition of Measure:

Estimated CORF flow for current FY, CORF flow ownership as of the end of FY 2009/2010 was 8.62 MGD.

Method:

IRWD's CORF flow is derived by using the actual Main Street Flume Meter flow and subtracting the MWRP biosolid discharge flow and all non Revenue Area 14 (IRWD) flows tributary to the Main Street Flume meter/MWRP and adding in the San Joaquin Hills Planned Community flow and flow discharges from the Gas Recovery System (Formerly Laidlaw) for the FY four calendar months with the highest flow totals multiplied by three, averaging the result thereof with the same result of the same calculation for the preceding two fiscal years and adding in the current IBC transfer flow.

Note: All of the Newport Coast flows with the exception of the San Joaquin Hills Planned Community and Gas Recovery System flow are excluded from IRWD's CORF flow calculation. The OCSD's 1988 Downcoast Area Agreement only requires for IRWD to provide local wastewater collection service and requires OCSD to provide wastewater regional collection, transmission, treatment and disposal for that area.

Data Collection

The OCSD's Monthly Gallonage Flow Summary Report provides the actual flows used in calculating IRWD's CORF flow. This includes the Main Street Flume Meter actual monthly flow. All non Revenue Area 14 (IRWD) flows that are tributary to the Main Street Flume Meter is adjusted every year based on the results of OCSD's Flow Verification Study. The San Joaquin Hills Planned Community flow is adjusted every year based on the results of IRWD's Flow Verification Study. The Gas Recovery System flow is the actual monthly meter flow. The IBC transfer flow is adjusted every five years based on the results of OCSD's Flow Verification Study.

Current Issues

| STREET | (Ashbiro | | | NAME OF TAXABLE PARTY. |
|---------------|----------|--|--|------------------------|
| | | | | ********** |
| | | | | |

| <u>Month</u> | <u>Value</u> | <u>Goal</u> | From: | September 2011 |
|----------------|--------------|-------------|-------|----------------|
| September 2011 | 3.83 | | Thru: | August 2012 |
| October 2011 | 3.83 | | Goal: | 4.95 |
| November 2011 | 3.83 | | | • |
| December 2011 | 3.84 | | | |
| January 2012 | 3.84 | | | |
| February 2012 | 3.84 | | | • |
| March 2012 | 3.84 | | | |
| April 2012 | 3.95 | | | |
| May 2012 | 4.25 | | | |
| June 2012 | 4.53 | | | |
| July 2012 | 3.33 | | | |
| August 2012 | 3.27 | | | |
| | | | | |

OSHA Recordables

MONTHLY STATUS REPORT

Metric Owner:

Ken Erwin

District Safety& Security Manager

Definition of Measure:

OSHA Recordables are a monthly measure of injuries and illnesses that occurred and must be entered on the OSHA 300 (Log of Work Related Injuries and Illnesses), in conformance with OSHA requirements. This measure is standardized not only in the water/wastewater industry, but throughout industries nationwide.

Method:

OSHA Recordables = Number of OSHA Recordable cases occurring during the subject month.

Data Collection

All injuries/illnesses and near-misses are reported to the District Safety & Security Manager immediately when they occur. All are investigated and cases meeting the recordable definition are logged. This measure simply reports the number of accidents whose occurrence date is within the calendar month.

Current Issues

| HLI DAIA | | | | |
|----------------|--------------|-------------|-------|----------------|
| <u>Month</u> | <u>Value</u> | <u>Goal</u> | From: | September 2011 |
| September 2011 | 1.00 | | Thru: | August 2012 |
| October 2011 | 0 | | Goal: | 0 |
| November 2011 | 3.00 | | | |
| December 2011 | 1.00 | | | |
| January 2012 | 3.00 | | | |
| February 2012 | 2.00 | | | |
| March 2012 | 1.00 | | | |
| April 2012 | 2.00 | | | |
| May 2012 | 2.00 | | | |
| June 2012 | 1.00 | | | |
| July 2012 | 2.00 | | | • |
| August 2012 | 0 | | | |
| | 4 | | | |

MWRP Energy Cost per kWh

Metric Owner:

Wayne Posey

Director of Wastewater Operations

Definition of Measure:

Actual MWRP Cost per kWh used at MWRP with new generating facility.

Method:

MWRP cost per kWh is calculated by the monthly total energy purchased from imported SCE electricity, purchased natural gas for the generators from Coral Energy, and SCG natural gas transportation charge divided by the total monthly kWh generated and imported from SCE. We then add in actual maintenance costs, including g/a.

Data Collection

Data collected from actual monthly SCE, Coral Energy and SCG Invoices. Total kWh is collected from the two generator kWh meters and SCE main electric meter.

Current Issues

| <u>Month</u> | <u>Value</u> | <u>Goal</u> | From: | September 2011 | |
|----------------|--------------|-------------|-------|----------------|---|
| September 2011 | .10 | | Thru: | August 2012 | |
| October 2011 | .09 | | Goal: | .08 | |
| November 2011 | .08 | | | | |
| December 2011 | .08 | 4 | | | |
| January 2012 | .08 | | | | |
| February 2012 | .08 | | | | |
| March 2012 | .08 | | | | |
| April 2012 | .08 | | | • | |
| May 2012 | .08 | | | | |
| June 2012 | .11* | | | | : |
| July 2012 | .10* | | | | |
| August 2012 | .10 * | | | | |
| | • | | | | |

^{*} MWRP SCE energy rates are always higher during the summer months resulting in a higher \$/kw. The reported number is not a 12 month running average.

Wastewater Cost

MONTHLY STATUS REPORT

Metric Owner: Wayne Posey

Director of Wastewater Operations

From:

Thru:

Goal: 2.347.00

September 2011

August 2012

Definition of Measure:

Total cost of collection and treatment (primary, secondary, and solids disposal) of wastewater, on a unit basis (\$/million gallons) for this month.

Method:

(MWRP cost of collections(G/L #530) + MWRP cost of treatment(G/L #551,552,565) + OCSD cost(G/L #535,555) + SMWD cost(G/L #531,556)) divided by the total sewage flows emanating from OCSD District #14 (Includes MWRP flow + OCSD flow + SMWD flow)

Data Collection

Data used for this measure are collected from the general ledger and from Orange County Sanitation District (OCSD) and Santa Margarita Water District (SMWD) staff. Costs and flows from OCSD District #7 are not included in the calculation.

Current Issues

1. None

| <u>Month</u> | <u>Value</u> | <u>Goal</u> | |
|----------------|--------------|-------------|--|
| September 2011 | 2,040.00 | 2,386.00 | |
| October 2011 | 2,126.00 | 2,190.00 | |
| November 2011 | 2,186.00 | 2,196.00 | |
| December 2011 | 2,196.00 | 2,232.00 | |
| January 2012 | 2,202.00 | 2,273.00 | |
| February 2012 | 2,218.65 | 2,313.00 | |
| March 2012 | 2,331.06 | 2,363.00 | |
| April 2012 | 2,467.50 | 2,401.00 | |
| May 2012 | 2,506.00 | 2,463.00 | |
| June 2012 | 2,194.00 | 2,491.00 | |
| July 2012 | 2,297.00 | 2,435.00 | |
| August 2012 | 2,250.00 | 2,346.00 | |

Water System Cost--Potable

MONTHLY STATUS REPORT

Metric Owner:

Denise To-Nguyen

Accountant

Definition of Measure:

Total cost of potable water delivered to IRWD's customers this month, on a unit basis (\$/acre-foot). These monthly costs can vary greatly due to variation in water sales and power cost billing cycles. Thus, monthly expenses do not match up with their corresponding water sales.

Method:

Sum of all potable water costs accrued this month divided by the quantity of potable water sold this month.

Data Collection

Potable water costs collected from current month general ledger. This cost includes labor, power, distribution, and other costs. The quantity of water sold is collected from the Water Usage Variance Report, which summarizes metered water sales. Wide fluctuations in this measure may occur due to the billing delays for such expenses as electrical power (ie, bills are not paid in the same month as the water is sold).

Current Issues

| MONTHLY DATA | | | | |
|----------------|--------------|-------------|-------|----------------|
| <u>Month</u> | <u>Value</u> | <u>Goal</u> | From: | September 2011 |
| September 2011 | 731.00 | 768.00 | Thru: | August 2012 |
| October 2011 | 699.00 | 866.00 | Goal: | 812.00 |
| November 2011 | 795.17 | 858.00 | | |
| December 2011 | 657.43 | 828.00 | | |
| January 2012 | 859.01 | 836.00 | | |
| February 2012 | 843.39 | 834.00 | | |
| March 2012 | 858.00 | 832.00 | | |
| April 2012 | 846.00 | 828.00 | | |
| May 2012 | 887.00 | 826.00 | | |
| June 2012 | 893.00 | 824.00 | | |
| July 2012 | 536.00 | 776.00 | | |
| August 2012 | 726.00 | 812.00 | | |

Water System Cost--Nonpotable

MONTHLY STATUS REPORT

Metric Owner:

Denise To-Nguyen

Accountant

Definition of Measure:

Total cost of nonpotable water delivered to IRWD's customer this month, on a unit basis (\$/acre-foot). These monthly costs can vary greatly due to variation in water sales and power cost billing cycles. Thus, monthly expenses do not match up with their corresponding water sales.

Method:

Sum of all nonpotable water costs accrued this month divided by the quantity of nonpotable water sold this month.

Data Collection

Nonpotable water costs collected from current month general ledger. This cost includes labor, power, distribution, and other costs related to tertiary treatment and reclaimed water distribution. The quantity of water sold is collected from the Water Usage Variance Report, which summarizes metered water sales. Wide fluctuations in this measure may occur due to the billing delays for such expenses as electrical power (ie, bills are not paid in the same month as the water is sold).

Current Issues

| MONTHLY DATA | | | | | |
|----------------|--------------|-------------|-------|----------------|--|
| <u>Month</u> | <u>Value</u> | <u>Goal</u> | From: | September 2011 | |
| September 2011 | 413.08 | 422.00 | Thru: | August 2012 | |
| October 2011 | 490.00 | 451.00 | Goal: | 339.00 | |
| November 2011 | 404.40 | 468.00 | | | |
| December 2011 | 517.82 | 485.00 | | | |
| January 2012 | 463.75 | 473.00 | | | |
| February 2012 | 500.14 | 486.00 | | | |
| March 2012 | 536.00 | 493.00 | | | |
| April 2012 | 370.00 | 482.00 | | | |
| May 2012 | 410.00 | 479.00 | | , | |
| June 2012 | 346.00 | 472.00 | | | |
| July 2012 | 279.00 | 319.00 | | | |
| August 2012 | 314.00 | 339.00 | | | |

Enterprise Return

MONTHLY STATUS REPORT

Metric Owner: Finance

Debt and Investment Analyst

Definition of Measure:

This is a monthly measure of performance by IRWD's various enterprise activities, including residential and commercial real estate, Strawberry Farms Golf Course, and wireless communications leases.

Method:

Enterprise Return = Actual Net Income/Budgeted Net Income x 100

Data Collection

The various enterprise activities generate revenues and expenses at different frequencies through the year. Except for the real estate projects, the enterprise projects are primarily revenue generating activities with relatively little associated expenses. The measure reflects a comparison between the actual and budgeted net income of the various projects on a monthly basis.

Current Issues

1. The August measure is on budget

| <u>Month</u> | <u>Value</u> | <u>Goal</u> | From: | September 2011 |
|----------------|--------------|-------------|-------|----------------|
| September 2011 | 1.00 | | Thru: | August 2012 |
| October 2011 | 1.03 | | Goal: | 1.00 |
| November 2011 | .95 | | | |
| December 2011 | .99 | | | |
| January 2012 | 1.07 | | | |
| February 2012 | 1.00 | | | |
| March 2012 | 1.00 | | | |
| April 2012 | 1.02 | | | |
| May 2012 | 1.03 | | | |
| June 2012 | 1.03 | | | |
| July 2012 | 1.07 | | | |
| August 2012 | 1.00 | | | |
| | | | | |

Overhead Ratio

MONTHLY STATUS REPORT

Metric Owner: Jessica Craig

Accountant

Definition of Measure:

Overhead Ratio is a measure of general and administrative (G&A) overhead expenses compared to direct labor expenses.

Method:

Ratio of total G&A expenses to total direct labor (including regular and overtime wages).

Data Collection

G&A expenses are summarized from the general ledger and include all costs incurred that are not directly accounted to mission-critical work (charged to g/l #792). Direct labor expenses are the hourly staff charges accounted to mission-critical work (generally charged to expense codes #110 and #120). Benefits are considered G&A, not direct labor expenses.

Current Issues

1. Information not available at time of reporting.

| <u>Month</u> | <u>Value</u> | <u>Goal</u> | From: | September 2011 |
|----------------|---------------|-------------|-------|----------------|
| September 2011 | 1.68 | | Thru: | August 2012 |
| October 2011 | 1.24 | | Goal: | 1.80 |
| November 2011 | 1.00 | | | |
| December 2011 | 1.81 | | | |
| January 2012 | 2.28 | | | |
| February 2012 | .70 | | | |
| March 2012 | 1.80 | | | |
| April 2012 | 1.50 | | | |
| May 2012 | 2.10 | | | |
| June 2012 | 2.10 | • | | |
| July 2012 | Not available | | | |
| August 2012 | Not available | | | |
| | | | | |

Customer Satisfaction

MONTHLY STATUS REPORT

Metric Owner:

Gina Jackson

Customer Service Manager

Definition of Measure:

Customer Satisfaction is measured by IRWD's Customer Satisfaction Index. The index is measured by sending surveys to a statistically-significant, random selection of customers that have called IRWD for some type of service. Services range from answering questions about water conservation or billing to repairing a sewer blockage in the street. The surveys allow the customer to rate IRWD's response to their request in eight categories. Each category is rated from 1 to 5, with 1 indicating the highest level of satisfaction. A total score of 100 indicates the highest level of satisfaction in all eight categories. The scores of all responses in the subject month are a weighted average for the monthly index figure.

Method:

Data Collection

Surveys are mailed at the end of each work week for the customer requests completed that week. The monthly index reflects the surveys received within the subject month.

Current Issues

1. Total Overall Satisfaction: 99%

Satisfaction: 98% Timely: 97% Phone: 100% Field Contact: 100%

| <u>Month</u> | <u>Value</u> | Goal | From: | September 2011 |
|----------------|--------------|------|-------|----------------|
| September 2011 | 99.00 | | Thru: | August 2012 |
| October 2011 | 95.00 | | Goal: | 90.00 |
| November 2011 | 100.00 | | | |
| December 2011 | 98.00 | | | |
| January 2012 | 98.00 | | | |
| February 2012 | 98.00 | | | |
| March 2012 | 95.00 | | | |
| April 2012 | 99.00 | | | |
| May 2012 | 96.00 | | | |
| June 2012 | 100.00 | | | |
| July 2012 | 93.00 | | | |
| August 2012 | 99.00 | | | |

Employee Satisfaction

MONTHLY STATUS REPORT

Metric Owner:

Gretchen Maswadeh

Human Resources Manager

Definition of Measure:

Level of employee satisfaction with employment at IRWD.

Method:

Average of all scores on surveys for performance evaluations presented this month

Data Collection

A survey is sent to each employee receiving a performance evaluation this month. The survey simply asks the employee to rate his/her overall employment satisfaction on a scale of 1 to 6 (1 being very dissatisfied and 6 being very satisfied). The ratings are compiled and averaged by Human Resources.

Current Issues

1. 6 surveys were returned of 32 surveys sent (19%). 6 of 6 respondents (100%) rated satisfaction as 5 or 6 on a scale of 1 to 6. In the 12 month period ending August 2012, 102 surveys have been returned of 296 surveys sent (34%). 78 of 102 respondents (76%) rated satisfaction as 5 or 6 on a scale of 1 to 6. 12 month average rating is 5.08%

| <u>Month</u> | <u>Value</u> | <u>Goal</u> | From: | September 2011 |
|----------------|--------------|-------------|-------|----------------|
| September 2011 | 4.38 | | Thru: | August 2012 |
| October 2011 | 5.36 | | Goal: | 5.00 |
| November 2011 | 5.91 | | | |
| December 2011 | 4.86 | | | |
| January 2012 | 5.40 | | | |
| February 2012 | 4.60 | | | |
| March 2012 | 5.00 | | | |
| April 2012 | 4.77 | | | |
| May 2012 | 5.13 | | | |
| June 2012 | 4.67 | | | |
| July 2012 | 4.50 | | | |
| August 2012 | 5.33 | | | |

DATS Well Production

MONTHLY STATUS REPORT

Metric Owner:

Tom Roberts

Operations Manager

Definition of Measure:

Number of acre-feet of water produced by Dyer Road wells C-8 and C-9 to supply water to the Deep Aquifier Treatment System (DATS).

Method:

Summation of production from wells C-8 and C-9.

Data Collection

Data collected from meters at wells.

Current Issues

| ONTHLY DATA | | | | |
|----------------|--------------|-------------|-------|----------------|
| <u>Month</u> | <u>Value</u> | <u>Goal</u> | From: | September 2011 |
| September 2011 | 766.00 | 700.00 | Thru: | August 2012 |
| October 2011 | 698.00 | 700.00 | Goal: | 700.00 |
| November 2011 | 759.00 | 700.00 | | |
| December 2011 | 731.00 | 700.00 | | |
| January 2012 | 736.00 | 700.00 | | |
| February 2012 | 756.00 | 700.00 | | |
| March 2012 | 689.00 | 700.00 | | |
| April 2012 | 805.00 | 700.00 | | |
| May 2012 | 685.00 | 700.00 | | |
| June 2012 | 802.00 | 700.00 | | |
| July 2012 | 733.00 | 700.00 | | |
| August 2012 | 745.00 | 700.00 | | |
| | | | | |

IDP Treated Water

MONTHLY STATUS REPORT

Metric Owner:

Tom Roberts

Operations Manager

September 2011 August 2012

185.00

Definition of Measure:

Number of acre-feet of treated water produced by the Irvine Desalter Project (IDP).

Method:

Difference between final effuent volume and discharge to storm drain volume.

Data Collection

Data collected from final effluent and discharge to storm drain meters.

Current Issues

1. Wells 107 and 115 off-line due to condition. Well 115 pending re-drilling. Well 107 was re-drilled and the new well will be placed in service shortly.

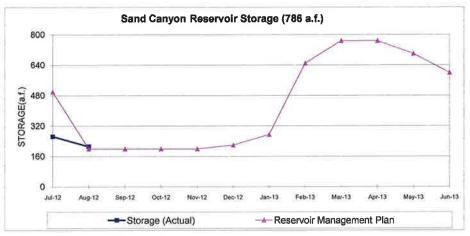
| <u>Month</u> | <u>Value</u> | <u>Goal</u> | From: |
|----------------|--------------|-------------|-------|
| September 2011 | 220.00 | 185.00 | Thru: |
| October 2011 | 206.00 | 185.00 | Goal: |
| November 2011 | 235.00 | 185.00 | |
| December 2011 | 186.00 | 185.00 | |
| January 2012 | 162.00 | 185.00 | |
| February 2012 | 138.00 | 185.00 | |
| March 2012 | 136.00 | 185.00 | |
| April 2012 | 187.00 | 185.00 | |
| May 2012 | 178.00 | 185.00 | |
| June 2012 | 235.00 | 185.00 | |
| July 2012 | 200.00 | 185.00 | |
| August 2012 | 196.00 | 185.00 | |

EXHIBIT "B"

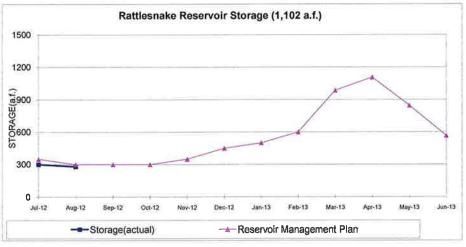
| | DYF | ER ROA | AD WELL | FIELD S | ΓATUS | | Aug-2012 |
|-------------------|----------------|------------|----------------|--------------|----------|-------------|---------------|
| Well | Production | Ref. Point | Depth to Water | Water | Depth of | Bowl | Feet of Water |
| Number | Mo./YTD | Elevation | 8/31/2012 | Level-MSL | Bowls | Setting-MSL | Above Intake |
| 1 | 144.3 AF | 34 | N/A | N/A | 270 | -236 | N/A |
| | 347.7 AF | | | | | | |
| 2 | 0.0 AF | 37 | 105 | -69 | 270 | -234 | 165 |
| | 78.2 AF | | Stati | | | | |
| 3 | 0.0 AF | 55 | 102 | -47 | 215 | -160 | 113 |
| | 0.0 AF | | Stati | | | | |
| 4 | 272.7 AF | 38 | 151 | -113 | 216 | -178 | 65 |
| | 503.6 AF | | Pump | | | | |
| 5 | 188.6 AF | 48 | 278 | -230 | 290 | -242 | 12 |
| | 391.9 AF | | Pump | | | | |
| 6 | 145.3 AF | 43 | 144 | -101 | 250 | -207 | 106 |
| | 298.7 AF | | Pump | | | | |
| 7 | 136.2 AF | 40 | 243 | -203 | 290 | -250 | 47 |
| | 397.3 AF | | Pump | | | | |
| C-8 | 416.1 AF | 37 | 135 | -98 | 305 | -268 | 170 |
| DATS | 830.4 AF | | Pump | | | | |
| C-9 | 328.4 AF | 23 | 135 | -112 | 305 | -282 | 170 |
| DATS | 646.6 AF | | Pump | | | | |
| 10 | 353.7 AF | 47 | 179 | -132 | 250 | -203 | 71 |
| | 732.1 AF | | Pump | - | | | |
| 11 | 0.0 AF | 40 | 120 | -80 | 300 | -260 | 180 |
| | 0.1 AF | | Stat | | | | |
| 12 | 210.6 AF | 51 | 187 | -136 | 300 | -249 | 113 |
| | 400.0 AF | | Pump | | | | |
| 13 | 124.4 AF | 40 | 213 | -173 | 300 | -260 | 87 |
| | 186.2 AF | | Pump | | | | 40= |
| 14 | 260.9 AF | 47 | 204 | -157 | 311 | -264 | 107 |
| | 381.8 AF | | Pump | | 200 | 256 | 110 |
| 15 | 404.5 AF | 44 | 188 | -144 | 300 | -256 | 112 |
| 1.6 | 547.2 AF | 45 | Pump | | 200 | 022 | <i>E.C.</i> |
| 16 | 52.5 AF | 47 | 224 | -177 | 280 | -233 | 56 |
| 17 | 137.5 AF | <i></i> | Pump | | 250 | 100 | 50 |
| 17 | 299.9 AF | 52 | 200 | -149 | 250 | -199 | 50 |
| 1 Ω | 594.4 AF | A.F. | Pump | | 200 | 255 | 67 |
| 18 | 187.1 AF | 45 | 233 | -188 | 300 | -255 | 67 |
| Class and 44'- | 296.1 AF | 41 | Pump | mg | | | |
| Clear production: | 2,780.7 AF for | me month | | | | | |
| FYTD: | 5,292.8 AF | 4 | | | | | |
| DATS production: | 744.5 AF for | the month | | | | | |
| FYTD: | 1,477.0 AF | | | | | | |

EXHIBIT "C"

RESERVOIR DATA FY 12-13

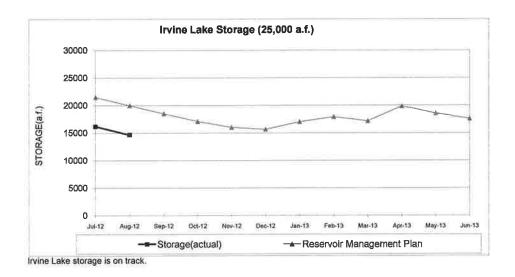


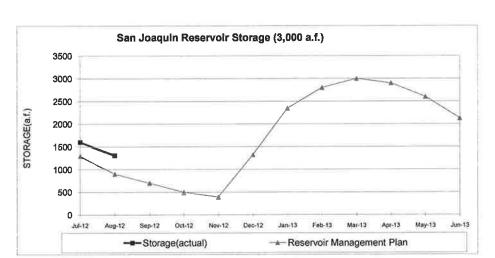
Sand Canyon Reservoir run-off was less than expected.



Rattlesnake storage is on track.

RESERVOIR DATA FY 12-13





San Joaquin Reservoir storage is on track.

September 24, 2012

Prepared by: Tanja Fournier/Jennifer Davis

Submitted by: Rob Jacobson

Approved by: Paul Cook

CONSENT CALENDAR

AUGUST 2012 FINANCIAL REPORTS

SUMMARY:

The following is submitted for the Board's information and approval:

- A. The Investment Summary Report for August 2012. This Investment Summary Report is in conformity with the 2012 Investment Policy and provides sufficient liquidity to meet estimated expenditures during the next six months, as outlined in Exhibit "A".
- B. The Monthly Interest Rate Swap Summary as of August 31, 2012, as outlined in Exhibit "B".
- C. The Summary of Payroll ACH payments in the total amount of \$1,363,244.60, as outlined in Exhibit "C".
- D. The August 31, 2012 Disbursement Summary of the tabulation of Warrant Nos. 331996 through 332971, wire transfers, Workers' Compensation distributions, payroll withholding distributions, and voided checks in the total amount of \$20,589,023.20, as outlined in Exhibit "D".

FISCAL IMPACTS:

As of August 31, 2012, the book value of the investment portfolio was \$325,773,601, with a 0.41% rate of return and a market value of \$326,101,827. Based on the District's August 31, 2012 quarterly real estate investment rate of return of 11.29%, the District's weighted average return for the fixed income and real estate investments was 2.19%.

As of August 31, 2012, the total notional amount of the interest rate swap portfolio was \$130 million of fixed payer swaps. Cash accrual in August from all swaps was negative \$617,321 and negative \$1,276,571 fiscal year to date.

Payroll ACH payments totaled \$1,363,244.60 and wire transfers, all other ACH payments, and checks issued for debt service, accounts payable, payroll and water purchases for August totaled \$20,589,023.20.

ENVIRONMENTAL COMPLIANCE:

This item is not a project as defined in the California Environmental Quality Act Code of Regulations, Title 14, Chapter 3 Section 15378.

Consent Calendar – August 2012 Financial Reports September 24, 2012 Page 2

COMMITTEE STATUS:

This item was not submitted to a Committee; however, the investment and interest rate swap reports are submitted to the Finance and Personnel Committee on a monthly basis.

RECOMMENDATION:

THAT THE BOARD RECEIVE AND FILE THE TREASURER'S INVESTMENT SUMMARY REPORT AND THE MONTHLY INTEREST RATE SWAP SUMMARY FOR AUGUST 2012; APPROVE THE AUGUST 2012 SUMMARY OF PAYROLL ACH PAYMENTS IN THE TOTAL AMOUNT OF \$1,363,244.60, AND APPROVE THE AUGUST 2012 ACCOUNTS PAYABLE DISBURSEMENT SUMMARY OF WARRANTS NOS. 331996 THROUGH 332971, WORKERS' COMPENSATION DISTRIBUTIONS, WIRE TRANSFERS, PAYROLL WITHHOLDING DISTRIBUTIONS AND VOIDED CHECKS IN THE TOTAL AMOUNT OF \$20,589,023.20.

LIST OF EXHIBITS:

Exhibit "A" - Investment Summary Report

Exhibit "B" - Monthly Interest Rate Swap Summary

Exhibit "C" - Monthly Payroll ACH Summary

Exhibit "D" - Monthly Summary of District Disbursements

Exhibit "A"

08/31/12

| | | | | | | | 08/31/12 | | невонивовиновини | | | | | |
|---------|----------|------------|--------------|---------------|--------------|----------------------|-----------------------------|---------------|------------------|---------------|------------------|------------------|------------------|--------------|
| | | | | | | | | | | | | | | |
| | | | | Hari | | | | 144 | | | | | | |
| PERF | V | | | | Per 1 | . PR | | Arment | | 777. | 4707 | | | |
| | | | | | | | | | | | | | | |
| 100.12% | 08/17/12 | | | 09/30/12 | | LAIF | State of California Tsy. | \$50,000,000 | | 0.358% | \$50,000,000.00 | \$50,000,000.00 | 50,060,982.15 | 60,982.15 |
| 100.12% | 07/13/12 | | | 09/30/12 | | LAIF-JPA | State of California Tsy. | 50,000,000 | | 0.358% | \$50,000,000.00 | \$50,000,000.00 | 50,060,982.15 | 60,982.15 |
| 100.12% | 07/17/12 | | | 09/06/12 | | LAIF-2009A | State of California Tsy. | 468,883 | | 0.358% | \$468,882.84 | \$468,882.84 | 469,454.71 | 571.87 |
| 100.12% | 07/17/12 | | | 09/06/12 | | LAIF-2009B | State of California Tsy. | 468,883 | | 0.358% | \$468,882.84 | \$468,882.84 | 469,454.71 | 571.87 |
| 100.12% | 08/17/12 | | | 09/17/12 | | LAIF BABS | State of California Tsy. | 68,913,102 | | 0.358% | \$68,913,102.20 | \$68,913,102.20 | 68,997,151.58 | 84,049.38 |
| | | | | | | | | | | | | | | |
| 100.00% | 08/31/12 | | | 09/01/12 | | B of A Tsy. Reserves | Bank of America | 5,949,781 | | 0.009% | 5,949,780.64 | 5,949,780.64 | 5,949,780.64 | |
| 100.91% | 05/23/11 | N/A | N/A | 04/11/13 | Aaa/AAA/AAA | FHLMC - Note | Fed Home Loan Mortgage Bank | 5,000,000 | 1.720% | 0.517% | 5,112,550.00 | 5,036,264.30 | 5,045,450.00 | 9,185.70 |
| 100.06% | 11/29/11 | One Time | 11/29/12 | | Aaa/AA+/AA+ | FHLMC - Note | Fed Home Loan Mortgage Bank | 5,000,000 | 0.500% | 0.596% 0.690% | 4,990,500.00 | 4,994,099.86 | 5,003,050.00 | 8,950.14 |
| 100.47% | 04/24/12 | N/A | N/A | 12/23/13 | Aza/AA+/AAA | FHLMC - Note | Fed Home Loan Mortgage Bank | 5,000,000 | 0.625% | 0.304% | 5,026,600.00 | 5,020,912.50 | 5,023,400.00 | 2,487.50 |
| 100.00% | 01/31/12 | Continuous | 04/27/12 | 01/27/14 | Aaa/AA+/NR | FFCB - Note | Fed Farm Credit Bank | 5,000,000 | 0.350% | 0.350% 0.350% | 5,000,000.00 | 5,000,000.00 | 5,000,050.00 | 50.00 |
| 100.05% | 01/30/12 | Continuous | 01/30/13 | 01/30/14 | Aaa/AA+/NR | FFCB - Note | Fed Farm Credit Bank | 5,000,000 | 0.330% | 0.355% 0.380% | 4,997,500.00 | 4,998,235.29 | 5,002,600.00 | 4,364.71 |
| 101.66% | 07/11/12 | N/A | N/A | 02/25/14 | Aaa/AA+/AAA | FHLMC - Note | Fed Home Loan Mortgage Bank | 5,000,000 | 1.375% | 0.301% | 5,086,800.00 | 5,079,071.23 | 5,082,850.00 | 3,778.77 |
| 100.00% | 02/09/12 | Continuous | 04/25/12 | 04/25/14 | Aaa/AA+/NR | FFCB - Note | Fed Farm Credit Bank | 5,000,000 | 0.430% | 0.430% 0.430% | 5,000,000.00 | 5,000,000.00 | 5,000,050.00 | 50.00 |
| 100.12% | 05/23/12 | N/A | N/A | 05/23/14 | Aaa/AA+/NR | FHLB - Note | Fed Home Loan Bank | 5,000,000 | 0.350% | 0.394% | 4,995,600.00 | 4,996,208.77 | 5,006,150.00 | 9,941.23 |
| 102.05% | 04/18/12 | N/A | N/A | 05/28/14 | Aaa/AA+/NR | FHLB - Note | Fed Home Loan Bank | 5,000,000 | 1.375% | 0.354% | 5,107,250.00 | 5,088,307.14 | 5,102,550.00 | 14,242.86 |
| 100.05% | 10/19/11 | One Time | 10/17/12 | 10/17/14 | Aaa/AA+/NR | FHLMC - Note | Fed Home Loan Mortgage Bank | 5,000,000 | 0.750% | 0.801% 0.902% | 4,992,500.00 | 4,994,680.07 | 5,002,700.00 | 8,019.93 |
| 100.21% | 04/26/12 | One Time | 04/26/13 | 10/24/14 | Aaa/AA+/NR | FHLB - Note | Fed Home Loan Mortgage Bank | 5,000,000 | 0.600% | 0.425% | 5,008,700.00 | 5,007,477.61 | 5,010,600.00 | 3,122.39 |
| 100.09% | 12/19/11 | Quarterly | 12/19/12 | 12/19/14 | Aaa/AA+/NR | FHLMC - Note | Fed Home Loan Mortgage Bank | 5,000,000 | 0.625% | 0.625% 1.038% | 5,000,000.00 | 5,000,000.00 | 5,004,300.00 | 4,300.00 |
| 100.00% | 01/31/12 | Continuous | 04/26/12 | 01/26/15 | Aaa/AA+/NR | FFCB - Note | Fed Farm Credit Bank | 5,000,000 | 0.570% | 0.570% 0.570% | 5,000,000.00 | 5,000,000.00 | 5,000,050.00 | 50.00 |
| 100.42% | 01/30/12 | One Time | 01/30/14 | 01/30/15 | Aaa/AA+/NR | FNMA - Note | Fed Natl Mortgage Assoc | 5,000,000 | 0.750% | 0.500% 0.500% | 5,024,850.00 | 5,019,975.23 | 5,020,800.00 | 824.77 |
| 100.42% | 01/30/12 | One Time | 01/30/14 | 01/30/15 | Aaa/AA+/NR | FNMA - Note | Fed Natl Mortgage Assoc | 10,000,000 | 0.750% | 0.453% 0.453% | 10,059,000.00 | 10,047,426.09 | 10,041,600.00 | (5,826.09) |
| 100.00% | 02/09/12 | Continuous | 05/09/12 | 02/09/15 | Aaa/AA+/NR | FFCB - Note | Fed Farm Credit Bank | 5,000,000 | 0.460% | 0.480% 0.700% | 4,997,000.00 | 4,997,561.13 | 5,000,050.00 | 2,488.87 |
| 100.01% | 03/14/12 | Continuous | 09/12/12 | | Aaa/AA+/NR | FHLB - Note | Fed Home Loan Bank | 5,000,000 | 0.550% | 0.601% 0.855% | 4,992,500.00 | 4,993,673.38 | 5,000,500.00 | 6,826.62 |
| 100.26% | 04/18/12 | Continuous | 04/16/13 | 04/16/15 | Aaa/AA+/NR | FFCB - Note | Fed Farm Credit Bank | 5,000,000 | 0.600% | 0.617% 0.651% | 4,997,500.00 | 4,997,811.07 | 5,013,050.00 | 15,238.93 |
| 100.14% | 06/27/12 | Quarterly | | 06/26/15 | Aaa/AA+/NR | FNMA - Note | Fed Natl Mortgage Assoc | 10,000,000 | 0.700% | 0.693% 0.660% | 10,002,000.00 | 10,001,882.56 | 10,014,000.00 | 12,117.44 |
| 100.20% | 08/28/12 | Continuous | | | Aaa/AA+/NR | FFCB - Note | Fed Farm Credit Bank | 10,000,000 | 0.480% | 0.480% 0.480% | 10,000,000.00 | 10,000,000.00 | 10,019,600.00 | 19,600.00 |
| | | | | | | | | | | | | | | , |
| 100.00% | 06/25/12 | N/A | | 08/01/21 | AA-/VMIG2/NR | VRDO | West Basin Water | 3,560,000 | | 0.220% | 3,560,000.00 | 3,560,000.00 | 3,560,000.00 | |
| 101.69% | 08/23/12 | N/A | N/A | 06/20/13 | | CA ST-RANS-A1 | State of California | 3,500,000 | 2.500% | 0.430% 0.430% | 3,559,535.00 | 3,557,754.88 | 3,559,010.00 | 1,255.12 |
| | SUB-TOTA | L | | | | | | \$297,860,649 | | | \$298,311,033,52 | \$298,191,989.64 | \$298,520,215.94 | \$328,226.30 |
| | | | | | | | • | | | | | | | |
| | RESTRICT | ED CASH (S | Swap Collate | ral Deposits) | | | | | | | | | | |
| 100.00% | | | | | | Collateral Deposit | Citi-Group | \$18,791,611 | | 0.133% | \$18,791,611.34 | \$18,791,611.34 | 18,791,611.34 | |
| 100.00% | | | | | | Collateral Deposit | Merrill Lynch | \$8,790,000 | | 0.133% | \$8,790,000.00 | \$8,790,000.00 | 8,790,000.00 | |
| 200,000 | | | | | | Tourism D'opossi | | 40, | | | | | | |
| | SUB-TOTA | L | | | | | | \$27,581,611 | | ; | \$27,581,611.34 | \$27,581,611.34 | \$27,581,611.34 | |
| | | | | | | | | | | | | | | |
| | TOTAL IN | VESTMENT | <u>'S</u> | | | | | \$325,442,260 | | | \$325,892,644.86 | \$325,773,600.98 | \$326,101,827.28 | |
| | | | | | | | | | | | | | | |
| | | | | | | Petty Cash | | | | | 3,300.00 | | | |
| | | | | | June Bal | Bank Bal. (unrec.) | Bank of America | | | | (2,804,439.94) | | | |
| | | | | | | • | | | | | \$323,091,504.92 | | | |
| | | | | | | | | | | | | | | |

| (1) LAIF market value is as of the most recent quarter-end as reported by LAIF. |
|--------------------------------------------------------------------------------------------|
| Security market values are determined using Bank of New York ("Trading Prices"), Bloomberg |
| and/or broker dealer pricing. |

- (2) Gain (loss) calculated against carry value using the trading value provided by Bank of New York/or Brokers
- (3) Real estate rate of return is based on most recent quarter end return

This Investment Summary Report is in conformity with the 2012 Investment Policy and provides sufficient liquidity to meet the next six months estimated expenditures.

| Outstanding Variable Rate Debt | |
|-------------------------------------------------|----------------------------|
| Net Outstanding Variable Rate Debt (Less \$130) | million fixed-payer swaps) |
| Investment Balance: | |
| Investment to Variable Rate Debt Ratio: | |
| Portfolio - Average Number of Days To Maturity | , |
| | |

| | | 331 |
|------------|--------------------|--------------------------------------|
| Investment | Real Estate | Weighted Avg. |
| Portfolio | Portfolio (3) | Return |
| 0.41% | 11.29% | 2.19% |
| 0.41% | 11 .29 % | 2.15% |
| | Portfolio 0.41% | Portfolio Portfolio (3) 0.41% 11.29% |

\$372,560,000 \$242,560,000 \$323,091,505 133%

IRVINE RANCH WATER DISTRICT SUMMARY OF MATURITIES

08/31/12

PORTFOLIO

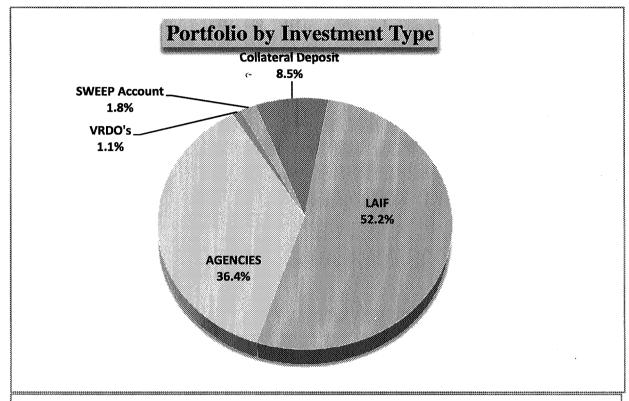
\$325,442,260

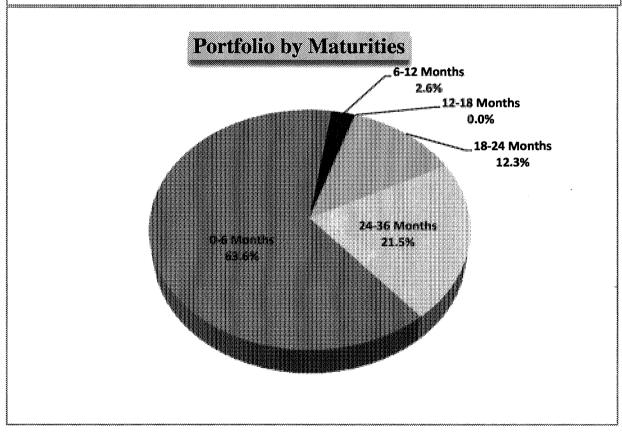
| DATE | 11476AL | Ţ | : AIF | AGENCIES | | Normakio Nastara | Mailisteri Misais | |
|-----------------------------------------|----------------------|----------|---------------|-------------|-----------|---------------------------------------|----------------------|-------------|
| 8/12 | \$206,942,260 | 63.59% | \$169,850,868 | | 3,560,000 | 5,949,781 | \$27,581,611 | |
| 9/12 | Ψ200,7+2,200 | 03.3770 | Ψ107,030,000 | | 3,500,000 | 3,747,701 | Ψ27,501,011 | |
| 10/12 | | | | | | | | |
| 11/12 | | | | | | | | |
| 12/12 | | | | | | | | |
| 1/13 | | | | | | | | |
| 2/13 | | | | | | | | |
| 3/13 | | | | | | | | |
| 04/13 | \$5,000,000 | 1.54% | | 5,000,000 | | | | |
| 05/13 | 4-77 | | | 2,222, | | | | |
| 06/13 | \$3,500,000 | 1.08% | | | | | | 3,500,000 |
| 07/13 | . , , | | | | | | | |
| | | | | | | | | |
| | | | 44.60.070.060 | 7.000.000 | 2.50.000 | 5.040.501 | #05 501 C11 | #2.500.000 |
| SUB-TOTAL | \$215,442,260 | 66.20% | \$169,850,868 | 5,000,000 | 3,560,000 | 5,949,781 | \$27,581,611 | \$3,500,000 |
| 13 Months - 3 YEARS | | | | | | | | |
| 8/1/2013 - 9/30/2013 | | | | | | | | |
| 10/1/2013 - 12/31/2013 | \$10,000,000 | 3.07% | | 10,000,000 | | | | |
| 1/1/2014 - 3/31/2014 | \$15,000,000 | 4.61% | | 15,000,000 | | | | |
| 4/1/2014 - 6/30/2014 | \$15,000,000 | 4.61% | | 15,000,000 | | | | |
| 7/1/2014 - 9/30/2014 | | | | - | | · · · · · · · · · · · · · · · · · · · | | |
| 10/1/2014 - 12/31/2014 | \$15,000,000 | 4.61% | | 15,000,000 | | | | |
| 1/1/2015 - 3/31/2015 | \$30,000,000 | 9.22% | | 30,000,000 | | | | |
| 4/1/2015 - 6/30/2015 | \$15,000,000 | 4.61% | | 15,000,000 | | | | |
| 07/1/30/2015 - 9/30/2015 | 10,000,000 | 3.07% | | 10,000,000 | | | | |
| TOTALS | \$325,442,260 | 100.00% | \$169,850,868 | 115,000,000 | 3,560,000 | 5,949,781 | \$27,581,611 | \$3,500,000 |
| - V - 1 1 1 1 1 1 1 1 1 1 1 1 1 1 1 1 1 | <i>451</i> 5,112,200 | 100.0076 | +-07,000,000 | 12,000,000 | 2,200,000 | 5,2 , , . 52 | | , , |
| % OF PORTFOLIO | | | 52.19% | 35.34% | 1.09% | 1.83% | 8.48% | 1.08% |

^{*} Return of posted collateral is dependant on interest rates.

August 2012 INVESTMENT PORTFOLIO

As of August 31, 2012





Irvine Ranch Water District Summary of Real Estate 6/30/2012

| | ACQUISITION DATE | PROPERTY TYPE | OWNERSHIP INTEREST | ORIGINAL COST | RATE OF RETURN QUARTER ENDED Jun-12 |
|-------------------------|------------------|------------------|-----------------------|-------------------------------|-------------------------------------------|
| Sycamore Canyon | Dec-92 | Apartments | Fee Simple | \$ 43,550,810 | 13.23% |
| Wood Canyon Villas | Jun-91 | Apartments | Limited Partner | \$ 6,000,000 | 8.50% |
| ITC (230 Commerce) | Jul-03 | Office Building | Fee Simple | \$ 5,739,845 | 8.02% |
| Waterworks Business Pk. | Nov-08 | Research & Dev. | Fee Simple | \$ 8,630,577 63,921,232 | 5.61% 11.29% |

^{*}Original Estimate provided was revised in June - correction to expenses increased the rate of return for June

IRVINE RANCH WATER DISTRICT INVESTMENT SUMMARY REPORT

Joint Powers Agency - Investment Contracts

6/30/2012

| Settlement Date | JPA Issue | Investment Contract | Original Cost | Current Par | Market Value 06/30/12 | | | |
|--------------------|----------------|-------------------------------------------------------|-------------------|-------------------|------------------------------|--|--|--|
| 10/25/1994 | JPA - Issue #1 | AIG Matched Funding Corp. 7.705% Due 2-15-14 | \$ 407,878,616 | \$ 254,407,400 | \$ 254,407,400 | | | |
| 10/25/1994 | JPA - Issue #2 | Federal National Mortgage Assoc. 8.18% Due 2-15-14 | \$ 518,644,189 | \$ 380,043,068 | \$ 425,184,584 | | | |
| | | | \$ 926,522,805 | \$ 634,450,468 | \$ 679,591,984 | | | |

IRVINE RANCH WATER DISTRICT INVESTMENT SUMMARY REPORT INVESTMENT ACTIVITY Aug-12

MATURITIES/SALES

PURCHASES

| DATE | SECURITY TYPE | PAR | YIELD | DATE | SECURITY TYPE | PAR | YIELD |
|-----------|----------------------------------|-------------|-------|-----------|-----------------|--------------|-------|
| 8/1/2012 | VRDO - West Basin (Partial Call) | \$290,000 | 0.22% | 8/23/2012 | CA - ST-A1-RANS | \$3,500,000 | 0.43% |
| 8/22/2012 | FHLB - Note | \$5,000,000 | 0.66% | 8/28/2012 | FFCB - Note | \$10,000,000 | 0.48% |
| 8/28/2012 | FNMA - Note | \$5,000,000 | 0.65% | | | | |
| 8/28/2012 | FNMA - Note | \$5,000,000 | 0.79% | | | | |
| | | | | | | | |
| | | | | | | | |
| | | | | | | | |
| | | | | | | | |
| | | | | | | | |
| | | | | | | | |

| | LAIF ACTIVITY | | COLLATERALIZED DEF | POSIT ACTIVITY |
|-------|-------------------|--------------------------------|----------------------------|----------------|
| I | LAIF LAIF BABS | \$11,000,000 (\$15,200,000) | Balance Forward | \$25,888,374 |
| | | | CITIGROUP MERRILL LYNCH | \$1,693,238 |
| | | | Balance at 8/31 | \$27,581,612 |
| | | | | |
| Incre | ase/(Decrease) | (\$4,200,000) | | |

IRVINE RANCH WATER DISTRICT INTEREST RATE SWAP MONTHLY SUMMARY REPORT - DETAIL August 31, 2012

Exhibit "B"

LIBOR Avg %

| Prior Mo. | Current Mo. | 12-Mo Avg |
|-----------|-------------|-----------|
| 0.25% | 0.24% | 0.25% |

| | Current Fiscal Year Active Swaps | | | | | | | | Cash Flow | | | | low | (Since 6/06) | Mark to Market | | | |
|-------------------|----------------------------------|----------------------|------------------|------|-------------|------|---------------|------------|-----------|------------|----|------------------|----------------|-------------------------|----------------|--------------------------|----|------------------------|
| Effective Date | Maturity Date | Years to Maturity | Counter Party | N | otional Amt | Туре | Base Index | Fixed Rate | Pr | rior Month | | Current Month | Fiscal YTD | Cumulative Cash Flow | Cu | ırrent Mark to Market | | Notional Difference |
| F | ixed Payer | Swaps - I | By Effective | ve D | ate | | | | | | | | | | | | | |
| 6/4/2006 | 6/4/2019 | 6.8 | ML | \$ | 20,000,000 | FXP | LIBOR | 6.200% | \$ | (105,884) | \$ | (99,126) | \$ (205,010) | \$ (5,247,857) | \$ | 13,236,615 | \$ | (6,763,385 |
| 6/4/2006 | 6/4/2019 | 6.8 | CG | \$ | 20,000,000 | FXP | LIBOR | 6.200% | \$ | (105,884) | \$ | (99,126) | (205,010) | (5,247,857) | | 13,233,998 | | (6,766,002 |
| 6/17/2006 | 6/17/2019 | 6.8 | CG | \$ | 30,000,000 | FXP | LIBOR | 6.140% | \$ | (157,198) | \$ | (147,217) | (304,415) | (7,771,702) | | 19,932,848 | | (10,067,15 |
| 3/10/2007 | 3/10/2029 | 16.5 | ML | S | 30,000,000 | FXP | LIBOR | 5.687% | \$ | (145,142) | \$ | (135,926) | (281,068) | (6,834,486) | | 14,775,019 | | (15,224,98 |
| 3/10/2007 | 3/10/2029 | 16.5 | CG | S | 30,000,000 | FXP | LIBOR | 5.687% | | (145,142) | | (135,926) | (281,068) | (6,834,486) | | 14,738,916 | | (15,261,084 |
| Totals/Weig | hted Avgs | 11.3 | 0.750 | \$ | 130,000,000 | | | 5.949% | \$ | (659,250) | \$ | (617,321) | \$ (1,276,571) | \$ (31,936,389) | \$ | 75,917,396 | \$ | (54,082,604 |
| Total Curre | | | | • | 130 000 000 | | | | \$ | (659 250) | \$ | (617.321) | \$ (1.276.571) | \$ (31.936.389) | \$ | 75.917.396 | \$ | (54.082.604 |

| Current Fiscal Year Terminated Swaps | | | | | | | | | | | | |
|--------------------------------------|------------------|------------------|--------------|------|---------------|------------|--|--|--|--|--|--|
| Effective Date | Maturity Date | Counter Party | Notional Amt | Туре | Base Index | Fixed Rate | | | | | | |

| Cash Flow | | | | | | |
|-----------|---------|------------|------------|--|--|--|
| Prior | Current | | Cumulative | | | |
| Month | Month | Fiscal YTD | Cash Flow | | | |

| Mark to Market | | | | | | |
|-----------------|------------|--|--|--|--|--|
| Current Mark to | Notional | | | | | |
| Market | Difference | | | | | |

Total Current Year Terminated Swaps

\$

Current Fiscal Year - Total Swaps

Cash Flow
Prior Current Cumulative

Fiscal YTD

Cash Flow

Mark to Market

Current Mark to Notional

Market Difference

Total Current Year Active & Terminated Swaps

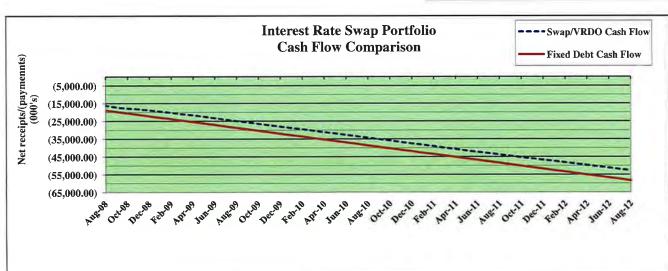
\$ 130,000,000

\$ (659,250) \$ (617,321) \$ (1,276,571) \$ (31,936,389) \$

Month

Month

\$ 75,917,396 \$ (54,082,604)



Cash Flow Comparison Synthetic Fixed vs. Fixed Rate Debt

Cash Flow to Date

Synthetic Fixed = \$52,772,643

Fixed Rate = \$58,424,005

Assumptions:

- Fixed rate debt issued at 5.10% in Jun-06, and 4.93% in Mar-07 (estimated TE rates - Bloomberg)
- 'Synthetic' includes swap cash flow + interest + fees to date

| | | , | |
|--|--|---|--|
| | | | |
| | | | |
| | | | |
| | | | |
| | | | |
| | | | |

Exhibit "C"

MONTHLY SUMMARY OF PAYROLL ACH PAYMENTS

August 2012

| DATE | AMOUNT | VENDOR | PURPOSE |
|------------------------|--------------------------|------------------------------------|--------------------------------------|
| 8/10/2012 8/24/2012 | 699,856.77 663,387.83 | BANK OF AMERICA BANK OF AMERICA | PAYROLL 08/10/12 PAYROLL 08/24/12 |
| | \$1,363,244.60 | | |

Exhibit "D"

IRWD Ledger Paymen
BANK: Bank of America N.A. Branch: Los Angeles
Bank Account Currency: USD (US Dollar)
Payment Type: All Payment Register For 01-AUG-12 To 31-AUG-12 Report Date: 17-SEP-2012 14:47 ngeles Account: Checking AP and PR Page: 1
Payment Currency: USD (US Dollar)
Display Supplier Address: No

| Payment | : Type: All | | | Di | splay Supplier Add: | ress: No | | |
|---------------------------------------|---------------------------------------|--------------------|--------------------------------------------------------|------|------------------------------------------------------|-----------------|------------------------|--------------------------|
| Payment Number | Sequence Num | Date | Supplier Name | Site | Payment Amount | Cleared Date | Cleared Amount | Status |
| | | | | | | | | |
| Payment Docum | nent : IRWD CH | ECK | | | | | | |
| 331996 | | 02-AUG-12 | SOUTH COAST AIR QUALITY MANAGEMENT DISTRICT | | 238.12 | | | Negotiable |
| 331997 | | 02-AUG-12 | | | 1,118.38 | | | Negotiable |
| 331998 | | 02-AUG-12 | AAF INTERNATIONAL AARP HEALTH CARE | | 210.92 | | | Negotiable |
| | | | OPTIONS | | | | | |
| 331999 | | 02-AUG-12 | ACCOUNT RECEIVABLE | | 3,591.73 | | | Negotiable |
| 332000 | | 02-AUG-12 | COLLECTIONS LLC ACCURATE MEASUREMENT | | 5,973.17 | | | Negotiable |
| 332001 | | 02-3117-12 | SYSTEMS INC | | 343.32 | | | Negotiable |
| 332002 | | 02-AUG-12 | AIRCLEAN SYSTEMS AIRGAS-WEST, INC. | | 175.6B | | | Negotiable |
| 332003 | | 02-AUG-12 | ALEXANDER CONTRACT SERVICES INC | | | | | Negotiable |
| 332004 | | 02-AUG-12 | AMES, LINDA ARCADIS U.S., INC. ASSETPOINT LLC AT&T | | 52.68 | | | Negotiable |
| 332005 | | 02-AUG-12 | ARCADIS U.S., INC. | | 15,534.57 | | | Negotiable |
| 332006 | | 02-AUG-12 | ASSETPOINT LLC | | 15,494.00 | | | Negotiable |
| 332007 | | 02-AUG-12 | AT&T | | 243.60 | | | Negotiable |
| 332008 | | 02-AIIC-12 | ληςη | | 49 69 | | | Negotiable |
| 332009 | | 02-AUG-12 | ATIENZA, AILEEN | | 57.90 | | | Negotiable |
| 332010 | | 02-AUG-12 | ATIENZA, AILEEN BANK OF AMERICA | | 26,908.40 | | | Negotiable |
| 332011 | | 02-AUG-12 | MERRILL LYNCH BATTERY SYSTEMS | | 3,595.32 | | | Negotiable |
| 332012 | | 00 2110 10 | INC | | 200.00 | | | Negotiable |
| 332013 | | | BDC SPECIAL WASTE BILL'S SWEEPING SERVICE INC | | 690.00 | | | Negotiable |
| 332014 | | 02-AUG-12 | BIOMAGIC INC | | 8,231.09 | | | Negotiable |
| 332015 | | | BLACK & VEATCH CORPORATION | | 129,900.00 | | | Negotiable |
| 332016 | | 02-AUG-12 | BOUCHER, DAVE | | 26.91 | | | Negotiable |
| 332017 | | 02-AUG-12 | BRITHINEE ELECTRIC | : | 10,302.83 | | | Negotiable |
| 332018 | | 02-AUG-12 | BROOKS UTILITI | | 689.30 | | | Negotiable |
| 332019 | | 02-AUG-12 | PRODUCTS GROUP BRUKER DALTRONICS, | | 2,068.80 | | | Negotiable |
| 332020 | | 02-AUG-12 | INC. BUSH & ASSOCIATES INC | | 1,940.00 | | | Negotiable |
| 332021 | | 02-AUG-12 | C WELLS PIPELINE MATERIALS INC | | 60,864.76 | | | Negotiable |
| 332022 | | 02-AIIG-12 | CADAVONA, ED | | 21.29 | | | Negotiable |
| 332023 | | | CALIFORNIA ASSOCIATION OF PUBLIC INFORMATION OFFICIALS | ī | 225.00 | | | Negotiable |
| IRWD Ledger | | | Payment | | For 01-AUG-12 To | 31-AUG-12 | Report Date: 17- | -SEP-2012 14:47 |
| BANK: Bank of Bank Acco Payment | America N.A. ount Currency: Type: All | Bran USD (US) | ch : Los Angeles Dollar) | | Account: Check Payment Curr splay Supplier Add | ency: USD (| R Page: US Dollar) | 2 |
| Payment Number | Sequence Num | Date | Supplier Name | Site | Payment Amount | Cleared Date | Cleared Amount | Status |
| | nent : IRWD CH | | | | | | | |
| 332024 | | 02 7170 1.2 | CALIFORNIA | | 2,925.00 | | | Negotiable |
| 332025 | | 02-AUG-12 | BARRICADE INC | | 8,722.16 | | | Negotiable |
| | | ** * | SUPPLY | | *************************************** | | | , |
| 332026 332027 | | | CANCELLIER, PETER CAPTIVE AUDIENCE | | 24.58 85.12 | | | Negotiable Negotiable |
| | | | MARKETING INC. | | | | | |
| 332028 | | | CARJUZAA, KIM | | 37.21 | | | Negotiable |
| 332029 | | 02-AUG-12 | | | 24.18 | | • | Negotiable |
| 332030 332031 | | 02-AUG-12 | CITIGROUP GLOBAL MARKETS INC. COASTAL IGNITION & | | 3,710.86 146.01 | | | Negotiable Negotiable |
| JJ20J1 | | 22 MOG-12 | CONTROLS, INC | • | 140.01 | | | MOGOLIANIE |
| 332032 | | 02-AUG-12 | COMMERCIAL CLEANING SYSTEMS | | 10,733.99 | | | Negotiable |
| 332033 | | 02-AUG-12 | INC CONDITION | | 5,886.25 | | | Negotiable |
| | | | MONITORING SERVICES INC | | | | | |
| 332034 | | | CONEYBEARE INC | | 7,709.02 | | | Negotiable |
| 332035 | | 02-AUG-12 | SYSTEMS INC | _ | 294.50 | | | Negotiable |
| 332036 | | | COX COMMUNICATIONS | i | 222.26 | | | Negotiable |
| 332037 | | 02-AUG-12 | | | 130.38 | | | Negotiable |
| 332038 | | 02-AUG-12 | DELPHIN COMPUTER SUPPLY | | 643.27 | | | Negotiable |
| 332039 | | 02-AUG-12 | DMYTRYSHYN, TODD | | 23.27 | | | Negotiable |
| | | | | | | | | |

| 332040 332041 | | DUCKWORTH, CRAIG ECOLOGY CONTROL | 31.73 5,278.86 | | | Negotiable Negotiable |
|----------------------------------------------------------------------------------|------------------------|-----------------------------------------------------------|-------------------------------------------------------------------------------------|---------------------------------|---------------------------------------|--------------------------|
| 332042 332043 | | INDUSTRIES ENCHEFF, JESSICA ENDRESS AND HAUSER | 12.02 2,372.86 | | | Negotiable Negotiable |
| 332044 | 02-AUG-12 | INC ENVIRON INTERNATIONAL | 6,528.01 | | | Negotiable |
| 332045 | 02-AUG-12 | CORP. ENVIRONMENTAL ENGINEERING AND | 28,111.42 | | | Negotiable |
| 332046 | 02-AUG-12 | CONTRACTING, INC. ENVIRONMENTAL | 2,287.39 | | | Negotiable |
| 332047 | 02-AUG-12 | EXPRESS INC ESKANDANIAN, PAYMON | 11.58 | | | Negotiable |
| 332048 332049 | 02-AUG-12 02-AUG-12 | EXPRESSAIR FARRELL & ASSOCIATES | 82.00 319.80 | | | Negotiable Negotiable |
| IRWD Ledger BANK: Bank of America N Bank Account Curre Payment Type: Al | ency: USD (US D | Payment in the Los Angeles | Register For 01-AUG-12 To Account: Check Payment Curr Display Supplier Add | ing AP and PR ency: USD (US | | SEP-2012 14:47 3 |
| | | | | Cleared | 5 1 | at the |
| | | | Site Payment Amount | | Cleared Amount | Status |
| Payment Document : IRV | VD CHECK | | | | | |
| 332050 | 02-AUG-12 | FERGUSON WATERWORKS | 4,627.86 | | | Negotiable |
| 332051 332052 | | FESSLER, RYAN FIRST CHOICE | 33.69 725.76 | | | Negotiable Negotiable |
| 332053 | 02-AUG-12 | SERVICES FIRST HEALTH LIFE AND HEALTH | 38.70 | | | Negotiable |
| 332054 | 02-AUG-12 | INSURANCE COMPANY FISHER SCIENTIFIC COMPANY LLC | 284.90 | | | Negotiable |
| 332055 332056 | 02-AUG-12 02-AUG-12 | FMH CORPORATION FORTIS RESOURCE | 1,570.00 7,046.40 | | | Negotiable Negotiable |
| 332057 | 02-AUG-12 | PARTNERS INC FRANCHISE TAX | 317.83 | | | Negotiable |
| 332058 | 02-AUG-12 | BOARD FRANK LA PLACA | 175.00 | | | Negotiable |
| 332059 | | EXTERMINATING INC Gabriel Vargas | 1,315.37 | | | Negotiable |
| 332060 332061 | 02-AUG-12 02-AUG-12 | | 37.25 1,258.06 | | | Negotiable Negotiable |
| 332062 | | GE ANALYTICAL | 8,732.90 | | | Negotiable |
| 332063 | 02-AUG-12 | INSTRUMENTS INC GENTERRA CONSULTANTS INC | 172.68 | | | Negotiable |
| 332064 332065 | 02-AUG-12 02-AUG-12 | | 169.12 2,608.73 | | | Negotiable Negotiable |
| 332066 | 02-AUG-12 | | | | | Negotiable |
| 332067 332068 | 02-AUG-12 02-AUG-12 | GUPTA, SANTOSH GUZMAN, RUBEN | 128.14 49.70 | | | Negotiable Negotiable |
| 332069 | 02-AUG-12 | | 4,773.26 | | | Negotiable |
| 332070 332071 | | HEARTLAND BUSINESS CREDIT CORPORATION HILL BROTHERS | | | | Negotiable Negotiable |
| 332072 | | CHEMICAL COMPANY HOME DEPOT USA INC | · | | | Negotiable |
| 332073 | | HOPKINS TECHNICAL PRODUCTS INC | 1,237.49 | | | Negotiable |
| 332074 332075 | 02-AUG-12 02-AUG-12 | HUMANA INSURANCE | 1,462.00 20.90 | | | Negotiable Negotiable |
| 332076 332077 | | COMPANY IBRAHIM, MAHA INLAND POTABLE | 135.33 69,103.00 | | | Negotiable Negotiable |
| 332078 | 02-AUG-12 | SERVICES, INC INTERIOR | 99.07 | | | Negotiable |
| IRWD Ledger BANK: Bank of America 1 Bank Account Curre Payment Type: A | ency: USD (US D | h : Los Angeles | Register For 01-AUG-12 To Account: Check Payment Curr Display Supplier Add | ing AP and PR ency: USD (US | Report Date: 17- Page: Dollar) | SEP-2012 14:47 4 |
| | | | | Cleared | | |
| | | | Site Payment Amount | | Cleared Amount | Status |
| Payment Document : IRW | VD CHECK | | | | | |
| 332079 | 02-AUG-12 | IRVINE PIPE & SUPPLY INC | 765.02 | | | Negotiable |
| 332080 | | IRWD-PETTY CASH CUSTODIAN | 710.47 | | | Negotiable |
| 332081 332082 | | IWATA, LISA J.P. MORGAN | 1,468.98 22,377.05 | | | Negotiable Negotiable |
| 332083 | 02-AUG-12 | SECURITIES, INC. | 10,493.32 | | | Negotiable |
| | | | | | | |

| | | CHEMICALS INC | | |
|----------------------------------------|-------------|-----------------------------------|----------------------------------------------|------------------------------------------|
| 332084 | 02-AUG-12 | JOHN MICHAEL COVAS | 99.90 | Negotiable |
| 332085 | | KILL-N-BUGS | 2,575.00 | Negotiable |
| | | TERMITE AND PEST | _, | y |
| | | CONTROL SERVICES | | |
| 332086 | 02-AUG-12 | KONECRANES INC | 320.00 | Negotiable |
| 332087 | | KOTAS, LAURIE | 339.07 | Negotiable |
| 332088 | | KS DIRECT LLC | 9,526.87 | Negotiable |
| 332089 | | LAGUNA BEACH | 1,496.62 | Negotiable |
| | | COUNTY WATER | · | • |
| | | DISTRICT | | |
| 332090 | 02-AUG-12 | LGC GEOTECHNICAL, | 775.00 | Negotiable |
| | | INC. | | |
| 332091 | 02-AUG-12 | LICTAWA, ROBERT | 31.73 | Negotiable |
| 332092 | 02-AUG-12 | LOFMAN, BO | 48.07 | Negotiable |
| 332093 | 02-AUG-12 | LR8 OWNER, LLC | 290.00 | Negotiable |
| 332094 | 02-AUG-12 | LUBRICATION | 2,801.93 | Negotiable |
| | | ENGINEERS, INC. | | |
| 332095 | 02-AUG-12 | MACIELLO, CHRISTI | 235.56 | Negotiable |
| 332096 | 02-AUG-12 | MBC APPLIED | 1,250.00 | Negotiable |
| | | ENVIRONMENTAL | | |
| | | SCIENCES | | |
| 332097 | 02-AUG-12 | MC MASTER CARR | 203.42 | Negotiable |
| | | SUPPLY CO | | |
| 332098 | | MISCOWATER | 7,873.62 | Negotiable |
| 332099 | | MOUSE GRAPHICS | 513.54 | Negotiable |
| 332100 | 02-AUG-12 | | 8,867.95 | Negotiable |
| | | MAINTENANCE | | |
| | | EQUIPMENT INC | | |
| 332101 | 02-AUG-12 | MUNICIPAL WATER | 684,863.25 | Negotiable |
| | | DISTRICT OF ORANGE | | |
| ** | | COUNTY | | |
| *332102 | 02-AUG-12 | NATIONAL READY | 3,321.39 | Negotiable |
| 220102 | | MIXED CONCRETE CO | 17.14 | * 11.33 |
| 332103 | | NEIMAN, MAURICE | 17.14 | Negotiable |
| 332104 332105 | | NEPTUNE TECHNOLOGY | 48,293.55 48.36 | Negotiable |
| 332105 | | NEWELL, DEBRA OLIN CORPORATION | 7,508.75 | Negotiable |
| | 02-A0G-12 | | /,508.75 ister For 01-AUG-12 To 31-AUG-12 | Negotiable |
| IRWD Ledger BANK: Bank of America N.A. | Branc | h : Los Angeles | Account: Checking AP and P | Report Date: 17-SEP-2012 14:47 R Page: 5 |
| Bank Account Currency: | | | Payment Currency: USD (| |
| Payment Type: All | רפט (טיט ד | OTTGL) | Display Supplier Address: No | OB DOLLAL } |
| reament tabe: wit | | | probrel subbriet wooress: No | |

| | | | | | Cleared | | |
|----------------|-------------------|---------------------------------------------------|------|----------------|---------|----------------------------------------|------------|
| Payment Number | Sequence Num Date | Supplier Name | Site | Payment Amount | Date | Cleared Amount | Status |
| | ent : IRWD CHECK | | | | | AN | |
| 332107 | 02-AUG-12 | ON ASSIGNMENT LAB | | 6,130.64 | | | Negotiable |
| 332108 | 02-AUG-12 | ONESOURCE DISTRIBUTORS LLC | | 7,404.65 | | | Negotiable |
| 332109 | 02-AUG-12 | ORANGE COUNTY TREASURER | | 70.00 | | | Negotiable |
| 332110 | 02-AUG-12 | OWEN, MARTHA | | 17.09 | | | Negotiable |
| 332111 | 02-AUG-12 | | | 13,265.51 | | | Negotiable |
| 332112 | 02-AUG-12 | PAULUS ENGINEERING INC | | 11,497.48 | | | Negotiable |
| 332113 | 02-AUG-12 | PEARPOINT | | 284.59 | | | Negotiable |
| 332114 | 02-AUG-12 | PERKINELMER HEALTH SCIENCES INC | | 3,236.89 | | | Negotiable |
| 332115 | 02-AUG-12 | PINNACLE TOWERS | | 560.99 | | | Negotiable |
| 332116 | 02-AUG-12 | PRAXAIR DISTRIBUTION INC | | 1,565.69 | | | Negotiable |
| 332117 | 02-AUG-12 | PRESLEY, MARY | | 473.56 | | | Negotiable |
| 332118 | 02-AUG-12 | PUBLIC STORAGE | | 1,528.37 | | | Negotiable |
| 332119 | 02-AUG-12 | QUINN POWER SYSTEMS | | 513.74 | | | Negotiable |
| 332120 | 02-AUG-12 | R&B AUTOMATION INC | | 8,442.28 | | | Negotiable |
| 332121 | 02-AUG-12 | RALPH ANDERSEN & ASSOCIATES | | 6,125.00 | | | Negotiable |
| 332122 | 02-AUG-12 | RAM AIR ENGINEERING INC | | 235.00 | | | Negotiable |
| 332123 | 02-AUG-12 | REESE, CHRIS | | 19.77 | | | Negotiable |
| 332124 | 02-AUG-12 | ROYAL PLYWOOD COMPANY | | 1,296.77 | | | Negotiable |
| 332125 | 02-AUG-12 | SANDERS PAVING INC | | 7,176.00 | | | Negotiable |
| 332126 | 02-AUG-12 | SANTA ANA BLUE PRINT | | 1,380.04 | | | Negotiable |
| 332127 | 02-AUG-12 | SCHINDLER ELEVATOR CORPORATION | | 176.40 | | | Negotiable |
| 332128 | 02-AUG-12 | | | 42.92 | | | Negotiable |
| 332129 | 02-AUG-12 | SHAFER, JONATHAN | | 59.85 | | | Negotiable |
| 332130 | 02-AUG-12 | | | 1,208.84 | | | Negotiable |
| 332131 | 02-AUG-12 | SHEKARAMIZ, MIKE | | 21.49 | | | Negotiable |
| 332132 | 02-AUG-12 | | | 4,642.40 | | | Negotiable |
| 332133 | 02-AUG-12 | SOUTH COAST AIR QUALITY MANAGEMENT DISTRICT | | 5,871.34 | | | Negotiable |

IRWD Ledger Payme
BANK: Bank of America N.A. Branch : Los Angeles
Bank Account Currency: USD (US Dollar)
Payment Type: All Payment Register For 01-AUG-12 To 31-AUG-12 Report Date: 17-SEP-2012 14:47 geles Account: Checking AP and PR Page: 6 Payment Currency: USD (US Dollar)
Display Supplier Address: No

| rayment | Type: All | | | | ispiay supplier Add. | ress: No | | |
|------------------|--------------------------------------------|------------------------|-----------------------------------------------|----------------|---------------------------------------------------------------------------|----------------------|-----------------------------------------------|--------------------------|
| | | | Supplier Name | | | | Cleared Amount | Status |
| | ent : IRWD CH | | | | | | | |
| 332134 | | | SOUTHERN CALIFORNIA EDISON COMPANY | | 492,824.76 | | | Negotiable |
| 332135 332136 | | | SUCCESS MANAGEMENT SUKUT CONSTRUCTION | | 27.14 993.68 | | | Negotiable Negotiable |
| 332137 | | 02-AUG-12 | INC SUPERMEDIA LLC | | 71.25 | | | Negotiable |
| 332138 332139 | | | SYNAGRO SOUTH, LLC T AND S LARSEN | | 19,705.00 540.00 | | | Negotiable Negotiable |
| 332140 | | 02-AIIG-12 | MAINTENANCE TEKDRAULICS | | 2,703.00 | | | Negotiable |
| 332141 | | | THE GAS COMPANY | | 3,068.03 | | | Negotiable |
| 332142 | | | THYSSENKRUPP ELEVATOR | | 210.87 | | | Negotiable |
| 332143 332144 | | | TRAN, JOHN TROPICAL PLAZA NURSERY INC | | 25.71 16,990.70 | | | Negotiable Negotiable |
| 332145 | | 02-AUG-12 | TRUGREEN LANDCARE | | 200.00 | | | Negotiable |
| 332146 | | 02-AUG-12 | TUOMINEN, KENT | | 33.74 | | | Negotiable |
| 332147 | | | TURBEDSKY, ERIC | | 50.14 | | | Negotiable |
| 332148 | | | UNITED PARCEL SERVICE INC | | 41.38 | | | Negotiable |
| 332149 | | | UNITED STATES POST OFFICE | | 25,000.00 | | | Negotiable |
| 332150 | | 02-AUG-12 | US BANK NAT'L ASSOC N.DAKOTA | | 1,250.00 | | | Negotiable |
| 332151 | | | US PEROXIDE LLC | | 18,806.75 | | | Negotiable |
| 332152 | | 02-AUG-12 | UTILITY SYSTEMS SCIENCE & SOFTWARE INC. | | 840.00 | | | Negotiable |
| 332153 | | 02-AUG-12 | VERIZON CALIFORNIA | • | 228.36 | | | Negotiable |
| 332154 | | 02-AUG-12 | VERIZON WIRELESS SERVICES LLC | | 6,680.31 | | | Negotiable |
| 332155 | | 02-AUG-12 | VULCAN MATERIALS COMPANY | | 2,523.96 | | | Negotiable |
| 332156 | | 02-AUG-12 | VWR INTERNATIONAL, LLC | | 415.44 | | | Negotiable |
| 332157 | | 02-AUG-12 | WASTE MANAGEMENT OF ORANGE COUNTY | | 1,610.14 | | | Negotiable |
| 332158 | | 02-AUG-12 | WECK LABORATORIES | | 2,998.00 | | | Negotiable |
| 332159 | | 02-AUG-12 | WEST COAST SAND & GRAVEL INC. | | 3,454.13 | | | Negotiable |
| Bank Acco | America N.A. unt Currency: Type: All | Bran USD (US) | Payment ch : Los Angeles Dollar) | | For 01-AUG-12 To Account: Check Payment Curr isplay Supplier Add | ing AP and ency: USD | Report Date: 17- PR Page: (US Dollar) | -SEP-2012 14:47 7 |
| | | | Supplier Name | | | | Cleared Amount | Status |
| | ent : IRWD CH | | | | | | | |
| 332160 | | 02-AUG-12 | WOODRUFF, SPRADLIN | | 140.00 | | | Negotiable |
| 332161 | | 02-AUG-12 | | | 34.17 | | | Negotiable |
| 332162 | | 02-AUG-12 | YSI INCORPORATED | | 650.46 | | | Negotiable |
| 332163 332164 | | 02-AUG-12 | | | 105.79 137.94 | | | Negotiable Negotiable |
| 332164 | | 02-AUG-12 02-AUG-12 | | | 12.00 | | | Negotiable |
| 332166 | | 02-AUG-12 | | | 198.89 | | | Negotiable |
| 332167 | | 02-AUG-12 | Franklin Soto | | 6.60 | | | Negotiable |
| 332168 | | 02-AUG-12 | | | 125.00 | | | Negotiable |
| 332169 | | 02-AUG-12 | | | 24.80 | | | Negotiable |
| 332170 | | 02-AUG-12 | | | 150.00 | | | Negotiable |
| 332171 332172 | | 02-AUG-12 02-AUG-12 | | | 258.63 12.10 | | | Negotiable Negotiable |
| 332172 | | 02-AUG-12 | | | 642.37 | | | Negotiable |
| 332173 | | | MARSH RISK & | LOS ANGELES | 9,042.00 | | | Negotiable |
| 332175 | | | HILLS, JOHN | ORANGE | 900.00 | | | Negotiable |
| 332176 | | 09-AUG-12 | | | 90.75 | | | Negotiable |
| 332177 | | | Michael Hoolihan | | 90.75 | | | Negotiable |
| 332178 | | 09-AUG-12 | | | 18.64 | | | Negotiable |
| 332179 332180 | | 09-AUG-12 | 3M COMPANY A & Y ASPHALT | | 143.00 20,777.00 | | | Negotiable Negotiable |
| 332181 | | | CONTRACTORS INC ACCURATE AIR | | 3,520.97 | | | Negotiable Negotiable |
| 332182 | | 09-AUG-12 | ENGINEERING INC | | 346.52 | | | Negotiable |
| | | 12 | CORP | | 5 10.02 | | | _, |

| 332183 | 09-AUG-12 | AERATION INDUSTRIES | 7,000.00 | | | Negotiable |
|---------------------------------------------------------------------------------------------------|-----------------------------------------|-----------------------------------------------------------------------------------------------|---------------------------------------------------------------|-----------------|------------------|------------------------------------------------------|
| | | INTERNATIONAL INC | | | | |
| 332184 | | AFTABI ARASH | 16.04 | | | Negotiable |
| 332185 | | AIRGAS-WEST, INC. | 1,938.14 | | | Negotiable |
| 332186 | 09-AUG-12 | AMERICAN MESSAGING SERVICES LLC | 297.73 | | | Negotiable |
| 332187 | 09-AIIG-12 | ANGLIN KEVIN | 35.39 | | | Negotiable |
| 332188 | | ANTHEM BLUE CROSS | 1,474.40 | | | Negotiable |
| 332189 | | ARCADIS U.S., INC. | 4,066.00 | | | Negotiable |
| 332190 | | ARMORCAST PRODUCTS | | | | Negotiable |
| | | COMPANY | | | | |
| 332191 | 09-AUG-12 | | 243.00 | | | Negotiable |
| 332192 | 09-AUG-12 | | 24,088.24 | | | Negotiable |
| 332193 | 09-AUG-12 | | 2,893.28 813.25 | | | Negotiable |
| 332194 | 09-AUG-12 | BANK OF AMERICA MERRILL LYNCH | 013.23 | | | Negotiable |
| IRWD Ledger | | | Register For 01-AUG-12 To | 31-AUG-12 | Report Date: 17- | -SEP-2012 14:47 |
| BANK: Bank of America N.A. | . Branc | | | | Page: | 8 |
| Bank Account Currency | | | Payment Curr | ency: USD (US | Dollar) | |
| Payment Type: All | | | Display Supplier Add | ress: No | | |
| | | | | | | |
| | | | | Cleared | | |
| Payment Number Sequence Nu | ım Date | Supplier Name | Site Payment Amount | | Cleared Amount | Status |
| | | | | | | |
| Payment Document : IRWD (| | | | | | |
| | | | | | | |
| 332195 | 09-AUG-12 | BATTERY | 105.60 | | | Negotiable |
| | | SPECIALTIES | | | | |
| 332196 | 09-AUG-12 | BECKMAN COULTER | 1,606.50 | | | Negotiable |
| 222107 | 00 | INC | | | | M |
| 332197 | 09-AUG-12 | | 555.00 | | | Negotiable |
| 333100 | 00-7170-10 | EQUIPMENT REPAIR, BOYD & ASSOCIATES | 050 00 | | | Negotiable |
| 332198 332199 | 09-AUG-12 | | 850.00 419.18 | | | Negotiable Negotiable |
| 332200 | | CAL WATER | 80.00 | | | Negotiable Negotiable |
| 552200 | 05 1100 12 | PURIFICATION | ****** | | | 11090010010 |
| 332201 | 09-AUG-12 | CALIFORNIA | 13,236.04 | | | Negotiable |
| | | BARRICADE INC | | | | |
| 332202 | 09-AUG-12 | CALIFORNIA UTILITY | 4,578.52 | | | Negotiable |
| | | EQUIPMENT INC. | | | | |
| 332203 | 09-AUG-12 | CALTRANS DISTRICT | 64,500.61 | | | Negotiable |
| 332204 | 00-700-12 | 12 CANON BUSINESS | 1,389.97 | | | Negotiable |
| 332204 | 05 A0G 12 | SOLUTIONS INC | 2,303.37 | | | negotiable |
| 332205 | 09-AUG-12 | | 12,289.58 | | | Negotiable |
| | | SOLUTIONS INC | | | | |
| 332206 | 09-AUG-12 | CANON FINANCIAL | 7,090.20 | | | Negotiable |
| | | SERVICES INC | | | | |
| 332207 | 09-AUG-12 | CAPTIVE AUDIENCE | 85.12 | | | Negotiable |
| 332208 | 09-AUG-12 | MARKETING INC. CDW GOVERNMENT LLC | 3,995.37 | | | Negotiable |
| 332209 | 09-AUG-12 | | 29,141.00 | | | Negotiable |
| 332210 | 09-AUG-12 | | 120.25 | | | Negotiable |
| 332211 | 09-AUG-12 | | 6,261.20 | | | Negotiable |
| | | INTERNATIONAL INC | | | | |
| 332212 | | CITY OF IRVINE | 396.43 | | | Negotiable |
| 332213 | 09-AUG-12 | CITY OF LAKE | 15,798.12 | | | Negotiable |
| | | FOREST | | | | |
| 332214 | 09-AUG-12 | | 906.50 528.45 | | | Negotiable |
| 332215 332216 | 09-AUG-12 | CLEARINGHOUSE COASTAL TRAFFIC | 510.00 | | | Negotiable Negotiable |
| 332210 | 09-A0G-12 | SYSTEMS, INC | 310:00 | | | Regotiable |
| 332217 | 09-AUG-12 | COMMERCIAL DOOR OF | 1,675.23 | | | Negotiable |
| | | ORANGE COUNTY, | 2,0.0120 | | | J |
| | | INC. | | | | |
| 332218 | | CONEYBEARE INC | 3,945.70 | | | Negotiable |
| 332219 | | COUSINS, HUGH | 306.46 | | | Negotiable |
| 332220 | | COX COMMUNICATIONS | | | | Negotiable |
| 332221 | U9-AUG-12 | CREDENTIAL CHECK | 83.82 | | | Negotiable |
| 332222 | 00-7177-12 | CORPORATION CROSSBRIDGE | 114.63 | | | Negotiable |
| 332222 | 09-AUG-12 | SOLUTIONS INC | . 114.63 | | | Negotiable |
| IRWD Ledger | | | Register For 01-AUG-12 To | 31-AUG-12 | Report Date: 17 | -SEP-2012 14:47 |
| BANK: Bank of America N.A | . Bran | ch : Los Angeles | Account: Check | | Page: | 9 |
| | | | Payment Curr | ency: USD (US | | |
| Bank Account Currency | | | Display Supplier Add | ress. No | | |
| Bank Account Currency Payment Type: All | , | | Dispiny Supplier Add | LCDD. NO | | |
| | ,, ,,,,,,,,,,,,,,,,,,,,,,,,,,,,,,,,,,,, | | Dispiny Supplier Acc | ress. no | | |
| | ,, ,,,,,,,,,,,,,,,,,,,,,,,,,,,,,,,,,,,, | | Display Supplied Add | | | |
| Payment Type: All | | Supplier Name | | Cleared | Cleared Amount | C+ 0+ 11 5 |
| Payment Type: All Payment Number Sequence N | ım Date | | Site Payment Amount | Cleared Date | Cleared Amount | Status |
| Payment Type: All | um Date | | Site Payment Amount | Cleared Date | | |
| Payment Type: All | um Date | | Site Payment Amount | Cleared Date | | |
| Payment Type: All | um Date | | Site Payment Amount | Cleared Date | | |
| Payment Type: All Payment Number Sequence No | um Date CHECK 09-AUG-12 | CRUZ MANNY D CSAC EXCESS | Site Payment Amount | Cleared Date | | |
| Payment Type: All Payment Number Sequence Non Payment Document : IRWD 0 | um Date CHECK 09-AUG-12 | CRUZ MANNY D CSAC EXCESS INSURANCE | Site Payment Amount | Cleared Date | | Negotiable |
| Payment Type: All Payment Number Sequence N Payment Document : IRWD 0 332223 332224 | um Date | CRUZ MANNY D CSAC EXCESS INSURANCE AUTHORITY | Site Payment Amount 128.03 552,894.00 | Cleared Date | | Negotiable Negotiable |
| Payment Type: All Payment Number Sequence Non Payment Document : IRWD 0 | um Date | CRUZ MANNY D CSAC EXCESS INSURANCE AUTHORITY D & H WATER | Site Payment Amount | Cleared Date | | Negotiable |
| Payment Type: All Payment Number Sequence No Payment Document : IRWD 0 332223 332224 332225 | um Date | CRUZ MANNY D CSAC EXCESS INSURANCE AUTHORITY D & H WATER SYSTEMS INC. | Payment Amount 128.03 552,894.00 2,760.13 | Cleared Date | | Negotiable Negotiable Negotiable |
| Payment Type: All Payment Number Sequence N Payment Document : IRWD 0 332223 332224 | um Date | CRUZ MANNY D CSAC EXCESS INSURANCE AUTHORITY D & H WATER SYSTEMS INC. DAN'S MACHINE | Site Payment Amount 128.03 552,894.00 | Cleared Date | | Negotiable Negotiable |
| Payment Type: All Payment Number Sequence No Payment Document : IRWD 0 332223 332224 332225 | um Date | CRUZ MANNY D CSAC EXCESS INSURANCE AUTHORITY D & H WATER SYSTEMS INC. | Payment Amount 128.03 552,894.00 2,760.13 | Cleared Date | | Negotiable Negotiable Negotiable |
| Payment Type: All Payment Number Sequence No Payment Document: IRWD 0 332223 332224 332225 332226 | Date | CRUZ MANNY D CSAC EXCESS INSURANCE AUTHORITY D & H WATER SYSTEMS INC. DAN'S MACHINE TOOL, INC | Payment Amount 128.03 552,894.00 2,760.13 219.34 5,430.00 | Cleared Date | | Negotiable Negotiable Negotiable Negotiable |

| 332229 | 09-AUG-12 | DME INC | 4,137.61 | | Negotiable |
|-------------|------------|--------------------|----------------|-----------|--------------------------------|
| 332230 | 09-AUG-12 | DUDEK | 1,755.00 | | Negotiable |
| 332231 | 09-AUG-12 | ELECTRICAL SYSTEMS | 30,050.00 | | Negotiable |
| | | ENGINEERING | | | |
| 332232 | 09-AUG-12 | ENVIRONMENTAL | 131.65 | | Negotiable |
| | | RESOURCE | | | |
| | | ASSOCIATES | | | |
| 332233 | 09-AUG-12 | ESA PWA | 2,970.04 | | Negotiable |
| 332234 | 09-AUG-12 | FARRELL & | 249.41 | | Negotiable |
| | | ASSOCIATES | | | |
| 332235 | 09-AUG-12 | FERGUSON | 19,806.98 | | Negotiable |
| | | WATERWORKS | | | |
| 332236 | 09-AUG-12 | FIDELITY SECURITY | 5,725.68 | | Negotiable |
| | | LIFE INSURANCE | | | |
| | | COMPANY | | | |
| 332237 | 09-AUG-12 | FISHER SCIENTIFIC | 2,849.78 | | Negotiable |
| | | COMPANY LLC | | | |
| 332238 | 09-AUG-12 | FLW SERVICE | 187.50 | | Negotiable |
| | | CORPORATION | | | |
| 332239 | 09-AUG-12 | FORTIS RESOURCE | 8,935.20 | | Negotiable |
| | | PARTNERS INC | | | |
| 332240 | 09-AUG-12 | FRANCHISE TAX | 150.00 | | Negotiable |
| | | BOARD | | | |
| 332241 | 09-AUG-12 | GATEWAY PACIFIC | 120,382.51 | | Negotiable |
| | | CONTRACTORS, INC. | | | - |
| 332242 | 09-AUG-12 | GMU GEOTECHNICAL | 765.00 | | Negotiable |
| | | INC | | | |
| 332243 | 09-AUG-12 | GRAINGER | 4,520.68 | | Negotiable |
| 332244 | 09-AUG-12 | | 632.50 | | Negotiable |
| | - | ASSOCIATES | | | - |
| 332245 | 09-AUG-12 | HILL BROTHERS | 20,886.20 | | Negotiable |
| | | CHEMICAL COMPANY | · | | • |
| 332246 | 09-AUG-12 | | 631.99 | | Negotiable |
| 332247 | 09-AUG-12 | | 45,999.18 | | Negotiable |
| 332248 | 09-AUG-12 | INTERNAL REVENUE | 1,462.79 | | Negotiable |
| | 03 1.00 12 | SERVICE | 2,1021.5 | | |
| TDWD 7 - do | | | E 01 NUC 10 He | 21 700 12 | Depart Date: 17-000-2012 14:45 |

RWD Ledger Payment Register For 01-AUG-12 To 31-AUG-12 Report Date: 17-SEP-2012 14:47
BANK: Bank of America N.A. Branch: Los Angeles Account: Checking AP and PR Page: 10
Bank Account Currency: USD (US Dollar) Payment Currency: USD (US Dollar)
Payment Type: All Display Supplier Address: No

| Payment Number | Sequence Num Date | | | Payment Amount | | Cleared Amoun | |
|----------------|------------------------|---------------------------------------------|--------------|----------------|----------------|---------------|-------------------|
| Payment Docume | ent : IRWD CHECK | | | | | | |
| 332249 | 09-AUG-12 | ! ION WAVE TECHNOLOGIES | | 11,000.00 | | | Negotiable |
| 332250 | 09-AUG-12 | | | 1,593.96 | | | Negotiable |
| 332251 | 09-AUG-12 | RVINE PIPE & SUPPLY INC | | 276.70 | | | Negotiable |
| 332252 | 09-AUG-12 | RVINE UNIFIED SCHOOL DISTRICT | | 38,877.54 | | | Negotiable |
| 332253 | 09-AUG-12 | JOHN G. ALEVIZOS | | 232.00 | | | Negotiable |
| 332254 | 09-AUG-12 | JONES & STOKES ASSOCIATES, INC | | 5,574.66 | | | Negotiable |
| 332255 | 09-AUG-12 | RAZARIANS & ASSOCIATES, INC. | | 2,052.50 | | | Negotiable |
| 332256 | 09-AUG-12 | | | 3,277,12 | | | Negotiable |
| 332257 | 09-AUG-12 | | | 2,075.00 | | | Negotiable |
| 332258 | 09-AUG-12 | KIRI, URI | | 42.38 | | | Negotiable |
| 332259 | 09-AUG-12 | KONECRANES INC | | 2,750.00 | | | Negotiable |
| 332260 | 09-AUG-12 | LAKE FOREST II MHO | | 1,901.18 | | | Negotiable |
| 332261 | 09-AUG-12 | LEADERSHIP TOMORROW | | 1,400.00 | | | Negotiable |
| 332262 | 09-AUG-12 | LGC GEOTECHNICAL, INC. | | 4,110.00 | | | Negotiable |
| 332263 | 09-AUG-12 | LSA ASSOCIATES INC | | 190.00 | | | Negotiable |
| 332264 | 09-AUG-12 | MC MASTER CARR SUPPLY CO | | 96.07 | | | Negotiable |
| 332265 | 09-AUG-12 | MCR TECHNOLOGIES | | 6,013.05 | | | Negotiable |
| 332266 | 09-AUG-12 | <pre>MERCHANTS LANDSCAPE SERVICES INC</pre> | | 7,280.00 | | | Negotiable |
| 332267 | 09-AUG-12 | MOUSE GRAPHICS | | 214.96 | | | Negotiable |
| 332268 | 09-AUG-12 | NASIRY, LADAN | | 27.04 | | | Negotiable |
| 332269 | 09-AUG-12 | NATIONAL READY MIXED CONCRETE CO | | 5,090.44 | | | Negotiable |
| 332270 | 09-AUG-12 | NATURES IMAGE INC | | 3,156.42 | | | Negotiable |
| 332271 | 09-AUG-12 | NINYO & MOORE | | 3,924.00 | | | Negotiable |
| 332272 | 09-AUG-12 | | | 21,227.20 | | | Negotiable |
| 332273 | 09-AUG-12 | | | 7,626.97 | | | Negotiable |
| 332274 | 09-AUG-12 | | | 2,349.56 | | | Negotiable |
| IRWD Ledger | | | Register For | 01-AUG-12 To | 31-AUG-12 | Report Date: | 17-SEP-2012 14:47 |
| | America N.A. Bran | | - | Account: Check | | Page: | 11 |
| Bank Accor | unt Currency: USD (US | Dollar) | | Payment Curr | ency: USD (US | Dollar) | |

Payment Type: All

Display Supplier Address: No

| Payment Number | | | Supplier Name | Site Payment Amoun | | Cleared Amount | Status |
|----------------------------|---------------------------------------------|------------------------|-----------------------------------------------------------|---------------------------|------------------------------------|------------------|--------------------------|
| Payment Docum | ent : IRWD CH | | | | | | |
| 332275 | | 09-AUG-12 | ONESOURCE | 265.0 | L | | Negotiable |
| 332276 | | 09-AUG-12 | DISTRIBUTORS LLC PACIFIC PARTS & | 5,720.0 | 1 | | Negotiable |
| 332277 | | 09-AUG-12 | CONTROLS INC PAPER DEPOT | 952.8 | 5 | | Negotiable |
| 332278 | | 09-AUG-12 | DOCUMENT DESTRUCTION LLC PASCAL & LUDWIG | 119,454.5 |) | | Negotiable |
| 332279 | | 09-AUG-12 | CONSTRUCTORS PAUL E BRADLEY INC | 2,655.0 |) | | Negotiable |
| 332280 | | | PAULUS ENGINEERING | | | | Negotiable |
| 332281 332282 | | 09-AUG-12 09-AUG-12 | PEARPOINT PERKINELMER HEALTH | 253.1° 51,536.4 | | | Negotiable Negotiable |
| 332283 | | 09-AUG-12 | SCIENCES INC PERS LONG TERM | 1,235.3 | | | Negotiable |
| 332284 | | 00-2110-12 | CARE | 23.8 | | | - |
| 332285 | | 09-AUG-12 | | 224.1 | | | Negotiable Negotiable |
| 332286 | | 09-AUG-12 | DISTRIBUTION INC | 486.0 |) | | Negotiable |
| 332287 | | | PURE EFFECT INC | 5,945.0 | | | Negotiable |
| 332288 | | 09-AUG-12 | | | | | Negotiable |
| 332289 | | 09-AUG-12 | QZINA SPECIALTY FOODS | 801.8 | 5 | | Negotiable |
| 332290 | | 09-AUG-12 | RAINBOW DISPOSAL CO INC | 482.2 | 2 | | Negotiable |
| 332291 332292 | | 09-AUG-12 09-AUG-12 | | 66,003.4 403.5 | | | Negotiable Negotiable |
| | | | INC | | | | |
| 332293 332294 | | | ROBBINS GERALDINE RRM DESIGN GROUP | 46.5 | | | Negotiable |
| 332295 | | | SANDERS PAVING INC | 6,860.0 35,750.0 | | | Negotiable Negotiable |
| 332296 | | | SANTA ANA BLUE PRINT | 1,151.6 | | | Negotiable |
| 332297 332298 | | | SANTA ANA CITY OF SANTA MARGARITA | 39,520.7 10,898.3 | | | Negotiable Negotiable |
| 332299 | | 09-AUG-12 | WATER DISTRICT SHAMROCK SUPPLY CO | 1,170.5 | 3 | | Negotiable |
| 332300 | | 09-AUG-12 | INC SOUTH COAST WATER | 256.6 | 5 | | Negotiable |
| 332301 | | 09-AUG-12 | CO. SOUTH COAST WATER | 2,703.4 | | | Negotiable |
| IRWD Ledger | | | DISTRICT | Register For 01-AUG-12 To | 31-AIIG-12 | Report Date: 17- | SEP-2012 14:4 |
| BANK: Bank of Bank Acco | America N.A. ount Currency: Type: All | | ch : Los Angeles | Account: Che | cking AP and PR crency: USD (U | Page: 1 | .2 |
| | | | | | Cleared | | |
| Payment Number | | | | Site Payment Amou | | Cleared Amount | Status |
| Payment Docum | ent : IRWD CH | ECK | | | | | |
| 332302 | | 09-AUG-12 | SOUTHERN CALIFORNIA EDISON | 8,892.4 | 2 | | Negotiable |
| 332303 | | 09-AUG-12 | COMPANY SOUTHERN | 5,000.0 | | | Negotiable |
| | | | CALIFORNIA WATER COMMITTEE INC | | | | |
| 332304 | | 09-AUG-12 | | 176.8 | | | Negotiable |
| 332305 332306 | | 09-AUG-12 09-AUG-12 | SPRATT SUSAN SS MECHANICAL | 7.9 13,523.2 | | | Negotiable Negotiable |
| 332307 | | 09-AUG-12 | CORPORATION STANTEC CONSULTING | · | | | Negotiable |
| 332308 | | 09-AUG-12 | SERVICES INC. SULLY-MILLER | 276,335.4 | 7 | | Negotiable |
| 332309 | | 09-AUG-12 | CONTRACTING CO. SULLY-MILLER | 14,543.9 | | | Negotiable |
| 332310 | | 09-AUG-12 | CONTRACTING CO. TESTAMERICA | 21.0 | | | Negotiable |
| | | | LABORATORIES, INC | | | | _ |
| 332311 | | 09-AUG-12 | | 10,622.5 | | | Negotiable |
| 332312 332313 | | 09-AUG-12 09-AUG-12 | THE FURMAN GROUP THOMAS HARDER & CO | 10,045.0 1,447.5 | | | Negotiable Negotiable |
| 332314 | | 09-AUG-12 | TROPICAL PLAZA | 8,230.9 | | | Negotiable |
| 332315 | | 09-AUG-12 | NURSERY INC TRUGREEN LANDCARE | 354.2 | 5 | | Negotiable |
| 332316 | | 09-AUG-12 | | 625.1 | | | Negotiable |
| 332317 | | 09-AUG-12 | INC ULTRA SCIENTIFIC | 839.5 | | | Negotiable |
| 332318 | | 09-AUG-12 | UNDERGROUND SERVICE ALERT OF SOUTHERN CALIFORNIA | 613.5 |) | | Negotiable |

| 332319 | | | | | | | |
|----------------------------------------------------------------------------------------------------------------------------------------------|--------------------------------------------|--------------------------------------------------------------------------------------------------------------------------------------------------------|------------------------------------------------------------------------------------------------------------------------------------------------------------------------------------------------------------------------------|--------------------------------------------------------------------------------------------------------------------------------------------------------------------------|----------------------------------------------------------------|--------------------------------|-----------------------------------------------------------------------------------------------------------------------------------------------------------------|
| 332313 | | 09-AUG-12 | UNITED PARCEL | 35.11 | | | Negotiable |
| 332320 | | 00-3110-12 | SERVICE INC UNITED PARTITION | E 202 0E | | | Nogotiable |
| 332320 | | 09-A0G-12 | SYSTEMS INC | 5,383.95 | | | Negotiable |
| 332321 | | | URS CORPORATION | 45,528.40 | | | Negotiable |
| 332322 | | 09-AUG-12 | US BANK NAT'L ASSOC N.DAKOTA | 1,250.00 | | | Negotiable |
| 332323 | | | US PEROXIDE LLC | 16,706.11 | | | Negotiable |
| 332324 | | 09-AUG-12 | USA MOBILITY WIRELESS INC | 70.83 | | | Negotiable |
| 332325 | | 09-AUG-12 | VULCAN MATERIALS | 2,684.42 | | | Negotiable |
| 332326 | | 09-AUG-12 | COMPANY WATERLINE | 16,489.19 | | | Negotiable |
| | | | TECHNOLOGIES INC | | | | - |
| RWD Ledger BANK: Bank of A | America N.A. | Branc | Payment ch : Los Angeles | Register For 01-AUG-12 To Account: Check | | Report Date: 17 | 7-SEP-2012 14:47 13 |
| Bank Accou | unt Currency: | USD (US I | Dollar) | Payment Curr | ency: USD (US | | 10 |
| Payment | Type: All | | | Display Supplier Add | ress: No | | |
| | | | | | | | |
| Payment Number | Semience Num | Date | Supplier Name | Site Payment Amount | Cleared | Cleared Amount | Status |
| | | | | | | | |
| Payment Docume | ent : IRWD CH | ECK | | | | | |
| 332327 | | 09-AUG-12 | WECK LABORATORIES | 2,180.00 | | | Negotiable |
| 332328 | | 00 NIG 10 | INC | 1 422 00 | | | |
| 332320 | | 09-AUG-12 | EXTERMINATOR | 1,422.00 | | | Negotiable |
| 22222 | | | COMPANY | | | | |
| 332329 | | 09-AUG-12 | WIRELESS WATCHDOGS | 1,052.00 | | | Negotiable |
| 332330 | | 09-AUG-12 | XYLEM WATER | 1,438.81 | | | Negotiable |
| 332331 | | 10-AUG-12 | SOLUTIONS USA INC BANK OF NEW YORK | NEWARK 16,650.00 | | | Negotiable |
| | | 12 | MELLON TRUST | 10,000,00 | | | |
| 332332 | | 10-Afig-12 | COMPANY NA ACTION ELECTRIC | 706.98 | | | Negotiable |
| | | | CORP | | | | - |
| 332333 332334 | | | CH2M HILL, INC CHANG, FENG-CHANG | 2,415.00 155.54 | | | Negotiable Negotiable |
| 332335 | | | CHEN, FANGI | 25.32 | | | Negotiable |
| 332336 | | | CITY OF TUSTIN | 218.77 | | | Negotiable |
| 332337 | | 10-AUG-12 | CONEYBEARE INC | 3,166.80 | | | Negotiable |
| 332338 | | 10-AUG-12 | | 33.15 | | | Negotiable |
| 332339 | | | DE MOULIN, DIANE | 79.00 | | | Negotiable |
| 332340 | | | EDWARDS, CHRIS | 69.07 | | | Negotiable |
| 332341 | | 10-AUG-12 | FERGUSON WATERWORKS | 4,228.11 | | | Negotiable |
| 332342 | | 10-AUG-12 | FERGUSON, DAVID | 5,747.20 | | | Negotiable |
| 332343 | | | FOSTER, LAURA | 32.95 | | | Negotiable |
| 332344 | | 10-AUG-12 | FOUNTAIN, THOMAS | 27.89 | | | Negotiable |
| 332345 | | 10-AUG-12 | FT ZIEBARTH COMPANY | 450,829.05 | | | Negotiable |
| 332346 | | 10-AUG-12 | | 10.65 | | | Negotiable |
| 332347 | | 10-AUG-12 | | 2,435.00 | | | Negotiable |
| 332348 | | 10-AIIG-12 | LLC HOPFER, JEAN | 61.60 | | | Negotiable |
| 32349 | | | HUNG, SHU-SHEN | 26.56 | | | Negotiable |
| 332350 | | | HUNSAKER & | 896.00 | | | Negotiable |
| | | | ASSOCIATES IRVINE | | | | |
| 32351 | | 10-AUG-12 | KIM, GRACE | 25.65 | | | Negotiable |
| 32352 | | | KING, THOMAS | 12.02 | | | Negotiable |
| 332353 | | | KS DIRECT LLC | 614.18 | | | Negotiable |
| 32354 | | 1U-AUG-12 | L & B REGIONAL | 26.56 | | | Negotiable |
| 332355 | | 10-AIIC-12 | INVESTMENT INC MALNOVE, ADAM | 140.92 | | | Negotiable |
| 332356 | | | MANEY, JOYCE L | 40.56 | | | Negotiable Negotiable |
| | | | MONTRES CORUM USA | | | | Negotiable |
| | | TOVOG17 | | 103.08 | | | |
| 332357 | | | MSM FINANCIAL | 53.01 | | | Negotiable |
| 332357 332358 | | 10-AUG-12 | | | | | Negotiable Negotiable |
| 332357 332358 332359 | | 10-AUG-12 10-AUG-12 | MSM FINANCIAL MUTUAL PROPANE Payment | 53.01 | 31-AUG-12 | Report Date: 1 | |
| 332357 332358 332359 RWD Ledger BANK: Bank of A | | 10-AUG-12 10-AUG-12 Brand | MSM FINANCIAL MUTUAL PROPANE Payment ch : Los Angeles | 53.01 96.02 Register For 01-AUG-12 To Account: Check | ing AP and PR | Page: | Negotiable |
| 332357 332358 332359 RWD Ledger BANK: Bank of <i>i</i> Bank Acco | unt Currency: | 10-AUG-12 10-AUG-12 Brand | MSM FINANCIAL MUTUAL PROPANE Payment ch : Los Angeles | 53.01 96.02 Register For 01-AUG-12 To Account: Check Payment Curr | ing AP and PR ency: USD (US | Page: | Negotiable 7-SEP-2012 14:47 |
| 332357 332358 332359 RWD Ledger BANK: Bank of <i>i</i> Bank Acco | | 10-AUG-12 10-AUG-12 Brand | MSM FINANCIAL MUTUAL PROPANE Payment ch : Los Angeles | 53.01 96.02 Register For 01-AUG-12 To Account: Check | ing AP and PR ency: USD (US | Page: | Negotiable 7-SEP-2012 14:47 |
| 332357 332358 332359 RWD Ledger BANK: Bank of <i>B</i> | unt Currency: | 10-AUG-12 10-AUG-12 Brand | MSM FINANCIAL MUTUAL PROPANE Payment ch : Los Angeles | 53.01 96.02 Register For 01-AUG-12 To Account: Check Payment Curr | ing AP and PR ency: USD (US | Page: | Negotiable 7-SEP-2012 14:47 |
| 332357 332358 332359 RWD Ledger BANK: Bank Accor Payment | unt Currency: Type: All | 10-AUG-12 10-AUG-12 Branc USD (US 1 | MSM FINANCIAL MUTUAL PROPANE Payment ch : Los Angeles collar) | 53.01 96.02 Register For 01-AUG-12 To Account: Check Payment Curr Display Supplier Add | ing AP and PR ency: USD (US ress: No Cleared | Page: Dollar) | Negotiable 7-SEP-2012 14:47 14 |
| 332357 332358 332359 RWD Ledger BANK: Bank of it Bank Accor Payment | unt Currency: Type: All Sequence Num | 10-AUG-12 10-AUG-12 Brand USD (US) | MSM FINANCIAL MUTUAL PROPANE Payment ch : Los Angeles collar) Supplier Name | 53.01 96.02 Register For 01-AUG-12 To Account: Check Payment Curr | ing AP and PR ency: USD (US ress: No Cleared Date | Page: | Negotiable 7-SEP-2012 14:47 14 Status |
| 332357 332358 332359 RWD Ledger BANK: Bank of i Bank Accoi Payment | unt Currency: Type: All Sequence Num | 10-AUG-12 10-AUG-12 Brand USD (US 1 | MSM FINANCIAL MUTUAL PROPANE Payment ch : Los Angeles collar) Supplier Name | 53.01 96.02 Register For 01-AUG-12 To Account: Check Payment Curr Display Supplier Add | ing AP and PR ency: USD (US ress: No Cleared Date | Page: Dollar) Cleared Amount | Negotiable 7-SEP-2012 14:47 14 Status |
| 332357 332358 332359 RWD Ledger BANK: Bank of i Bank Accor Payment ayment Number Payment Docume | unt Currency: Type: All Sequence Num | 10-AUG-12 10-AUG-12 Brand USD (US) | MSM FINANCIAL MUTUAL PROPANE Payment ch : Los Angeles Collar) Supplier Name | 53.01 96.02 Register For 01-AUG-12 To Account: Check Payment Curr Display Supplier Add | ing AP and PR ency: USD (US ress: No Cleared Date | Page: Dollar) Cleared Amount | Negotiable 7-SEP-2012 14:47 14 Status |
| 332357 332358 332359 RWD Ledger BANK: Bank of it Bank Accor Payment ayment Number Payment Docume 332360 | unt Currency: Type: All Sequence Num | 10-AUG-12 10-AUG-12 Brand USD (US) | MSM FINANCIAL MUTUAL PROPANE Payment ch : Los Angeles collar) Supplier Name NJB INVESTMENTS | 53.01 96.02 Register For 01-AUG-12 To Account: Check Payment Curr Display Supplier Add | ing AP and PR ency: USD (US ress: No Cleared Date | Page: Dollar) Cleared Amount | Negotiable 7-SEP-2012 14:47 14 Status Negotiable |
| 332357 332358 332359 RWD Ledger BANK: Bank of it Bank Accon Payment ayment Number | unt Currency: Type: All Sequence Num | 10-AUG-12 10-AUG-12 Brand USD (US) | MSM FINANCIAL MUTUAL PROPANE Payment ch : Los Angeles Collar) Supplier Name | 53.01 96.02 Register For 01-AUG-12 To Account: Check Payment Curr Display Supplier Add | ing AP and PR ency: USD (US ress: No Cleared Date | Page: Dollar) Cleared Amount | Negotiable 7-SEP-2012 14:47 14 Status |
| 332357 332358 332359 RWD Ledger BANK: Bank of Dank Accolor Payment ayment Number Payment Docume 332360 332361 332362 | unt Currency: Type: All Sequence Num | 10-AUG-12 10-AUG-12 Brand USD (US) Date ECK 10-AUG-12 10-AUG-12 | MSM FINANCIAL MUTUAL PROPANE Payment ch: Los Angeles collar) Supplier Name NJB INVESTMENTS ORANGE COUNTY TREASURER ORTIZ, INGRID | 53.01 96.02 Register For 01-AUG-12 To Account: Check Payment Curr Display Supplier Add Site Payment Amount 62.38 35.00 175.00 | ing AP and PR ency: USD (US ress: No Cleared Date | Page: Dollar) Cleared Amount | Negotiable 7-SEP-2012 14:47 14 Status Negotiable Negotiable Negotiable |
| 332357 332358 332359 RWD Ledger BANK: Bank of i BANK Accon Payment Ayment Number | unt Currency: Type: All Sequence Num | 10-AUG-12 10-AUG-12 Brand USD (US 1) Date ECK 10-AUG-12 10-AUG-12 10-AUG-12 | MSM FINANCIAL MUTUAL PROPANE Payment ch: Los Angeles collar) Supplier Name NJB INVESTMENTS ORANGE COUNTY TREASURER ORTIZ, INGRID PARK, MONICA | 53.01 96.02 Register For 01-AUG-12 To Account: Check Payment Curr Display Supplier Add Site Payment Amount 62.38 35.00 175.00 22.36 | ing AP and PR ency: USD (US ress: No Cleared Date | Page: Dollar) Cleared Amount | Negotiable 7-SEP-2012 14:47 14 Status Negotiable Negotiable Negotiable Negotiable |
| 332357 332358 332359 RWD Ledger BANK: Bank of A Bank Accor Payment Number | unt Currency: Type: All Sequence Num | 10-AUG-12 10-AUG-12 Brand USD (US 1 Date | MSM FINANCIAL MUTUAL PROPANE Payment ch: Los Angeles Collar) Supplier Name NJB INVESTMENTS ORANGE COUNTY TREASURER ORTIZ, INGRID PARK, MONICA REED, JAMES D | 53.01 96.02 Register For 01-AUG-12 To Account: Check Payment Curr Display Supplier Add Site Payment Amount 62.38 35.00 175.00 22.36 1,935.89 | ing AP and PR ency: USD (US ress: No Cleared Date | Page: Dollar) Cleared Amount | Negotiable 7-SEP-2012 14:47 14 Status Negotiable Negotiable Negotiable Negotiable Negotiable Negotiable |
| 332357 332358 332359 RWD Ledger SANK: Bank of it Bank Accoin Payment Ayment Number Payment Docume 332360 332361 332362 332363 332364 332365 | unt Currency: Type: All Sequence Num | 10-AUG-12 10-AUG-12 Brand USD (US) Date | MSM FINANCIAL MUTUAL PROPANE Payment ch: Los Angeles collar) Supplier Name NJB INVESTMENTS ORANGE COUNTY TREASURER ORTIZ, INGRID PARK, MONICA REED, JAMES D SALAMAT FARA | 53.01 96.02 Register For 01-AUG-12 To Account: Check Payment Curr Display Supplier Add Site Payment Amount 62.38 35.00 175.00 22.36 1,935.89 25.65 | ing AP and PR ency: USD (US ress: No Cleared Date | Page: Dollar) Cleared Amount | Negotiable 7-SEP-2012 14:47 14 Status Negotiable Negotiable Negotiable Negotiable Negotiable Negotiable Negotiable |
| 332357 332358 332359 3WD Ledger JANK: Bank of i Bank Accoi Payment Mayment Number | unt Currency: Type: All Sequence Num | 10-AUG-12 10-AUG-12 Brand USD (US 1) Date | MSM FINANCIAL MUTUAL PROPANE Payment ch: Los Angeles collar) Supplier Name NJB INVESTMENTS ORANGE COUNTY TREASURER ORTIZ, INGRID PARK, MONICA REED, JAMES D SALAMAT FARA STRAUB PROPERTIES | 53.01 96.02 Register For 01-AUG-12 To Account: Check Payment Curr Display Supplier Add Site Payment Amount 62.38 35.00 175.00 22.36 1,935.89 25.65 256.01 | ing AP and PR ency: USD (US ress: No Cleared Date | Page: Dollar) Cleared Amount | Negotiable 7-SEP-2012 14:47 14 Status Negotiable |
| 332357 332358 332359 RWD Ledger BANK: Bank of i Bank Accoi Payment ayment Number | unt Currency: Type: All Sequence Num | 10-AUG-12 10-AUG-12 Brand USD (US 1) Date | MSM FINANCIAL MUTUAL PROPANE Payment ch: Los Angeles collar) Supplier Name NJB INVESTMENTS ORANGE COUNTY TREASURER ORTIZ, INGRID PARK, MONICA REED, JAMES D SALAMAT FARA | 53.01 96.02 Register For 01-AUG-12 To Account: Check Payment Curr Display Supplier Add Site Payment Amount 62.38 35.00 175.00 22.36 1,935.89 25.65 | ing AP and PR ency: USD (US ress: No Cleared Date | Page: Dollar) Cleared Amount | Negotiable 7-SEP-2012 14:47 14 Status Negotiable Negotiable Negotiable Negotiable Negotiable Negotiable Negotiable |
| 332357 332358 332359 RWD Ledger BANK: Bank of i Bank Accoi Payment Ayment Number | unt Currency: Type: All Sequence Num | 10-AUG-12 10-AUG-12 Brand USD (US 1) Date | MSM FINANCIAL MUTUAL PROPANE Payment ch: Los Angeles collar) Supplier Name NJB INVESTMENTS ORANGE COUNTY TREASURER ORTIZ, INGRID PARK, MONICA REED, JAMES D SALAMAT FARA STRAUB PROPERTIES TOP PRODUCERS ROYALTY TRUCPARCO | 53.01 96.02 Register For 01-AUG-12 To Account: Check Payment Curr Display Supplier Add Site Payment Amount 62.38 35.00 175.00 22.36 1,935.89 25.65 226.01 31.11 280.81 | ing AP and PR ency: USD (US ress: No Cleared Date | Page: Dollar) Cleared Amount | Negotiable 7-SEP-2012 14:47 14 Status Negotiable |
| 332357 332358 332359 RWD Ledger BANK: Bank of i Bank Accor Payment ayment Number Payment Docume 332360 332360 | unt Currency: Type: All Sequence Num | Date Date Date 10-AUG-12 Date 10-AUG-12 | MSM FINANCIAL MUTUAL PROPANE Payment ch: Los Angeles collar) Supplier Name NJB INVESTMENTS ORANGE COUNTY TREASURER ORTIZ, INGRID PARK, MONICA REED, JAMES D SALAMAT FARA STRAUB PROPERTIES TOP PRODUCERS ROYALTY | 53.01 96.02 Register For 01-AUG-12 To Account: Check Payment Curr Display Supplier Add Site Payment Amount 62.38 35.00 175.00 22.36 1,935.89 25.65 256.01 31.11 | ing AP and PR ency: USD (US ress: No Cleared Date | Page: Dollar) Cleared Amount | Negotiable 7-SEP-2012 14:47 14 Status Negotiable |

| | | | 45.45 | | | Negotiable |
|--------------------------------------------------------------------------------------------------------------------------------------------------------------------------------------------------------------------------------------------------------------------------------------|---------------------------------------------------------------------------------------------------------------------------------------------------------------------------------------------------------------------------------------------------------------------------------------------------------------------------------------------------------------------------------------------------------------------------------------------------------------------------------------|--------------------------------------------------------------------------------------------------------------------------------------------------------------------------------------------------------------------------------------------------------------------------------------------------------------------------------------------------------------------------------------------------------------------------------------------------------------------------------------------------------------------------------------------------------------------------------------------------------------------------------------------------------------------------------------------------------------------------------------------------------------------------------------------------------------------------------------------------------------------------------------------------------------------------------------------------------------------------------------------------------------------------------------------------------------------------------------------------------------------------------------------------------------------------------------------------------------------------------------------------------------------------------------------------------------------------------------------------------------------------------------------------------------------------------------------------------------------------------------------------------------------------------------------------------------------------------------------------------------------------------------------------------------------------------------------------------------------------------------------------------------------------------------------------------------------------------------------------------------------------------------------------------------------------------------------------------------------------------------------------------------------------------------------------------------------------------------------------------------------------------|-----------------------------------------------------------------------------------------------------------------------------------------------------------------------------------------------------------------------------------------------------------------------------|----------------|------------------|-------------------------------------------------------------------------------------------------------------------------------------------------------------------------------------------------------------------------------------------------------------------------------------------------------------------------------------------------------------------------------------------------------------------------------------------------------------------------------------------------------------------------------------------------------------------------------------------------------------------|
| 332371 | 10-AUG-12 | WU, CHUN-TE | 43.43 | | | |
| 332372 | 10-AUG-12 | FEDEX | PAY 361.50 | | | Negotiable |
| 332373 | 10-AUG-12 | CITIGROUP GLOBAL | NEW YORK 1,693,237.81 | | | Voided |
| | | MARKETS INC. | | | | |
| 332374 | 16-AUG-12 | A & Y ASPHALT | 960.00 | | | Negotiable |
| | | CONTRACTORS INC | | | | |
| 332375 | 16-AUG-12 | | 35,358.00 | | | Negotiable |
| | | TECHNOLOGIES, INC. | | | | |
| 332376 | | ALI POUR NASSRIN | 26.56 | | | Negotiable |
| 332377 | 16-AUG-12 | APPLIED TECHNOLOGY | 1,462.08 | | | Negotiable |
| 22270 | 16 7776 10 | GROUP INC | F 026 25 | | | Mogetiable |
| 332378 | 16-AUG-12 | AQUA-METRIC SALES | 5,926.25 | | | Negotiable |
| 332379 | 16-700-12 | COMPANY AQUILANTI, | 36.41 | | | Negotiable |
| 332379 | 10-A0G-12 | CHRISTIN | 30.41 | | | Negoczabie |
| 332380 | 16-AUG-12 | ARCADIS II.S., INC. | 10,623.05 | | | Negotiable |
| 332381 | 16-AUG-12 | ARIA PROPERTY | 25.65 | | | Negotiable |
| | 20 1100 22 | MANAGEMENT | | | | |
| 332382 | 16-AUG-12 | ASHER, DAWN | 29.29 | | | Negotiable |
| 332383 | 16-AUG-12 | ASSOCIATION OF | 31,935.19 | | | Negotiable |
| | | CALIFORNIA WATER | | | | |
| | | AGENCIES/JPIA | | | | |
| 332384 | 16-AUG-12 | | 1,881.26 | | | Negotiable |
| 332385 | | BANDUCCI, DEREK | 25.07 | | | Negotiable |
| 332386 | | BARNES GROUP INC | 153.60 | | | Negotiable |
| 332387 | 16-AUG-12 | | 201.12 | | | Negotiable |
| 22200 | 16 3446 10 | SPECIALTIES | 60.33 | | | Nogetiable |
| 32388 32389 | 16-AUG-12 | BERTONI, JENNIFER BORCHARD SURVEYING | 60.32 2,857.50 | | | Negotiable Negotiable |
| | | | 2,657.50 | | | Negociabie |
| 332390 | 16-AUG-12 | & MAPPING, INC. BRENNTAG PACIFIC | 21,837.61 | | | Negotiable |
| .02030 | 10 1100 12 | INC | 21,00,001 | | | , |
| NWD Ledger | | Paymont | Register For 01-AUG-12 To | 31-AUG-12 | Report Date: 17- | SEP-2012 14 |
| | Branc | | | | Page: 1 | |
| Bank Account Currency: | USD (US D | ollar) | Payment Cur: | rency: USD (US | Dollar) | |
| Payment Type: All | | | Account: Chec Payment Cur. Display Supplier Ad | dress: No | | |
| | | | | | | |
| | | | | 61 1 | | |
| yment Number Sequence Num | Data | Committee Name | Site Payment Amoun | Cleared | Cleared Amount | Stat |
| | | | sice Fayment Amoun | | Creared Amount | |
| Payment Document : IRWD CH | | | | | | |
| | | | | | | |
| | | | | | | |
| 32391 | | BUTIER ENGINEERING | 19,398.00 | | | Negotiable |
| 32391 | | BUTIER ENGINEERING | 19,398.00 | | | Negotiable |
| | 16-AUG-12 | INC C WELLS PIPELINE | 19,398.00 4,312.17 | | | - |
| 332392 | 16-AUG-12 16-AUG-12 | INC C WELLS PIPELINE MATERIALS INC | 4,312.17 | | | Negotiable |
| 332392 | 16-AUG-12 16-AUG-12 | INC C WELLS PIPELINE MATERIALS INC CALIFORNIA | | | | Negotiable Negotiable |
| 332392 332393 | 16-AUG-12 16-AUG-12 16-AUG-12 | INC C WELLS PIPELINE MATERIALS INC CALIFORNIA BARRICADE INC | 4,312.17 2,223.42 | | | Negotiable |
| 332391 332392 332393 332394 | 16-AUG-12 16-AUG-12 16-AUG-12 | INC C WELLS PIPELINE MATERIALS INC CALIFORNIA BARRICADE INC CALIFORNIA | 4,312.17 | | | Negotiable |
| 332392 332393 | 16-AUG-12 16-AUG-12 16-AUG-12 | INC C WELLS PIPELINE MATERIALS INC CALIFORNIA BARRICADE INC CALIFORNIA MUNICIPAL | 4,312.17 2,223.42 | | | Negotiable |
| 332392 332393 332394 | 16-AUG-12 16-AUG-12 16-AUG-12 16-AUG-12 | INC C WELLS PIPELINE MATERIALS INC CALIFORNIA BARRICADE INC CALIFORNIA MUNICIPAL UTILITIES | 4,312.17 2,223.42 9,491.00 | | | Negotiable Negotiable |
| 332392 332393 332394 332395 | 16-AUG-12 16-AUG-12 16-AUG-12 16-AUG-12 | INC C WELLS PIPELINE MATERIALS INC CALIFORNIA BARRICADE INC CALIFORNIA MUNICIPAL UTILITIES CAMERON, BRIAN | 4,312.17 2,223.42 9,491.00 45.33 | | | Negotiable Negotiable Negotiable |
| 332392 332393 332394 332395 332396 | 16-AUG-12 16-AUG-12 16-AUG-12 16-AUG-12 16-AUG-12 16-AUG-12 | INC C WELLS PIPELINE MATERIALS INC CALIFORNIA BARRICADE INC CALIFORNIA MUNICIPAL UTILITIES CAMERON, BRIAN CAPPON, SUZANNE | 4,312.17 2,223.42 9,491.00 45.33 15.00 | | | Negotiable Negotiable Negotiable Negotiable |
| 332392 332393 332394 332395 332396 | 16-AUG-12 16-AUG-12 16-AUG-12 16-AUG-12 16-AUG-12 16-AUG-12 16-AUG-12 | INC C WELLS PIPELINE MATERIALS INC CALIFORNIA BARRICADE INC CALIFORNIA MUNICIPAL UTILITIES CAMERON, BRIAN CAPPON, SUZANNE CARL WARREN & CO | 4,312.17 2,223.42 9,491.00 45.33 15.00 158.36 | | | Negotiable Negotiable Negotiable Negotiable Negotiable |
| 332392 332393 332394 332395 332396 332397 | 16-AUG-12 16-AUG-12 16-AUG-12 16-AUG-12 16-AUG-12 16-AUG-12 16-AUG-12 | INC CWELLS PIPELINE CWELLS PIPELINE CALIFORNIA BARRICADE INC CALIFORNIA MUNICIPAL UTILITIES CAMERON, BRIAN CAPPON, SUZANNE CARL WARREN & CO CHEN, PATTY | 4,312.17 2,223.42 9,491.00 45.33 15.00 158.36 | | | Negotiable Negotiable Negotiable Negotiable Negotiable Negotiable |
| 332392 332393 332394 332395 332396 332397 332398 332399 | 16-AUG-12 16-AUG-12 16-AUG-12 16-AUG-12 16-AUG-12 16-AUG-12 16-AUG-12 16-AUG-12 | INC C WELLS PIPELINE MATERIALS INC CALIFORNIA BARRICADE INC CALIFORNIA MUNICIPAL UTILITIES CAMERON, BRIAN CAPPON, SUZANNE CARL WARREN & CO CHEN, PATTY CHIU, EDWARD | 4,312.17 2,223.42 9,491.00 45.33 15.00 158.36 35.68 44.60 | | | Negotiable Negotiable Negotiable Negotiable Negotiable Negotiable Negotiable |
| 132392 132393 132394 132395 132396 132397 132398 132399 | 16-AUG-12 16-AUG-12 16-AUG-12 16-AUG-12 16-AUG-12 16-AUG-12 16-AUG-12 16-AUG-12 | INC C WELLS PIPELINE MATERIALS INC CALIFORNIA BARRICADE INC CALIFORNIA MUNICIPAL UTILITIES CAMERON, BRIAN CAPPON, SUZANNE CARL WARREN & CO CHEN, PATTY CHIU, EDWARD CITY OF IRVINE | 4,312.17 2,223.42 9,491.00 45.33 15.00 158.36 35.68 44.60 550.50 | | | Negotiable Negotiable Negotiable Negotiable Negotiable Negotiable Negotiable |
| 132392 132393 132394 132395 132396 132397 132398 132399 132400 | 16-AUG-12 16-AUG-12 16-AUG-12 16-AUG-12 16-AUG-12 16-AUG-12 16-AUG-12 16-AUG-12 16-AUG-12 16-AUG-12 | INC C WELLS PIPELINE MATERIALS INC CALIFORNIA EARLICADE INC CALIFORNIA MUNICIPAL UTILITIES CAMERON, BRIAN CAPPON, SUZANNE CARL WARREN & CO CHEN, PATTY CHIU, EDWARD CITY OF IRVINE CITY OF TUSTIN | 4,312.17 2,223.42 9,491.00 45.33 15.00 158.36 35.68 44.60 550.50 | | | Negotiable |
| 132392 132393 132394 132395 132396 132397 132398 132399 132400 132401 | 16-AUG-12 16-AUG-12 16-AUG-12 16-AUG-12 16-AUG-12 16-AUG-12 16-AUG-12 16-AUG-12 16-AUG-12 16-AUG-12 16-AUG-12 | INC C WELLS PIPELINE MATERIALS INC CALIFORNIA BARRICADE INC CALIFORNIA MUNICIPAL UTILITIES CAMERON, BRIAN CAPPON, SUZANNE CARL WARREN & CO CHEN, PATTY CHIU, EDWARD CITY OF IRVINE CITY OF TUSTIN CIVILSOURCE, INC. | 4,312.17 2,223.42 9,491.00 45.33 15.00 158.36 35.68 44.60 550.50 385.08 29,095.07 | | | Negotiable |
| 132392 132393 132394 132395 132396 132397 132398 132399 132400 132401 132402 | 16-AUG-12 16-AUG-12 16-AUG-12 16-AUG-12 16-AUG-12 16-AUG-12 16-AUG-12 16-AUG-12 16-AUG-12 16-AUG-12 16-AUG-12 | INC C WELLS PIPELINE MATERIALS INC CALIFORNIA BARRICADE INC CALIFORNIA MUNICIPAL UTILITIES CAMERON, BRIAN CAPPON, SUZANNE CARL WARREN & CO CHEN, PATTY CHIU, EDWARD CITY OF TUSTIN CIVILSOURCE, INC. CLA-VAL COMPANY | 4,312.17 2,223.42 9,491.00 45.33 15.00 158.36 35.68 44.60 550.50 385.08 29,095.07 4,382.70 | | | Negotiable |
| 132392 132393 132394 132395 132396 132397 132398 132399 132400 132401 132402 132403 | 16-AUG-12 16-AUG-12 16-AUG-12 16-AUG-12 16-AUG-12 16-AUG-12 16-AUG-12 16-AUG-12 16-AUG-12 16-AUG-12 16-AUG-12 | INC C WELLS PIPELINE MATERIALS INC CALIFORNIA BARRICADE INC CALIFORNIA MUNICIPAL UTILITIES CAMERON, BRIAN CAPPON, SUZANNE CARL WARREN & CO CHEN, PATTY CHIU, EDWARD CITY OF IRVINE CITY OF TUSTIN CIVILSOURCE, INC. CLA-VAL COMPANY CLEAN ENERGY FUELS | 4,312.17 2,223.42 9,491.00 45.33 15.00 158.36 35.68 44.60 550.50 385.08 29,095.07 4,382.70 934.66 | | | Negotiable |
| 132392 132393 132394 132395 132396 132397 132398 132399 132400 132401 132402 132403 | 16-AUG-12 16-AUG-12 16-AUG-12 16-AUG-12 16-AUG-12 16-AUG-12 16-AUG-12 16-AUG-12 16-AUG-12 16-AUG-12 16-AUG-12 | INC C WELLS PIPELINE MATERIALS INC CALIFORNIA BARRICADE INC CALIFORNIA MUNICIPAL UTILITIES CAMERON, BRIAN CAPPON, SUZANNE CARL WARREN & CO CHEN, PATTY CHIU, EDWARD CITY OF IRVINE CITY OF TUSTIN CIVILSOURCE, INC. CLA-VAL COMPANY CLEAN ENERGY FUELS COASTAL TRAFFIC | 4,312.17 2,223.42 9,491.00 45.33 15.00 158.36 35.68 44.60 550.50 385.08 29,095.07 4,382.70 | | | Negotiable |
| 132392 132393 132394 132395 132396 132397 132398 132399 132400 132401 132402 132403 132403 | 16-AUG-12 16-AUG-12 16-AUG-12 16-AUG-12 16-AUG-12 16-AUG-12 16-AUG-12 16-AUG-12 16-AUG-12 16-AUG-12 16-AUG-12 16-AUG-12 16-AUG-12 | INC C WELLS PIPELINE MATERIALS INC CALIFORNIA BARRICADE INC CALIFORNIA MUNICIPAL UTILITIES CAMERON, BRIAN CAPPON, SUZANNE CARL WARREN & CO CHEN, PATTY CHIU, EDWARD CITY OF IRVINE CITY OF TUSTIN CIVILSOURCE, INC. CLA-VAL COMPANY CLEAN ENERGY FUELS | 4,312.17 2,223.42 9,491.00 45.33 15.00 158.36 35.68 44.60 550.50 385.08 29,095.07 4,382.70 934.66 | | | Negotiable |
| 32392 32393 32394 32395 32396 32397 32398 32399 32400 32401 32402 32403 32404 32405 | 16-AUG-12 16-AUG-12 16-AUG-12 16-AUG-12 16-AUG-12 16-AUG-12 16-AUG-12 16-AUG-12 16-AUG-12 16-AUG-12 16-AUG-12 16-AUG-12 16-AUG-12 | INC C WELLS PIPELINE MATERIALS INC CALIFORNIA EARLICADE INC CALIFORNIA MUNICIPAL UTILITIES CAMERON, BRIAN CAPPON, SUZANNE CARL WARREN & CO CHEN, PATTY CHIU, EDWARD CITY OF IRVINE CITY OF TUSTIN CIVILSOURCE, INC. CLA-VAL COMPANY CLEAN ENERGY FUELS COASTAL TRAFFIC SYSTEMS, INC CONEYBEARE INC | 4,312.17 2,223.42 9,491.00 45.33 15.00 158.36 35.68 44.60 550.50 385.08 29,095.07 4,382.70 934.66 510.00 | | | Negotiable |
| 132392 132393 132394 132395 132396 132397 132398 132399 132400 132401 132402 132403 132404 132405 | 16-AUG-12 16-AUG-12 16-AUG-12 16-AUG-12 16-AUG-12 16-AUG-12 16-AUG-12 16-AUG-12 16-AUG-12 16-AUG-12 16-AUG-12 16-AUG-12 16-AUG-12 | INC C WELLS PIPELINE MATERIALS INC CALIFORNIA BARRICADE INC CALIFORNIA MUNICIPAL UTILITIES CAMERON, BRIAN CAPPON, SUZANNE CARL WARREN & CO CHEN, PATTY CHIU, EDWARD CITY OF IRVINE CITY OF TUSTIN CIVILSOURCE, INC. CLA-VAL COMPANY CLEAN ENERGY FUELS COASTAL TRAFFIC SYSTEMS, INC CONTE, DANIELLE | 4,312.17 2,223.42 9,491.00 45.33 15.00 158.36 35.68 44.60 550.50 385.08 29,095.07 4,382.70 934.66 510.00 | | | Negotiable |
| 332392 332393 332394 332395 332396 332399 332399 332399 332400 332401 332402 332403 332404 332405 | 16-AUG-12 16-AUG-12 16-AUG-12 16-AUG-12 16-AUG-12 16-AUG-12 16-AUG-12 16-AUG-12 16-AUG-12 16-AUG-12 16-AUG-12 16-AUG-12 16-AUG-12 16-AUG-12 16-AUG-12 16-AUG-12 | INC C WELLS PIPELINE MATERIALS INC CALIFORNIA BARRICADE INC CALIFORNIA MUNICIPAL UTILITIES CAMERON, BRIAN CAPPON, SUZANNE CARL WARREN & CO CHEN, PATTY CHIU, EDWARD CITY OF IRVINE CITY OF TUSTIN CIVILSOURCE, INC. CLA-VAL COMPANY CLEAN ENERGY FUELS COASTAL TRAFFIC SYSTEMS, INC CONEYBEARE INC CONEYBEARE INC CONEYBEARE INC CONEYBEARE INC CONEYBEARE INC CORE & R INCORPORATED | 4,312.17 2,223.42 9,491.00 45.33 15.00 158.36 35.68 44.60 550.50 385.08 29,095.07 4,382.70 934.66 510.00 6,700.68 43.30 | | | Negotiable |
| 32392 32393 32394 32395 32396 32397 32398 32399 32400 32401 32402 32403 32403 32404 32405 32405 | 16-AUG-12 16-AUG-12 16-AUG-12 16-AUG-12 16-AUG-12 16-AUG-12 16-AUG-12 16-AUG-12 16-AUG-12 16-AUG-12 16-AUG-12 16-AUG-12 16-AUG-12 16-AUG-12 16-AUG-12 16-AUG-12 | INC C WELLS PIPELINE MATERIALS INC CALIFORNIA BARRICADE INC CALIFORNIA MUNICIPAL UTILITIES CAMERON, BRIAN CAPPON, SUZANNE CARL WARREN & CO CHEN, PATTY CHIU, EDWARD CITY OF IRVINE CITY OF TUSTIN CIVILSOURCE, INC. CLA-VAL COMPANY CLEAN ENERGY FUELS COASTAL TRAFFIC SYSTEMS, INC CONTEYBEARE INC CONTEYBEARE INC CONTE, DANIELLE CR & R INCORPORATED CROSSBRIBGE | 4,312.17 2,223.42 9,491.00 45.33 15.00 158.36 35.68 44.60 550.50 385.08 29,095.07 4,382.70 934.66 510.00 6,700.68 43.30 | | | Negotiable |
| 132392 132393 132394 132395 132396 132397 132398 132399 132400 132401 132402 132403 132404 132405 132406 132406 132407 | 16-AUG-12 16-AUG-12 16-AUG-12 16-AUG-12 16-AUG-12 16-AUG-12 16-AUG-12 16-AUG-12 16-AUG-12 16-AUG-12 16-AUG-12 16-AUG-12 16-AUG-12 16-AUG-12 16-AUG-12 | INC C WELLS PIPELINE MATERIALS INC CALIFORNIA BARRICADE INC CALIFORNIA MUNICIPAL UTILITIES CAMERON, BRIAN CAPPON, SUZANNE CARL WARREN & CO CHEN, PATTY CHIU, EDWARD CITY OF IRVINE CITY OF TRVINE CITY OF TRVINE CIVILSOURCE, INC. CLA-VAL COMPANY CLEAN ENERGY FUELS COASTAL TRAFFIC SYSTEMS, INC CONTE, DANIELLE CR & R INCORPORATED CROSSBRIDGE SOLUTIONS INC | 4,312.17 2,223.42 9,491.00 45.33 15.00 158.36 35.68 44.60 550.50 385.08 29,095.07 4,382.70 934.66 510.00 6,700.68 43.30 12.20 114.63 | | | Negotiable |
| 32392 32393 32394 32395 32396 32397 32398 32399 32400 32401 32402 32403 32403 32404 32405 32406 32407 32408 32409 32409 | 16-AUG-12 16-AUG-12 16-AUG-12 16-AUG-12 16-AUG-12 16-AUG-12 16-AUG-12 16-AUG-12 16-AUG-12 16-AUG-12 16-AUG-12 16-AUG-12 16-AUG-12 16-AUG-12 16-AUG-12 16-AUG-12 16-AUG-12 | INC C WELLS PIPELINE MATERIALS INC CALIFORNIA BARRICADE INC CALIFORNIA MUNICIPAL UTILITIES CAMERON, BRIAN CAPPON, SUZANNE CARL WARREN & CO CHEN, PATTY CHIU, EDWARD CITY OF IRVINE CITY OF IRVINE CITY OF TUSTIN CIVILSOURCE, INC. CLA-VAL COMPANY CLEAN ENERGY FUELS COASTAL TRAFFIC SYSTEMS, INC CONEYBEARE INC CONTE, DANIELLE CR & R INCORPORATED CROSSBRIDGE SOLUTIONS INC CSIRA, DAVE | 4,312.17 2,223.42 9,491.00 45.33 15.00 158.36 35.68 44.60 550.50 385.08 29,095.07 4,382.70 934.66 510.00 6,700.68 43.30 12.20 114.63 | | | Negotiable |
| 32392 32393 32394 32395 32396 32397 32398 32399 32400 32400 32401 32402 332403 332404 332405 332406 332406 332407 332408 | 16-AUG-12 16-AUG-12 16-AUG-12 16-AUG-12 16-AUG-12 16-AUG-12 16-AUG-12 16-AUG-12 16-AUG-12 16-AUG-12 16-AUG-12 16-AUG-12 16-AUG-12 16-AUG-12 16-AUG-12 | INC C WELLS PIPELINE MATERIALS INC CALIFORNIA BARRICADE INC CALIFORNIA MUNICIPAL UTILITIES CAMERON, BRIAN CAPPON, SUZANNE CARL WARREN & CO CHEN, PATTY CHIU, EDWARD CITY OF TUSTIN CIVILSOURCE, INC. CLA-VAL COMPANY CLEAN ENERGY FUELS COASTAL TRAFFIC SYSTEMS, INC CONTEYBEARE INC CONTEYBEARE INC CONTEYBEARE INC CONTE, DANIELLE CR & R INCORPORATED CROSSERIDGE SOLUTIONS INC CSIRA, DAVE DEE JASPAR & | 4,312.17 2,223.42 9,491.00 45.33 15.00 158.36 35.68 44.60 550.50 385.08 29,095.07 4,382.70 934.66 510.00 6,700.68 43.30 12.20 114.63 | | | Negotiable |
| 32392 32393 32394 32395 32396 32397 32399 32400 32401 32402 32403 32404 32404 32405 32406 32407 32408 32409 32409 | 16-AUG-12 16-AUG-12 16-AUG-12 16-AUG-12 16-AUG-12 16-AUG-12 16-AUG-12 16-AUG-12 16-AUG-12 16-AUG-12 16-AUG-12 16-AUG-12 16-AUG-12 16-AUG-12 16-AUG-12 16-AUG-12 16-AUG-12 16-AUG-12 16-AUG-12 | INC C WELLS PIPELINE MATERIALS INC CALIFORNIA BARRICADE INC CALIFORNIA MUNICIPAL UTILITIES CAMERON, BRIAN CAPPON, SUZANNE CARL WARREN & CO CHEN, PATTY CHIU, EDWARD CITY OF IRVINE CITY OF TUSTIN CIVILSOURCE, INC. CLA-VAL COMPANY CLEAN ENERGY FUELS COASTAL TRAFFIC SYSTEMS, INC CONTE, DANIELLE CR & R INCORPORATED CROSSBRIDGE SOLUTIONS INC CSIRA, DAVE DEE JASPAR & ASSOCIATES, INC. | 4,312.17 2,223.42 9,491.00 45.33 15.00 158.36 35.68 44.60 550.50 385.08 29,095.07 4,382.70 934.66 510.00 6,700.68 43.30 12.20 114.63 | | | Negotiable |
| 32392 32393 32394 32395 32396 332397 32398 32399 32400 32401 32402 332403 332404 332405 332406 332407 332408 332409 | 16-AUG-12 16-AUG-12 16-AUG-12 16-AUG-12 16-AUG-12 16-AUG-12 16-AUG-12 16-AUG-12 16-AUG-12 16-AUG-12 16-AUG-12 16-AUG-12 16-AUG-12 16-AUG-12 16-AUG-12 16-AUG-12 16-AUG-12 16-AUG-12 16-AUG-12 16-AUG-12 16-AUG-12 | INC C WELLS PIPELINE MATERIALS INC CALIFORNIA BARRICADE INC CALIFORNIA MUNICIPAL UTILITIES CAMERON, BRIAN CAPPON, SUZANNE CARL WARREN & CO CHEN, PATTY CHIU, EDWARD CITY OF IRVINE CITY OF IRVINE CITY OF TUSTIN CIVILSOURCE, INC. CLA-VAL COMPANY CLEAN ENERGY FUELS COASTAL TRAFFIC SYSTEMS, INC CONEYBEARE INC CONTE, DANIELLE CR & R INCORPORATED CROSSBRIDGE SOLUTIONS INC CSIRA, DAVE DEE JASPAR & ASSOCIATES, INC. DIONEX CORPORATION | 4,312.17 2,223.42 9,491.00 45.33 15.00 158.36 35.68 44.60 550.50 385.08 29,095.07 4,382.70 934.66 510.00 6,700.68 43.30 12.20 114.63 13.68 23,150.48 | | | Negotiable |
| 32392 32393 32394 32395 32396 332397 32398 32399 32400 32401 32402 332403 332404 332405 332406 332407 332408 332409 | 16-AUG-12 16-AUG-12 16-AUG-12 16-AUG-12 16-AUG-12 16-AUG-12 16-AUG-12 16-AUG-12 16-AUG-12 16-AUG-12 16-AUG-12 16-AUG-12 16-AUG-12 16-AUG-12 16-AUG-12 16-AUG-12 16-AUG-12 16-AUG-12 16-AUG-12 16-AUG-12 16-AUG-12 | INC C WELLS PIPELINE MATERIALS INC CALIFORNIA BARRICADE INC CALIFORNIA MUNICIPAL UTILITIES CAMERON, BRIAN CAPPON, SUZANNE CARL WARREN & CO CHEN, PATTY CHIU, EDWARD CITY OF TUSTIN CIVILSOURCE, INC. CLA-VAL COMPANY CLEAN ENERGY FUELS COASTAL TRAFFIC SYSTEMS, INC CONEYBEARE INC CONTE, DANIELLE CR & R INCORPORATED CROSSBRIDGE SOLUTIONS INC CSIRA, DAVE DEE JASPAR & ASSOCIATES, INC. DIONEX CORPORATION DON WILSON | 4,312.17 2,223.42 9,491.00 45.33 15.00 158.36 35.68 44.60 550.50 385.08 29,095.07 4,382.70 934.66 510.00 6,700.68 43.30 12.20 114.63 | | | Negotiable |
| 332392 332393 332394 332395 332396 332399 332400 332401 332402 332403 332404 332405 332406 332407 332408 332409 332410 332411 | 16-AUG-12 16-AUG-12 16-AUG-12 16-AUG-12 16-AUG-12 16-AUG-12 16-AUG-12 16-AUG-12 16-AUG-12 16-AUG-12 16-AUG-12 16-AUG-12 16-AUG-12 16-AUG-12 16-AUG-12 16-AUG-12 16-AUG-12 16-AUG-12 16-AUG-12 16-AUG-12 16-AUG-12 | INC C WELLS PIPELINE MATERIALS INC CALIFORNIA BARRICADE INC CALIFORNIA MUNICIPAL UTILITIES CAMERON, BRIAN CAPPON, SUZANNE CARL WARREN & CO CHEN, PATTY CHIU, EDWARD CITY OF IRVINE CITY OF TRVINE CITY OF TUSTIN CIVILSOURCE, INC. CLA-VAL COMPANY CLEAN ENERGY FUELS COASTAL TRAFFIC SYSTEMS, INC CONTE, DANIELLE CR & R INCORPORATED CROSSBRIDGE SOLUTIONS INC CSIRA, DAVE DEE JASPAR & ASSOCIATES, INC. DIONEX CORPORATION DON WILSON BUILDERS | 4,312.17 2,223.42 9,491.00 45.33 15.00 158.36 35.68 44.60 550.50 385.08 29,095.07 4,382.70 934.66 510.00 6,700.68 43.30 12.20 114.63 13.68 23,150.48 9,659.04 35.40 | | | Negotiable |
| 132392 132393 132394 132395 132396 132397 132399 132400 132401 132402 132403 132404 132406 132407 132408 132409 132409 132410 132411 | 16-AUG-12 16-AUG-12 16-AUG-12 16-AUG-12 16-AUG-12 16-AUG-12 16-AUG-12 16-AUG-12 16-AUG-12 16-AUG-12 16-AUG-12 16-AUG-12 16-AUG-12 16-AUG-12 16-AUG-12 16-AUG-12 16-AUG-12 16-AUG-12 16-AUG-12 16-AUG-12 16-AUG-12 | INC C WELLS PIPELINE MATERIALS INC CALIFORNIA BARRICADE INC CALIFORNIA MUNICIPAL UTILITIES CAMERON, BRIAN CAPPON, SUZANNE CARL WARREN & CO CHEN, PATTY CHIU, EDWARD CITY OF IRVINE CITY OF TUSTIN CIVILSOURCE, INC. CLA-VAL COMPANY CLEAN ENERGY FUELS COASTAL TRAFFIC SYSTEMS, INC CONTE, DANIELLE CR & R INCORPORATED CROSSBRIDGE SOLUTIONS INC CSIRA, DAVE DEE JASPAR & ASSOCIATES, INC. DIONEX CORPORATION DON WILSON BUILDERS EAST ORANGE COUNTY | 4,312.17 2,223.42 9,491.00 45.33 15.00 158.36 35.68 44.60 550.50 385.08 29,095.07 4,382.70 934.66 510.00 6,700.68 43.30 12.20 114.63 13.68 23,150.48 9,659.04 35.40 | | | Negotiable |
| 332392 332393 332394 332395 332396 332399 332400 332402 332402 332403 332404 332405 332406 332407 332408 332409 332410 332411 | 16-AUG-12 | INC C WELLS PIPELINE MATERIALS INC CALIFORNIA BARRICADE INC CALIFORNIA MUNICIPAL UTILITIES CAMERON, BRIAN CAPPON, SUZANNE CARL WARREN & CO CHEN, PATTY CHIU, EDWARD CITY OF TUSTIN CIVILSOURCE, INC. CLA-VAL COMPANY CLEAN ENERGY FUELS COASTAL TRAFFIC SYSTEMS, INC CONEYBEARE INC CONEYBEARE INC CONTE, DANIELLE CR & R INCORPORATED CROSSBRIDGE SOLUTIONS INC CSIRA, DAVE DEE JASPAR & ASSOCIATES, INC. DIONEX CORPORATION DON WILSON BUILDERS EAST ORANGE COUNTY WATER DISTRICT | 4,312.17 2,223.42 9,491.00 45.33 15.00 158.36 35.68 44.60 550.50 385.08 29,095.07 4,382.70 934.66 510.00 6,700.68 43.30 12.20 114.63 13.68 23,150.48 9,659.04 35.40 1,314.43 | | | Negotiable |
| 332392 332393 332394 332395 332396 332399 332400 332402 332402 332403 332404 332405 332406 332407 332408 332409 332410 332411 | 16-AUG-12 | INC C WELLS PIPELINE MATERIALS INC CALIFORNIA BARRICADE INC CALIFORNIA MUNICIPAL UTILITIES CAMERON, BRIAN CAPPON, SUZANNE CARL WARREN & CO CHEN, PATTY CHIU, EDWARD CITY OF IRVINE CITY OF TUSTIN CIVILSOURCE, INC. CLA-VAL COMPANY CLEAN ENERGY FUELS COASTAL TRAFFIC SYSTEMS, INC CONTE, DANIELLE CR & R INCORPORATED CROSSBRIDGE SOLUTIONS INC CSIRA, DAVE EDE JASPAR & ASSOCIATES, INC. DIONEX CORPORATION DON WILSON BUILDERS EAST ORANGE COUNTY WATER DISTRICT EI&C ENGINEERING | 4,312.17 2,223.42 9,491.00 45.33 15.00 158.36 35.68 44.60 550.50 385.08 29,095.07 4,382.70 934.66 510.00 6,700.68 43.30 12.20 114.63 13.68 23,150.48 9,659.04 35.40 | | | Negotiable |
| 332392 332393 332394 332395 332397 332399 332400 332401 332402 332403 332405 332406 332407 332408 332409 332410 332411 332412 332413 | 16-AUG-12 | INC C WELLS PIPELINE MATERIALS INC CALIFORNIA BARRICADE INC CALIFORNIA MUNICIPAL UTILITIES CAMERON, BRIAN CAPPON, SUZANNE CARL WARREN & CO CHEN, PATTY CHIU, EDWARD CITY OF TUSTIN CIVILSOURCE, INC. CLA-VAL COMPANY CLEAN ENERGY FUELS COASTAL TRAFFIC SYSTEMS, INC CONEYBEARE INC CONEYBEARE INC CONTE, DANIELLE CR & R INCORPORATED CROSSBRIDGE SOLUTIONS INC CSIRA, DAVE DEE JASPAR & ASSOCIATES, INC. DIONEX CORPORATION DON WILSON BUILDERS EAST ORANGE COUNTY WATER DISTRICT | 4,312.17 2,223.42 9,491.00 45.33 15.00 158.36 35.68 44.60 550.50 385.08 29,095.07 4,382.70 934.66 510.00 6,700.68 43.30 12.20 114.63 13.68 23,150.48 9,659.04 35.40 1,314.43 | | | Negotiable |
| 32392 32393 32394 32395 32396 32397 332398 332399 332400 332401 322402 332403 332404 332405 332406 332407 332408 332409 332410 332411 332412 332413 | 16-AUG-12 | INC C WELLS PIPELINE MATERIALS INC CALIFORNIA BARRICADE INC CALIFORNIA MUNICIPAL UTILITIES CAMERON, BRIAN CAPPON, SUZANNE CARL WARREN & CO CHEN, PATTY CHIU, EDWARD CITY OF TUSTIN CIVILSOURCE, INC. CLA-VAL COMPANY CLEAN ENERGY FUELS COASTAL TRAFFIC SYSTEMS, INC CONEYBEARE INC CONTE, DANIELLE CR & R INCORPORATED CROSSBRIDGE SOLUTIONS INC CSIRA, DAVE DEE JASPAR & ASSOCIATES, INC. DIONEX CORPORATION DON WILSON BUILDERS EAST ORANGE COUNTY WATER DISTRICT EI&C ENGINEERING INC EMPLOYEE BENEFIT | 4,312.17 2,223.42 9,491.00 45.33 15.00 158.36 35.68 44.60 550.50 385.08 29,095.07 4,382.70 934.66 510.00 6,700.68 43.30 12.20 114.63 13.68 23,150.48 9,659.04 35.40 1,314.43 | | | Negotiable |
| 332392 332393 332394 332395 332396 332398 332399 332400 332401 332402 332403 332404 332405 332406 332407 332408 332408 332411 332412 332412 | 16-AUG-12 | INC C WELLS PIPELINE MATERIALS INC CALIFORNIA BARRICADE INC CALIFORNIA MUNICIPAL UTILITIES CAMERON, BRIAN CAPPON, SUZANNE CARL WARREN & CO CHEN, PATTY CHIU, EDWARD CITY OF IRVINE CITY OF IRVINE CITY OF TUSTIN CIVILSOURCE, INC. CLA-VAL COMPANY CLEAN ENERGY FUELS COASTAL TRAFFIC SYSTEMS, INC CONEYBEARE INC CONTE, DANIELLE CR & R INCORPORATED CROSSBRIDGE SOLUTIONS INC CSIRA, DAVE DEE JASPAR & ASSOCIATIES, INC. DIONEX CORPORATION DON WILSON BUILDERS EAST ORANGE COUNTY WATER DISTRICT WATER DISTRICT EMPLOYEE BENEFIT SPECIALIST, INC | 4,312.17 2,223.42 9,491.00 45.33 15.00 158.36 35.68 44.60 550.50 385.08 29,095.07 4,382.70 934.66 510.00 6,700.68 43.30 12.20 114.63 13.68 23,150.48 9,659.04 35.40 1,314.43 | | | Negotiable |
| 332392 332393 332394 332395 332396 332397 332398 332399 332400 332401 332402 332403 332405 332406 332407 332408 332408 332410 332411 332412 332413 332414 | 16-AUG-12 | INC C WELLS PIPELINE MATERIALS INC CALIFORNIA BARRICADE INC CALIFORNIA MUNICIPAL UTILITIES CAMERON, BRIAN CAPPON, SUZANNE CARL WARREN & CO CHEN, PATTY CHIU, EDWARD CITY OF IRVINE CITY OF TUSTIN CIVILSOURCE, INC. CLA-VAL COMPANY CLEAN ENERGY FUELS COASTAL TRAFFIC SYSTEMS, INC CONTE, DANIELLE CR & R INCORPORATED CROSSBRIDGE SOLUTIONS INC CSIRA, DAVE DEE JASPAR & ASSOCIATES, INC. DIONEX CORPORATION DON WILSON BUILDERS EAST ORANGE COUNTY WATER DISTRICT EI&C ENGINEERING INC EMPLOYEE BENEFIT SPECIALIST, INC EVOLVE MEDIA | 4,312.17 2,223.42 9,491.00 45.33 15.00 158.36 35.68 44.60 550.50 385.08 29,095.07 4,382.77 934.66 510.00 6,700.68 43.30 12.20 11.63 13.68 23,150.48 9,659.04 35.40 1,314.43 11,400.00 | | | Negotiable |
| 332392 332393 332394 332395 332396 332399 332400 332402 332402 332403 332404 332405 332406 332407 332408 332411 332411 332412 332413 332414 332415 | 16-AUG-12 | INC C WELLS PIPELINE MATERIALS INC CALIFORNIA BARRICADE INC CALIFORNIA MUNICIPAL UTILITIES CAMERON, BRIAN CAPPON, SUZANNE CARL WARREN & CO CHEN, PATTY CHIU, EDWARD CITY OF TUSTIN CIVILSOURCE, INC. CLA-VAL COMPANY CLEAN ENERGY FUELS COASTAL TRAFFIC SYSTEMS, INC CONEYBEARE INC CONEYBEARE INC CONEYBEARE INC CONTE, DANIELLE CR & R INCORPORATED CROSSBRIDGE SOLUTIONS INC CSIRA, DAVE DEE JASPAR & ASSOCIATES, INC. DIONEX CORPORATION DON WILSON BUILDERS EAST ORANGE COUNTY WATER DISTRICT EI&C ENGINEERING INC EMPLOYEE BENEFIT SPECIALIST, INC EVOLVE MEDIA ENTRESSAIR | 4,312.17 2,223.42 9,491.00 45.33 15.00 158.36 35.68 44.60 550.50 385.08 29,095.07 4,382.70 934.66 510.00 6,700.68 43.30 12.20 114.63 13.68 23,150.48 9,659.04 35.40 1,314.43 11,400.00 680.00 | | | Negotiable |
| 332392 332393 | 16-AUG-12 | INC C WELLS PIPELINE MATERIALS INC CALIFORNIA BARRICADE INC CALIFORNIA MUNICIPAL UTILITIES CAMERON, BRIAN CAPPON, SUZANNE CARL WARREN & CO CHEN, PATTY CHIU, EDWARD CITY OF IRVINE CITY OF IRVINE CITY OF TUSTIN CIVILSOURCE, INC. CLA-VAL COMPANY CLEAN ENERGY FUELS COASTAL TRAFFIC SYSTEMS, INC CONEYBEARE INC CONTE, DANIELLE CR & R INCORPORATED CROSSBRIDGE SOLUTIONS INC CSIRA, DAVE DEE JASPAR & ASSOCIATIES, INC. DIONEX CORPORATION DON WILSON BUILDERS EAST ORANGE COUNTY WATER DISTRICT INC EMPLOYEE BENEFIT SPECIALIST, INC EMPLOYEE BENEFIT SPECIALIST, INC EWPLOYEE BENEFIT SPECIALIST, INC EVOLVE MEDIA EXPRESSAIR FFDEX | 4,312.17 2,223.42 9,491.00 45.33 15.00 158.36 35.68 44.60 550.50 385.08 29,095.07 4,382.70 934.66 510.00 6,700.68 43.30 12.20 114.63 13.68 23,150.48 9,659.04 35.40 1,314.43 11,400.00 680.00 2,816.00 74.00 | | | Negotiable |
| 332392 332393 332394 332395 332396 332399 332400 332401 332402 332403 332404 332405 332406 332407 332408 332410 332411 332412 332413 332414 332415 | 16-AUG-12 | INC C WELLS PIPELINE MATERIALS INC CALIFORNIA BARRICADE INC CALIFORNIA MUNICIPAL UTILITIES CAMERON, BRIAN CAPPON, SUZANNE CARL WARREN & CO CHEN, PATTY CHIU, EDWARD CITY OF IRVINE CITY OF IRVINE CITY OF TUSTIN CIVILSOURCE, INC. CLA-VAL COMPANY CLEAN ENERGY FUELS COASTAL TRAFFIC SYSTEMS, INC CONEYBEARE INC CONTE, DANIELLE CR & R INCORPORATED CROSSBRIDGE SOLUTIONS INC CSIRA, DAVE DEE JASPAR & ASSOCIATIES, INC. DIONEX CORPORATION DON WILSON BUILDERS EAST ORANGE COUNTY WATER DISTRICT INC EMPLOYEE BENEFIT SPECIALIST, INC EMPLOYEE BENEFIT SPECIALIST, INC EWPLOYEE BENEFIT SPECIALIST, INC EVOLVE MEDIA EXPRESSAIR FFDEX | 4,312.17 2,223.42 9,491.00 45.33 15.00 158.36 35.68 44.60 550.50 385.08 29,095.07 4,382.77 934.66 510.00 6,700.68 43.30 12.20 114.63 23,150.48 9,659.04 35.40 1,314.43 11,400.00 680.00 74.00 74.00 74.00 | | | Negotiable |
| 332392 332393 332394 332395 332396 332397 332399 332400 332402 332403 332404 332405 332406 332407 332408 332409 332411 332412 332413 332414 332415 332416 332417 332418 332419 332420 | 16-AUG-12 | INC C WELLS PIPELINE MATERIALS INC CALIFORNIA BARRICADE INC CALIFORNIA MUNICIPAL UTILITIES CAMERON, BRIAN CAPPON, SUZANNE CARL WARREN & CO CHEN, PATTY CHIU, EDWARD CITY OF IRVINE CITY OF TUSTIN CIVILSOURCE, INC. CLA-VAL COMPANY CLEAN ENERGY FUELS COASTAL TRAFFIC SYSTEMS, INC CONTE, DANIELLE CR & R INCORPORATED CROSSBRIDGE SOLUTIONS INC CSIRA, DAVE DEE JASPAR & ASSOCIATES, INC. DIONEX CORPORATION DON WILSON BUILDERS EAST ORANGE COUNTY WATER DISTRICT EI&C ENGINEERING INC EMPLOYEE BENEFIT SPECIALIST, INC EVOLVE MEDIA EXPRESSAIR FEDEX FERGUSON | 4,312.17 2,223.42 9,491.00 45.33 15.00 158.36 35.68 44.60 550.50 385.08 29,095.07 4,382.77 934.66 510.00 6,700.68 43.30 12.20 114.63 23,150.48 9,659.04 35.40 1,314.43 11,400.00 680.00 74.00 74.00 74.00 | | | Negotiable |
| 332392 332393 332394 332395 332396 332397 332399 332400 332402 332403 332404 332405 332406 332407 332408 332409 332411 332412 332413 332414 332415 332416 332417 332418 332419 332420 | 16-AUG-12 | INC C WELLS PIPELINE MATERIALS INC CALIFORNIA BARRICADE INC CALIFORNIA MUNICIPAL UTILITIES CAMERON, BRIAN CAPPON, SUZANNE CARL WARREN & CO CHEN, PATTY CHIU, EDWARD CITY OF IRVINE CITY OF TUSTIN CIVILSOURCE, INC. CLA-VAL COMPANY CLEAN ENERGY FUELS COASTAL TRAFFIC SYSTEMS, INC CONTE, DANIELLE CR & R INCORPORATED CROSSBRIDGE SOULTIONS INC CSIRA, DAVE DEE JASPAR & ASSOCIATES, INC. DIONEX CORPORATION DON WILSON BUILDERS EAST ORANGE COUNTY WATER DISTRICT EI&C ENGINEERING INC EMPLOYEE BENEFIT SPECIALIST, INC EVOLVE MEDIA EXPRESSAIR FEDEX FERGUSON WATERWORKS FERGUSON WATERWORKS COMPANY LLC | 4,312.17 2,223.42 9,491.00 45.33 15.00 158.36 35.68 44.60 550.50 385.08 29,095.07 4,382.70 934.66 510.00 6,700.68 43.30 12.20 114.63 13.68 23,150.48 9,659.04 35.40 1,314.43 11,400.00 680.00 2,816.00 74.00 704.84 664.69 8,698.70 | | | Negotiable |
| 332392 332393 332394 332395 332396 332397 332398 332399 332400 332402 332403 332405 332406 332407 332408 332411 332412 332414 332415 332416 332416 332417 332418 332418 332418 332419 332420 332421 | 16-AUG-12 | INC C WELLS PIPELINE MATERIALS INC CALIFORNIA BARRICADE INC CALIFORNIA MUNICIPAL UTILITIES CAMERON, BRIAN CAPPON, SUZANNE CARL WARREN & CO CHEN, PATTY CHIU, EDWARD CITY OF TUSTIN CIVILSOURCE, INC. CLA-VAL COMPANY CLEAN ENERGY FUELS COASTAL TRAFFIC SYSTEMS, INC CONCYPEARE INC CONTE, DANIELLE CR & R INCORPORATED CROSSBRIDGE SOLUTIONS INC CSIRA, DAVE DEE JASPAR & ASSOCIATES, INC. DIONEX CORPORATION DON WILSON BUILDERS EAST ORANGE COUNTY WATER DISTRICT EI&C ENGINEERING INC EMPLOYEE BENEFIT SPECIALIST, INC EVOLVE MEDIA EXPRESSAIR FEDEX FERGUSON WATERWORKS FISHER SCIENTIFIC COMPANY LLC PAYMENT | 4,312.17 2,223.42 9,491.00 45.33 15.00 158.36 35.68 44.60 550.50 385.08 29,095.07 4,382.70 934.66 510.00 6,700.68 43.30 12.20 114.63 13.68 23,150.48 9,659.04 35.40 1,314.43 11,400.00 680.00 2,816.00 74.00 704.84 664.69 8,698.70 Register For O1-AUG-12 To | 31-AUG-12 | Report Date: 17- | Negotiable |
| 332392 332393 332394 332395 332396 332397 332399 332400 332401 332402 332403 332405 332406 332407 332408 332410 332411 332412 332413 332414 332415 332416 332417 332418 332417 332418 332419 332420 | 16-AUG-12 | INC C WELLS PIPELINE MATERIALS INC CALIFORNIA BARRICADE INC CALIFORNIA MUNICIPAL UTILITIES CAMERON, BRIAN CAPPON, SUZANNE CARL WARREN & CO CHEN, PATTY CHIU, EDWARD CITY OF IRVINE CITY OF IRVINE CITY OF IRVINE CITY OF TUSTIN CIVILSOURCE, INC. CLA-VAL COMPANY CLEAN ENERGY FUELS COASTAL TRAFFIC SYSTEMS, INC CONEYBEARE INC CONTE, DANIELLE CR & R INCORPORATED CROSSBRIDGE CROSSBRIDGE SOLUTIONS INC CSIRA, DAVE DEE JASPAR & ASSOCIATES, INC. DIONEX CORPORATION DON WILSON DUILDERS EAST ORANGE COUNTY WATER DISTRICT EI&C ENGINEERING INC EMPLOYEE BENEFIT SPECIALIST, INC EVOLVE MEDIA EXPRESSAIR FEDEX FERGUSON WATERWORKS FISHER SCIENTIFIC COMPANY LLC PAYMENT THE CALL FOR THE COMPANY LLC PAYMENT THE CALL FOR THE CALL FO | 4,312.17 2,223.42 9,491.00 45.33 15.00 158.36 35.68 44.60 550.50 385.08 29,095.07 4,382.77 934.66 510.00 6,700.68 43.30 12.20 114.63 13.68 23,150.48 9,659.04 35.40 1,314.43 11,400.00 680.00 2,816.00 74.00 704.84 664.69 8,698.70 Register For 01-AUG-12 To Account: Chec | | Page: 1 | Negotiable |

| | | | | Site Payment Amount | | |
|---------------------------------------------------------------------------------------------------------------------------------------------------------------------------------------------------------------|-----------------------------------------------|-----------------------------------------------------------------------------------------------------------------------------------------------------------------------------------------------------------------|---------------------------------------------------------------------------------------------------------------------------------------------------------------------------------------------------------------------------------------------------------------------------------------------------------------------------------------------------------------------------------------------------------------------------------------------------------------------------------------------------------------------------------------------------------------------|-----------------------------------------------------------------------------------------------------------------------------------------------------------------------------------------------------------------------------------------------------------------------|------------------------------------------------------------------------------------------------------------|----------------------------------------------------------------------------------------------------------------------------------------------------------------------------------------------------------------------------------------------------------------------------------------------------------------------------------------------------------------------------------------|
| | ment : IRWD CH | | | | | |
| 332422 | | 16-AUG-12 | FIVE POINT | 40,407.45 | | Negotiable |
| 332423 | | 16-AUG-12 | PARTNERS LLC FOOTHILL/EASTERN | 131,69 | | Negotiable |
| 332424 | | 16-2010-12 | TRANSPORTATION GAMEZ, MIRTA | 45.55 | | Negotiable |
| 332425 | | | GANAHL LUMBER CO. | 7,875.02 | | Negotiable |
| 332426 | | | GATEWAY INC | 51.46 | | Negotiable |
| 332427 | | 16-AUG-12 | GATEWAY INC | 70.04 | | Negotiable |
| 332428 | | 16-AUG-12 | TNC | 33,319.75 | | Negotiable |
| 332429 | | 16-AUG-12 | GRAINGER | 4,633.44 | | Negotiable |
| 332430 332431 | | 16-AUG-12 16-AUG-12 | | 23.27 5,425.00 | | Negotiable Negotiable |
| 332432 | | 16-AUG-12 | ASSOCIATES ENGINEERING INC HARRINGTON INDUSTRIAL | 1,703.90 | | Negotiable |
| 332433 | | 16-AUG-12 | PLASTICS LLC HDR ENGINEERING | 173,921.04 | | Negotiable |
| | | | INC | | | - |
| 332434 | | | HILL BROTHERS CHEMICAL COMPANY | 12,329.37 | | Negotiable |
| 332435 | | | HOME DEPOT USA INC | | | Negotiable |
| 332436 332437 | | | II FUELS INC INDUSTRIAL METAL | 25,886.82 33.56 | | Negotiable Negotiable |
| | | | SUPPLY CO | | | |
| 332438 332439 | | | INNOVYŽE IRVINE PIPE & | 8,000.00 1,954.71 | | Negotiable Negotiable |
| 222440 | | 16 200 10 | SUPPLY INC | 10.050.40 | | NT 1 1 1 1 |
| 332440 | | | JCI JONES CHEMICALS INC | 10,858.40 | | Negotiable |
| 332441 | | 16-AUG-12 | JOHN G. ALEVIZOS D.O. INC. | 127.00 | | Negotiable |
| 332442 | | 16-AUG-12 | KANG, WOUNGHEE | 24.52 | | Negotiable |
| 332443 | | 16-AUG-12 | | 28.38 | | Negotiable |
| 332444 | | 16-AUG-12 | | 78.10 | | Negotiable |
| 332445 | | | KHOUIR, RUSSELL | 32.21 | | Negotiable |
| 332446 | | | KNOCHE, CHRIS KS DIRECT LLC | 52.49 2,129.14 | | Negotiable Negotiable |
| 332447 332448 | | | LAGUNA BEACH COUNTY WATER | 2,123.41 | | Negotiable |
| | | | DISTRICT | | | |
| | | | | | | |
| 332449 | | 16-AUG-12 | | 28.69 | | Negotiable |
| | | | LOHMANN, KRIS LOPEZ, CORINA | 28.69 20.89 | | Negotiable Negotiable |
| 332450 332451 | | 16-AUG-12 16-AUG-12 | LOHMANN, KRIS LOPEZ, CORINA MAILFINANCE INC | 20.89 9,912.62 | | Negotiable Negotiable |
| 332450 332451 332452 | | 16-AUG-12 16-AUG-12 16-AUG-12 | LOHMANN, KRIS LOPEZ, CORINA MAILFINANCE INC MALCOLM PIRNIE INC | 20.89 9,912.62 78,736.83 | 21 NIC 12 Perent Date. | Negotiable Negotiable Negotiable |
| BANK: Bank of Bank Acco | Jane Carrency. | 16-AUG-12 16-AUG-12 16-AUG-12 Branc | LOHMANN, KRIS LOPEZ, CORINA MAILFINANCE INC MALCOLM PIRNIE INC | 20.89 9,912.62 78,736.83 Register For 01-AUG-12 To Account: Check Payment Curr | 31-AUG-12 Report Date: sing AP and PR Page: mency: USD (US Dollar) | Negotiable Negotiable Negotiable |
| 332450 332451 332452 IRWD Ledger BANK: Bank of Bank Acco | America N.A. ount Currency: : Type: All | 16-AUG-12 16-AUG-12 16-AUG-12 Branc | LOHMANN, KRIS LOPEZ, CORINA MAILFINANCE INC MALCOLM PIRNIE INC Payment ch : Los Angeles | 20.89 9,912.62 78,736.83 Register For 01-AUG-12 To Account: Check | 31-AUG-12 Report Date: ring AP and PR Page: rency: USD (US Dollar) iress: No | Negotiable Negotiable Negotiable 17-SEP-2012 14: |
| 332450 332451 332452 IRWD Ledger BANK: Bank of Bank Acco Payment | Type: All Sequence Num | 16-AUG-12 16-AUG-12 16-AUG-12 Brand USD (US I | LOMMANN, KRIS LOPEZ, CORINA MAILFINANCE INC MALCOLM PIRNIE INC Payment ch : Los Angeles Collar) Supplier Name | 20.89 9,912.62 78,736.83 Register For 01-AUG-12 To Account: Check Payment Curr Display Supplier Add | 31-AUG-12 Report Date: ring AP and PR Page: rency: USD (US Dollar) ress: No Cleared Date Cleared Amount | Negotiable Negotiable Negotiable 17-SEP-2012 14: 17 |
| 332450 332451 332452 CRWD Ledger BANK: Bank of Bank Accor Payment | Type: All Sequence Num | 16-AUG-12 16-AUG-12 16-AUG-12 Brand USD (US I | LOMMANN, KRIS LOPEZ, CORINA MAILFINANCE INC MALCOLM PIRNIE INC Payment ch : Los Angeles Collar) Supplier Name | 20.89 9,912.62 78,736.83 Register For 01-AUG-12 To Account: Checl Payment Curr Display Supplier Add | 31-AUG-12 Report Date: ring AP and PR Page: rency: USD (US Dollar) ress: No Cleared Date Cleared Amount | Negotiable Negotiable Negotiable 17-SEP-2012 14: 17 |
| 332450 332451 332452 :RWD Ledger BANK: Bank of Bank Accor Payment | Sequence Num | 16-AUG-12 16-AUG-12 16-AUG-12 Brand USD (US I | LOHMANN, KRIS LOPEZ, CORINA MAILFINANCE INC MALCOLM PIRNIE INC Payment th : Los Angeles Collar) Supplier Name MAMO REAL ESTATE | 20.89 9,912.62 78,736.83 Register For 01-AUG-12 To Account: Check Payment Curr Display Supplier Add | 31-AUG-12 Report Date: ring AP and PR Page: rency: USD (US Dollar) ress: No Cleared Date Cleared Amount | Negotiable Negotiable Negotiable 17-SEP-2012 14: 17 |
| 332450 332451 332452 IRWD Ledger BANK: Bank of Bank Accordance Payment Payment Number | Sequence Num | 16-AUG-12 16-AUG-12 16-AUG-12 USD (US I Date ECK | LOMMANN, KRIS LOPEZ, CORINA MAILFINANCE INC MALCOLM PIRNIE INC Payment ch : Los Angeles Collar) Supplier Name | 20.89 9,912.62 78,736.83 Register For 01-AUG-12 To Account: Check Payment Curr Display Supplier Ado | 31-AUG-12 Report Date: ring AP and PR Page: rency: USD (US Dollar) ress: No Cleared Date Cleared Amount | Negotiable Negotiable Negotiable 17-SEP-2012 14: 17 Statute Negotiable Negotiable |
| 332450 332451 332452 CRWD Ledger BANK: Bank of Bank Accor Payment Payment Number Payment Docum 332453 332454 332455 | Sequence Num | 16-AUG-12 16-AUG-12 16-AUG-12 USD (US I Date ECK 16-AUG-12 16-AUG-12 | LOHMANN, KRIS LOPEZ, CORINA MAILFINANCE INC MALCOLM PIRNIE INC Payment th: Los Angeles Collar) Supplier Name MAMO REAL ESTATE INC MAPE, JEREMY MAPES, ROCHELLE | 20.89 9,912.62 78,736.83 Register For 01-AUG-12 To Account: Check Payment Curr Display Supplier Add Site Payment Amount 20.08 31.22 30.51 | 31-AUG-12 Report Date: ring AP and PR Page: rency: USD (US Dollar) ress: No Cleared Date Cleared Amount | Negotiable Negotiable Negotiable 17-SEP-2012 14: 17 at Statu- Negotiable Negotiable Negotiable |
| 332450 332451 332452 RWD Ledger BANK: Bank of Bank Acco Payment Vayment Number Payment Docur 332453 332454 332455 332456 | Sequence Num | 16-AUG-12 16-AUG-12 16-AUG-12 USD (US I Date ECK 16-AUG-12 16-AUG-12 16-AUG-12 | LOMMANN, KRIS LOPEZ, CORINA MAILFINANCE INC MALCOLM PIRNIE INC Payment ch: Los Angeles Collar) Supplier Name MAMO REAL ESTATE INC MAPE, JEREMY | 20.89 9,912.62 78,736.83 Register For 01-AUG-12 To Account: Check Payment Curr Display Supplier Add Site Payment Amount 20.08 31.22 | 31-AUG-12 Report Date: ring AP and PR Page: rency: USD (US Dollar) ress: No Cleared Date Cleared Amount | Negotiable Negotiable Negotiable 17-SEP-2012 14: 17 Statute Negotiable Negotiable |
| 332450 332451 332452 RWD Ledger BANK: Bank of Bank Acco Payment ayment Number | Sequence Num | 16-AUG-12 16-AUG-12 16-AUG-12 USD (US I Date ECK 16-AUG-12 16-AUG-12 16-AUG-12 | LOMMANN, KRIS LOPEZ, CORINA MAILFINANCE INC MALCOLM PIRNIE INC Payment th: Los Angeles Collar) Supplier Name MAMO REAL ESTATE INC MAPE, JEREMY MAPES, ROCHELLE MARMALADE CAFE MC MASTER CARR SUPPLY CO | 20.89 9,912.62 78,736.83 Register For 01-AUG-12 To Account: Check Payment Curr Display Supplier Add Site Payment Amount 20.08 31.22 30.51 81.60 | 31-AUG-12 Report Date: ring AP and PR Page: rency: USD (US Dollar) ress: No Cleared Date Cleared Amount | Negotiable Negotiable Negotiable 17-SEP-2012 14: 17 at Statu Negotiable Negotiable Negotiable Negotiable Negotiable |
| 332450 332451 332452 CRWD Ledger BANK: Bank of Bank Acco Fayment Payment Number Payment Docum 332453 332454 332455 332456 332457 | Sequence Num | 16-AUG-12 16-AUG-12 16-AUG-12 USD (US I Date | LOMMANN, KRIS LOPEZ, CORINA MAILFINANCE INC MALCOLM PIRNIE INC Payment ch: Los Angeles Collar) Supplier Name MAMO REAL ESTATE INC MAPE, JEREMY MAPES, ROCHELLE MARMALADE CAFE MC MASTER CARR SUPPLY CO MCCLAIN'S FURNITURE INC | 20.89 9,912.62 78,736.83 Register For 01-AUG-12 To Account: Checl Payment Curry Display Supplier Add Site Payment Amount 20.08 31.22 30.51 61.60 1,832.29 1,880.00 | 31-AUG-12 Report Date: ring AP and PR Page: rency: USD (US Dollar) ress: No Cleared Date Cleared Amount | Negotiable Negotiable 17-SEP-2012 14 17 Statu Negotiable |
| 332450 332451 332452 RWD Ledger BANK: Bank of Bank Acco Payment Vayment Number Payment Docur 332453 332454 332455 332456 332457 332458 332459 | Sequence Num | 16-AUG-12 16-AUG-12 16-AUG-12 USD (US I Date ECK 16-AUG-12 16-AUG-12 16-AUG-12 16-AUG-12 16-AUG-12 | LOMANN, KRIS LOPEZ, CORINA MAILFINANCE INC MALCOLM PIRNIE INC Payment ch: Los Angeles collar) Supplier Name MAMO REAL ESTATE INC MAPE, JEREMY MAPES, ROCHELLE MARMALADE CAFE MC MASTER CARR SUPPLY CO MCCLAIN'S FURNITURE INC METTLER-TOLEDO INC | 20.89 9,912.62 78,736.83 Register For 01-AUG-12 To Account: Check Payment Curr Display Supplier Add Site Payment Amount 20.08 31.22 30.51 61.60 1,632.29 1,880.00 | 31-AUG-12 Report Date: ring AP and PR Page: rency: USD (US Dollar) ress: No Cleared Date Cleared Amount | Negotiable Negotiable 17-SEP-2012 14 17 At Statu Negotiable |
| 332450 332451 332452 RWD Ledger BANK: Bank of Bank Acco Payment Payment Number Payment Docum 332453 332454 332455 332456 332457 | Sequence Num | 16-AUG-12 16-AUG-12 16-AUG-12 USD (US I Date ECK 16-AUG-12 16-AUG-12 16-AUG-12 16-AUG-12 16-AUG-12 16-AUG-12 | LOMMANN, KRIS LOPEZ, CORINA MAILFINANCE INC MALCOLM PIRNIE INC Payment ch: Los Angeles Collar) Supplier Name MAMO REAL ESTATE INC MAPE, JEREMY MAPES, ROCHELLE MARMALADE CAFE MC MASTER CARR SUPPLY CO MCCLAIN'S FUNNITURE INC MIDDLETON MONITA MOODY'S INVESTORS | 20.89 9,912.62 78,736.83 Register For 01-AUG-12 To Account: Checl Payment Curry Display Supplier Add Site Payment Amount 20.08 31.22 30.51 61.60 1,832.29 1,880.00 | 31-AUG-12 Report Date: ring AP and PR Page: rency: USD (US Dollar) ress: No Cleared Date Cleared Amount | Negotiable Negotiable Negotiable 17-SEP-2012 14: 17 Statute Negotiable Negotiable Negotiable Negotiable Negotiable Negotiable Negotiable Negotiable |
| 332450 332451 332452 IRWD Ledger BANK: Bank of Bank Acco Payment Number Payment Docur 332453 332455 332456 332457 332458 332459 332459 332460 | Sequence Num | 16-AUG-12 16-AUG-12 16-AUG-12 USD (US I Date ECK 16-AUG-12 16-AUG-12 16-AUG-12 16-AUG-12 16-AUG-12 16-AUG-12 16-AUG-12 16-AUG-12 16-AUG-12 | LOHMANN, KRIS LOPEZ, CORINA MAILFINANCE INC MALCOLM PIRNIE INC Payment ch: Los Angeles collar) Supplier Name MAMO REAL ESTATE INC MAPE, JEREMY MAPES, ROCHELLE MARMALADE CAFE MC MASTER CARR SUPPLY CO MCCLAIN'S FURNITURE INC METILER-TOLEDO INC MIDDLETON MONITA MOODY'S INVESTORS SERVICE INC MSC INDUSTRIAL | 20.89 9,912.62 78,736.83 Register For 01-AUG-12 To Account: Check Payment Curr Display Supplier Add Site Payment Amount 20.08 31.22 30.51 61.60 1,832.29 1,880.00 761.50 47.78 | 31-AUG-12 Report Date: ring AP and PR Page: rency: USD (US Dollar) ress: No Cleared Date Cleared Amount | Negotiable Negotiable 17-SEP-2012 14: 17 At Statu Negotiable |
| 332450 332451 332452 (RWD Ledger BANK: Bank of Bank Acco Fayment Payment Number Payment Docum 332453 332454 332455 332456 332457 332458 332459 332459 332460 332461 332462 | Sequence Num | 16-AUG-12 16-AUG-12 16-AUG-12 USD (US I Date | LOMMANN, KRIS LOPEZ, CORINA MAILFINANCE INC MALCOLM PIRNIE INC Payment ch: Los Angeles Collar) Supplier Name MAMO REAL ESTATE INC MAPE, JEREMY MAPES, ROCHELLE MARMALADE CAFE MC MASTER CARR SUPPLY CO MCCLAIN'S FUNNITURE INC METTLER-TOLEDO INC MIDDLETON MONITA MOODY'S INVESTORS SERVICE INC MSC INDUSTRIAL SUPPLY CO | 20.89 9,912.62 78,736.83 Register For 01-AUG-12 To Account: Check Payment Curry Display Supplier Add Site Payment Amount 20.08 31.22 30.51 81.60 1,832.29 1,880.00 761.50 47.78 5,000.00 | 31-AUG-12 Report Date: ring AP and PR Page: rency: USD (US Dollar) ress: No Cleared Date Cleared Amount | Negotiable Negotiable 17-SEP-2012 14 17 Statute Negotiable |
| 332450 332451 332452 RWD Ledger BANK: Bank of Bank Acco Payment Number Payment Docur 332453 332454 332455 332456 332457 332458 332459 332460 332461 332462 332463 | Sequence Num | 16-AUG-12 16-AUG-12 16-AUG-12 USD (US I Date ECK 16-AUG-12 16-AUG-12 16-AUG-12 16-AUG-12 16-AUG-12 16-AUG-12 16-AUG-12 16-AUG-12 16-AUG-12 | LOMMANN, KRIS LOPEZ, CORINA MAILFINANCE INC MALCOLM PIRNIE INC Payment ch: Los Angeles collar) Supplier Name MAMO REAL ESTATE INC MAPES, JEREMY MAPES, ROCHELLE MARMALADE CAFE MARMALADE CAFE MC MASTER CARR SUPPLY CO MCCLAIN'S FURNITURE INC METTLER-TOLEDO INC MIDDLETON MONITA MOODY'S INVESTORS SERVICE INC MSC INDUSTRIAL SUPPLY CO MSM FINANCIAL | 20.89 9,912.62 78,736.83 Register For 01-AUG-12 To Account: Check Payment Curr Display Supplier Add Site Payment Amount 20.08 31.22 30.51 61.60 1,832.29 1,880.00 761.50 47.78 5,000.00 387.56 31.73 | 31-AUG-12 Report Date: ring AP and PR Page: rency: USD (US Dollar) ress: No Cleared Date Cleared Amount | Negotiable Negotiable Negotiable 17-SEP-2012 14 17 At State Negotiable |
| 332450 332451 332452 RWD Ledger BANK: Bank of Bank Acco Payment Vayment Number Payment Docur 332453 332454 332455 332456 332457 332458 332459 332461 332462 332463 332463 | Sequence Num | 16-AUG-12 16-AUG-12 16-AUG-12 USD (US I USD (US I Date | LOHMANN, KRIS LOPEZ, CORINA MAILFINANCE INC MALCOLM PIRNIE INC Payment ch: Los Angeles collar) Supplier Name MAMO REAL ESTATE INC MAPE, JEREMY MAPES, ROCHELLE MARMALADE CAFE MC MASTER CARR SUPPLY CO MCCLAIN'S FURNITURE INC METILER-TOLEDO INC MIDDLETON MONITA MOODY'S INVESTORS SERVICE INC MSC INDUSTRIAL SUPPLY CO MSM FINANCIAL MUTUAL PROPANE | 20.89 9,912.62 78,736.83 Register For 01-AUG-12 To Account: Check Payment Curr Display Supplier Add Site Payment Amount 20.08 31.22 30.51 81.60 1,832.29 1,880.00 761.50 47.78 5,000.00 387.56 | 31-AUG-12 Report Date: ring AP and PR Page: rency: USD (US Dollar) ress: No Cleared Date Cleared Amount | Negotiable Negotiable Negotiable 17-SEP-2012 14 17 at Stat: Negotiable |
| 332450 332451 332452 RWD Ledger BANK: Bank of Bank Acco Payment Number Payment Docur 332453 332454 332455 332456 332457 332458 332459 332460 332461 | Sequence Num | 16-AUG-12 16-AUG-12 16-AUG-12 USD (US I Date ECK 16-AUG-12 16-AUG-12 16-AUG-12 16-AUG-12 16-AUG-12 16-AUG-12 16-AUG-12 16-AUG-12 16-AUG-12 16-AUG-12 16-AUG-12 | LOMMANN, KRIS LOPEZ, CORINA MAILFINANCE INC MALCOLM PIRNIE INC Payment ch: Los Angeles collar) Supplier Name MAMO REAL ESTATE INC MAPES, JEREMY MAPES, ROCHELLE MARMALADE CAFE MARMALADE CAFE MC MASTER CARR SUPPLY CO MCCLAIN'S FURNITURE INC METTLER-TOLEDO INC MIDDLETON MONITA MOODY'S INVESTORS SERVICE INC MSC INDUSTRIAL SUPPLY CO MSM FINANCIAL MUTUAL PROPANE NASCO MODESTO NATIONAL READY | 20.89 9,912.62 78,736.83 Register For 01-AUG-12 To Account: Check Payment Curr Display Supplier Add Site Payment Amount 20.08 31.22 30.51 61.60 1,832.29 1,880.00 761.50 47.78 5,000.00 387.56 31.73 | 31-AUG-12 Report Date: ring AP and PR Page: rency: USD (US Dollar) ress: No Cleared Date Cleared Amount | Negotiable Negotiable Negotiable 17-SEP-2012 14 17 At Statu Negotiable |
| 332450 332451 332452 RWD Ledger BANK: Bank of Bank Acco Payment Number Payment Docur 332453 332454 332455 332456 332456 332461 332462 332463 332464 332463 332466 | Sequence Num | 16-AUG-12 16-AUG-12 16-AUG-12 USD (US I Date ECK 16-AUG-12 16-AUG-12 16-AUG-12 16-AUG-12 16-AUG-12 16-AUG-12 16-AUG-12 16-AUG-12 16-AUG-12 16-AUG-12 16-AUG-12 | LOMMANN, KRIS LOPEZ, CORINA MAILFINANCE INC MALCOLM PIRNIE INC Payment ch: Los Angeles Collar) Supplier Name MAMO REAL ESTATE INC MAPE, JEREMY MAPES, ROCHELLE MARMALADE CAFE MARMALADE CAFE MARMALADE CAFE MC MASTER CARR SUPPLY CO MCCLAIN'S FUNNITURE INC METTLER-TOLEDO INC MIDDLETON MONITA MOODY'S INVESTORS SERVICE INC MSC INDUSTRIAL SUPPLY CO MSM FINANCIAL MUTUAL PROPANE NASCO MODESTO NATIONAL READY MIXED CONCRETE CO NEWAGE INDUSTRIES | 20.89 9,912.62 78,736.83 Register For 01-AUG-12 To Account: Check Payment Curry Display Supplier Add Site Payment Amount 20.08 31.22 30.51 81.60 1,832.29 1,880.00 761.50 47.78 5,000.00 387.56 31.73 18.00 754.00 | 31-AUG-12 Report Date: ring AP and PR Page: rency: USD (US Dollar) ress: No Cleared Date Cleared Amount | Negotiable Negotiable Negotiable 17-SEP-2012 14: 17 Statute Negotiable |
| 332450 332451 332452 CRWD Ledger BANK: Bank of Bank Acco Fayment Payment Docum 332453 332454 332455 332456 332457 332458 332459 332461 332462 332463 332463 332463 332463 332463 | Sequence Num | 16-AUG-12 16-AUG-12 16-AUG-12 USD (US I Date | LOMMANN, KRIS LOPEZ, CORINA MAILFINANCE INC MALCOLM PIRNIE INC Payment ch: Los Angeles collar) Supplier Name MAMO REAL ESTATE INC MAPE, JEREMY MAPES, ROCHELLE MC MASTER CARR SUPPLY CO MCCLAIN'S FURNITURE INC METILER-TOLEDO INC MIDDLETON MONITA MOODY'S INVESTORS SERVICE INC MSC INDUSTRIAL SUPPLY CO MSM FINANCIAL MUTUAL PROPANE NASCO MODESTO NATIONAL READY MIXED CONCRETE CO NEWAGE INDUSTRIES INC NEWPORT BEACH, | 20.89 9,912.62 78,736.83 Register For 01-AUG-12 To Account: Check Payment Curr Display Supplier Add Site Payment Amount 20.08 31.22 30.51 81.60 1,832.29 1,880.00 761.50 47.78 5,000.00 387.56 | 31-AUG-12 Report Date: ring AP and PR Page: rency: USD (US Dollar) ress: No Cleared Date Cleared Amount | Negotiable Negotiable Negotiable 17-SEP-2012 14: 17 At Statute Negotiable |
| 332450 332451 332452 RWD Ledger BANK: Bank of Bank Acco Payment Number Payment Docur 332453 332454 332455 332456 332457 332458 332460 332461 332462 332463 332463 332465 332466 | Sequence Num | 16-AUG-12 16-AUG-12 16-AUG-12 USD (US I Date | LOMMANN, KRIS LOPEZ, CORINA MAILFINANCE INC MALCOLM PIRNIE INC Payment ch: Los Angeles collar) Supplier Name MAMO REAL ESTATE INC MAPES, JEREMY MAPES, ROCHELLE MARMALADE CAFE MARMALADE CAFE MC MASTER CARR SUPPLY CO MCCLAIN'S FURNITURE INC METTLER-TOLEDO INC MIDDLETON MONITA MOODY'S INVESTORS SERVICE INC MSC INDUSTRIAL SUPPLY CO MSM FINANCIAL MUTUAL PROPANE NASCO MODESTO NATIONAL READY MIMED CONCRETE CO NEWAGE INDUSTRIES INC | 20.89 9,912.62 78,736.83 Register For 01-AUG-12 To Account: Check Payment Curr Display Supplier Add Site Payment Amount 20.08 31.22 30.51 61.60 1,832.29 1,880.00 761.50 47.78 5,000.00 387.56 31.73 18.00 754.00 8,686.53 | 31-AUG-12 Report Date: ring AP and PR Page: rency: USD (US Dollar) ress: No Cleared Date Cleared Amount | Negotiable Negotiable Negotiable 17-SEP-2012 14: 17 At Statute Negotiable |
| 332450 332451 332452 IRWD Ledger BANK: Bank of Bank Acco Payment Number Payment Docum 332453 332453 332455 332456 332456 332456 332460 332461 332462 332463 332464 332465 332466 332467 332468 332469 332469 | Sequence Num | 16-AUG-12 16-AUG-12 16-AUG-12 USD (US I Date | LOMMANN, KRIS LOPEZ, CORINA MAILFINANCE INC MALCOLM PIRNIE INC Payment ch: Los Angeles Collar) Supplier Name MAMO REAL ESTATE INC MAPE, JEREMY MAPES, ROCHELLE MC MASTER CARR SUPPLY CO MCCLAIN'S FURNITURE INC METILER-TOLEDO INC MIDDLETON MONITA MOODY'S INVESTORS SERVICE INC MSC INDUSTRIAL SUPPLY CO MSM FINANCIAL MUTUAL PROPANE NASCO MODESTO NATIONAL READY MIXED CONCRETE CO NEWAGE INDUSTRIES INC NEWPORT BEACH, CITY OF NOE, CYNTHIA OLIN CORPORATION | 20.89 9,912.62 78,736.83 Register For 01-AUG-12 To Account: Check Payment Curr Display Supplier Add Site Payment Amount 20.08 31.22 30.51 81.60 1,832.29 1,880.00 761.50 47.78 5,000.00 387.56 31.73 18.00 754.00 8,686.53 547.74 4,842.00 | 31-AUG-12 Report Date: ring AP and PR Page: rency: USD (US Dollar) ress: No Cleared Date Cleared Amount | Negotiable Negotiable Negotiable 17-SEP-2012 14: 17 At Statute Negotiable |
| 332450 332451 332452 IRWD Ledger BANK: Bank of Bank Accor Payment Number Payment Docur 332453 332454 332455 332456 332457 332458 332460 332461 332462 332463 332464 332465 332466 332467 332468 332468 332469 | Sequence Num | 16-AUG-12 16-AUG-12 USD (US I Date | LOMMANN, KRIS LOPEZ, CORINA MAILFINANCE INC MALCOLM PIRNIE INC Payment ch: Los Angeles Collar) Supplier Name MAMO REAL ESTATE INC MAPE, JEREMY MAPES, ROCHELLE MC MASTER CARR SUPPLY CO MCCLAIN'S FURNITURE INC METILER-TOLEDO INC MIDDLETON MONITA MODDY'S INVESTORS SERVICE INC MSC INDUSTRIAL SUPPLY CO MSM FINANCIAL MUTUAL PROPANE NASCO MODESTO NATIONAL READY MIXED CONCRETE CO NEWAGE INDUSTRIES INC NEWPORT BEACH, CITY OF NOE, CYNTHIA OLIN CORPORATION | 20.89 9,912.62 78,736.83 Register For 01-AUG-12 To Account: Check Payment Curr Display Supplier Add Site Payment Amount 20.08 31.22 30.51 61.60 1,832.29 1,880.00 761.50 47.78 5,000.00 387.56 31.73 18.00 754.00 8,686.53 547.74 4,842.00 | 31-AUG-12 Report Date: ring AP and PR Page: rency: USD (US Dollar) ress: No Cleared Date Cleared Amount | Negotiable Negotiable Negotiable 17-SEP-2012 14: 17 At Statutable Negotiable |
| 332450 332451 332452 IRWD Ledger BANK: Bank of Bank Acco Payment Number Payment Docum 332453 332453 332455 332456 332456 332456 332460 332461 332462 332463 332464 332465 332466 332467 332468 332469 332469 | Sequence Num | 16-AUG-12 16-AUG-12 16-AUG-12 USD (US I Date | LOMMANN, KRIS LOPEZ, CORINA MAILFINANCE INC MALCOLM PIRNIE INC PAYMENT Ch: LOS Angeles Collar) Supplier Name MAMO REAL ESTATE INC MAPE, JEREMY MAPES, ROCHELLE MARMALADE CAFE MC MASTER CARR SUPPLY CO MCCLAIN'S FURNITURE INC METILER-TOLEDO INC MIDDLETON MONITA MODDY'S INVESTORS SERVICE INC MSC INDUSTRIAL SUPPLY CO MSM FINANCIAL MUTUAL PROPANE NASCO MODESTO NATIONAL READY MIXED CONCRETE CO NEWAGE INDUSTRIES INC NEWPORT BEACH, CITY OF NOE, CYNTHIA OLIN CORPORATION ONESCURCE DISTRIBUTORS LLC ORANGE COUNTY | 20.89 9,912.62 78,736.83 Register For 01-AUG-12 To Account: Check Payment Curr Display Supplier Add Site Payment Amount 20.08 31.22 30.51 81.60 1,832.29 1,880.00 761.50 47.78 5,000.00 387.56 31.73 18.00 754.00 8,686.53 547.74 4,842.00 | 31-AUG-12 Report Date: ring AP and PR Page: rency: USD (US Dollar) ress: No Cleared Date Cleared Amount | Negotiable Negotiable Negotiable 17-SEP-2012 14: 17 At Statute Negotiable |
| 332450 332451 332452 IRWD Ledger BANK: Bank of Bank Accu Payment Number Payment Docur 332453 332454 332455 332456 332457 332461 332462 332463 332464 332465 332466 332467 332468 332468 332469 332470 332471 | Sequence Num | 16-AUG-12 16-AUG-12 16-AUG-12 USD (US I Date | LOMMANN, KRIS LOPEZ, CORINA MAILFINANCE INC MALCOLM PIRNIE INC Payment ch: Los Angeles Collar) Supplier Name MAMO REAL ESTATE INC MAPE, JEREMY MAPES, ROCHELLE MARMALADE CAFE MARMALADE CAFE MARMALADE CAFE MC MASTER CARR SUPPLY CO MCCLAIN'S FUNNITURE INC METILER-TOLEDO INC MIDDLETON MONITA MOODY'S INVESTORS SERVICE INC MSC INDUSTRIAL SUPPLY CO MSM FINANCIAL MUTUAL PROPANE NASCO MODESTO NATIONAL READY MIXED CONCRETE CO NEWAGE INDUSTRIES INC NEWPORT BEACH, CITY OF NOE, CYNTHIA OLIN CORPORATION ONESOURCE DISTRIBUTORS LLC ORANGE COUNTY TREASURER | 20.89 9,912.62 78,736.83 Register For 01-AUG-12 To Account: Check Payment Curr Display Supplier Add Site Payment Amount 20.08 31.22 30.51 61.60 1,832.29 1,880.00 761.50 47.78 5,000.00 387.56 31.73 18.00 754.00 8,686.53 547.74 4,842.00 17.70 17,342.87 2,117.65 | 31-AUG-12 Report Date: ring AP and PR Page: rency: USD (US Dollar) ress: No Cleared Date Cleared Amount | Negotiable Negotiable Negotiable 17-SEP-2012 14 17 At Stat Negotiable |

| 332474 | 16-AUG-1 | 2 PALLADIO | 42.29 | | Negotiable |
|-----------------------------------------------------------------------------------------------------------------------------------------------------------------------------------------------------------------------------------------|----------------------------------------------------------------------------------------------------------------------------------------------------------------------------------------------------------------------------------|--------------------------------------------------------------------------------------------------------------------------------------------------------------------------------------------------------------------------------------------------------------------------------------------------------------------------------------------------------------------------------------------------------------------------------------------------------------------------------------------------------------------------------------------------------------------------------------------------------------------------------------------------------------------------------------------------------------------------------------------------------------------------------------------------------------------------------------------------------------------------------------------------------------------------------------------------------------------------------------------------------------------------------------------------------------------------------------------------------------------------------------------------------------------------------------------------------------------------------------------------------------------------------------------------------------------------------------------------------------------------------------------------------------------------------------------------------------------------------------------------------------------------------------------------------------------------------------------------------------------------------------------------------------------------------------------------------------------------------------------------------------------------------------------------------------------------------------------------------------------------------------------------------------------------------------------------------------------------------------------------------------------------------------------------------------------------------------------------------------------------------|-------------------------------------------------------------------------------------------------------------------------------------------------------------------------------------------------------------------------------------------------------------|------------------------------------------------------------------------------------------------------------|-------------------------------------------------------------------------------------------------------------------------------------------------------------------------------------------------------------------------------------------------------------------------------------------------------------------------------------------------------------------------------------------------------------|
| | | PROPERTIES | | | |
| 332475 | 16-AUG-1 | 2 PASCAL & LUDWIG CONSTRUCTORS | 2,112.95 | | Negotiable |
| 332476 | 16-AUG-1 | 2 PASCAL & LUDWIG | 843,748.08 | | Negotiable |
| 332477 | 16-AUG-1 | CONSTRUCTORS 2 PILLSBURY WINTHROP | 60,226.36 | | Negotiable |
| 332478 | 16-AUG-1 | SHAW 2 POWER DESIGN | 1,388.04 | | Negotiable |
| 332479 | | 2 PRAXAIR DISTRIBUTION INC | 1,149.16 | | Negotiable |
| 332480 | 16-AUG-1 | 2 PRINCIPAL LIFE | 23,256.82 | | Negotiable |
| IRWD Ledger | | INSURANCE Pavment | Register For 01-AUG-12 To | 31-AUG-12 Report Date: 1 | 7-SEP-2012 14:47 |
| BANK: Bank of A Bank Accou Payment | merica N.A. Bra int Currency: USD (US Type: All | nch : Los Angeles Dollar) | Account: Check: Payment Curre Display Supplier Add: | 31-AUG-12 Report Date: 1' ing AP and PR Page: ency: USD (US Dollar) ress: No | 18 |
| Parmont Number | Soguenge Num Date | Cupplier Name | Site Payment Amount | Cleared Date Cleared Amount | Status |
| | | | | | |
| Payment Docume | ent : IRWD CHECK | | | | |
| 332481 | 16-3110-1 | O DOD THE MADVETIMO | 2,545.59 | | Negotiable |
| 332401 | 16-A0G-1 | 2 PSB THE MARKETING SUPERSOURCE | | | Negotiable |
| 332482 | | 2 PUMP CHECK | 1,390.00 | | Negotiable |
| 332483 | 16-AUG-1 | 2 R & S SOIL | 840.45 | | Negotiable |
| 222404 | 16 200 1 | PRODUCTS INC | 21 12 | | Negotiable |
| 332484 332485 | | 2 RACH, KEVIN 2 RACHAL, SHANNON | 31.13 23.27 | | Negotiable |
| 332486 | | 2 REACH EMPLOYEE | 785.20 | | Negotiable |
| | | ASSISTANCE INC | | | |
| 332487 | 16-AUG-1 | 2 RESPONSE ENVELOPE, INC | 3,327.32 | | Negotiable |
| 332488 | 16-AUG-1 | 2 RINGCLEAR LLC | 134.96 | | Negotiable |
| 332489 | | 2 ROBERTS, MARY | 10.63 | | Negotiable |
| 332490 | 16-AUG-1 | 2 ROCHESTER MIDLAND | 2,025.06 | | Negotiable |
| 332491 | 16-AUG-1 | CORPORATION 2 ROYAL WHOLESALE | 17,271.20 | | Negotiable |
| 220400 | 16 200 1 | ELECTRIC | 10.07 | | Manahi ah la |
| 332492 332493 | 16-AUG-1 | 2 RUPPERT, KERRI 2 SANTA ANA BLUE | 12.87 2,160.84 | | Negotiable Negotiable |
| 220404 | | PRINT | | | - |
| 332494 | | 2 SEAL ANALYTICAL INC | | | Negotiable |
| 332495 | 16-AUG-1 | 2 SECURTEC DISTRICT PATROL INC | 3,700.00 | | Negotiable |
| 332496 | 16-AUG-1 | 2 SHAMROCK SUPPLY CO INC | 640.75 | | Negotiable |
| | | | | | |
| 332497 | 16-AUG-1 | | 21.45 | | Negotiable |
| 332497 332498 | | 2 SHEN, NAIFENG | 21.45 17.78 | | Negotiable Negotiable |
| 332497 332498 332499 | 16-AUG-1 | | 21.45 17.78 798.14 | | Negotiable Negotiable Negotiable |
| 332498 | 16-AUG-1 | 2 SHEN, NAIFENG 2 SHORAKA, BOBAK 2 SOUTH COAST AIR QUALITY MANAGEMENT | 17.78 798.14 | | Negotiable |
| 332498 | 16-AUG-1 16-AUG-1 | 2 SHEN, NAIFENG 2 SHORAKA, BOBAK 2 SOUTH COAST AIR QUALITY MANAGEMENT DISTRICT | 17.78 798.14 | | Negotiable Negotiable |
| 332498 332499 332500 | 16-AUG-1 16-AUG-1 16-AUG-1 | 2 SHEN, NAIFENG 2 SHORAKA, BOBAK 2 SOUTH COAST AIR QUALITY MANAGEMENT DISTRICT 2 SOUTH COAST ANSWERING SERVICE | 17.78 798.14 671.98 | | Negotiable Negotiable Negotiable |
| 332498 332499 | 16-AUG-1 16-AUG-1 16-AUG-1 | 2 SHEN, NAIFENG 2 SHORAKA, BOBAK 2 SOUTH COAST AIR QUALITY MANAGEMENT DISTRICT 2 SOUTH COAST | 17.78 798.14 | | Negotiable Negotiable |
| 332498 332499 332500 332501 | 16-AUG-1 16-AUG-1 16-AUG-1 | 2 SHEN, NAIFENG 2 SHORAKA, BOBAK 2 SOUTH COAST AIR QUALITY MANAGEMENT DISTRICT 2 SOUTH COAST ANSWERING SERVICE 2 SOUTHERN CALIFORNIA EDISON COMPANY | 17.78 798.14 671.98 38,664.04 | | Negotiable Negotiable Negotiable |
| 332498 332499 332500 332501 332502 | 16-AUG-1 16-AUG-1 16-AUG-1 16-AUG-1 | 2 SHEN, NAIFENG 2 SHORAKA, BOBAK 2 SOUTH COAST AIR QUALITY MANAGEMENT DISTRICT 2 SOUTH COAST ANSWERING SERVICE 2 SOUTHERN CALIFORNIA EDISON COMPANY 2 SUNG, HYESUK | 17.78 798.14 671.98 38,664.04 | | Negotiable Negotiable Negotiable Negotiable |
| 332498 332499 332500 332501 332502 332503 | 16-AUG-1 16-AUG-1 16-AUG-1 16-AUG-1 16-AUG-1 | 2 SHEN, NAIFENG 3 SHORAKA, BOBAK 2 SOUTH COAST AIR QUALITY MANAGEMENT DISTRICT 2 SOUTH COAST ANSWERING SERVICE 2 SOUTHERN CALIFORNIA EDISON COMPANY 2 SUNG, HYESUK 2 T L ASHFORD ASSOC | 17.78 798.14 671.98 38,664.04 12.06 295.00 | | Negotiable Negotiable Negotiable Negotiable Negotiable |
| 332498 332499 332500 332501 332502 332503 332504 | 16-AUG-1 16-AUG-1 16-AUG-1 16-AUG-1 16-AUG-1 16-AUG-1 | 2 SHEN, NAIFENG 2 SHORAKA, BOBAK 2 SOUTH COAST AIR QUALITY MANAGEMENT DISTRICT SOUTH COAST ANSWERING SERVICE 2 SOUTHERN CALIFORNIA EDISON COMPANY 2 SUNG, HYESUK T L ASHFORD ASSOC TALLEY INC | 17.78 798.14 671.98 38,664.04 12.06 295.00 32.61 | | Negotiable Negotiable Negotiable Negotiable Negotiable Negotiable |
| 332498 332499 332500 332501 332502 332503 | 16-AUG-1 16-AUG-1 16-AUG-1 16-AUG-1 16-AUG-1 16-AUG-1 16-AUG-1 | 2 SHEN, NAIFENG 2 SHORAKA, BOBAK 2 SOUTH COAST AIR QUALITY MANAGEMENT DISTRICT 2 SOUTH COAST ANSWERING SERVICE 2 SOUTHERN CALIFORNIA EDISON COMPANY 2 SUNG, HYESUK 2 T L ASHFORD ASSOC 2 TALLEY INC 2 TERMINE, MICHAEL | 17.78 798.14 671.98 38,664.04 12.06 295.00 32.61 30.93 | | Negotiable Negotiable Negotiable Negotiable Negotiable Negotiable Negotiable Negotiable |
| 332498 332499 332500 332501 332502 332503 332504 332504 | 16-AUG-1 16-AUG-1 16-AUG-1 16-AUG-1 16-AUG-1 16-AUG-1 16-AUG-1 16-AUG-1 | 2 SHEN, NAIFENG 2 SHORAKA, BOBAK 2 SOUTH COAST AIR QUALITY MANAGEMENT DISTRICT SOUTH COAST ANSWERING SERVICE 2 SOUTHERN CALIFORNIA EDISON COMPANY 2 SUNG, HYESUK T L ASHFORD ASSOC TALLEY INC | 17.78 798.14 671.98 38,664.04 12.06 295.00 32.61 | | Negotiable Negotiable Negotiable Negotiable Negotiable Negotiable |
| 332498 332499 332500 332501 332502 332503 332504 332505 332506 | 16-AUG-1 16-AUG-1 16-AUG-1 16-AUG-1 16-AUG-1 16-AUG-1 16-AUG-1 16-AUG-1 16-AUG-1 | 2 SHEN, NAIFENG 2 SHORAKA, BOBAK 2 SOUTH COAST AIR QUALITY MANAGEMENT DISTRICT 2 SOUTH COAST ANSWERING SERVICE 2 SOUTHERN CALIFORNIA EDISON COMPANY 2 SUNG, HYESUK 2 T L ASHFORD ASSOC 2 TALLEY INC 2 TERMINE, MICHAEL 2 THE FURMAN GROUP 2 THE GAS COMPANY 2 THE NEW HOME | 17.78 798.14 671.98 38,664.04 12.06 295.00 32.61 30.93 10,040.00 | | Negotiable Negotiable Negotiable Negotiable Negotiable Negotiable Negotiable Negotiable |
| 332498 332499 332500 332501 332502 332503 332504 332505 332506 332507 332508 | 16-AUG-1 16-AUG-1 16-AUG-1 16-AUG-1 16-AUG-1 16-AUG-1 16-AUG-1 16-AUG-1 16-AUG-1 | 2 SHEN, NAIFENG 2 SHORAKA, BOBAK 2 SHORAKA, BOBAK 2 SOUTH COAST AIR QUALITY MANAGEMENT DISTRICT 2 SOUTH COAST ANSWERING SERVICE 2 SOUTHERN CALIFORNIA EDISON COMPANY 2 TL ASHFORD ASSOC 2 TALLEY INC 2 TERMINE, MICHAEL 2 THE FURMAN GROUP 2 THE GAS COMPANY 2 THE NEW HOME COMPANY | 17.78 798.14 671.98 38,664.04 12.06 295.00 32.61 30.93 10,040.00 9,973.68 40.63 | | Negotiable |
| 332498 332499 332500 332501 332502 332503 332504 332505 332506 332507 | 16-AUG-1 16-AUG-1 16-AUG-1 16-AUG-1 16-AUG-1 16-AUG-1 16-AUG-1 16-AUG-1 16-AUG-1 | 2 SHEN, NAIFENG 2 SHORAKA, BOBAK 2 SOUTH COAST AIR QUALITY MANAGEMENT DISTRICT 2 SOUTH COAST ANSWERING SERVICE 2 SOUTHERN CALIFORNIA EDISON COMPANY 2 SUNG, HYESUK 2 T L ASHFORD ASSOC 2 TALLEY INC 2 TERMINE, MICHAEL 2 THE FURMAN GROUP 2 THE GAS COMPANY 2 THE NEW HOME | 17.78 798.14 671.98 38,664.04 12.06 295.00 32.61 30.93 10,040.00 9,973.68 | | Negotiable |
| 332498 332499 332500 332501 332502 332503 332504 332505 332506 332507 332508 | 16-AUG-1 16-AUG-1 16-AUG-1 16-AUG-1 16-AUG-1 16-AUG-1 16-AUG-1 16-AUG-1 16-AUG-1 | 2 SHEN, NAIFENG 2 SHORAKA, BOBAK 2 SHORAKA, BOBAK 2 SOUTH COAST AIR QUALITY MANAGEMENT DISTRICT 2 SOUTH COAST ANSWERING SERVICE 2 SOUTHERN CALIFORNIA EDISON COMPANY 2 SUNG, HYESUK 2 T L ASHFORD ASSOC 2 TALLEY INC 2 TERMINE, MICHAEL 2 THE FURMAN GROUP 2 THE GAS COMPANY 2 TRENCH SHORING COMPANY 2 TRENCH SHORING COMPANY | 17.78 798.14 671.98 38,664.04 12.06 295.00 32.61 30.93 10,040.00 9,973.68 40.63 462.50 | 31-AUG-12 Report Date: 1 | Negotiable |
| 332498 332499 332500 332501 332502 332503 332504 332505 332506 332507 332508 332509 IRWD Ledger BANK: Bank of A | 16-AUG-1 16-AUG-1 16-AUG-1 16-AUG-1 16-AUG-1 16-AUG-1 16-AUG-1 16-AUG-1 16-AUG-1 16-AUG-1 | 2 SHEN, NAIFENG 2 SHORAKA, BOBAK 2 SHORAKA, BOBAK 2 SOUTH COAST AIR QUALITY MANAGEMENT DISTRICT 2 SOUTH COAST ANSWERING SERVICE 2 SOUTHERN CALIFORNIA EDISON COMPANY 2 SUNG, HYESUK 2 T L ASHFORD ASSOC 2 TALLEY INC 2 TERMINE, MICHAEL 2 THE FURMAN GROUP 2 THE GAS COMPANY 2 THE NEW HOME COMPANY 2 TRENCH SHORING COMPANY PAYMENT nch: Los Angeles | 17.78 798.14 671.98 38,664.04 12.06 295.00 32.61 30.93 10,040.00 9,973.68 40.63 462.50 Register For 01-AUG-12 To Account: Check | 31-AUG-12 Report Date: 1 ing AP and PR Page: | Negotiable |
| 332498 332499 332500 332501 332502 332503 332504 332506 332506 332507 332508 332509 IRWD Ledger BANK: Bank of A | 16-AUG-1 | 2 SHEN, NAIFENG 2 SHORAKA, BOBAK 2 SHORAKA, BOBAK 2 SOUTH COAST AIR QUALITY MANAGEMENT DISTRICT 2 SOUTH COAST ANSWERING SERVICE 2 SOUTHERN CALIFORNIA EDISON COMPANY 2 SUNG, HYESUK 2 T L ASHFORD ASSOC 2 TALLEY INC 2 TERMINE, MICHAEL 2 THE FURMAN GROUP 2 THE GAS COMPANY 2 THE NEW HOME COMPANY 2 TRENCH SHORING COMPANY PAYMENT nch: Los Angeles | 17.78 798.14 671.98 38,664.04 12.06 295.00 32.61 30.93 10,040.00 9,973.68 40.63 462.50 Register For 01-AUG-12 To Account: Check. Payment Curr | 31-AUG-12 Report Date: 1 ing AP and PR Page: ency: USD (US Dollar) | Negotiable |
| 332498 332499 332500 332501 332502 332503 332504 332506 332506 332507 332508 332509 IRWD Ledger BANK: Bank of A | 16-AUG-1 16-AUG-1 16-AUG-1 16-AUG-1 16-AUG-1 16-AUG-1 16-AUG-1 16-AUG-1 16-AUG-1 16-AUG-1 | 2 SHEN, NAIFENG 2 SHORAKA, BOBAK 2 SHORAKA, BOBAK 2 SOUTH COAST AIR QUALITY MANAGEMENT DISTRICT 2 SOUTH COAST ANSWERING SERVICE 2 SOUTHERN CALIFORNIA EDISON COMPANY 2 SUNG, HYESUK 2 T L ASHFORD ASSOC 2 TALLEY INC 2 TERMINE, MICHAEL 2 THE FURMAN GROUP 2 THE GAS COMPANY 2 THE NEW HOME COMPANY 2 TRENCH SHORING COMPANY PAYMENT nch: Los Angeles | 17.78 798.14 671.98 38,664.04 12.06 295.00 32.61 30.93 10,040.00 9,973.68 40.63 462.50 Register For 01-AUG-12 To Account: Check | 31-AUG-12 Report Date: 1 ing AP and PR Page: ency: USD (US Dollar) | Negotiable |
| 332498 332499 332500 332501 332502 332503 332504 332506 332506 332507 332508 332509 IRWD Ledger BANK: Bank of A | 16-AUG-1 | 2 SHEN, NAIFENG 2 SHORAKA, BOBAK 2 SHORAKA, BOBAK 2 SOUTH COAST AIR QUALITY MANAGEMENT DISTRICT 2 SOUTH COAST ANSWERING SERVICE 2 SOUTHERN CALIFORNIA EDISON COMPANY 2 SUNG, HYESUK 2 T L ASHFORD ASSOC 2 TALLEY INC 2 TERMINE, MICHAEL 2 THE FURMAN GROUP 2 THE GAS COMPANY 2 THE NEW HOME COMPANY 2 TRENCH SHORING COMPANY PAYMENT nch: Los Angeles | 17.78 798.14 671.98 38,664.04 12.06 295.00 32.61 30.93 10,040.00 9,973.68 40.63 462.50 Register For 01-AUG-12 To Account: Check. Payment Curr | 31-AUG-12 Report Date: 1 ing AP and PR Page: ency: USD (US Dollar) | Negotiable |
| 332498 332499 332500 332501 332502 332503 332504 332505 332506 332507 332508 332509 IRWD Ledger BANK: Bank of A Bank Accour | 16-AUG-1 17-AUG-1 18-AUG-1 18-AUG-1 18-AUG-1 18-AUG-1 18-AUG-1 18-AUG-1 18-AUG-1 | 2 SHEN, NAIFENG 2 SHORAKA, BOBAK 2 SHORAKA, BOBAK 2 SOUTH COAST AIR QUALITY MANAGEMENT DISTRICT 2 SOUTH COAST ANSWERING SERVICE 2 SOUTHERN CALIFORNIA EDISON COMPANY 2 TL ASHFORD ASSOC 2 TALLEY INC 2 TERMINE, MICHAEL 2 THE FURMAN GROUP 2 THE GAS COMPANY 2 THE NEW HOME COMPANY 2 TRENCH SHORING COMPANY PAYMENT DOLLAR 1 COMPANY PAYMENT PAYMENT DOLLAR 1 COMPANY PAYMENT PAYMEN | 17.78 798.14 671.98 38,664.04 12.06 295.00 32.61 30.93 10,040.00 9,973.68 40.63 462.50 Register For 01-AUG-12 To Account: Check. Payment Curr. Display Supplier Add. | 31-AUG-12 Report Date: 1 ing AP and PR Page: ency: USD (US Dollar) ress: No | Negotiable T-SEP-2012 14:47 |
| 332498 332499 332500 332501 332502 332503 332504 332506 332506 332507 332508 332509 IRWD Ledger BANK: Bank of A Bank Accou Payment Payment Number | 16-AUG-1 | 2 SHEN, NAIFENG 2 SHORAKA, BOBAK 2 SHORAKA, BOBAK 2 SOUTH COAST AIR QUALITY MANAGEMENT DISTRICT 2 SOUTH COAST ANSWERING SERVICE 2 SOUTHERN CALIFORNIA EDISON COMPANY 2 SUNG, HYESUK 2 T L ASHFORD ASSOC 2 TALLEY INC 2 TERMINE, MICHAEL 2 THE FURMAN GROUP 2 THE GAS COMPANY 2 THE NEW HOME COMPANY 2 TRENCH SHORING COMPANY Payment nch: Los Angeles Dollar) Supplier Name | 17.78 798.14 671.98 38,664.04 12.06 295.00 32.61 30.93 10,040.00 9,973.68 40.63 462.50 Register For 01-AUG-12 To Account: Check. Payment Curr | 31-AUG-12 Report Date: 1 ing AP and PR Page: ency: USD (US Dollar) ress: No Cleared Date Cleared Amount | Negotiable Topotiable Negotiable Negotiable Negotiable Negotiable Negotiable Negotiable |
| 332498 332499 332500 332501 332502 332503 332504 332506 332506 332507 332508 332509 IRWD Ledger BANK: Bank of A Bank Accou Payment Payment Number | 16-AUG-1 Sequence Num Date | 2 SHEN, NAIFENG 2 SHORAKA, BOBAK 2 SHORAKA, BOBAK 2 SOUTH COAST AIR QUALITY MANAGEMENT DISTRICT 2 SOUTH COAST ANSWERING SERVICE 2 SOUTHERN CALIFORNIA EDISON COMPANY 2 SUNG, HYESUK 2 T L ASHFORD ASSOC 2 TALLEY INC 2 TERMINE, MICHAEL 2 THE FURMAN GROUP 2 THE GAS COMPANY 2 THE NEW HOME COMPANY 2 TRENCH SHORING COMPANY Payment nch: Los Angeles Dollar) Supplier Name | 17.78 798.14 671.98 38,664.04 12.06 295.00 32.61 30.93 10,040.00 9,973.68 40.63 462.50 Register For 01-AUG-12 To Account: Check Payment Curr Display Supplier Add | 31-AUG-12 Report Date: 1 ing AP and PR Page: ency: USD (US Dollar) ress: No Cleared Date Cleared Amount | Negotiable 7-SEP-2012 14:47 |
| 332498 332499 332500 332501 332502 332503 332504 332506 332506 332507 332508 332509 IRWD Ledger BANK: Bank of A Bank Accou Payment Payment Number | 16-AUG-1 | 2 SHEN, NAIFENG 2 SHORAKA, BOBAK 2 SHORAKA, BOBAK 2 SOUTH COAST AIR QUALITY MANAGEMENT DISTRICT 2 SOUTH COAST ANSWERING SERVICE 2 SOUTHERN CALIFORNIA EDISON COMPANY 2 SUNG, HYESUK 2 T L ASHFORD ASSOC 2 TALLEY INC 2 TERMINE, MICHAEL 2 THE FURMAN GROUP 2 THE GAS COMPANY 2 TRENCH SHORING COMPANY Payment nch: Los Angeles Dollar) Supplier Name | 17.78 798.14 671.98 38,664.04 12.06 295.00 32.61 30.93 10,040.00 9,973.68 40.63 462.50 Register For 01-AUG-12 To Account: Check Payment Curr Display Supplier Add | 31-AUG-12 Report Date: 1 ing AP and PR Page: ency: USD (US Dollar) ress: No Cleared Date Cleared Amount | Negotiable Topotiable Negotiable Negotiable Negotiable Negotiable Negotiable Negotiable |
| 332498 332499 332500 332501 332502 332504 332505 332506 332507 332508 332509 IRWD Ledger BANK: Bank of A Bank Accou Payment Payment Number Payment Docume | 16-AUG-1 17-AUG-1 16-AUG-1 17-AUG-1 17-AUG-1 18-AUG-1 18-AUG-1 18-AUG-1 18-AUG-1 18-AUG-1 18-AUG-1 18-AUG-1 | 2 SHEN, NAIFENG 2 SHORAKA, BOBAK 2 SHORAKA, BOBAK 2 SOUTH COAST AIR QUALITY MANAGEMENT DISTRICT 2 SOUTH COAST ANSWERING SERVICE 2 SOUTHERN CALIFORNIA EDISON COMPANY 2 SUNG, HYESUK 2 TL ASHFORD ASSOC 2 TALLEY INC 2 TERMINE, MICHAEL 2 THE FURMAN GROUP 2 THE GAS COMPANY 2 THE NEW HOME COMPANY 2 TRENCH SHORING COMPANY Payment nch: Los Angeles Dollar) Supplier Name | 17.78 798.14 671.98 38,664.04 12.06 295.00 32.61 30.93 10,040.00 9,973.68 40.63 462.50 Register For 01-AUG-12 To Account: Check Payment Curr Display Supplier Add | 31-AUG-12 Report Date: 1 ing AP and PR Page: ency: USD (US Dollar) ress: No Cleared Date Cleared Amount | Negotiable Tosepotiable Negotiable Negotiable Negotiable Negotiable Negotiable Negotiable |
| 332498 332499 332500 332501 332502 332503 332504 332505 332506 332507 332508 332509 IRWD Ledger BANK: Bank of A Bank Accou Payment Payment Number Payment Docume 332510 332511 | 16-AUG-1 | 2 SHEN, NAIFENG 2 SHORAKA, BOBAK 2 SHORAKA, BOBAK 2 SOUTH COAST AIR QUALITY MANAGEMENT DISTRICT 2 SOUTH COAST ANSWERING SERVICE 2 SOUTHERN CALIFORNIA EDISON COMPANY 2 SUNG, HYESUK 2 T L ASHFORD ASSOC 2 TALLEY INC 2 TERMINE, MICHAEL 2 THE FURMAN GROUP 2 THE GAS COMPANY 2 TRENCH SHORING COMPANY PAYMENT 10ch: Los Angeles Dollar) Supplier Name | 17.78 798.14 671.98 38,664.04 12.06 295.00 32.61 30.93 10,040.00 9,973.68 40.63 462.50 Register For 01-AUG-12 To Account: Check Payment Curr Display Supplier Add. Site Payment Amount 577.06 360.00 | 31-AUG-12 Report Date: 1 ing AP and PR Page: ency: USD (US Dollar) ress: No Cleared Date Cleared Amount | Negotiable Topotiable Negotiable Negotiable Negotiable Negotiable Negotiable Negotiable Negotiable |
| 332498 332499 332500 332501 332502 332503 332504 332505 332506 332507 332508 332509 IRWD Ledger BANK: Bank of A Bank Accou Payment Payment Number Payment Docume 332510 | 16-AUG-1 | 2 SHEN, NAIFENG 2 SHORAKA, BOBAK 2 SHORAKA, BOBAK 2 SOUTH COAST AIR QUALITY MANAGEMENT DISTRICT 2 SOUTH COAST ANSWERING SERVICE 2 SOUTHERN CALIFORNIA EDISON COMPANY 2 SUNG, HYESUK 2 TL ASHFORD ASSOC 2 TALLEY INC 2 TERMINE, MICHAEL 2 THE FURMAN GROUP 2 THE GAS COMPANY 2 THE NEW HOME COMPANY 2 TRENCH SHORING COMPANY Payment nch: Los Angeles Dollar) Supplier Name | 17.78 798.14 671.98 38,664.04 12.06 295.00 32.61 30.93 10,040.00 9,973.68 40.63 462.50 Register For 01-AUG-12 To Account: Check Payment Curr Display Supplier Add. Site Payment Amount 577.06 360.00 | 31-AUG-12 Report Date: 1 ing AP and PR Page: ency: USD (US Dollar) ress: No Cleared Date Cleared Amount | Negotiable 1000000000000000000000000000000000000 |
| 332498 332499 332500 332501 332502 332503 332504 332505 332506 332507 332508 332509 IRWD Ledger BANK: Bank of A Bank Accou Payment Payment Number Payment Docume 332510 332511 332512 332513 | 16-AUG-1 | 2 SHEN, NAIFENG 2 SHORAKA, BOBAK 2 SHORAKA, BOBAK 2 SOUTH COAST AIR QUALITY MANAGEMENT DISTRICT 2 SOUTH COAST ANSWERING SERVICE 2 SOUTHERN CALIFORNIA EDISON COMPANY 2 SUNG, HYESUK 2 T L ASHFORD ASSOC 2 TALLEY INC 2 TERMINE, MICHAEL 2 THE GAS COMPANY 2 THE GAS COMPANY 2 THENWAN GROUP COMPANY PAYMENT COMPANY COMPANY PAYMENT COMPANY PAYMENT COMPANY PAYMENT COMPANY PAYMENT COMPANY PAYMENT COMPANY COMPANY PAYMENT COMPANY SUPPLIES NAME COMPANY SUPPLIES NAM | 17.78 798.14 671.98 38,664.04 12.06 295.00 32.61 30.93 10,040.00 9,973.68 40.63 462.50 Register For 01-AUG-12 To Account: Check Payment Curr Display Supplier Add. Site Payment Amount 577.06 360.00 55.21 41.71 | 31-AUG-12 Report Date: 1 ing AP and PR Page: ency: USD (US Dollar) ress: No Cleared Date Cleared Amount | Negotiable Toportiable Negotiable Negotiable Negotiable Negotiable Negotiable Negotiable Negotiable |
| 332498 332499 332500 332501 332502 332503 332504 332505 332506 332507 332508 332509 IRWD Ledger BANK: Bank of A Bank Accou Payment Payment Number Payment Docume 332510 332511 332512 332513 | 16-AUG-1 | 2 SHEN, NAIFENG 2 SHORAKA, BOBAK 2 SHORAKA, BOBAK 2 SOUTH COAST AIR QUALITY MANAGEMENT DISTRICT 2 SOUTH COAST ANSWERING SERVICE 2 SOUTHERN CALIFORNIA EDISON COMPANY 2 TL ASHFORD ASSOC 2 TALLEY INC 2 TERMINE, MICHAEL 2 THE FURMAN GROUP 2 THE GAS COMPANY 2 THE NEW HOME COMPANY PAYMENT 1 THE NEW HOME COMPANY SENDEL SHORE SHORE TRENCH SHORING COMPANY PAYMENT SUPPLIER NAME | 17.78 798.14 671.98 38,664.04 12.06 295.00 32.61 30.93 10,040.00 9,973.68 40.63 462.50 Register For 01-AUG-12 To Account: Check. Payment Curr. Display Supplier Add. Site Payment Amount 577.06 360.00 55.21 41.71 | 31-AUG-12 Report Date: 1 ing AP and PR Page: ency: USD (US Dollar) ress: No Cleared Date Cleared Amount | Negotiable |
| 332498 332499 332500 332501 332502 332503 332504 332505 332506 332507 332508 332509 IRWD Ledger BANK: Bank of A Bank Accou Payment Payment Number Payment Docume 332510 332511 332512 332513 332514 332515 | 16-AUG-1 | 2 SHEN, NAIFENG 2 SHORAKA, BOBAK 2 SHORAKA, BOBAK 2 SOUTH COAST AIR QUALITY MANAGEMENT DISTRICT 2 SOUTH COAST ANSWERING SERVICE 2 SOUTHERN CALIFORNIA EDISON COMPANY 2 SUNG, HYESUK 2 T L ASHFORD ASSOC 2 TALLEY INC 2 TERMINE, MICHAEL 2 THE FURMAN GROUP 2 THE GAS COMPANY 2 THE NEW HOME COMPANY Payment nch: Los Angeles Dollar) Supplier Name | 17.78 798.14 671.98 38,664.04 12.06 295.00 32.61 30.93 10,040.00 9,973.68 40.63 462.50 Register For 01-AUG-12 To Account: Check Payment Curr Display Supplier Add. Site Payment Amount 577.06 360.00 55.21 41.71 1,117.41 | 31-AUG-12 Report Date: 1 ing AP and PR Page: ency: USD (US Dollar) ress: No Cleared Date Cleared Amount | Negotiable |
| 332498 332499 332500 332501 332502 332503 332504 332505 332506 332507 332508 332509 IRWD Ledger BANK: Bank of A Bank Accou Payment Payment Number Payment Docume 332510 332511 332512 332513 332514 332515 332516 | 16-AUG-1 | 2 SHEN, NAIFENG 2 SHORAKA, BOBAK 2 SHORAKA, BOBAK 2 SOUTH COAST AIR QUALITY MANAGEMENT DISTRICT 2 SOUTH COAST ANSWERING SERVICE 2 SOUTHERN CALIFORNIA EDISON COMPANY 2 SUNG, HYESUK 2 T L ASHFORD ASSOC 2 TALLEY INC 2 TERMINE, MICHAEL 2 THE FURMAN GROUP 2 THE GAS COMPANY 2 THE NEW HOME COMPANY PAYMENT COMPANY PAYMENT COMPANY PAYMENT COMPANY SUPPLIE NAME 2 TRIPAC MARKETING INC 2 TROPICAL PLAZA NURSERY INC 2 TRUCPARCO 2 TUSTIN COVENTRY SENIORS LP 2 ULTRA SCIENTIFIC 2 USA BLUEBOOK 2 VA CONSULTING, INC | 17.78 798.14 671.98 38,664.04 12.06 295.00 32.61 30.93 10,040.00 9,973.68 40.63 462.50 Register For 01-AUG-12 To Account: Check Payment Curr Display Supplier Add. Site Payment Amount 577.06 360.00 55.21 41.71 1,117.41 1,395.38 1,323.00 | 31-AUG-12 Report Date: 1 ing AP and PR Page: ency: USD (US Dollar) ress: No Cleared Date Cleared Amount | Negotiable |
| 332498 332499 332500 332501 332502 332503 332504 332505 332506 332507 332508 332509 IRWD Ledger BANK: Bank of A Bank Accou Payment Payment Number Payment Docume 332510 332511 332512 332513 332514 332515 332516 332517 | 16-AUG-1 | 2 SHEN, NAIFENG 2 SHORAKA, BOBAK 2 SHORAKA, BOBAK 2 SOUTH COAST AIR QUALITY MANAGEMENT DISTRICT 2 SOUTH COAST ANSWERING SERVICE 2 SOUTHERN CALIFORNIA EDISON COMPANY 2 TI ASHFORD ASSOC 2 TALLEY INC 2 TERMINE, MICHAEL 2 THE FURMAN GROUP 2 THE GAS COMPANY 2 THE NEW HOME COMPANY 2 TRENCH SHORING COMPANY Payment nch: Los Angeles Dollar) Supplier Name | 17.78 798.14 671.98 38,664.04 12.06 295.00 32.61 30.93 10,040.00 9,973.68 40.63 462.50 Register For 01-AUG-12 To Account: Check. Payment Curr. Display Supplier Add. Site Payment Amount 577.06 360.00 55.21 41.71 1,117.41 1,395.38 1,323.00 37.52 | 31-AUG-12 Report Date: 1 ing AP and PR Page: ency: USD (US Dollar) ress: No Cleared Date Cleared Amount | Negotiable T-SEP-2012 14:47 19 Status Negotiable |
| 332498 332499 332500 332501 332502 332503 332504 332505 332506 332507 332508 332509 IRWD Ledger BANK: Bank of A Bank Accou Payment Payment Number Payment Docume 332510 332511 332512 332513 332514 332515 332516 | 16-AUG-1 | 2 SHEN, NAIFENG 2 SHORAKA, BOBAK 2 SHORAKA, BOBAK 2 SOUTH COAST AIR QUALITY MANAGEMENT DISTRICT 2 SOUTH COAST ANSWERING SERVICE 2 SOUTHERN CALIFORNIA EDISON COMPANY 2 SUNG, HYESUK 2 T L ASHFORD ASSOC 2 TALLEY INC 2 TERMINE, MICHAEL 2 THE FURMAN GROUP 2 THE GAS COMPANY 2 THE NEW HOME COMPANY PAYMENT COMPANY PAYMENT COMPANY PAYMENT COMPANY SUPPLIE NAME 2 TRIPAC MARKETING INC 2 TROPICAL PLAZA NURSERY INC 2 TRUCPARCO 2 TUSTIN COVENTRY SENIORS LP 2 ULTRA SCIENTIFIC 2 USA BLUEBOOK 2 VA CONSULTING, INC | 17.78 798.14 671.98 38,664.04 12.06 295.00 32.61 30.93 10,040.00 9,973.68 40.63 462.50 Register For 01-AUG-12 To Account: Check. Payment Curr. Display Supplier Add. Site Payment Amount 577.06 360.00 55.21 41.71 1,117.41 1,395.38 1,323.00 37.52 | 31-AUG-12 Report Date: 1 ing AP and PR Page: ency: USD (US Dollar) ress: No Cleared Date Cleared Amount | Negotiable |
| 332498 332499 332500 332501 332502 332503 332504 332505 332506 332507 332508 332509 IRWD Ledger BANK: Bank of A Bank Accou Payment Payment Number Payment Docume 332510 332511 332512 332513 332514 332515 332516 332517 | 16-AUG-1 | 2 SHEN, NAIFENG 2 SHORAKA, BOBAK 2 SHORAKA, BOBAK 2 SOUTH COAST AIR QUALITY MANAGEMENT DISTRICT 2 SOUTH COAST ANSWERING SERVICE 2 SOUTHERN CALIFORNIA EDISON COMPANY 2 TALEY INC 2 TERMINE, MICHAEL 2 THE FURMAN GROUP 2 THE GAS COMPANY 2 THE NEW HOME COMPANY PAYMENT COMPANY PAYMENT COMPANY SUPPLIED NAME COMPANY PAYMENT | 17.78 798.14 671.98 38,664.04 12.06 295.00 32.61 30.93 10,040.00 9,973.68 40.63 462.50 Register For 01-AUG-12 To Account: Check. Payment Curr. Display Supplier Add. Site Payment Amount 577.06 360.00 55.21 41.71 1,117.41 1,395.38 1,323.00 37.52 | 31-AUG-12 Report Date: 1 ing AP and PR Page: ency: USD (US Dollar) ress: No Cleared Date Cleared Amount | Negotiable |
| 332498 332499 332500 332501 332502 332503 332504 332505 332506 332507 332508 332509 IRWD Ledger BANK: Bank of A Bank Accou Payment Payment Number Payment Docume 332510 332511 332512 332513 332514 332516 332517 332518 | 16-AUG-1 | 2 SHEN, NAIFENG 2 SHORAKA, BOBAK 2 SHORAKA, BOBAK 2 SOUTH COAST AIR QUALITY MANAGEMENT DISTRICT 2 SOUTH COAST ANSWERING SERVICE 2 SOUTHERN CALIFORNIA EDISON COMPANY 2 SUNG, HYESUK 2 T L ASHFORD ASSOC 2 TALLEY INC 2 TERMINE, MICHAEL 2 THE GAS COMPANY 2 THE GAS COMPANY 2 THE NEW HOME COMPANY PAYMENT COMPANY PAYMENT COMPANY PAYMENT COMPANY PAYMENT COMPANY PAYMENT COMPANY PAYMENT COMPANY SUPPLIE NAME 2 TRIPAC MARKETING INC 2 TROPICAL PLAZA NURSERY INC 2 TRUCPARCO 2 TUSTIN COVENTRY SENIORS LP 2 ULTRA SCIENTIFIC 2 USA BLUEBOOK 2 VA CONSULTING, INC 2 VELASQUEZ, DAVID 2 VERIZON CALIFORNIA INC | 17.78 798.14 671.98 38,664.04 12.06 295.00 32.61 30.93 10,040.00 9,973.68 40.63 462.50 Register For 01-AUG-12 To Account: Check Payment Curr Display Supplier Add. Site Payment Amount 577.06 360.00 55.21 41.71 1,117.41 1,395.38 1,323.00 37.52 39.41 | 31-AUG-12 Report Date: 1 ing AP and PR Page: ency: USD (US Dollar) ress: No Cleared Date Cleared Amount | Negotiable |

| 332520 | | | SERVICES LLC VONG, DAVID | | 32.95 | | | Negotiable |
|------------------|---------------------------|------------------------|----------------------------------------------|--------------|-----------------------------------|---------------|-----------------|--------------------------|
| 332521 | | | VWR INTERNATIONAL, | | 227.63 | | | Negotiable |
| 332522 | | 16-AUG-12 | ENTERPRISES, INC | | 993.57 | | | Negotiable |
| 332523 | | 16-AUG-12 | WEST COAST SAND & GRAVEL INC. | | 4,276.82 | | | Negotiable |
| 332524 | | 16-AUG-12 | EXTERMINATOR | | 7,098.00 | | | Negotiable |
| 332525 | | 16-AUG-12 | COMPANY WESTERN WATER WORKS SUPPLY | | 2,940.50 | | | Negotiable |
| 332526 | | 16-AUG-12 | COMPANY XYLEM DEWATERING SOLUTIONS INC | | 2,366.19 | | | Negotiable |
| 332527 | | 16-AUG-12 | YUI HSIEH | | 330.00 | | | Negotiable |
| 332528 | | | Casey King | | 235.00 | | | Negotiable |
| 332529 | | | Charles Boone | | 212.00 | | | Negotiable |
| 332530 332531 | | | Craig Cascelli Eric Akiyoshi | | 212.00 848.86 | | | Negotiable Negotiable |
| 332532 | | | Han-Tsuei Shih | | 485.21 | | | Negotiable |
| 332533 | | | Henry Solis | | 85.00 | | | Negotiable |
| 332534 | | | James Hamer | | 132.00 | | | Negotiable |
| 332535 | | | Jared Pennington | | 207.00 | | | Negotiable |
| 332536 | | | Leslie Bonkowski | | 115.84 | | | Negotiable |
| 332537 | | | Mary Matheis | | 66.60 | | | Negotiable |
| 332538 332539 | | 16-AUG-12 | Peer Swan Raghavender Joshi | | 618.43 177.75 | | | Negotiable Negotiable |
| 332540 | | 16-AUG-12 | Steven LaMar | | 63.27 | | | Negotiable |
| 332541 | | 16-AUG-12 | Steven Tolerico | | 140.06 | | | Negotiable |
| 332542 | | 16-AUG-12 | Terrance Schreiner | | 220.00 | | | Negotiable |
| IRWD Ledger | | | Payment | Register For | 01-AUG-12 To | 31-AUG-12 | Report Date: 17 | -SEP-2012 14:47 |
| BANK: Bank of A | America N.A. | Branc | ch : Los Angeles | | Account: Checki | ing AP and PF | Page: | 20 |
| Dann Incoo | nt Currency: Type: All | USD (US D | Oollar) | | Payment Curre ay Supplier Addı | | US Dollar) | |
| 1 | -12 | | | | -/ | | | |
| | | | | | | Cleared | | |
| | | | Supplier Name | | | | Cleared Amount | Status |
| Payment Docume | ent : IRWD CH | ECK | | | | | | |
| 332543 | | 16-AUG-12 | Thomas Bonkowski | | 27.61 | | | Negotiable |
| 332544 | | | IRWD-PETTY CASH CUSTODIAN | IRVINE | 1,243.80 | | | Negotiable |
| 332545 | | 23-AUG-12 | Kirsten McLaughlin | 1 | 174.30 | | | Negotiable |
| 332546 | | | Reynaldo Valencia | | 66.00 | | | Negotiable |
| 332547 | | | David Paulson | | 105.00 | | | Negotiable |
| 332548 332549 | | | Matthew Wiese Michael Hoolihan | | 130.00 115.00 | | | Negotiable Negotiable |
| 332550 | | | Todd Colvin | | 100.00 | | | Negotiable |
| 332551 | | 23-AUG-12 | A & Y ASPHALT CONTRACTORS INC | | 9,777.00 | | | Negotiable |
| 332552 | | | AAF INTERNATIONAL | | 1,084.48 | | | Negotiable |
| 332553 332554 | | | AINSLLEY, PARK AIRGAS-WEST, INC. | | 57.08 368.12 | | | Negotiable Negotiable |
| 332555 | | | AL HAKEEM, | | 61.77 | | | Negotiable |
| 00200 | | -0 1100 2- | MAZIMAZIN | | | | | , |
| 332556 | | 23-AUG-12 | ALCAREZ, IVY | | 24.99 | | | Negotiable |
| 332557 | | 23-AUG-12 | ALOTAIBI, ABDULRAHMA | | 27.47 | | | Negotiable |
| 332558 | | 23-AUG-12 | ALTISOURCE SOLUTIONS | | 39.60 | | | Negotiable |
| 332559 | | 23-AUG-12 | ALTISOURCE SOLUTIONS INC | | 36.30 | | | Negotiable |
| 332560 | | 23-AUG-12 | AMERICAN LANDSCAPE | 2 | 318.26 | | | Negotiable |
| 332561 | | 23-AUG-12 | ANAYA, STEVEN | | 72.41 | | | Negotiable |
| 332562 | | | ANIXTER INC | | 8,645.86 | | | Negotiable |
| 332563 | | | ARNOLD, PHILIP | | 21.45 | | | Negotiable |
| 332564 | | 23-AUG-12 | | | 47.67 | | | Negotiable |
| 332565 | | 23-AUG-12 | | | 4,013.70 | | | Negotiable |
| 332566 332567 | | 23-AUG-12 23-AUG-12 | AT&T BARNARD, KIRK | | 8,955.30 29.16 | | | Negotiable Negotiable |
| 332568 | | | BARNES, CHRIS | | 29.16 | | | Negotiable Negotiable |
| 332569 | | 23-AUG-12 | | | 200.00 | | | Negotiable |
| 332570 | | 23-AUG-12 | BENNETT, RUSSELL | | 40.16 | | • | Negotiable |
| 332571 | | 23-AUG-12 | | | 20.51 | | | Negotiable |
| 332572 | | 23-AUG-12 | | | 77.45 | | | Negotiable |
| 332573 | | | BILL'S SWEEPING SERVICE INC | | 460.00 | | | Negotiable |
| 332574 | | | BOSCO, RICCARDO | | 42.48 | | | Negotiable |
| 332575 | | 23-AUG-12 | | | 225.02 | | | Negotiable |
| 332576 | | | BREEDON, LAUREN | | 80.40 | | | Negotiable |
| 332577 | | | BRITHINEE ELECTRIC | • | 1,788.27 | | | Negotiable |
| 332578 332579 | | | BRUCE NEWELL BUCHHOLZ, MARK | | 1,316.00 28.86 | | | Negotiable Negotiable |
| IRWD Ledger | | 20 MOG-12 | | Register For | 01-AUG-12 To | 31-AUG-12 | Report Date: 1 | 7-SEP-2012 14:47 |
| BANK: Bank of A | America N.A. | Branc | ch : Los Angeles | , | Account: Check: | | | 21 |
| Bank Accou | int Currency: | | | | Payment Curre | ency: USD (| | |
| | Type: All | | | Displ | ay Supplier Add | | | |
| rayment | | | | | | | | |

| | | | | Site Payment Amount | | Cleared Amount | Status |
|--------------------------------------------------------------------------------------------------------------------------------------------------------------------------------------------------------------------------------------------------------------------------|----------------------------------------------------|------------------------------------------------------------------------------------------------------------------------------------------------------------------------------------------------------------------------------------------------------------------------------------------------------------------------------------------------------------------|-------------------------------------------------------------------------------------------------------------------------------------------------------------------------------------------------------------------------------------------------------------------------------------------------------------------------------------------------------------------------------------------------------------------------------------------------------------------------------|---------------------------------------------------------------------------------------------------------------------------------------------------------------------------------------------------------------------------------------------------------------------------------|---------------------------------------------------|-------------------------------------------------|-----------------------------------------------------------------------------------------------------------------------------------------------------------------------------------------------------------------------------------------------------------------------------------------------------------------------------------------------------------------------------------------------------------------------------------------------|
| | ent : IRWD CH | | | | | | |
| 332580 | | 23-AUG-12 | BUEGEL, ROBERT J | 15.62 | | | Negotiable |
| 332581 | | | BUI, DANIEL | | | | Negotiable |
| 332582 | | | BURRELL, RAVEN | | | | Negotiable |
| 332583 | | 23-AUG-12 | CABELA'S MARKETING AND BRAND MANAGEMENT, INC. | 98.87 | | | Negotiable |
| 332584 | | | CAL MAX PROPERTIES | | | | Negotiable |
| 332585 | | | CAL-WEST LANDSCAPE | | | | Negotiable |
| 332586 | | | CAMERON WELDING SUPPLY | 384.12 | | | Negotiable |
| 332587 332588 | | | CHANG, SUCHEN CHEN, TERESA | 26.56 26.56 | | | Negotiable |
| 332589 | | | CHEN, YUAN-SAN | 40.22 | | | Negotiable Negotiable |
| 332590 | | | CHENG, CHARLES | 61.72 | | | Negotiable |
| 332591 | | | CHOI, ELIZA | 49.11 | | | Negotiable |
| 332592 | | 23-AUG-12 | CHOI, MAYOUNG | | | | Negotiable |
| 332593 | | 23-AUG-12 | CITY OF IRVINE | 789.60 | | | Negotiable |
| 332594 | | | CITY OF LAKE FOREST | 13.30 789.60 38,918.00 | | | Negotiable |
| 332595 | | | CLEARINGHOUSE | 528.45 | | | Negotiable |
| 332596 | | | COASTAL TRAFFIC SYSTEMS, INC | 510.00 | | | Negotiable |
| 332597 332598 | | | COMMERCE ENERGY INC COMMERCIAL | 379.76 10,733.99 | | | Negotiable |
| ,32350 | | 23-AUG-12 | CLEANING SYSTEMS | | | | Negotiable |
| 332599 | | 23-AUG-12 | | 10,182.85 | | | Negotiable |
| 332600 | | 23-AUG-12 | CONEYBEARE INC CONTRERAS, ERICA M CONTRERAS, IMELDA COOPER, LETICIA CORELOGIC INC CORNELL, JAMES CUMMINS CAL | 18,18 | | | Negotiable |
| 332601 | | 23-AUG-12 | CONTRERAS, IMELDA | 38.74 | | | Negotiable |
| 332602 | | 23-AUG-12 | COOPER, LETICIA | 15.66 | | | Negotiable |
| 332603 | | 23-AUG-12 | CORELOGIC INC | 345.50 | | | Negotiable |
| 332604 | | 23-AUG-12 | CORNELL, JAMES | 86.17 | | | Negotiable |
| 332605 332606 | | | PACIFIC LLC CUNG, THAO | 5,590.47 31.85 | | | Negotiable |
| 332607 | | | DATA CLEAN CORPORATION | 513.25 | | | Negotiable Negotiable |
| 332608 | | 23-AUG-12 | David Haydon | 1,389.18 | | | Negotiable |
| 332609 | | 23-AUG-12 | DAVIDSON, WILLY | 43.00 | | | Negotiable |
| 332610 | | 00 7777 10 | DE FLORIO, | 28.69 | | | Manual dala La |
| | | | JONATHAN | | | | Negotiable |
| 332611 | | 23-AUG-12 | JONATHAN DEVIN INVESTMENTS, | 25.65 | | | Negotiable |
| 332611 332612 | | 23-AUG-12 23-AUG-12 | JONATHAN DEVIN INVESTMENTS, LLC DEWITT, DAVID | 25.65 41.43 | | Durant Data 17 | Negotiable Negotiable Negotiable |
| 332611 332612 | Amorica N.A | 23-AUG-12 23-AUG-12 | JONATHAN DEVIN INVESTMENTS, LLC DEWITT, DAVID | 25.65 41.43 | | Report Date: 17 | Negotiable Negotiable Negotiable SEP-2012 14: |
| 332611 332612 | America N.A. | 23-AUG-12 23-AUG-12 | JONATHAN DEVIN INVESTMENTS, LLC DEWITT, DAVID | 25.65 41.43 | | Report Date: 17- PR Fage: 2 | Negotiable Negotiable Negotiable |
| 332611 332612 332613 IRWD Ledger BANK: Bank of Bank Acco | America N.A. unt Currency: : Type: All | 23-AUG-12 23-AUG-12 | JONATHAN DEVIN INVESTMENTS, LLC DEWITT, DAVID | 25.65 41.43 89.99 Register For 01-AUG-12 To Account: Check | 31-AUG-12 ing AP and ency: USD | Report Date: 17- PR Fage: 2 (US Dollar) | Negotiable Negotiable Negotiable SEP-2012 14:4 |
| 332612 332612 332613 RWD Ledger BANK: Bank of Bank Accc Payment | America N.A. ount Currency: Type: All | 23-AUG-12 23-AUG-12 23-AUG-12 USD (US) | JONATHAN DEVIN INVESTMENTS, LLC DEWITT, DAVID DIRECTV INC Payment: ch : Los Angeles Dollar) | 25.65 41.43 89.99 Register For O1-AUG-12 To Account: Check Payment Curr Display Supplier Add | 31-AUG-12 ing AP and ency: USD tress: No | | Negotiable Negotiable Negotiable SEP-2012 14: |
| 332611 332612 332613 RWD Ledger BANK: Bank of Bank Accc Payment | America N.A. ount Currency: Type: All | 23-AUG-12 23-AUG-12 23-AUG-12 Branc USD (US) | JONATHAN DEVIN INVESTMENTS, LLC DEWITT, DAVID DIRECTV INC Payment: ch : Los Angeles Dollar) Supplier Name | 25.65 41.43 89.99 Register For 01-AUG-12 To Account: Check Payment Curr | 31-AUG-12 ing AP and ency: USD lress: No | | Negotiable Negotiable Negotiable SEP-2012 14: |
| 332611 332613 RWD Ledger BANK: Bank of Bank Acco | America N.A. ount Currency: Type: All | 23-AUG-12 23-AUG-12 23-AUG-12 Branc USD (US) | JONATHAN DEVIN INVESTMENTS, LLC DEWITT, DAVID DIRECTV INC Payment: ch : Los Angeles Dollar) Supplier Name | 25.65 41.43 89.99 Register For 01-AUG-12 To Account: Check Payment Curr Display Supplier Add | 31-AUG-12 ing AP and ency: USD lress: No | | Negotiable Negotiable Negotiable SEP-2012 14: |
| 332611 332612 332613 RWD Ledger BANK: Bank of Bank Accc Payment ayment Number | America N.A. punt Currency: Type: All Sequence Num | 23-AUG-12 23-AUG-12 23-AUG-12 Brand USD (US) | JONATHAN DEVIN INVESTMENTS, LLC DEWITT, DAVID DIRECTV INC Payment: ch : Los Angeles Dollar) Supplier Name | 25.65 41.43 89.99 Register For 01-AUG-12 To Account: Check Payment Curr Display Supplier Add | 31-AUG-12 ing AP and ency: USD lress: No | | Negotiable Negotiable Negotiable SEP-2012 14: 2 Statu |
| 332611 332612 332613 RWD Ledger BANK: Bank of Bank Accc Payment ayment Number Payment Docum 332614 | America N.A. punt Currency: Type: All Sequence Num | 23-AUG-12 23-AUG-12 23-AUG-12 Brand USD (US) | JONATHAN DEVIN INVESTMENTS, LLC DEWITT, DAVID DIRECTV INC Payment : ch : Los Angeles Dollar) Supplier Name DME INC DOE, JEREMY | 25.65 41.43 89.99 Register For 01-AUG-12 To Account: Check Payment Curr Display Supplier Add | 31-AUG-12 ing AP and ency: USD lress: No | | Negotiable Negotiable SEP-2012 14: 2 Statu Negotiable Negotiable |
| 332612 332613 RWD Ledger BANK: Bank of Bank Accc Payment ayment Number | America N.A. punt Currency: Type: All Sequence Num | 23-AUG-12 23-AUG-12 23-AUG-12 Brand USD (US) Date ECK 23-AUG-12 23-AUG-12 23-AUG-12 | JONATHAN DEVIN INVESTMENTS, LLC DEWITT, DAVID DIRECTV INC Payment: Ch : Los Angeles Dollar) Supplier Name DME INC DOE, JEREMY DOOLEY, BRIAN | 25.65 41.43 89.99 Register For 01-AUG-12 To Account: Check Payment Curr Display Supplier Add Site Payment Amount | 31-AUG-12 ing AP and ency: USD lress: No | | Negotiable Negotiable SEP-2012 14: 2 Statu Negotiable Negotiable Negotiable |
| 332611 332612 332613 RMD Ledger BANK: Bank Acc Payment ayment Number Payment Docum 332614 332616 332617 | America N.A. punt Currency: Type: All Sequence Num | 23-AUG-12 23-AUG-12 23-AUG-12 Brand USD (US) Date ECK 23-AUG-12 23-AUG-12 23-AUG-12 | JONATHAN DEVIN INVESTMENTS, LLC DEWITT, DAVID DIRECTV INC Payment: ch : Los Angeles Dollar) Supplier Name DME INC DOE, JEREMY DOOLEY, BRIAN EARTH TEK ENGINEERING CORP | 25.65 41.43 89.99 Register For 01-AUG-12 To Account: Check Payment Curr Display Supplier Add Site Payment Amount 39.13 21.49 177.12 364.14 | 31-AUG-12 ing AP and ency: USD lress: No | | Negotiable Negotiable SEP-2012 14: 2 Statu Negotiable Negotiable Negotiable Negotiable Negotiable |
| 332611 332612 332613 RMD Ledger BANK: Bank of Bank Accc Payment ayment Number | America N.A. punt Currency: Type: All Sequence Num | 23-AUG-12 23-AUG-12 23-AUG-12 Brandus (US) Date | JONATHAN DEVIN INVESTMENTS, LLC DEWITT, DAVID DIRECTV INC Payment: Ch : Los Angeles Dollar) Supplier Name DME INC DOE, JEREMY DOOLEY, BRIAN EARTH TEK ENGINEERING CORP | 25.65 41.43 89.99 Register For 01-AUG-12 To Account: Check Payment Curr Display Supplier Add Site Payment Amount 39.13 21.49 177.12 364.14 8,347.71 | 31-AUG-12 ing AP and ency: USD lress: No | | Negotiable Negotiable Negotiable SEP-2012 14: 2 Statu Negotiable Negotiable Negotiable Negotiable Negotiable |
| 332611 332612 332613 RWD Ledger BANK: Bank of Bank Accc Payment ayment Number | America N.A. punt Currency: Type: All Sequence Num | 23-AUG-12 23-AUG-12 23-AUG-12 Brand USD (US) Date | JONATHAN DEVIN INVESTMENTS, LLC DEWITT, DAVID DIRECTV INC Payment: Ch: Los Angeles Dollar) Supplier Name DME INC DOE, JEREMY DOOLEY, BRIAN EARTH TEK ENGINEERING CORP EMA INC EMEDCO | 25.65 41.43 89.99 Register For 01-AUG-12 To Account: Check Payment Curr Display Supplier Add Site Payment Amount 39.13 21.49 177.12 364.14 8,347.71 118.93 | 31-AUG-12 ing AP and ency: USD lress: No | | Negotiable Negotiable SEP-2012 14: 2 Statu Negotiable Negotiable Negotiable Negotiable Negotiable |
| 332611 332612 332613 RMD Ledger BANK: Bank of Bank Accc Payment ayment Number | America N.A. punt Currency: Type: All Sequence Num | 23-AUG-12 23-AUG-12 23-AUG-12 Brand USD (US) Date | JONATHAN DEVIN INVESTMENTS, LLC DEWITT, DAVID DIRECTV INC Payment: Ch : Los Angeles Dollar) Supplier Name DME INC DOE, JEREMY DOOLEY, BRIAN EARTH TEK ENGINEERING CORP EMA INC EMEDCO ENVIRONMENTAL EXPRESS INC | 25.65 41.43 89.99 Register For 01-AUG-12 To Account: Check Payment Curr Display Supplier Add Site Payment Amount 39.13 21.49 177.12 364.14 8,347.71 118.93 3,454.78 | 31-AUG-12 ing AP and ency: USD lress: No | | Negotiable Negotiable Negotiable SEP-2012 14: 2 Statu Negotiable Negotiable Negotiable Negotiable Negotiable Negotiable Negotiable Negotiable Negotiable |
| 332611 332612 332613 RWD Ledger BANK: Bank of Bank Acc Payment ayment Number | America N.A. punt Currency: Type: All Sequence Num | 23-AUG-12 23-AUG-12 Brand USD (US) Date | JONATHAN DEVIN INVESTMENTS, LLC DEWITT, DAVID DIRECTV INC Payment: ch : Los Angeles Dollar) Supplier Name DME INC DOE, JEREMY DOOLEY, BRIAN EARTH TEK ENGINEERING CORP EMA INC EMEDCO ENVIROMMENTAL EXPRESS INC ERS INDUSTRIAL SERVICES INC | 25.65 41.43 89.99 Register For 01-AUG-12 To Account: Check Payment Curr Display Supplier Add Site Payment Amount 39.13 21.49 177.12 364.14 8,347.71 118.93 3,454.78 26,380.00 | 31-AUG-12 ing AP and ency: USD lress: No | | Negotiable Negotiable SEP-2012 14: 2 Statu Negotiable |
| 332611 332612 332613 RWD Ledger BANK: Bank of Bank Accc Payment ayment Number | America N.A. punt Currency: Type: All Sequence Num | 23-AUG-12 23-AUG-12 23-AUG-12 Brand USD (US) Date | JONATHAN DEVIN INVESTMENTS, LLC DEWITT, DAVID DIRECTV INC Payment: Ch: Los Angeles Dollar) Supplier Name DME INC DDE, JEREMY DOOLEY, BRIAN EARTH TEK ENGINEERING CORP EMA INC EMEDCO ENVIRONMENTAL EXPRESS INC ERS INCUSTRIAL | 25.65 41.43 89.99 Register For 01-AUG-12 To Account: Check Payment Curr Display Supplier Add Site Payment Amount 39.13 21.49 177.12 364.14 8,347.71 118.93 3,454.78 | 31-AUG-12 ing AP and ency: USD lress: No | | Negotiable Negotiable Negotiable SEP-2012 14: 2 Statu Negotiable Negotiable Negotiable Negotiable Negotiable Negotiable Negotiable Negotiable Negotiable |
| 332611 332612 332613 RWD Ledger BANK: Bank of Bank Accc Payment ayment Number | America N.A. punt Currency: Type: All Sequence Num | 23-AUG-12 23-AUG-12 Brand USD (US) Date ———————————————————————————————————— | JONATHAN DEVIN INVESTMENTS, LLC DEWITT, DAVID DIRECTV INC Payment: Ch: Los Angeles Dollar) Supplier Name DME INC DOE, JEREMY DOOLEY, BRIAN EARTH TEK ENGINEERING CORP EMA INC EMEDCO ENVIRONMENTAL EXPRESS INC ERS INDUSTRIAL SERVICES INC ESKURI, ALAN FARRELL & | 25.65 41.43 89.99 Register For 01-AUG-12 To Account: Check Payment Curr Display Supplier Add Site Payment Amount | 31-AUG-12 ing AP and ency: USD lress: No | | Negotiable Negotiable Negotiable SEP-2012 14: 2 Statu Negotiable |
| 332611 332612 332613 RWD Ledger BANK: Bank of Bank Accc Payment ayment Number | America N.A. punt Currency: Type: All Sequence Num | 23-AUG-12 23-AUG-12 23-AUG-12 USD (US) Date | JONATHAN DEVIN INVESTMENTS, LLC DEWITT, DAVID DIRECTY INC Payment: Ch: Los Angeles Dollar) Supplier Name DME INC DOE, JEREMY DOOLEY, BRIAN EARTH TEK ENGINEERING CORP EMA INC EMEDCO ENVIRONMENTAL EXPRESS INC ERS INDUSTRIAL SERVICES INC ESKURI, ALAN FARRELL & ASSOCIATES FARRIS, AMBER D FRSAI, RYAN | 25.65 41.43 89.99 Register For 01-AUG-12 To Account: Check Payment Curr Display Supplier Add Site Payment Amount 39.13 21.49 177.12 364.14 8,347.71 118.93 3,454.78 26,380.00 31.73 162.96 21.45 52.47 | 31-AUG-12 ing AP and ency: USD lress: No | | Negotiable Negotiable SEP-2012 14: 2 Statu Negotiable |
| 332611 332612 332613 RWD Ledger BANK: Bank of Bank Accc Payment ayment Number | America N.A. punt Currency: Type: All Sequence Num | 23-AUG-12 23-AUG-12 23-AUG-12 Brand USD (US) Date | JONATHAN DEVIN INVESTMENTS, LLC DEWITT, DAVID DIRECTV INC Payment: ch : Los Angeles Dollar) Supplier Name DME INC DOE, JEREMY DOOLEY, BRIAN EARTH TEK ENGINEERING CORP EMA INC EMEDCO ENVIRONMENTAL EXPRESS INC ERS INDUSTRIAL SERVICES INC ESKURI, ALAN FARRELL & ASSOCIATES FARRIS, AMBER D FARSAI, RYAN FEDEX | 25.65 41.43 89.99 Register For 01-AUG-12 To Account: Check Payment Curr Display Supplier Add Site Payment Amount 39.13 21.49 177.12 364.14 8,347.71 118.93 3,454.78 26,380.00 31.73 162.96 21.45 52.47 174.41 | 31-AUG-12 ing AP and ency: USD lress: No | | Negotiable Negotiable SEP-2012 14: 2 Statu Negotiable |
| 332611 332612 332613 RWD Ledger BANK: Bank of Bank Accc Payment ayment Number | America N.A. punt Currency: Type: All Sequence Num | 23-AUG-12 23-AUG-12 23-AUG-12 USD (US) Date | JONATHAN DEVIN INVESTMENTS, LLC DEWITT, DAVID DIRECTV INC Payment: ch: Los Angeles Dollar) Supplier Name DME INC DOE, JEREMY DOOLEY, BRIAN EARTH TEK ENGINEERING CORP EMA INC EMEDCO ENVIRONMENTAL EXPRESS INC ESKURI, ALAN FARRELL & ASSOCIATES FARRIS, AMBER D FARSAI, EYAN FEDEX FERGUSON WATERWORKS | 25.65 41.43 89.99 Register For 01-AUG-12 To Account: Check Payment Curr Display Supplier Add Site Payment Amount | 31-AUG-12 ing AP and ency: USD lress: No | | Negotiable Negotiable SEP-2012 14: 2 Statu Negotiable |
| 332611 332612 332613 RWD Ledger BANK: Bank of Bank Accc Payment ayment Number | America N.A. punt Currency: Type: All Sequence Num | 23-AUG-12 23-AUG-12 23-AUG-12 Brand USD (US) Date ———————————————————————————————————— | JONATHAN DEVIN INVESTMENTS, LLC DEWITT, DAVID DIRECTV INC Payment: ch: Los Angeles Dollar) Supplier Name DME INC DOE, JEREMY DOOLEY, BRIAN EARTH TEK ENGINEERING CORP EMA INC EMEDCO ENVIRONMENTAL EXPRESS INC ERS INDUSTRIAL SERVICES INC ESKURI, ALAN FARRELL & ASSOCIATES FARRIS, AMBER D FARSAI, RYAN FEDEX FERGUSON WATERWORKS FERGUSON, JEFF | 25.65 41.43 89.99 Register For 01-AUG-12 To Account: Check Payment Curr Display Supplier Add Site Payment Amount 39.13 21.49 177.12 364.14 8,347.71 118.93 3,454.78 26,380.00 31.73 162.96 21.45 52.47 174.41 7,584.52 | 31-AUG-12 ing AP and ency: USD lress: No | | Negotiable Negotiable SEP-2012 14: 2 Statu Negotiable |
| 332611 332612 332613 RWD Ledger BANK: Bank of Bank Accc Payment ayment Number | America N.A. punt Currency: Type: All Sequence Num | 23-AUG-12 23-AUG-12 23-AUG-12 Brand USD (US) Date ———————————————————————————————————— | JONATHAN DEVIN INVESTMENTS, LLC DEWITT, DAVID DIRECTV INC Payment: ch: Los Angeles Dollar) Supplier Name DME INC DOE, JEREMY DOOLEY, BRIAN EARTH TEK ENGINEERING CORP EMA INC EMEDCO ENVIRONMENTAL EXPRESS INC ESS INUSTRIAL SERVICES INC ESKURI, ALAN FARRELL & ASSOCIATES FARRIS, AMBER D FARSAI, EYAN FEDEX FERGUSON, JEFF FERGUSON, JEFF FERGUSON, JEFF FERGUSONISHING | 25.65 41.43 89.99 Register For 01-AUG-12 To Account: Check Payment Curr Display Supplier Add Site Payment Amount | 31-AUG-12 ing AP and ency: USD lress: No | | Negotiable Negotiable SEP-2012 14:- 2 Statu Negotiable |
| 332611 332612 332613 RWD Ledger BANK: Bank of Bank Accc Payment ayment Number | America N.A. punt Currency: Type: All Sequence Num | 23-AUG-12 23-AUG-12 Brand USD (US) Date | JONATHAN DEVIN INVESTMENTS, LLC DEWITT, DAVID DIRECTY INC Payment: Ch : Los Angeles Dollar) Supplier Name DME INC DOE, JEREMY DOOLEY, BRIAN EARTH TEK ENGINEERING CORP EMA INC EMEDICO ENVIRONMENTAL EXPRESS INC ERS INDUSTRIAL SERVICES INC ESKURI, ALAN FARRELL & ASSOCIATES FARRIS, AMBER D FARSAI, RYAN FEDEX FERGUSON WATERWORKS FERGUSON, JEFF FERREIRA, JOYCE | 25.65 41.43 89.99 Register For 01-AUG-12 To Account: Check Payment Curr Display Supplier Add Site Payment Amount 39.13 21.49 177.12 364.14 8,347.71 118.93 3,454.78 26,380.00 31.73 162.96 21.45 52.47 174.41 7,584.52 35.99 23.61 | 31-AUG-12 ing AP and ency: USD lress: No | | Negotiable Negotiable Negotiable SEP-2012 14: 2 Statu Negotiable |
| 332611 332612 332613 RWD Ledger BANK: Bank of Bank Accc Payment Payment Number Payment Docum 332614 332615 332616 332617 332618 332620 332622 332622 332623 332622 332624 332625 332627 332628 332627 332628 332629 332630 | America N.A. punt Currency: Type: All Sequence Num | 23-AUG-12 23-AUG-12 23-AUG-12 Brand USD (US) Date | JONATHAN DEVIN INVESTMENTS, LLC DEWITT, DAVID DIRECTV INC Payment: Ch : Los Angeles Dollar) Supplier Name DME INC DOE, JEREMY DOOLEY, BRIAN EARTH TEK ENGINEERING CORP EMA INC EMBIDCO ENVIRONMENTAL EXPRESS INC ERS INDUSTRIAL SERVICES INC ESKURI, ALAN FARRELL & ASSOCIATES FARRIS, AMBER D FARSAI, EVAN FEDEX FERGUSON WATERWORKS FERGUSON, JEFF FERREIRA, JOYCE FIRE EXTINGUISHING SAFETY FIRST CHOICE SERVICES FISERV FISERV FISHER SCIENTIFIC | 25.65 41.43 89.99 Register For 01-AUG-12 To Account: Check Payment Curr Display Supplier Add Site Payment Amount 39.13 21.49 177.12 364.14 8,347.71 118.93 3,454.78 26,380.00 31.73 162.96 21.45 52.47 174.41 7,584.52 35.99 23.61 403.23 | 31-AUG-12 ing AP and ency: USD lress: No | | Negotiable Negotiable SEP-2012 14: 2 Statu Negotiable |
| 332611 332612 332613 RWD Ledger BANK: Bank of Bank Accc Payment Payment Number Payment Docum 332614 332615 332616 332617 332618 332620 332621 332622 332623 332622 332624 332625 332627 332628 332627 332628 332629 332630 332631 | America N.A. punt Currency: Type: All Sequence Num | 23-AUG-12 23-AUG-12 23-AUG-12 Brand USD (US) Date | JONATHAN DEVIN INVESTMENTS, LLC DEWITT, DAVID DIRECTV INC Payment: ch: Los Angeles Dollar) Supplier Name DME INC DOE, JEREMY DOOLEY, BRIAN EARTH TEK ENGINEERING CORP EMA INC EMEDCO ENVIRONMENTAL EXPRESS INC ERS INDUSTRIAL SERVICES INC ESKURI, ALAN FARRELL & ASSOCIATES FARRIS, AMBER D FARSAI, RYAN FEDEX FERGUSON WATERWORKS FERGUSON, JEFF FERREIRA, JOYCE FIRE EXTINGUISHING SAFETY FIRST CHOICE SERVICES FISERV FISHER SCIENTIFIC COMPANY LLC FILET SOLUTIONS | 25.65 41.43 89.99 Register For 01-AUG-12 To Account: Check Payment Curr Display Supplier Add Site Payment Amount 39.13 21.49 177.12 364.14 8,347.71 118.93 3,454.78 26,380.00 31.73 162.96 21.45 52.47 174.41 7,584.52 35.99 23.61 403.23 213.40 | 31-AUG-12 ing AP and ency: USD lress: No | | Negotiable Negotiable SEP-2012 14: 2 Statu Negotiable |
| 332611 332612 332613 GRWD Ledger BANK: Bank of Bank Accc Payment Payment Number Payment Docum 332614 332615 332616 332617 332618 332619 332620 332621 332622 332623 332622 332623 332623 332624 332625 332626 332627 332628 332627 332630 332631 332632 332633 332633 | America N.A. punt Currency: Type: All Sequence Num | 23-AUG-12 23-AUG-12 23-AUG-12 Branc USD (US) Date 23-AUG-12 | JONATHAN DEVIN INVESTMENTS, LLC DEWITT, DAVID DIRECTY INC Payment: Ch: Los Angeles Dollar) Supplier Name DME INC DOE, JEREMY DOOLEY, BRIAN EARTH TEK ENGINEERING CORP EMA INC EMBLOO ENVIROMMENTAL EXPRESS INC ERS INDUSTRIAL SERVICES INC ESKURI, ALAN FARRELL & ASSOCIATES FARRIS, AMBER D FRASAI, EYAN FEDEX FERGUSON WATERWORKS FERGUSON, JEFF FERREIRA, JOYCE FIRE EXTINGUISHING SAFETY FIRST CHOICE SERVICES FISERV FISHER SCIENTIFIC COMPANY LLC FLEET SOLUTIONS LLC | 25.65 41.43 89.99 Register For 01-AUG-12 To Account: Check Payment Curr Display Supplier Add Site Payment Amount 39.13 21.49 177.12 364.14 8,347.71 118.93 3,454.78 26,380.00 31.73 162.96 21.45 52.47 174.41 7,584.52 35.99 23.61 403.23 213.40 13,698.06 16,182.04 3,992.00 | 31-AUG-12 ing AP and ency: USD lress: No | | Negotiable Negotiable Negotiable SEP-2012 14: 2 Statu Negotiable |
| 332611 332612 332613 :RWD Ledger BANK: Bank of Bank Accor Payment Payment Docum 332614 332615 332616 332617 332618 332620 332621 332622 332623 332622 332623 332622 332623 332623 332623 332623 332623 332623 332623 332623 | America N.A. punt Currency: Type: All Sequence Num | 23-AUG-12 23-AUG-12 Bran. USD (US) Date | JONATHAN DEVIN INVESTMENTS, LLC DEWITT, DAVID DIRECTV INC Payment: ch: Los Angeles Dollar) Supplier Name DME INC DOE, JEREMY DOOLEY, BRIAN EARTH TEK ENGINEERING CORP EMA INC EMEDCO ENVIRONMENTAL EXPRESS INC ESKURI, ALAN FARRELL & ASSOCIATES FARRIS, AMBER D FARSAI, RYAN FEDEX FERGUSON, JEFF FERREIRA, JOYCE FIRE EXTINGUISHING SAFETY FIRST CHOICE SERVICES FISERV FISHER SCIENTIFIC COMPANY LLC FLEET SOLUTIONS LLC FOGT, MATTHEW | 25.65 41.43 89.99 Register For 01-AUG-12 To Account: Check Payment Curr Display Supplier Add Site Payment Amount | 31-AUG-12 ing AP and ency: USD lress: No | | Negotiable Negotiable SEP-2012 14: 2 Statu Negotiable |

| | | DADWING THE | | | | | |
|----------------------------------------------------------------------------------------------------|------------------------|----------------------------------------------------------------------------|-----------------|-------------------|--------------|------------------|--------------------------|
| 332638 | 23-AUG-12 | PARTNERS INC FOULADI, SHAHRIAR | | 18.58 | | | Negotiable |
| 332639 | 23-AUG-12 | FRANCHISE TAX | | 150.00 | | | Negotiable |
| 332640 | 23-AUG-12 | BOARD FILL CRUM | | 100.53 | | | Negotiable |
| 332640 | 23-AUG-12 | CONSTRUCTION LLC | | 100.55 | | | Regociable |
| 332641 | 23-AUG-12 | ETING CINDY | | 26.91 | | | Negotiable |
| 332642 | 23-AUG-12 | GARZA INDUSTRIES, | | 1,292.58 | | | Negotiable |
| 332643 | 22-7177-12 | INC GAUSS, RAY | | 29.29 | | | Negotiable |
| 332644 | 23-AUG-12 | GENTERRA | | 1,233.75 | | | Negotiable |
| | | GAUSS, RAY GENTERRA CONSULTANTS INC | | | | | |
| 332645 IRWD Ledger | 23-AUG-12 | GERRO, JOHN | D / | 15.00 | 21 7770 10 | Report Date: 17- | Negotiable |
| IRWD Ledger BANK: Bank of America N A | Branc | rayment. h : Los Angeles | Register for VI | -AUG-12 TO | ng AP and PI | Report Date: 1/- | 3 |
| Bank Account Currency: | USD (US D | Dollar) | F | ayment Curre | ency: USD (| US Dollar) | |
| 332645 IRWD Ledger BANK: Bank of America N.A. Bank Account Currency: Payment Type: All | | | Display S | upplier Addı | ess: No | | |
| | | | | | | | |
| | | | | | Cleared | | |
| Payment Number Sequence Num | Date | Supplier Name | Site Pay | ment Amount | Date | Cleared Amount | Status |
| Payment Document : IRWD CH | | | | | | | |
| raymone bootment i rimb on | | | | | | | |
| 332646 | 23-AUG-12 | GIBBS, DAVID W | | 113.90 | | | Negotiable |
| 332647 | 23-AUG-12 | GIBBS, DAVID W GIDDENS, MARK GLASER, BRIAN GLEASON MARION | | 28.38 | | | Negotiable |
| 332648 | 23-AUG-12 | GLASEK, BRIAN GLEASON, MARION | | 21.93 27.47 | | | Negotiable Negotiable |
| 332649 332650 | 23-AUG-12 | GOLDEN STATE LABOR | | 10.312.50 | | | Negotiable |
| 332030 | 25 1100 12 | COMPLIANCE LLC | | 10,012.00 | | | , |
| 332651 | | GOOGLE INC. | | 1,096.68 | | | Negotiable |
| 332652 | 23-AUG-12 | GOVERNMENT FINANCE | | 430.00 | | | Negotiable |
| | | OFFICERS | | | | | |
| 332653 | 23-AUG-12 | ASSOCIATION GRAINGER | | 876.86 | | | Negotiable |
| 332654 | | GRANDON, AARON | | 190.25 | | | Negotiable |
| 332655 | | GRAYBAR ELECTRIC | | 397.34 | | | Negotiable |
| | | COMPANY | | | | | |
| 332656 | | GREGORY WINNER | | 9,369.17 44.24 | | | Negotiable Negotiable |
| 332657 332658 | 23-AHG-12 | GUNDERSON, DIANA HACH COMPANY | | 183.81 | | | Negotiable |
| 332659 | 23-AUG-12 | HAMBLIN, CRYSTAL | | 126.01 | | | Negotiable |
| 332660 | 23-AUG-12 | HARRINGTON | | 13,107.43 | | | Negotiable |
| | | INDUSTRIAL | | | | | |
| 220661 | 00 7770 10 | PLASTICS LLC | | 3,543.92 | | | Negotiable |
| 332661 332662 | 23-AUG-12 | HATTIS, FRANCES A | | 15.09 | | | Negotiable |
| 332663 | | HATTORI, SHIGEYA | | 29,18 | | | Negotiable |
| 332664 | | HEARTLAND BUSINESS | | 570.58 | | | Negotiable |
| | | CREDIT CORPORATION | | | | | |
| 332665 | 23-AUG-12 | HELMER, JAY HINES, BARBARA HIRSHON, LILLIAN HOLMES, JIM HOME DEPOT USA INC | | 22.36 | | | Negotiable Negotiable |
| 332666 332667 | 23-AUG-12 | HINES, BAKBAKA | | 195.78 22.36 | | | Negotiable |
| 332668 | 23-AUG-12 | HOLMES, JIM | | 25.65 | | | Negotiable |
| 332669 | | | | 1,321.68 | | | Negotiable |
| 332670 | | HUANG, MARGARET | | 33.17 | | | Negotiable |
| 332671 | | HUANG, SHU YU HUFF, AMY | | 159.22 138.93 | | | Negotiable Negotiable |
| 332672 332673 | 23-AUG-12 23-AUG-12 | | | 12,471.23 | | | Negotiable |
| 332674 | | INDUSTRIAL METAL | | 149.39 | | | Negotiable |
| | | SUPPLY CO | | | | | |
| 332675 | 23-AUG-12 | INTERNAL REVENUE | | 1,451.11 | | | Negotiable |
| 332676 | 22-7110-12 | SERVICE IRVINE PIPE & | | 2,587.81 | | | Negotiable |
| 332070 | 23-AUG-12 | SUPPLY INC | | 2,507.01 | | | Negociable |
| 332677 | 23-AUG-12 | JCI JONES | | 7,162.38 | | | Negotiable |
| | | CHEMICALS INC | | | | | |
| 332678 | | JG CONSTRUCTION | | 15.00 | | | Negotiable |
| 332679 332680 | | JOHNSON, ELISE JOHNSTON, AL | | 35.22 27.41 | | | Negotiable Negotiable |
| IRWD Ledger | 25-A0G-12 | | Register For 01 | | 31-AUG-12 | Report Date: 17 | |
| BANK: Bank of America N.A. | Branc | | | | ing AP and P | | 24 |
| Bank Account Currency: | | | I | Payment Curr | ency: USD (| US Dollar) | |
| Payment Type: All | | | Display 8 | Supplier Add | ress: No | | |
| | | | | | | | |
| | | | | | Cleared | | |
| Payment Number Sequence Num | | | | | | Cleared Amount | Status |
| Payment Document : IRWD CH | | | | | | | |
| rayment bocument . INAD ch | BOK | | | | | | |
| 332681 | 23-AUG-12 | JOHNSTONE SUPPLY | | 409.84 | | | Negotiable |
| 332682 | | JUNG, HYE MUN | | 96.79 | | | Negotiable |
| 332683 | | KAY, RICHARD | | 10.28 | | | Negotiable |
| 332684 | 23-AUG-12 | | | 324.75 851 20 | | | Negotiable Negotiable |
| 332685 332686 | 23-AUG-12 23-AUG-12 | KELLY SERVICES INC | | 851.20 212.27 | | | Negotiable Negotiable |
| 332687 | | KIM, EMILY | | 16.84 | | | Negotiable |
| 332688 | | KIM, HEEKYONG | | 26.56 | | | Negotiable |
| 332689 | 23-AUG-12 | KIM, JINSOOK | | 14.60 | | | Negotiable |
| 332690 | 23-AUG-12 | Kirsten McLaughlin | | 1,459.06 | | | Negotiable |
| 332691 | | KITAYAMA, MIKIHIRO | | 126.74 | | | Negotiable |
| 332692 | | KOONTZ, JOHN KOPINGA, NICOLAS | | 27.84 50.65 | | | Negotiable Negotiable |
| 332693 332694 | | KOREA HOUSE BBQ | | 2,773.96 | | | Negotiable Negotiable |
| | 12 | | | _, | | | |
| | | | | | | | |

| 332695 | 23-AUG-12 | KRAUT, JEAN | 21,89 | | | Negotiable |
|-----------------------------|------------|-------------------------------------------------------------------------------------------------------------------------------------------|-----------------------------------------------------------------|---------------|------------------|--------------------------|
| 332696 | | KS DIRECT LLC | 538.75 | | | Negotiable |
| 332697 | | | | | | Negotiable |
| 332698 | 00 7110 10 | FREDE TOPIN | 01 45 | | | Negotiable |
| 332699 | 23-AUG-12 | LANG, DOUG | 117.12 | | | Negotiable |
| 332700 | 23-AUG-12 | LCS TECHNOLOGIES, | 21.45 117.12 2,906.25 | | | Negotiable |
| | | INC. | | | | |
| 332701 | 23-AUG-12 | LEASURE, WALLY LEE, SOON (Acct # | 25.42 | | | Negotiable |
| 332702 | 23-AUG-12 | LEE, SOON (Acct # | 19.67 | | | Negotiable |
| | | 16124802030) LEE, TSATHSIUNG LIAISON TECHNOLOGIES, INC. LINFIELD, SETH LIYANAGE, NIMAL LO, JOCELYN LUBRICATION ENGINEERS, INC. LILL MUNDA | | | | |
| 332703 | 23-AUG-12 | LEE, TSAIHSIUNG | 32.33 2,551.50 | | | Negotiable |
| 332704 | 23-AUG-12 | LIAISON | 2,551.50 | | | Negotiable |
| 332705 | 22-7170-12 | TECHNOLOGIES, INC. | 46.04 | | | Manaki abla |
| 332706 | 23-AUG-12 | TIVANACE NIMAT | 29.46 | | | Negotiable Negotiable |
| 332707 | 23-AUG-12 | LO. JOCELYN | 21.66 | | | Negotiable |
| 332708 | 23-AUG-12 | LUBRICATION | 7,718.36 | | | Negotiable |
| 552755 | 20 1100 12 | ENGINEERS, INC. | 17,10100 | | | Negociabic |
| 332709 | 23-AUG-12 | LUI, MINNA | 96.25 | | | Negotiable |
| 332710 | 23-AUG-12 | MALANE, MARTHA | 68.52 | | | Negotiable |
| 332711 | 23-AUG-12 | MALCOLM PIRNIE INC | 893.80 | | | Negotiable |
| 332712 | 23-AUG-12 | LUI, MINNA MALANE, MARTHA MALCOLM PIRNIE INC MANES, MICHAEL | 28.69 26.64 | | | Negotiable |
| 332713 | | | 26.64 | | | Negotiable |
| 332714 | 23-AUG-12 | MARK C. DANGLER | 2,342.29 | | | Negotiable |
| 332715 | 23-AUG-12 | MARK C. DANGLER MARKET-THINK LLC | 3,900.00 | | | Negotiable |
| 332716 | 23-A0G-12 | MANMADADE CATE | 702.77 | | | Negotiable |
| 332717 332718 | | MARY GAMBOA MAYER HOFFMAN | 1 000 00 | | | Negotiable |
| 332710 | 23-AUG-12 | MCCANN P.C. | 26.64 2,342.29 3,900.00 702.77 754.27 1,900.00 | | | Negotiable |
| 332719 | 23-AUG-12 | | | | | Negotiable |
| · | 1.00 12 | MC MASTER CARR SUPPLY CO MCDONOUGH, DARLENE Payment | 2,010.01 | | | |
| 332720 | 23-AUG-12 | MCDONOUGH, DARLENE | 25.65 | | | Negotiable |
| IRWD Ledger | | Payment | Register For 01-AUG-12 To 31 | 1-AUG-12 | Report Date: 17- | |
| DANTE Dank of Bearing at A | Branc | L . T | 3 | - TD DD | Page: 2 | |
| Bank Account Currency: | USD (US D | ollar) | Account: Checking Payment Currend Display Supplier Addres | cy: USD (US | Dollar) | |
| Payment Type: All | | | Display Supplier Addres | ss: No | | |
| | | | | | | |
| | | | a. | leared | | |
| Payment Number Sequence Num | Date | Supplier Name | Site Payment Amount Da | reared ate | Cleared Amount | Status |
| | | | | | | |
| Payment Document : IRWD CH | ECK | | | | | |
| | | | | | | |
| 332721 | 23-AUG-12 | MEHTA, BAKULESH METRON FARNIER, | 24.91 | | | Negotiable |
| 332722 | 23-AUG-12 | | 3,948.19 | | | Negotiable |
| 222722 | 00 7170 10 | LLC | 27 67 | | | |
| 332723 332724 | 23-AUG-12 | MODERN REALTY | 37.67 355.35 | | | Negotiable |
| 332724 | 23-AUG-12 | FIECTRONICS INC | 353,35 | | | Negotiable |
| 332725 | 23-AUG-12 | MOUSER ELECTRONICS, INC. MURILLO, ELIZABETH MWH AMERICAS INC | 18.84 | | | Negotiable |
| 332726 | 23-AUG-12 | MWH AMERICAS INC | 2,800.00 | | | Negotiable |
| 332727 | 23-AUG-12 | NCL OF WISCONSIN | 54.67 | | | Negotiable |
| | | INC | | | | • |
| 332728 | 23-AUG-12 | NEPTUNE TECHNOLOGY | 88,945.47 | | | Negotiable |
| 332729 | 23-AUG-12 | NEPTUNE TECHNOLOGY NEWPORT BEACH, | 280.14 | | | Negotiable |
| | | CITY OF | | | | _ |
| 332730 | 23-AUG-12 | NGUYEN, QUI | 38.82 | | | Negotiable |
| 332731 332732 | | NGUYEN, SYLVIE | 18.85 | | | Negotiable |
| 332732 332733 | | NINYO & MOORE NORDSTROM INC | 16,722.45 | | | Negotiable Negotiable |
| 332734 | | O G SUPPLY | 58.99 521.95 | | | Negotiable |
| 332735 | | O'HAREN GOVERNMENT | | | | Negotiable |
| | 32 2230 12 | RELATIONS | 0,,12.00 | | | |
| 332736 | 23-AUG-12 | OBA, MASANORI | 31.61 | | | Negotiable |
| 332737 | | OLIN CORPORATION | 12,320.06 | | | Negotiable |
| 332738 | | OLSON HAGEL | 25.00 | | | Negotiable |
| | | FISHBURN, LLP | | | | |
| 332739 | 23-AUG-12 | ON ASSIGNMENT LAB | 4,979.20 | | | Negotiable |
| 220740 | | SUPPORT | | | | |
| 332740 | 23-AUG-12 | | 10,522.91 | | | Negotiable |
| 222741 | 22-3770 10 | DISTRIBUTORS LLC | | | | |
| 332741 | ∠3-AUG-12 | ORANGE COUNTY | 1,298.53 | | | Negotiable |
| | | VECTOR CONTROL DISTRICT | | | | |
| 332742 | 23-AIIG-12 | PACIFIC NATIONAL | 115.00 | | | Negotiable |
| | 12 | GROUP | 113.00 | | | gottubie |
| 332743 | 23-AUG-12 | | 1,800.00 | | | Negotiable |
| 332744 | | PAULUS ENGINEERING | | | | Negotiable |
| | | INC | , | | | - |
| 332745 | 23-AUG-12 | PERS LONG TERM | 1,178.47 | | | Negotiable |
| | | CARE | | | | |
| 332746 | 23-AUG-12 | PINNACLE LANDSCAPE | 19,680.00 | | | Negotiable |
| 222747 | | COMPANY | | | | |
| 332747 | 23-AUG-12 | PINNACLE TOWERS | 569.34 | | | Negotiable |
| 332749 | 23_3110_10 | LLC | E30 00 | | | Manakiaki |
| 332748 | 23-AUG-12 | | 538.22 | | | Negotiable |
| 332749 | 23-AIIG-12 | DISTRIBUTION INC PRIORITY MAILING | 413.17 | | | Negotiable |
| 302/33 | 20 AUG-12 | SYSTEMS LLC | 413.11 | | | чедостарте |
| IRWD Ledger | | | Register For 01-AUG-12 To 31 | 1-AUG-12 | Report Date: 17- | SEP-2012 14.47 |
| BANK: Bank of America N.A. | Branc | h : Los Angeles | Account: Checking | | | 6 |
| Bank Account Currency: | | | Payment Current | | | |
| | | • | | | · · · · · | |
| Payment Type: All | | | Display Supplier Addres | ss: No | | |

| | | | Supplier Name | | | | Cleared Amount | Status |
|------------------------------------------------------------------------------------------------------------------------------------------------------------------------------------------------|---------------------------------------|-----------------------------------------------------------------------------------------------------------------------------------------------------------------------------------------------------------------------------------|------------------------------------------------------------------------------------------------------------------------------------------------------------------------------------------------------------------------------------------------------------------------------------------------------------------------------------------------------------------------------------------------------------------------------------------------------------------------------------------------------------------------------------------------------------------------------------------------------------------------------------------------------------------------------------------------------------------------------------------------------------------------------------------------|------------------------|-----------------------------------------------------------------------------------------------------------------------------------------------------------------------------------------------------------------------------------------------------------------------------------------|-------------------------------------------------|--------------------------|--------------------------------------------------------------------------------------------------------------------------------------------------------------------------------------------------------------------------------------------------------------------------------------------------------------------------------------------------------|
| | nent : IRWD CH | | | | | | | |
| 332750 332751 | | | PROBOLSKY, ADAM PRUDENTIAL OVERALL SUPPLY | | 46.93 3,288.95 | | | Negotiable Negotiable |
| 332752 332753 | | 23-AUG-12 23-AUG-12 | | | 2,638.50 929.22 | | | Negotiable Negotiable |
| 332754 332755 | | | INC RABBITT, EMELY RADER-N'DIAYE, | | 53.79 20.38 | | | Negotiable Negotiable |
| 332756 | | 23-AUG-12 | JODI N RBF CONSULTING | • | 707.59 | | | Negotiable |
| 332757 332758 | | 23-AUG-12 23-AUG-12 | REED, LUPE M REO ACCOUNTING, INC. | | 44.56 12.09 | | | Negotiable Negotiable |
| 332759 | | | RESPONSE ENVELOPE, INC | | 55.38 | | | Negotiable |
| 332760 332761 | | | RINCON TRUCK CENTER INC. ROOT, BARBARA | | 13,731.91 29.71 | | | Negotiable Negotiable |
| 332762 | | | ROUTLEY, WALTER | | 31.11 | | | Negotiable |
| 332763 | | 23-AUG-12 | ROYAL PLYWOOD COMPANY | | 1,251.62 | | | Negotiable |
| 332764 332765 | | | RUBY MGT SAIC ENERGY, ENVIRONMENT & INFRASTRUCTURE LLC | | 10.79 14,058.05 | | | Negotiable Negotiable |
| 332766 | | 23-AUG-12 | SALJOOGHI, AZADEH | | 27.84 | | | Negotiable |
| 332767 332768 | | | SANGNAM, VIT SANTA ANA | | 31.61 10,593.00 | | | Negotiable Negotiable |
| 332769 | | | WATERSHED PROJECT SARBADHIKARY, | | 36.30 | | | Negotiable |
| 332770 332771 | | | NANDITA SCULLY, STEPHEN SEAL ANALYTICAL | | 33.45 318.70 | | | Negotiable Negotiable |
| 332772 | | 23-AUG-12 | INC SEED TO TREE | | 94.27 | | | Negotiable |
| 332773 | | 23-AIIG-12 | INVESTMENT SHIH, IIH PING | | 32.52 | | | Negotiable |
| 332774 | | | SHUM, REBECCA | | 26.56 | | | Negotiable |
| 332775 | | 23-AUG-12 | SIGMA-ALDRICH INC | | 353.52 | | | Negotiable |
| 332776 | | | SIQUEIROS, CARLOS | | 302.19 | | | Negotiable |
| 332777 | | | SMITH, BART SMITH, ERLYN | | 13.03 32.50 | | | Negotiable Negotiable |
| 332778 | | Z3-AUG-1Z | | | | | | |
| 332779 | | | | | | | | |
| 332779 332780 | | 23-AUG-12 | SOMERS, IRENE SOUTH COAST AIR QUALITY MANAGEMENT | | 21.45 2,016.49 | | | Negotiable Negotiable |
| 332780 IRWD Ledger BANK: Bank of Bank Acco | America N.A. punt Currency: Type: All | 23-AUG-12 23-AUG-12 Brand | SOMERS, IRENE SOUTH COAST AIR QUALITY MANAGEMENT DISTRICT | Register For | 21.45 2,016.49 | ing AP and PI ency: USD (| R Page: 2 | Negotiable Negotiable |
| 332780 IRWD Ledger BANK: Bank of Bank Acco | Type: All | 23-AUG-12 23-AUG-12 Brand USD (US) | SOMERS, IRENE SOUTH COAST AIR QUALITY MANAGEMENT DISTRICT Payment ch : Los Angeles Dollar) | Register For Displa | 21.45 2,016.49 01-AUG-12 To Account: Check Payment Curr y Supplier Add | ing AP and PI ency: USD (ress: No | R Page: 7 US Dollar) | Negotiable Negotiable -SEP-2012 14: 27 |
| 332780 IRWD Ledger BANK: Bank of Bank Accc Payment Payment Number | Sequence Num | 23-AUG-12 23-AUG-12 Bran. USD (US) | SOMERS, IRENE SOUTH COAST AIR QUALITY MANAGEMENT DISTRICT Payment: | Register For Displa | 21.45 2,016.49 01-AUG-12 To Account: Check Payment Curr y Supplier Add | ing AP and Plency: USD (ress: No Cleared Date | R Page: 7 US Dollar) | Negotiable Negotiable -SEP-2012 14: 27 |
| 332780 IRWD Ledger BANK: Bank of Bank Acco Payment Payment Number Payment Docum | Type: All | 23-AUG-12 23-AUG-12 Brann USD (US) | SOMERS, IRENE SOUTH COAST AIR QUALITY MANAGEMENT DISTRICT Payment: ch : Los Angeles Dollar) Supplier Name | Register For Displa | 21.45 2,016.49 01-AUG-12 To Account: Check Payment Curr y Supplier Add | ing AP and Plency: USD (ress: No Cleared Date | R Page: 7 US Dollar) | Negotiable Negotiable -SEP-2012 14: 27 |
| 332780 IRWD Ledger BANK: Bank of Bank Accc Payment Payment Number | Sequence Num | 23-AUG-12 23-AUG-12 Bran. USD (US) | SOMERS, IRENE SOUTH COAST AIR QUALITY MANAGEMENT DISTRICT Payment: Ch : Los Angeles Dollar) Supplier Name SOUTH COAST SHELL SOUTHERN CALIFORNIA EDISON | Register For Displa | 21.45 2,016.49 01-AUG-12 To Account: Check Payment Curr y Supplier Add | ing AP and Plency: USD (ress: No Cleared Date | R Page: 7 US Dollar) | Negotiable Negotiable -SEP-2012 14: 27 |
| 332780 IRWD Ledger BANK: Bank of Bank Accc Payment Payment Number Payment Docum 332781 | Sequence Num | 23-AUG-12 23-AUG-12 Bran. USD (US) | SOMERS, IRENE SOUTH COAST AIR QUALITY MANAGEMENT DISTRICT Payment: ch : Los Angeles Dollar) Supplier Name SOUTH COAST SHELL SOUTHERN CALIFORNIA EDISON COMPANY | Register For Displa | 21.45 2,016.49 01-AUG-12 To Account: Check Payment Curr y Supplier Add Payment Amount | ing AP and Plency: USD (ress: No Cleared Date | R Page: 7 US Dollar) | Negotiable Negotiable -SEP-2012 14: 27 Statu Negotiable |
| 332780 IRWD Ledger BANK: Bank of Bank Accc Payment Payment Number Payment Docum 332781 332782 332783 | Sequence Num | 23-AUG-12 23-AUG-12 Brand USD (US) Date ECK 23-AUG-12 23-AUG-12 23-AUG-12 | SOMERS, IRENE SOUTH COAST AIR QUALITY MANAGEMENT DISTRICT Payment: ch : Los Angeles Dollar) Supplier Name SOUTH COAST SHELL SOUTHERN CALIFORNIA EDISON COMPANY SOUTHERN COUNTIES LUBRICANTS LLC SPARLING INSTRUMENTS LLC | Register For Displa | 21.45 2,016.49 01-AUG-12 To Account: Check Payment Curr y Supplier Add Payment Amount 160.78 358,825.24 2,959.30 3,832.70 | ing AP and Plency: USD (ress: No Cleared Date | R Page: 7 US Dollar) | Negotiable Negotiable -SEP-2012 14: 27 Statu- Negotiable Negotiable Negotiable |
| 332780 IRWD Ledger BANK: Bank of Bank Acco Payment Payment Number Payment Docum 332781 332782 | Sequence Num | 23-AUG-12 23-AUG-12 Bran. USD (US) Date ECK 23-AUG-12 23-AUG-12 | SOMERS, IRENE SOUTH COAST AIR QUALITY MANAGEMENT DISTRICT Payment: Ch : Los Angeles Dollar) Supplier Name SOUTH COAST SHELL SOUTHERN CALIFORNIA EDISON COMPANY SOUTHERN COUNTIES LUBRICANTS LLC SPARLING INSTRUMENTS LLC SPARLING INSTRUMENTS LLC SPRINGER, DAVID C STATE WATER RESOURCES CONTROL BOARD | Register For Displa | 21.45 2,016.49 01-AUG-12 To Account: Check Payment Curr Ty Supplier Add Payment Amount 160.78 358,825.24 2,959.30 | ing AP and Plency: USD (ress: No Cleared Date | R Page: 7 US Dollar) | Negotiable Negotiable -SEP-2012 14: 27 Statu Negotiable Negotiable Negotiable |
| 332780 IRWD Ledger BANK: Bank of Bank Accc Payment Payment Number Payment Docum 332781 332782 332783 332784 332786 332786 332786 | Sequence Num | 23-AUG-12 23-AUG-12 Bran. USD (US) Date | SOMERS, IRENE SOUTH COAST AIR QUALITY MANAGEMENT DISTRICT Payment: ch : Los Angeles Dollar) Supplier Name SOUTH COAST SHELL SOUTHERN CALIFORNIA EDISON COMPANY SOUTHERN COUNTIES LUBRICANTS LLC SPARLING INSTRUMENTS LLC SPRINGER, DAVID C STATE WATER RESOURCES CONTROL BOARD STERN, ABBY | Register For Displa | 21.45 2,016.49 01-AUG-12 To Account: Check Payment Curr y Supplier Add Payment Amount 160.78 358,825.24 2,959.30 3,832.70 55.58 3,192.00 | ing AP and Plency: USD (ress: No Cleared Date | R Page: 7 US Dollar) | Negotiable Negotiable -SEP-2012 14:27 Statu Negotiable Negotiable Negotiable Negotiable Negotiable Negotiable Negotiable |
| 332780 IRWD Ledger BANK: Bank of Bank Accc Payment Payment Number Payment Docum 332781 332782 332783 332784 332785 332786 332787 332788 | Sequence Num | 23-AUG-12 23-AUG-12 Brand USD (US) Date ECK 23-AUG-12 23-AUG-12 23-AUG-12 23-AUG-12 23-AUG-12 23-AUG-12 | SOMERS, IRENE SOUTH COAST AIR QUALITY MANAGEMENT DISTRICT Payment: ch : Los Angeles Dollar) Supplier Name SOUTH COAST SHELL SOUTHERN CALIFORNIA EDISON COMPANY SOUTHERN COUNTIES LUSRICANTS LLC SPARLING INSTRUMENTS LLC SPARLING INSTRUMENTS LLC SPARLING INSTRUMENTS LLC SPARLING INSTRUMENTS LLC SPARLOR STERN, ABY STERN, ABBY SVOBODA, ROXANE | Register For Displa | 21.45 2,016.49 01-AUG-12 To Account: Check Payment Curry Supplier Add Payment Amount 160.78 358,825.24 2,959.30 3,832.70 55.58 3,192.00 32.66 56.75 | ing AP and Plency: USD (ress: No Cleared Date | R Page: 7 US Dollar) | Negotiable Negotiable -SEP-2012 14:27 Statu Negotiable Negotiable Negotiable Negotiable Negotiable Negotiable Negotiable |
| 332780 IRWD Ledger BANK: Bank of Bank Accc Payment Payment Number Payment Docum 332781 332782 332783 332784 332786 332786 332787 | Sequence Num | 23-AUG-12 23-AUG-12 Bran. USD (US) Date | SOMERS, IRENE SOUTH COAST AIR QUALITY MANAGEMENT DISTRICT Payment: ch: Los Angeles Dollar) Supplier Name SOUTH COAST SHELL SOUTHERN CALIFORNIA EDISON COMPANY SOUTHERN COUNTIES LUBRICANTS LLC SPARLING INSTRUMENTS LLC SPARLING INSTRUMENTS LLC SPRINGER, DAVID C STATE WATER RESOURCES CONTROL BOARD STERN, ABBY SVOBODA, ROXANE TEKDRAULICS | Register For Displa | 21.45 2,016.49 01-AUG-12 To Account: Check Payment Curr y Supplier Add Payment Amount 160.78 358,825.24 2,959.30 3,832.70 55.58 3,192.00 | ing AP and Plency: USD (ress: No Cleared Date | R Page: 7 US Dollar) | Negotiable -SEP-2012 14: 27 Statu Negotiable Negotiable Negotiable Negotiable Negotiable Negotiable Negotiable |
| 332780 IRWD Ledger BANK: Bank of Bank Accor Payment Number Payment Docum 332781 332782 332783 332784 332785 332786 332787 332788 332788 | Sequence Num | 23-AUG-12 23-AUG-12 Bran. USD (US) Date ECK 23-AUG-12 23-AUG-12 23-AUG-12 23-AUG-12 23-AUG-12 23-AUG-12 23-AUG-12 23-AUG-12 23-AUG-12 | SOMERS, IRENE SOUTH COAST AIR QUALITY MANAGEMENT DISTRICT Payment: ch: Los Angeles Dollar) Supplier Name SOUTH COAST SHELL SOUTHERN CALIFORNIA EDISON COMPANY SOUTHERN COUNTIES LUBRICANTS LLC SPARLING INSTRUMENTS LLC SPARLING INSTRUMENTS LLC SPAINGER, DAVID C STATE WATER RESOURCES CONTROL BOARD STERN, ABBY SVOBODA, ROXANE TEKDRAULICS TESTAMERICA LABORATORIES, INC | Register For Displa | 21.45 2,016.49 01-AUG-12 To Account: Check Payment Curr Ty Supplier Add Payment Amount 160.78 358,825.24 2,959.30 3,832.70 55.58 3,192.00 32.66 56.75 10,418.89 | ing AP and Plency: USD (ress: No Cleared Date | R Page: 7 US Dollar) | Negotiable Negotiable -SEP-2012 14: 27 Statu Negotiable Negotiable Negotiable Negotiable Negotiable Negotiable Negotiable Negotiable Negotiable |
| 332780 IRWD Ledger BANK: Bank of Bank Accor Payment Payment Number Payment Docum 332781 332782 332784 332785 332786 332786 332787 332788 332789 332789 | Sequence Num | 23-AUG-12 23-AUG-12 Bran. USD (US) Date ECK 23-AUG-12 23-AUG-12 23-AUG-12 23-AUG-12 23-AUG-12 23-AUG-12 23-AUG-12 23-AUG-12 23-AUG-12 | SOMERS, IRENE SOUTH COAST AIR QUALITY MANAGEMENT DISTRICT Payment: ch : Los Angeles Dollar) Supplier Name SOUTH COAST SHELL SOUTHERN CALIFORNIA EDISON COMPANY SOUTHERN COUNTIES LUBRICANTS LLC SPARLING INSTRUMENTS LLC SPRINGER, DAVID C STATE WATER RESOURCES CONTROL BOARD STERN, ABBY SVOBODA, ROXANE TEKDRAULICS TESTAMERICA LABORATORIES, INC | Register For Displa | 21.45 2,016.49 01-AUG-12 To Account: Check Payment Curr y Supplier Add Payment Amount 160.78 358,825.24 2,959.30 3,832.70 55.58 3,192.00 32.66 56.75 10,418.89 3,142.60 | ing AP and Plency: USD (ress: No Cleared Date | R Page: 7 US Dollar) | Negotiable Negotiable -SEP-2012 14: 27 Statu Negotiable |
| 332780 IRWD Ledger BANK: Bank of Bank Accc Payment Payment Number Payment Docum 332781 332782 332783 332784 332785 332786 332787 332788 332789 332789 332790 332791 | Sequence Num | 23-AUG-12 23-AUG-12 Bran. USD (US) Date | SOMERS, IRENE SOUTH COAST AIR QUALITY MANAGEMENT DISTRICT Payment ch: Los Angeles Dollar) Supplier Name SOUTH COAST SHELL SOUTHERN CALIFORNIA EDISON COMPANY SOUTHERN COUNTIES LUBRICANTS LLC SPARLING INSTRUMENTS LLC SPRINGER, DAVID C STATE WATER RESOURCES CONTROL BOARD STERN, ABBY SVOBODA, ROXANE TEKDRAULICS TESTAMERICA LABORATORIES, INC TESTAMERICA LABORATORIES, INC TESTAMERICA LABORATORIES, INC TETTA TECH, INC TIC-IPG-COMMON TIC-OFFICE | Register For Displa | 21.45 2,016.49 01-AUG-12 To Account: Check Payment Curr y Supplier Add Payment Amount 160.78 358,825.24 2,959.30 3,832.70 55.58 3,192.00 32.66 56.75 10,418.89 3,142.60 115.50 | ing AP and Plency: USD (ress: No Cleared Date | R Page: 7 US Dollar) | Negotiable Negotiable -SEP-2012 14: 27 Statu Negotiable |
| 332780 IRWD Ledger BANK: Bank of Bank Accor Payment Payment Number Payment Docum 332781 332782 332784 332785 332786 332786 332787 332788 332789 332790 332791 332792 332793 | Sequence Num | 23-AUG-12 23-AUG-12 Bran. USD (US) DateECK 23-AUG-12 | SOMERS, IRENE SOUTH COAST AIR QUALITY MANAGEMENT DISTRICT Payment: ch: Los Angeles Dollar) Supplier Name SOUTH COAST SHELL SOUTHERN CALIFORNIA EDISON COMPANY SOUTHERN COUNTIES LUBRICANTS LLC SPARLING INSTRUMENTS LLC STEITE WATER RESOURCES CONTROL BOARD STERN, ABBY SVOBODA, ROXANE TETRAMERICA LABORATORIES, INC TESTAMERICA LABORATORIES, INC TESTAMERICA LABORATORIES, INC TETTA TECH, INC TIC-OFFICE PROPERTIES TOMMY INC | Register For Displa | 21.45 2,016.49 01-AUG-12 To Account: Check Payment Curr Ly Supplier Add Payment Amount 160.78 358,825.24 2,959.30 3,832.70 55.58 3,192.00 32.66 56.75 10,418.89 3,142.60 115.50 7,785.09 543.12 | ing AP and Plency: USD (ress: No Cleared Date | R Page: 7 US Dollar) | Negotiable Negotiable -SEP-2012 14: 27 Statu Negotiable |
| 332780 IRWD Ledger BANK: Bank of Bank Accc Payment Payment Number Payment Docum 332781 332782 332783 332784 332785 332786 332787 332789 332790 332791 332792 332794 332794 | Sequence Num | 23-AUG-12 23-AUG-12 Bran. USD (US 1 Date | SOMERS, IRENE SOUTH COAST AIR QUALITY MANAGEMENT DISTRICT Payment: ch: Los Angeles Dollar) Supplier Name SOUTH COAST SHELL SOUTHERN CALIFORNIA EDISON COMPANY SOUTHERN COUNTIES LUBRICANTS LLC SPARLING INSTRUMENTS LLC STESTAMERICA LABORATORIES, INC TESTAMERICA LABORATORIES, INC TETTA TECH, INC TICI-OFFICE PROPERTIES TOMMY INC TROPICAL PLAZA NURSERY INC TRUGREEN LANDCARE | Register For Displa | 21.45 2,016.49 01-AUG-12 To Account: Check Payment Curr Ty Supplier Add Payment Amount 160.78 358,825.24 2,959.30 3,832.70 55.58 3,192.00 32.66 56.75 10,418.89 3,142.60 115.50 7,785.09 543.12 382.41 25.10 | ing AP and Plency: USD (ress: No Cleared Date | R Page: 7 US Dollar) | Negotiable Negotiable -SEP-2012 14: 27 Statu Negotiable |
| 332780 IRWD Ledger BANK: Bank of Bank Accor Payment Payment Number Payment Docum 332781 332782 332783 332786 332786 332787 332788 332789 332790 332791 332792 332793 332794 332795 332796 | Sequence Num | 23-AUG-12 23-AUG-12 Date | SOMERS, IRENE SOUTH COAST AIR QUALITY MANAGEMENT DISTRICT Payment: Ch: Los Angeles Dollar) Supplier Name SOUTH COAST SHELL SOUTHERN CALIFORNIA EDISON COMPANY SOUTHERN COUNTIES LUBRICANTS LLC SPARLING INSTRUMENTS LLC SPARLING STESTAMERICA LABORATORIES, INC TESTAMERICA LABORATORIES, INC TESTAMERICA LABORATORIES, INC TIC-IPG-COMMON TIC-OFFICE PROPERTIES TOMMY INC TRUGUREN LANDCARE LLC UNISAN PRODUCTS | Register For Displa | 21.45 2,016.49 01-AUG-12 To Account: Check Payment Curr y Supplier Add Payment Amount 160.78 358,825.24 2,959.30 3,832.70 55.58 3,192.00 32.66 56.75 10,418.89 3,142.60 115.50 7,785.09 543.12 382.41 25.10 45,059.00 | ing AP and Plency: USD (ress: No Cleared Date | R Page: 7 US Dollar) | Negotiable Negotiable -SEP-2012 14: 27 Statu Negotiable |

| 332801 | 23-AUG-12 | UNITED SITE SERVICES OF | 685.05 | | | Negotiable |
|--------------------------------------------------|------------------------|--------------------------------------------|---------------------------------------|--------------------------------|------------------|------------------------------|
| 332802 | 23-AUG-12 | CALIFORNIA INC UNIVAR USA INC | 732.70 | | | Negotiable |
| 332803 | | US PEROXIDE LLC | 24,873.31 | | | Negotiable |
| 332804 | | VARGAS, DIANA | 111.00 | | | Negotiable |
| 332805 332806 | | VARON, MELISA VERIZON CALIFORNIA INC | 156.06 407.77 | | | Negotiable Negotiable |
| 332807 | 23-AUG-12 | VILLA FORD | 26,965.42 | | | Negotiable |
| 332808 | 23-AUG-12 | | 9,578.00 | | | Negotiable |
| 332809 | 23-AUG-12 | VWR INTERNATIONAL, LLC | 366,26 | | | Negotiable |
| IRWD Ledger | | Payment 1 | Register For 01-AUG-12 To | | Report Date: 17- | |
| BANK: Bank of America N.A. Bank Account Currency | | | Account: Check: | ing AP and PR ency: USD (US | | 8 |
| Payment Type: All | : 050 (05 1 | Oliai / | Display Supplier Add | | DOTTAL) | |
| | | | | | | |
| | | | | Cleared | | |
| Payment Number Sequence Nu | | | Site Payment Amount | Date | Cleared Amount | Status |
| Payment Document : IRWD C | | | | | | |
| Payment bocument : IRWD C | HECK | | | | | |
| 332810 | 23-AUG-12 | WATER EDUCATION | 1,000.00 | | | Negotiable |
| 332811 | 23-AUG-12 | FOUNDATION WAYTEIS | 1,782.71 | | | Negotiable |
| 552611 | 25-A0G-12 | ENTERPRISES, INC | 1,702.71 | | | Negociabie |
| 332812 | 23-AUG-12 | WECK LABORATORIES | 4,832.50 | | | Negotiable |
| 332813 | 23-AUG-12 | INC WEE, LESLIE | 33.49 | | | Negotiable |
| 332814 | 23-AUG-12 23-AUG-12 | | 2,127.72 | | | Negotiable Negotiable |
| | | GRAVEL INC. | | | | - |
| 332815 332816 | 23-AUG-12 23-AUG-12 | WORKFLOWONE WRIGHT, WADE | 2,342.04 58.10 | | | Negotiable |
| 332817 | | YAP, KRISTINE | 30.39 | | | Negotiable Negotiable |
| 332818 | 23-AUG-12 | YOUSSEF, ADEL | 51.32 | | | Negotiable |
| 332819 | 23-AUG-12 | ZEE MEDICAL SERVICE CO | 68.74 | | | Negotiable |
| 332820 | 24-AUG-12 | AGUSTIN, BELINDA | 269.93 | | | Negotiable |
| 332821 | 24-AUG-12 | AMIDI, MAHMOUD | 120.22 | | | Negotiable |
| 332822 332823 | | BK FOUNTAIN WORKS C WELLS PIPELINE | 3,543.47 3,835.95 | | | Negotiable Negotiable |
| 332023 | 24-A0G-12 | MATERIALS INC | 3,033.93 | | | Regociable |
| 332824 | | DUNLAP, DAVID | 165.86 | | | Negotiable |
| 332825 | 24-AUG-12 | FIRST CHOICE SERVICES | 249.89 | | | Negotiable |
| 332826 | 24-AUG-12 | FOUNTAIN VALLEY | 377.13 | | | Negotiable |
| | | PAINTS | | | | |
| 332827 332828 | | GRÄINGER HILLEBRECHT, | 211.12 167.69 | | | Negotiable Negotiable |
| 332020 | 24 AUG 12 | WARREN K | 107.03 | | | Negociable |
| 332829 | 24-AUG-12 | | | | | Negotiable |
| 332830 | 24-AUG-12 | LIGHT COMMUNICATIONS INC | 2,967.56 | | | Negotiable |
| 332831 | 24-AUG-12 | | 1,047.33 | | | Negotiable |
| | | DISTRIBUTION INC | | | | |
| 332832 | 24-AUG-12 | SANTIAGO AQUEDUCT COMMISSION | 30,241.21 | | | Negotiable |
| 332833 | 24-AUG-12 | STANTEC CONSULTING | 787.50 | | | Negotiable |
| | | SERVICES INC. | 242.52 | | | |
| 332834 332835 | 24-AUG-12 24-AUG-12 | SWANSON, E C VADNATS | 240.62 77,400.00 | | | Negotiable Voided |
| - | | CORPORATION | ,,, | | | |
| 332836 | | 1000BULBS.COM | 47.49 | | | Negotiable |
| 332837 | 30-AUG-12 | A & Y ASPHALT CONTRACTORS INC | 7,777.00 | | | Negotiable |
| 332838 | 30-AUG-12 | ACTION ELECTRIC | 3,450.00 | | | Negotiable |
| 333030 | 20-7177 10 | CORP | E 70E FC | | | Negoti-ble |
| 332839 IRWD Ledger | 30-AUG-12 | | 5,725.56 Register For 01-AUG-12 To | 31-AUG-12 | Report Date: 17- | Negotiable SEP-2012 14:47 |
| BANK: Bank of America N.A. | | ch : Los Angeles | Account: Check | ing AP and PR | Page: 2 | 9 |
| Bank Account Currency Payment Type: All | : USD (US I | Dollar) | | ency: USD (US | Dollar) | |
| Fayment Type: All | | | Display Supplier Add | ress: No | | |
| | | | | | | |
| Payment Number Sequence Nu | m Date | Supplier Name | Site Payment Amount | Cleared | Cleared Amount | Status |
| | | | Fayment Amount | | | |
| Payment Document : IRWD C | HECK | | | | | |
| 332840 | 30-NIIC-12 | AQUA BEN | 33,634.81 | | | Negotiable |
| 552040 | 50-A0G-12 | CORPORATION | 33,034.81 | | | "icacrante |
| 332841 | | ARCADIS U.S., INC. | | | | Negotiable |
| 332842 | 30-AUG-12 | ASSOCIATED POWER | 3,795.75 | | | Negotiable |
| 332843 | 30-AUG-12 | INC AT&T | 4,828.57 | | | Negotiable |
| 332844 | 30-AUG-12 | BANBURY, JAMES | 236.09 | | | Negotiable |
| 332845 | | BANH, VINCENT | 159.49 | | | Negotiable |
| 332846 332847 | 30-AUG-12 30-AUG-12 | BANK OF AMERICA BATTERY | 20,507.53 520.30 | | | Negotiable Negotiable |
| | | SPECIALTIES | | | | - |
| 332848 | | BAUDRY, MICHEL | 22.77 | | , | Negotiable |
| 332849 332850 | 30-AUG-12 30-AUG-12 | BCGR BILL'S SWEEPING | 770.00 805.00 | | | Negotiable Negotiable |
| | 00 2100 12 | O ONDDEING | 005.00 | | | |
| | | | | | | |

| | | SERVICE INC | | | |
|----------------------------------------------------------------------------------------|--------------------------------------------------------------------------------------------------------------------------------------------------------------------------------------------------------------------------------------------------------------------------------------------------------------------------------------------------------------------------------------------------------------------------------------------------------------------------------------------------------------------------------------------------------------------------------------------------------------------------------------------------------------------------------------------------------------------------------------------------------------------------------------------------------------------------------------------------------------------------------------------------------------------------------------------------------------------------------------------------------------------------------------------------------------------------------------------------------------------------------------------------------------------------------------------------------------------------------------------------------------------------------------------------------------------------------------------------------------------------------------------------------------------------------------------------------------------------------------------------------------------------------------------------------------------------------------------------------------------------------------------------------------------------------------------------------------------------------------------------------------------------------------------------------------------------------------------------------------------------------------------------------------------------------------------------------------------------------------------------------------------------------------------------------------------------------------------------------------------------------|----------------------------------------------------------------------------------------------------------------------------------------------------------------------------------------------------------------------------------------------------------------------------------------------------------------------------|-----------------------------------------------------------------------------------------------------------------------------------------------|-----------------------------------------------------------------------------------|------------------------------------------------------------------------------------------------------------------|
| 332851 | 30-AUG-12 | BIOMAGIC INC | 16,897.59 | | Negotiable |
| 332852 | 30-AUG-12 | BIOMERIEUX INC | 302.62 | | Negotiable |
| 332853 | 30-AUG-12 | BOYD & ASSOCIATES | 990.00 | | Negotiable |
| 332854 | | BRITHINEE ELECTRIC | | | Negotiable |
| 332855 | | C WELLS PIPELINE | 757.49 | | Negotiable |
| | | MATERIALS INC | | | |
| 332856 | 30-AUG-12 | CALIFORNIA | 18,090.05 | | Negotiable |
| | 20 1100 12 | BARRICADE INC | , | | |
| 332857 | 30-Aug-12 | CAMFIL FARR INC | 559.29 | | Negotiable |
| 332858 | | CH2M HILL, INC | 23,184.00 | | Negotiable |
| 332859 | | CH2M HILL, INC | 11,673.73 | | Negotiable |
| | | CITY OF IRVINE | 239.58 | | Negotiable |
| 332860 | | | | | |
| 332861 | 30-AUG-12 | CITY OF LAKE | 332,728.22 | | Negotiable |
| | | FOREST | | | |
| 332862 | | CITY OF ORANGE | 3,650.50 | | Negotiable |
| 332863 | 30-AUG-12 | COASTAL TRAFFIC | 510.00 | | Negotiable |
| | | SYSTEMS, INC | | | |
| 332864 | 30-AUG-12 | COLONIAL LIFE & | 1,751.68 | | Negotiable |
| | | ACCIDENT INSURANCE | | | |
| | | co. | | | |
| 332865 | 30-AUG-12 | COMMERCIAL | 240.00 | | Negotiable |
| | | CLEANING SYSTEMS | | | |
| | | INC | | | |
| 332866 | 30-AUG-12 | COMPRESSOR | 2,779.95 | | Negotiable |
| | | COMPONENTS OF | | | |
| | | CALIFORNIA INC | | | |
| 332867 | 30-AUG-12 | COMPLICOM SYSTEMS. | 5,256.11 | | Negotiable |
| | | INC. | • | | - |
| 332868 | 30-AUG-12 | CONEYBEARE INC | 7,156.60 96.55 | | Negotiable |
| 332869 | 30 NIC 13 | | | | |
| | | COX COMMUNICATIONS | 96.55 | | Negotiable |
| TRWD Ledger | 30-A0G-12 | COX COMMUNICATIONS Payment R | 96.55 egister For 01-AUG-12 To | 31-AUG-12 Report Date: 17 | Negotiable -SEP-2012 14:47 |
| IRWD Ledger | 30-AUG-12 30-AUG-12 30-AUG-12 | COX COMMUNICATIONS Payment R h : Los Angeles | 96.55 egister For 01-AUG-12 To. Account: Check | 31-AUG-12 Report Date: 17 | |
| BANK: Bank of A | America N.A. Branc | h : Los Angeles | Account: Check | ing AP and PR Page: | -SEP-2012 14:47 |
| BANK: Bank of A Bank Accou | America N.A. Branc unt Currency: USD (US D | h : Los Angeles ollar) | Account: Check Payment Curr | ing AP and PR Page: ency: USD (US Dollar) | -SEP-2012 14:47 |
| BANK: Bank of A Bank Accou | America N.A. Branc | h : Los Angeles ollar) | Account: Check | ing AP and PR Page: ency: USD (US Dollar) | -SEP-2012 14:47 |
| BANK: Bank of A Bank Accou | America N.A. Branc unt Currency: USD (US D | h : Los Angeles ollar) | Account: Check Payment Curr | ing AP and PR Page: ency: USD (US Dollar) | -SEP-2012 14:47 |
| BANK: Bank of A Bank Accou | America N.A. Branc unt Currency: USD (US D | h : Los Angeles ollar) | Account: Check Payment Curr | ing AP and PR Page: ency: USD (US Dollar) ress: No | -SEP-2012 14:47 |
| BANK: Bank of 1 Bank Acco Payment | America N.A. Branc unt Currency: USD (US D Type: All | h : Los Angeles ollar) | Account: Check Payment Curr Display Supplier Add | ing AP and PR Page: ency: USD (US Dollar) ress: No Cleared | 7-SEP-2012 14:47 30 |
| BANK: Bank of A Bank Accor Payment Payment Number | America N.A. Branc unt Currency: USD (US D Type: All Sequence Num Date | h : Los Angeles ollar) Supplier Name | Account: Check Payment Curr | ing AP and PR Page: ency: USD (US Dollar) ress: No Cleared Date Cleared Amount | 7-SEP-2012 14:47 30 |
| BANK: Bank of A Bank Accor Payment Payment Number | America N.A. Branc Int Currency: USD (US D Type: All | h : Los Angeles ollar) Supplier Name | Account: Check Payment Curr Display Supplier Add Site Payment Amount | ing AP and PR Page: ency: USD (US Dollar) ress: No Cleared Date Cleared Amount | Y-SEP-2012 14:47 30 Status |
| BANK: Bank of A Bank Accor Payment Payment Number | America N.A. Branc unt Currency: USD (US D Type: All Sequence Num Date | h : Los Angeles ollar) Supplier Name | Account: Check Payment Curr Display Supplier Add Site Payment Amount | ing AP and PR Page: ency: USD (US Dollar) ress: No Cleared Date Cleared Amount | Y-SEP-2012 14:47 30 Status |
| BANK: Bank of A Bank Accou Payment Payment Number Payment Docume | America N.A. Branc ant Currency: USD (US D Type: All Sequence Num Date | h : Los Angeles ollar) Supplier Name | Account: Check Payment Curr Display Supplier Add Site Payment Amount | ing AP and PR Page: ency: USD (US Dollar) ress: No Cleared Date Cleared Amount | P-SEP-2012 14:47 30 Status |
| BANK: Bank of A Bank Accor Payment Payment Number | America N.A. Branc ant Currency: USD (US D Type: All Sequence Num Date | h : Los Angeles ollar) Supplier Name | Account: Check Payment Curr Display Supplier Add Site Payment Amount | ing AP and PR Page: ency: USD (US Dollar) ress: No Cleared Date Cleared Amount | Y-SEP-2012 14:47 30 Status |
| Payment Number Payment Docume | America N.A. Brance ant Currency: USD (US D Type: All Sequence Num Date | h : Los Angeles ollar) Supplier Name CREDENTIAL CHECK CORPORATION | Account: Check Payment Curr Display Supplier Add Site Payment Amount | ing AP and PR Page: ency: USD (US Dollar) ress: No Cleared Date Cleared Amount | P-SEP-2012 14:47 30 Status Negotiable |
| Payment Number Payment Docume 332870 | America N.A. Brance ant Currency: USD (US D Type: All Sequence Num Date | h : Los Angeles ollar) Supplier Name CREDENTIAL CHECK CORPORATION DELL MARKETING LP | Account: Check Payment Curr Display Supplier Add Site Payment Amount | ing AP and PR Page: ency: USD (US Dollar) ress: No Cleared Date Cleared Amount | Status Negotiable Negotiable |
| Payment Number Payment Docume | America N.A. Brance ant Currency: USD (US D Type: All Sequence Num Date | h: Los Angeles ollar) Supplier Name | Account: Check Payment Curr Display Supplier Add Site Payment Amount | ing AP and PR Page: ency: USD (US Dollar) ress: No Cleared Date Cleared Amount | P-SEP-2012 14:47 30 Status Negotiable |
| Payment Number Payment Docume 332870 332871 332872 | Mmerica N.A. Brance unt Currency: USD (US D Type: All Sequence Num Date | h : Los Angeles ollar) Supplier Name CREDENTIAL CHECK CORPORATION DELL MARKETING LP DEVISE ENGINEERING INC | Account: Check Payment Curr Display Supplier Add Site Payment Amount 205.30 3,465.39 1,528.80 | ing AP and PR Page: ency: USD (US Dollar) ress: No Cleared Date Cleared Amount | Status Status Negotiable Negotiable Negotiable |
| Payment Number Payment Docume 332870 | Mmerica N.A. Brance unt Currency: USD (US D Type: All Sequence Num Date | h : Los Angeles ollar) Supplier Name CREDENTIAL CHECK CORPORATION DELL MARKETING LP DEVISE ENGINEERING INC DURANCEAU | Account: Check Payment Curr Display Supplier Add Site Payment Amount | ing AP and PR Page: ency: USD (US Dollar) ress: No Cleared Date Cleared Amount | Status Negotiable Negotiable |
| Payment Number Payment Docume 332870 332871 332872 | Mmerica N.A. Brance unt Currency: USD (US D Type: All Sequence Num Date | h: Los Angeles ollar) Supplier Name CREDENTIAL CHECK CORPORATION DELL MARKETING LP DEVISE ENGINEERING INC DURANCEAU CONSULTING | Account: Check Payment Curr Display Supplier Add Site Payment Amount 205.30 3,465.39 1,528.80 | ing AP and PR Page: ency: USD (US Dollar) ress: No Cleared Date Cleared Amount | Status Status Negotiable Negotiable Negotiable |
| Payment Number Payment Docume 332870 332872 332873 | Mmerica N.A. Brance ant Currency: USD (US D Type: All Sequence Num Date ent: IRWD CHECK 30-AUG-12 30-AUG-12 30-AUG-12 | h: Los Angeles ollar) Supplier Name CREDENTIAL CHECK CORPORATION DELL MARKETING LP DEVISE ENGINEERING INC DURANCEAU CONSULTING SERVICES, | Account: Check Payment Curr Display Supplier Add Site Payment Amount 205.30 3,465.39 1,528.80 225.00 | ing AP and PR Page: ency: USD (US Dollar) ress: No Cleared Date Cleared Amount | Status Status Negotiable Negotiable Negotiable Negotiable |
| Payment Number Payment Docume 332870 332871 332872 | Mmerica N.A. Brance ant Currency: USD (US D Type: All Sequence Num Date ent: IRWD CHECK 30-AUG-12 30-AUG-12 30-AUG-12 | h: Los Angeles ollar) Supplier Name CREDENTIAL CHECK CORPORATION DELL MARKETING LP DEVISE ENGINEERING INC DURANCEAU CONSULTING SERVICES, DWYER INSTRUMENTS | Account: Check Payment Curr Display Supplier Add Site Payment Amount 205.30 3,465.39 1,528.80 | ing AP and PR Page: ency: USD (US Dollar) ress: No Cleared Date Cleared Amount | Status Status Negotiable Negotiable Negotiable |
| Payment Number Payment Docume 332870 332872 332873 | Mmerica N.A. Brance and Currency: USD (US D Type: All Sequence Num Date | h: Los Angeles ollar) Supplier Name CREDENTIAL CHECK CORPORATION DELL MARKETING LP DEVISE ENGINEERING INC DURANCEAU CONSULTING SERVICES, DWYER INSTRUMENTS INC | Account: Check Payment Curr Display Supplier Add Site Payment Amount 205.30 3,465.39 1,528.80 225.00 1,265.94 | ing AP and PR Page: ency: USD (US Dollar) ress: No Cleared Date Cleared Amount | Status Status Negotiable Negotiable Negotiable Negotiable Negotiable |
| Payment Number Payment Docume 332870 332872 332873 | Mmerica N.A. Brance and Currency: USD (US D Type: All Sequence Num Date | h: Los Angeles ollar) Supplier Name CREDENTIAL CHECK CORPORATION DELL MARKETING LP DEVISE ENGINEERING INC DURANCEAU CONSULTING SERVICES, DWYER INSTRUMENTS INC ENTERPRISE | Account: Check Payment Curr Display Supplier Add Site Payment Amount 205.30 3,465.39 1,528.80 225.00 | ing AP and PR Page: ency: USD (US Dollar) ress: No Cleared Date Cleared Amount | Status Status Negotiable Negotiable Negotiable Negotiable |
| Payment Number Payment Docume 332870 332872 332873 | Mmerica N.A. Brance and Currency: USD (US D Type: All Sequence Num Date | h: Los Angeles collar) Supplier Name CREDENTIAL CHECK CORPORATION DELL MARKETING LP DEVISE ENGINEERING INC DURANCEAU CONSULTING SERVICES, DWYER INSTRUMENTS INC ENTERPRISE INFORMATION | Account: Check Payment Curr Display Supplier Add Site Payment Amount 205.30 3,465.39 1,528.80 225.00 1,265.94 | ing AP and PR Page: ency: USD (US Dollar) ress: No Cleared Date Cleared Amount | Status Status Negotiable Negotiable Negotiable Negotiable Negotiable |
| Payment Number Payment Docume 332870 332871 332872 332873 332874 | Mmerica N.A. Brance and Currency: USD (USD (USD (USD (USD (USD (USD (USD | h: Los Angeles ollar) Supplier Name | Account: Check Payment Curr Display Supplier Add Site Payment Amount 205.30 3,465.39 1,528.80 225.00 1,265.94 10,050.00 | ing AP and PR Page: ency: USD (US Dollar) ress: No Cleared Date Cleared Amount | Status Status Negotiable Negotiable Negotiable Negotiable Negotiable |
| Payment Number Payment Docume 332870 332872 332873 | Mmerica N.A. Brance and Currency: USD (USD (USD (USD (USD (USD (USD (USD | h: Los Angeles ollar) Supplier Name CREDENTIAL CHECK CORPORATION DELL MARKETING LP DEVISE ENGINEERING INC DURANCEAU CONSULTING SERVICES, DWYER INSTRUMENTS INC ENTERPRISE INFORMATION SYSTEMS INC ENVIRONMENTAL | Account: Check Payment Curr Display Supplier Add Site Payment Amount 205.30 3,465.39 1,528.80 225.00 1,265.94 | ing AP and PR Page: ency: USD (US Dollar) ress: No Cleared Date Cleared Amount | Status Status Negotiable Negotiable Negotiable Negotiable Negotiable |
| Payment Number Payment Number Payment Docume 332870 332872 332873 332874 332875 | America N.A. Brance and Currency: USD (USD Type: All Sequence Num Date | h: Los Angeles collar) Supplier Name CREDENTIAL CHECK CORPORATION DELL MARKETING LP DEVISE ENGINEERING INC DURANCEAU CONSULTING SERVICES, DWYER INSTRUMENTS INC ENTERPRISE INFORMATION SYSTEMS INC ENVIRONMENTAL EXPRESS INC | Account: Check Payment Curr Display Supplier Add Site Payment Amount 205.30 3,465.39 1,528.80 225.00 1,265.94 10,050.00 352.06 | ing AP and PR Page: ency: USD (US Dollar) ress: No Cleared Date Cleared Amount | Status Status Negotiable Negotiable Negotiable Negotiable Negotiable Negotiable |
| Payment Number Payment Docume 332870 332871 332872 332873 332874 | America N.A. Brance and Currency: USD (USD Type: All Sequence Num Date | h: Los Angeles ollar) Supplier Name | Account: Check Payment Curr Display Supplier Add Site Payment Amount 205.30 3,465.39 1,528.80 225.00 1,265.94 10,050.00 | ing AP and PR Page: ency: USD (US Dollar) ress: No Cleared Date Cleared Amount | Status Status Negotiable Negotiable Negotiable Negotiable Negotiable |
| Payment Number Payment Number Payment Docume 332870 332872 332873 332874 332875 | America N.A. Brance and Currency: USD (USD Type: All Sequence Num Date | h: Los Angeles collar) Supplier Name CREDENTIAL CHECK CORPORATION DELL MARKETING LP DEVISE ENGINEERING INC DURANCEAU CONSULTING SERVICES, DWYER INSTRUMENTS INC ENTERPRISE INFORMATION SYSTEMS INC ENVIRONMENTAL EXPRESS INC ENVIRONMENTAL RESOURCE | Account: Check Payment Curr Display Supplier Add Site Payment Amount 205.30 3,465.39 1,528.80 225.00 1,265.94 10,050.00 352.06 | ing AP and PR Page: ency: USD (US Dollar) ress: No Cleared Date Cleared Amount | Status Status Negotiable Negotiable Negotiable Negotiable Negotiable Negotiable |
| Payment Number Payment Docume 332870 332871 332872 332873 332874 332875 332876 332877 | America N.A. Brance and Currency: USD (USD Currency: USD (USD Currency: USD (USD Currency: USD Curre | h: Los Angeles collar) Supplier Name CREDENTIAL CHECK CORPORATION DELL MARKETING LP DEVISE ENGINEERING INC DURANCEAU CONSULTING SERVICES, DWYER INSTRUMENTS INC ENTERPRISE INFORMATION SYSTEMS INC ENVIRONMENTAL EXPRESS INC ENVIRONMENTAL EXPRESS INC ENVIRONMENTAL RESOURCE ASSOCIATES | Account: Check Payment Curr Display Supplier Add Site Payment Amount 205.30 3,465.39 1,528.80 225.00 1,265.94 10,050.00 352.06 137.79 | ing AP and PR Page: ency: USD (US Dollar) ress: No Cleared Date Cleared Amount | Status Status Negotiable Negotiable Negotiable Negotiable Negotiable Negotiable Negotiable Negotiable |
| Payment Number Payment Docume 332870 332871 332872 332873 332874 332875 332876 332877 | Mmerica N.A. Brance and Currency: USD (USD (USD (USD (USD (USD (USD (USD | h: Los Angeles ollar) Supplier Name | Account: Check Payment Curr Display Supplier Add Site Payment Amount 205.30 3,465.39 1,528.80 225.00 1,265.94 10,050.00 352.06 137.79 | ing AP and PR Page: ency: USD (US Dollar) ress: No Cleared Date Cleared Amount | Status Status Negotiable Negotiable Negotiable Negotiable Negotiable Negotiable Negotiable Negotiable Negotiable |
| Payment Number Payment Docume 332870 332871 332872 332873 332874 332875 332876 332877 | Mmerica N.A. Brance and Currency: USD (USD (USD (USD (USD (USD (USD (USD | h: Los Angeles collar) Supplier Name CREDENTIAL CHECK CORPORATION DELL MARKETING LP DEVISE ENGINEERING INC DURANCEAU CONSULTING SERVICES, DWYER INSTRUMENTS INC ENTERPRISE INFORMATION SYSTEMS INC ENVIRONMENTAL EXPRESS INC ENVIRONMENTAL EXPRESS INC ENVIRONMENTAL RESOURCE ASSOCIATES EVERGREEN OIL INC EVOLVE MEDIA | Account: Check Payment Curr Display Supplier Add Site Payment Amount 205.30 3,465.39 1,528.80 225.00 1,265.94 10,050.00 352.06 137.79 | ing AP and PR Page: ency: USD (US Dollar) ress: No Cleared Date Cleared Amount | Status Status Negotiable Negotiable Negotiable Negotiable Negotiable Negotiable Negotiable Negotiable |

30-AUG-12 FEDEX 30-AUG-12 FIRST CHOICE 633.48 814.50 332881 Negotiable SERVICES FISHER SCIENTIFIC COMPANY LLC 2,287.87 332882 30-AUG-12 Negotiable 332883 30-AUG-12 FLEET SOLUTIONS 25.00 Negotiable LLC FORTIS RESOURCE 2,253.60 332884 30-AUG-12 Negotiable PARTNERS INC
30-AUG-12 GOLDMAN, SACHS & 19,920.55 332885 Negotiable 30-AUG-12 GRAINGER Negotiable 332886 407.12 332887 30-AUG-12 GRAYBAR ELECTRIC 562.59 Negotiable COMPANY HAMADANI, FRANK 332888 30-AUG-12 970.88 Negotiable HAMILTON, KURT HARRINGTON 332890 30-AUG-12 252,61 Negotiable INDUSTRIAL PLASTICS LLC HARTFORD LIFE AND 332891 30-AUG-12 153.62 Negotiable ACCIDENT INSURANCE COMPANY 332892 30-AUG-12 HILL BROTHERS 7,046.24 Negotiable CHEMICAL COMPANY 30-AUG-12 HOME DEPOT USA INC 332893 1,314.88 Negotiable Payment Register For 01-AUG-12 To 31-AUG-12 Report Dageles
Account: Checking AP and PR
Payment Currency: USD (US Dollar) Report Date: 17-SEP-2012 14:47 Branch : Los Angeles BANK: Bank of America N.A. Page: 31 Bank Account Currency: USD (US Dollar) Payment Type: All Display Supplier Address: No

D-18

Cleared

Cleared Amount

Payment Amount Date

Supplier Name

Payment Number Sequence Num Date

Status

| zajmone zoodmi | ent : IRWD CHEC | CK | | | | |
|--------------------------------------------------------------------------------------------------------------------------------------------------------------------------------------------------------------------------------------------------------------------------------------------------------------------------------------------------------------------------------------------------------------------------------------------------------------------------------------------------------------------------------------------------------------------------------------------------------------------------------------------------------------------------------------------------------------------------------------------------------------------------------------------------------------------------------------------------------------------------------------------------------------------------------------------------------------------------------------------------------------------------------------------------------------------------------------------------------------------------------------------------------------------------------------------------------------------------------------------------------------------------------------------------------------------------------------------------------------------------------------------------------------------------------------------------------------------------------------------------------------------------------------------------------------------------------------------------------------------------------------------------------------------------------------------------------------------------------------------------------------------------------------------------------------------------------------------------------------------------------------------------------------------------------------------------------------------------------------------------------------------------------------------------------------------------------------------------------------------------------|--------------------------------------------------------------------------------------------------------------------------------------------------------------------------------------------------------------------------------------------------------------------------------------------------------------------------------------------------------------------------------------------------------------------------------------------------------------------------------------------------------------------------------------------------------------------------------------------------------------------------------------------------------------------------------------------------------------------------------------------------------------------------------------------------------------------------------------------------------------------------------------------------------------------------------------------------------------------------------------------------------------------------------------------------------------------------------------------------------------------------------------------------------------------------------------------------------------------------------------------------------------------------------------------------------------------------------------------------------------------------------------------------------------------------------------------------------------------------------------------------------------------------------------------------------------------------------------------------------------------------------------------------------------------------------------------------------------------------------------------------------------------------------------------------------------------------------------------------------------------------------------------------------------------------------------------------------------------------------------------------------------------------------------------------------------------------------------------------------------------------------|---------------------------------------------------------------------------------------------------------------------------------------------------------------------------------------------------------------------------------------------------------------|--------------------------------------------------------------------------------------------------------------------------------------------------------------------------------------------------------------------------------------------------------------------------------------------------------------------------------------------------------------------------------------------------------------------------------------------------------------------------------------------------------------------------------------------------------------------------------------------------------------------------------------------------------------------------------------------------------------------------------------------------------------------------------------------------------------------------------------------------------------------------------------------------------------------------------------------------------------------------------------------------------------------------------------------------------------------------------------------------------------------------------------------------------------------------------------------------------------------------------------------------------------------------------------------------------------------------------------------------------------------------------------------------------------------------------------------------------------------------------------------------------------------------------------------------------------------------------------------------------------------------------------------------------------------------------------------------------------------------------------------------------------------------------------------------------------------------------------------------------------------------------------------------------------------------------------------------------------------------------------------------------------------------------------------------------------------------------------------------------------------------------|--------------------------------------------------------------------------------------------------------------------------------------------------------------------------------------------------------------------------------------------------------------------------------|-----------------------------------------------------------------------------------|-----------------------------------------------------------------------------------------------------------------------------------------------------------------------------------------------------------------------------------------------------------------------------------------------------------------------------------------------------------------------------------------|
| 332894 | 3 | 30-AUG-12 | HYDRO-SCAPE PRODUCTS INC | 407.40 | | Negotiable |
| 332895 | 3 | 30-AUG-12 | IDEXX | 5,220.49 | | Negotiable |
| 332896 | 3 | 30-AUG-12 | DISTRIBUTION, INC | 110.06 | | Negotiable |
| 332897 | 3 | 30-AUG-12 | SUPPLY CO INTILO, TALIYE | 32.22 | | Negotiable |
| 332898 | | | IRVINE PIPE & SUPPLY INC | 2,390.13 | | Negotiable |
| 332899 | 3 | 30-AUG-12 | IRWD-PETTY CASH CUSTODIAN | 759.55 | | Negotiable |
| 332900 | 3 | 30-AUG-12 | KILL-N-BUGS TERMITE AND PEST CONTROL SERVICES | 1,975.00 | | Negotiable |
| 332901 | | | KONECRANES INC | 750.00 | | Negotiable |
| 332902 332903 | | 30-AUG-12 | KS DIRECT LLC L&S CONSTRUCTION | 1,044.10 20,114.00 | | Negotiable Negotiable |
| 332904 | | | INC LGC GEOTECHNICAL, | 2,470.00 | | Negotiable |
| | | | INC. | | | |
| 332905 | | | MADDAUS, WILLIAM O. | 1,700.00 | | Negotiable |
| 332906 332907 | | | MARTIN, ANDREW MARVIN GARDENS LLC | 43.45 2,593.70 | | Negotiable Negotiable |
| 332908 | | | MC MASTER CARR SUPPLY CO | 485.92 | | Negotiable |
| 332909 | 3 | 30-AUG-12 | MCCROMETER, INC. | 2,514.40 | | Negotiable |
| 332910 | 3 | 30-AUG-12 | MERCHANTS LANDSCAPE SERVICES INC | 622.46 | | Negotiable |
| 332911 | 3 | 30-AUG-12 | | 563.36 | | Negotiable |
| 332912 | | | MK POWER LLC | 2,400.00 | | Negotiable |
| 332913 | 3 | 30-AUG-12 | NATIONAL READY MIXED CONCRETE CO | 13,845.57 | | Negotiable |
| 332914 | 3 | 30-AUG-12 | NEWPORT REAL ESTATE SERVICES | 26,514.57 | | Negotiable |
| 332915 | 3 | 30-AUG-12 | INC NEWPORT WINDOW MAINTENANCE INC | 2,314.00 | | Negotiable |
| 332916 332917 | | | NINYO & MOORE NMG GEOTECHNICAL | 6,530.62 58,941.68 | | Negotiable Negotiable |
| | | | INC | | | |
| | | | OLIN CORPORATION ON ASSIGNMENT LAB SUPPORT | 10,172.60 1,244.80 | | Negotiable Negotiable |
| RWD Ledger BANK: Bank of A Bank Accor | 5 | 30-AUG-12 Branc | ON ASSIGNMENT LAB SUPPORT Payment 1 ch : Los Angeles | 1,244.80 Register For 01-AUG-12 To Account: Check | ing AP and PR Page: ency: USD (US Dollar) | Negotiable |
| 332919 RWD Ledger BANK: Bank of Bank Acco | America N.A. int Currency: U Type: All Sequence Num I | 30-AUG-12 Brand USD (US I | ON ASSIGNMENT LAB SUPPORT Payment ! th : Los Angeles bollar) | 1,244.80 Register For 01-AUG-12 To Account: Check Payment Curr Display Supplier Add | ing AP and PR Page: ency: USD (US Dollar) ress: No Cleared Date Cleared Amount | Negotiable -SEP-2012 14: 32 |
| 332919 RWD Ledger BANK: Bank of i Bank Acco Payment | America N.A. unt Currency: U Type: All Sequence Num I | Branc Branc USD (US I | ON ASSIGNMENT LAB SUPPORT Payment ! th : Los Angeles bollar) | 1,244.80 Register For 01-AUG-12 To Account: Check Payment Curr Display Supplier Add | ing AP and PR Page: ency: USD (US Dollar) ress: No Cleared Date Cleared Amount | Negotiable -SEP-2012 14: 32 Statu |
| 332919 RWD Ledger BANK: Bank of A Bank Accoo Payment ayment Number Payment Docum | America N.A. int Currency: U Type: All Sequence Num I | Brand Brand USD (US I Date | ON ASSIGNMENT LAB SUPPORT Payment th : Los Angeles bollar Supplier Name | 1,244.80 Register For 01-AUG-12 To Account: Check Payment Curr Display Supplier Add | ing AP and PR Page: ency: USD (US Dollar) ress: No Cleared Date Cleared Amount | Negotiable -SEP-2012 14: 32 Statu |
| RWD Ledger BANK: Bank of i Bank Accol Payment ayment Number Payment Docume 332920 | America N.A. unt Currency: U Type: All Sequence Num I | Brand USD (US I | ON ASSIGNMENT LAB SUPPORT Payment ! th : Los Angeles bollar) | 1,244.80 Register For 01-AUG-12 To Account: Check Payment Curr Display Supplier Add | ing AP and PR Page: ency: USD (US Dollar) ress: No Cleared Date Cleared Amount | Negotiable -SEP-2012 14: 32 Statu |
| 332919 RWD Ledger BANK: Bank of Eank According Fayment ayment Number Payment Docume 332920 | America N.A. unt Currency: U Type: All Sequence Num I | Brand USD (US I | ON ASSIGNMENT LAB SUPPORT Payment th : Los Angeles bollar Supplier Name ONESOURCE DISTRIBUTORS LLC | 1,244.80 Register For 01-AUG-12 To Account: Check Payment Curr Display Supplier Add Site Payment Amount | ing AP and PR Page: ency: USD (US Dollar) ress: No Cleared Date Cleared Amount | Negotiable -SEP-2012 14: 32 Statu Negotiable |
| RWD Ledger BANK: Bank of a Bank Acco Payment ayment Number Payment Docum 332920 332921 332922 | America N.A. unt Currency: U Type: All Sequence Num I | Branc USD (US I Date CK 30-AUG-12 30-AUG-12 30-AUG-12 | ON ASSIGNMENT LAB SUPPORT Payment ! Ch : Los Angeles Collar) Supplier Name ONESOURCE DISTRIBUTORS LLC ORANGE COUNTY BUSINESS COUNCIL ORANGE COUNTY FIRE AUTHORITY ORDONEZ, BERNIE | 1,244.80 Register For 01-AUG-12 To Account: Check Payment Curr Display Supplier Add Site Payment Amount 639.67 3,500.00 2,238.00 2,969.70 | ing AP and PR Page: ency: USD (US Dollar) ress: No Cleared Date Cleared Amount | Negotiable -SEP-2012 14: 32 Statu Negotiable Negotiable Negotiable Negotiable |
| 332919 RWD Ledger BANK: Bank of Bank Accor Payment Payment Number Payment Docume 332920 332921 332922 332923 332924 | America N.A. int Currency: U Type: All Sequence Num I | Branc USD (US I Date CK 30-AUG-12 30-AUG-12 30-AUG-12 30-AUG-12 | ON ASSIGNMENT LAB SUPPORT Payment th : Los Angeles bollar Supplier Name ONESOURCE DISTRIBUTORS LLC ORANGE COUNTY BUSINESS COUNCIL ORANGE COUNTY FIRE AUTHORITY ORDONEZ, BERNIE PACIFIC COAST BOLT CORP | 1,244.80 Register For 01-AUG-12 To Account: Check Payment Curr Display Supplier Add Site Payment Amount 639.67 3,500.00 2,238.00 2,969.70 3,568.20 | ing AP and PR Page: ency: USD (US Dollar) ress: No Cleared Date Cleared Amount | Negotiable -SEP-2012 14: 32 Statu Negotiable Negotiable Negotiable Negotiable |
| 332919 RWD Ledger BANK: Bank of in Bank According to Bank Accordi | America N.A. unt Currency: U Type: All Sequence Num I | Branc USD (US I Date CK 30-AUG-12 30-AUG-12 30-AUG-12 30-AUG-12 30-AUG-12 | ON ASSIGNMENT LAB SUPPORT Payment I th: Los Angeles Sollar) Supplier Name ONESOURCE DISTRIBUTORS LLC ORANGE COUNTY BUSINESS COUNCIL ORANGE COUNTY FIRE AUTHORITY ORDONEZ, BERNIE PACIFIC COAST BOLT CORP PACIFIC RESOURCE RECOVERY | 1,244.80 Register For 01-AUG-12 To Account: Check Payment Curr Display Supplier Add Site Payment Amount 639.67 3,500.00 2,238.00 2,969.70 3,568.20 834.30 | ing AP and PR Page: ency: USD (US Dollar) ress: No Cleared Date Cleared Amount | Negotiable -SEP-2012 14: 32 Statu Negotiable Negotiable Negotiable Negotiable Negotiable Negotiable |
| 332919 RWD Ledger BANK: Bank of a Bank Accor Payment ayment Number Payment Docume 332920 332921 332922 332924 332925 332926 | America N.A. int Currency: U Type: All Sequence Num I | Branc USD (US I Date | ON ASSIGNMENT LAB SUPPORT Payment The control of | 1,244.80 Register For 01-AUG-12 To Account: Check Payment Curr Display Supplier Add Site Payment Amount 639.67 3,500.00 2,238.00 2,969.70 3,568.20 834.30 37,845.90 | ing AP and PR Page: ency: USD (US Dollar) ress: No Cleared Date Cleared Amount | Negotiable -SEP-2012 14: 32 Statu Negotiable Negotiable Negotiable Negotiable Negotiable Negotiable Negotiable |
| 332919 RWD Ledger BANK: Bank of Bank Accor Payment ayment Number Payment Docume 332920 332921 332922 332924 332925 332926 332927 | America N.A. unt Currency: Unit Curr | Branc USD (US I Date | ON ASSIGNMENT LAB SUPPORT Payment 1 th: Los Angeles Collar) Supplier Name ONESOURCE DISTRIBUTORS LLC ORANGE COUNTY BUSINESS COUNCIL ORANGE COUNTY FIRE AUTHORITY ORDONEZ, BERNIE PACIFIC COAST BOLT CORP PACIFIC RESOURCE RECOVERY PAULUS ENGINEERING INC PAYNE & FEARS LLP | 1,244.80 Register For 01-AUG-12 To Account: Check Payment Curr Display Supplier Add Site Payment Amount 639.67 3,500.00 2,238.00 2,969.70 3,568.20 834.30 37,845.90 17,822.50 | ing AP and PR Page: ency: USD (US Dollar) ress: No Cleared Date Cleared Amount | Negotiable -SEP-2012 14: 32 Statu Negotiable Negotiable Negotiable Negotiable Negotiable Negotiable Negotiable Negotiable |
| 332919 RWD Ledger BANK: Bank of a Bank Accoording to the second | America N.A. int Currency: U Type: All Sequence Num I | Branc USD (US I Date CK 30-AUG-12 30-AUG-12 30-AUG-12 30-AUG-12 30-AUG-12 30-AUG-12 30-AUG-12 30-AUG-12 | ON ASSIGNMENT LAB SUPPORT Payment The state of the stat | 1,244.80 Register For 01-AUG-12 To Account: Check Payment Curr Display Supplier Add Site Payment Amount 639.67 3,500.00 2,238.00 2,969.70 3,568.20 834.30 37,845.90 | ing AP and PR Page: ency: USD (US Dollar) ress: No Cleared Date Cleared Amount | Negotiable -SEP-2012 14: 32 Statu Negotiable Negotiable Negotiable Negotiable Negotiable Negotiable Negotiable |
| 332919 RWD Ledger BANK: Bank of in Bank According to the Bank Acc | America N.A. unt Currency: U Type: All Sequence Num I | Date Date CK 30-AUG-12 30-AUG-12 30-AUG-12 30-AUG-12 30-AUG-12 30-AUG-12 30-AUG-12 30-AUG-12 30-AUG-12 30-AUG-12 | ON ASSIGNMENT LAB SUPPORT Payment) Ch: Los Angeles Collar) Supplier Name ONESOURCE DISTRIBUTORS LLC ORANGE COUNTY BUSINESS COUNCIL ORANGE COUNTY FIRE AUTHORITY ORDONEZ, BERNIE PACIFIC COAST BOLT CORP PACIFIC COAST BOLT CORP PACIFIC RESOURCE RECOVERY PAULUS ENGINEERING INC PAYNE & FEARS LLP PIPER, G DAVID PONTON INDUSTRIES INC PRE-PAID LEGAL | 1,244.80 Register For 01-AUG-12 To Account: Check Payment Curr Display Supplier Add Site Payment Amount 639.67 3,500.00 2,238.00 2,969.70 3,568.20 834.30 37,845.90 17,822.50 1,398.20 | ing AP and PR Page: ency: USD (US Dollar) ress: No Cleared Date Cleared Amount | Negotiable -SEP-2012 14: 32 Statu Negotiable Negotiable Negotiable Negotiable Negotiable Negotiable Negotiable Negotiable |
| 332919 RWD Ledger BANK: Bank of in Bank According to the Bank Acc | America N.A. int Currency: U Type: All Sequence Num I | Branc USD (US I Date CK 30-AUG-12 | ON ASSIGNMENT LAB SUPPORT Payment) Ch: Los Angeles Collar) Supplier Name ONESOURCE DISTRIBUTORS LLC ORANGE COUNTY BUSINESS COUNCIL ORANGE COUNTY FIRE AUTHORITY ORDONEZ, BERNIE PACIFIC COAST BOLT CORP PACIFIC COAST BOLT CORP PACIFIC RESOURCE RECOVERY PAULUS ENGINEERING INC PAYNE & FEARS LLP PIPER, G DAVID PONTON INDUSTRIES INC PREPAID LEGAL SERVICES INC PRECISION GRADING | 1,244.80 Register For 01-AUG-12 To Account: Check Payment Curr Display Supplier Add Site Payment Amount 639.67 3,500.00 2,238.00 2,969.70 3,568.20 834.30 37,845.90 17,822.50 1,398.20 364.44 | ing AP and PR Page: ency: USD (US Dollar) ress: No Cleared Date Cleared Amount | Negotiable -SEP-2012 14: 32 Statu Negotiable |
| 332919 RWD Ledger BANK: Bank of a Bank Accor Payment Number Payment Docume 332920 332921 332922 332923 332924 332925 332926 332927 332928 332929 332930 | America N.A. Int Currency: U Type: All Sequence Num I | Branc USD (US I Date | ON ASSIGNMENT LAB SUPPORT Payment The support The supp | 1,244.80 Register For 01-AUG-12 To Account: Check Payment Curr Display Supplier Add Site Payment Amount 639.67 3,500.00 2,238.00 2,969.70 3,568.20 834.30 37,845.90 17,822.50 1,398.20 364.44 1,490.67 | ing AP and PR Page: ency: USD (US Dollar) ress: No Cleared Date Cleared Amount | Negotiable -SEP-2012 14: 32 Statu Negotiable |
| 332919 RWD Ledger BANK: Bank of Early According to Payment Payment Number Payment Docume 332920 332921 332922 332924 332925 332926 332927 332928 332929 332930 332931 | America N.A. unt Currency: U Type: All Sequence Num I | Branc USD (US I Date ———————————————————————————————————— | ON ASSIGNMENT LAB SUPPORT Payment) Ch: Los Angeles Collar) Supplier Name ONESOURCE DISTRIBUTORS LLC ORANGE COUNTY BUSINESS COUNCIL ORANGE COUNTY FIRE AUTHORITY ORDONEZ, BERNIE PACIFIC COAST BOLT CORP PACIFIC COAST BOLT CORP PACIFIC RESOURCE RECOVERY PAULUS ENGINEERING INC PAYNE & FEARS LLP PIPER, G DAVID PONTON INDUSTRIES INC PRECISION GRADING & EXCAVATING PRECISION GRADING & EXCAVATING PRIORITY MAILING SYSTEMS LLC PSB THE MARKETING | 1,244.80 Register For 01-AUG-12 To Account: Check Payment Curr Display Supplier Add Site Payment Amount 639.67 3,500.00 2,238.00 2,969.70 3,568.20 834.30 37,845.90 17,822.50 1,398.20 364.44 1,490.67 902.39 | ing AP and PR Page: ency: USD (US Dollar) ress: No Cleared Date Cleared Amount | Negotiable -SEP-2012 14: 32 Statu Negotiable |
| 332919 RWD Ledger BANK: Bank of in Bank According to the Bank Acc | America N.A. Int Currency: U Type: All Sequence Num I ent : IRWD CHEC | Branc USD (US I Date | ON ASSIGNMENT LAB SUPPORT Payment 1 th: Los Angeles collar) Supplier Name ONESOURCE DISTRIBUTORS LLC ORANGE COUNTY BUSINESS COUNCIL ORANGE COUNTY FIRE AUTHORITY ORDONEZ, BERNIE PACIFIC COAST BOLT CORP PACIFIC RESOURCE RECOVERY PAULUS ENGINEERING INC PAYNE & FEARS LLP PIPER, G DAVID PONTON INDUSTRIES INC PRE-PAID LEGAL SERVICES INC PRECISION GRADING & EXCAVATING PRIORITY MAILING SYSTEMS LLC PSB THE MARKETING SUPERSOURCE | 1,244.80 Register For 01-AUG-12 To Account: Check Payment Curr Display Supplier Add Site Payment Amount 639.67 3,500.00 2,238.00 2,969.70 3,568.20 834.30 37,845.90 17,822.50 1,398.20 364.44 1,490.67 902.39 240.28 2,313.36 | ing AP and PR Page: ency: USD (US Dollar) ress: No Cleared Date Cleared Amount | Negotiable -SEP-2012 14: 32 Statu Negotiable |
| 332919 RWD Ledger BANK: Bank of a Bank Accoording to Payment ayment Number Payment Docume 332920 332921 332922 332924 332925 332926 332926 332927 332928 332929 332930 332931 332932 332933 332933 332934 | America N.A. Int Currency: U Type: All Sequence Num I | Branc USD (US I Date CK 30-AUG-12 30-AUG-12 30-AUG-12 30-AUG-12 30-AUG-12 30-AUG-12 30-AUG-12 30-AUG-12 30-AUG-12 30-AUG-12 30-AUG-12 30-AUG-12 30-AUG-12 30-AUG-12 30-AUG-12 30-AUG-12 30-AUG-12 | ON ASSIGNMENT LAB SUPPORT Payment) Ch: Los Angeles Collar) Supplier Name ONESOURCE DISTRIBUTORS LLC ORANGE COUNTY BUSINESS COUNCIL ORANGE COUNTY FIRE AUTHORITY ORDONEZ, BERNIE PACIFIC COAST BOLT CORP PACIFIC COAST BOLT CORP PACIFIC RESOURCE RECOVERY PAULUS ENGINEERING INC PAYNE & FEARS LLP PIPER, G DAVID PONTON INDUSTRIES INC PRE-PAID LEGAL SERVICES INC PRECISION GRADING & EXCAVATING PRIORITY MAILING SYSTEMS LLC PSB THE MARKETING SUPERSOURCE PUNTO, NATALIE REB AUTOMATION INC | 1,244.80 Register For 01-AUG-12 To Account: Check Payment Curr Display Supplier Add Site Payment Amount 639.67 3,500.00 2,238.00 2,969.70 3,568.20 834.30 37,845.90 17,822.50 1,398.20 364.44 1,490.67 902.39 240.28 2,313.36 46.71 500.00 | ing AP and PR Page: ency: USD (US Dollar) ress: No Cleared Date Cleared Amount | Negotiable -SEP-2012 14: 32 Statu Negotiable |
| 332919 RWD Ledger BANK: Bank of in Bank Accolor Payment Payment Number Payment Docume 332920 332921 332922 332924 332925 332926 332926 332927 332928 332929 332930 332931 332931 332932 332933 332934 332935 332936 | America N.A. unt Currency: U Type: All Sequence Num I ent : IRWD CHEC | Branc USD (US I Date | ON ASSIGNMENT LAB SUPPORT Payment 1 th: Los Angeles collar) Supplier Name ONESOURCE DISTRIBUTORS LLC ORANGE COUNTY BUSINESS COUNCIL ORANGE COUNTY FIRE AUTHORITY ORDONEZ, BERNIE PACIFIC COAST BOLT CORP PACIFIC RESOURCE RECOVERY PAULUS ENGINEERING INC PAYNE & FEARS LLP PIPER, G DAVID PONTON INDUSTRIES INC PRE-PAID LEGAL SERVICES INC PRE-PAID LEGAL SERVICES INC PRECISION GRADING & EXCAVATING PRIORITY MAILING SYSTEMS LLC PSB THE MARKETING SUPERSOURCE PUNTO, NATALIE R&B AUTOMATION INC REF CONSULTING | 1,244.80 Register For 01-AUG-12 To Account: Check Payment Curr Display Supplier Add Site Payment Amount 639.67 3,500.00 2,238.00 2,969.70 3,568.20 834.30 37,845.90 17,822.50 1,398.20 364.44 1,490.67 902.39 240.28 2,313.36 46.71 500.00 5,897.95 | ing AP and PR Page: ency: USD (US Dollar) ress: No Cleared Date Cleared Amount | Negotiable -SEP-2012 14: 32 Statu Negotiable |
| 332919 RWD Ledger BANK: Bank of a Bank Accor Payment Number Payment Docume 332920 332921 332922 332924 332925 332926 332927 332928 332929 332930 332931 332931 332932 332933 332934 332935 332936 332937 | America N.A. Int Currency: U Type: All Sequence Num I | Branc USD (US I Date | ON ASSIGNMENT LAB SUPPORT Payment) Ch: Los Angeles Collar) Supplier Name ONESOURCE DISTRIBUTORS LLC ORANGE COUNTY BUSINESS COUNCIL ORANGE COUNTY FIRE AUTHORITY ORDONEZ, BERNIE PACIFIC COAST BOLT CORP PACIFIC COAST BOLT CORP PACIFIC COAST BOLT CORP PACIFIC COAST BOLT CORP PACIFIC RESOURCE RECOVERY PAULUS ENGINEERING INC PAYNE & FEARS LLP PIPER, G DAVID PONTON INDUSTRIES INC PRECISION GRADING & EXCAVATING PRECISION GRADING & EXCAVATING PRIORITY MAILING SYSTEMS LLC PSB THE MARKETING SUPERSOURCE PUNTO, NATALIE R&B AUTOMATION INC RBF CONSULTING SANTA ANA BLUE PRINT | 1,244.80 Register For 01-AUG-12 To Account: Check Payment Curr Display Supplier Add Site Payment Amount 639.67 3,500.00 2,238.00 2,969.70 3,568.20 834.30 37,845.90 17,822.50 1,398.20 364.44 1,490.67 902.39 240.28 2,313.36 46.71 500.00 5,897.95 7,757.44 | ing AP and PR Page: ency: USD (US Dollar) ress: No Cleared Date Cleared Amount | Negotiable -SEP-2012 14: 32 Statu Negotiable |
| 332919 RWD Ledger BANK: Bank of in Bank Accolor Payment Payment Number Payment Docume 332920 332921 332922 332924 332925 332926 332927 332928 332929 332930 332931 332931 332932 332933 332934 332934 332936 | America N.A. Int Currency: U Type: All Sequence Num I | Branc USD (US I Date | ON ASSIGNMENT LAB SUPPORT Payment) Ch: Los Angeles Collar) Supplier Name ONESOURCE DISTRIBUTORS LLC ORANGE COUNTY BUSINESS COUNCIL ORANGE COUNTY FIRE AUTHORITY OROONEZ, BERNIE PACIFIC COAST BOLT CORP PACIFIC COAST BOLT CORP PACIFIC RESOURCE RECOVERY PAULUS ENGINEERING INC PAYNE & FEARS LLP PIPER, G DAVID PONTON INDUSTRIES INC PRE-PAID LEGAL SERVICES INC PRECISION GRADING & EXCAVATING PRIORITY MAILING SYSTEMS LLC PSB THE MARKETING SUPERSOURCE PUNTO, NATALIE R&B AUTOMATION INC RBF CONSULTING SANTA ANA BLUE PRINT SELLERS, ALLEN | 1,244.80 Register For 01-AUG-12 To Account: Check Payment Curr Display Supplier Add Site Payment Amount 639.67 3,500.00 2,238.00 2,969.70 3,568.20 834.30 37,845.90 17,822.50 1,398.20 364.44 1,490.67 902.39 240.28 2,313.36 46.71 500.00 5,897.95 7,757.44 368.01 | ing AP and PR Page: ency: USD (US Dollar) ress: No Cleared Date Cleared Amount | Negotiable -SEP-2012 14: 32 Statu Negotiable |

| 332941 | 30-AUG-12 | CALIFORNIA EDISON | | 3,817.93 | | | Negotiable |
|---------------------------------------------------------------------------------|------------|-------------------------------------------------------|----------------|-------------------------------------|-----------------|--------------------------|--------------------------|
| 332942 | 30-AUG-12 | CALIFORNIA EDISON | | 547.00 | | | Negotiable |
| 332943 | 30-AUG-12 | COMPANY STANDARD & POOR'S FINANCIAL SERVICES | | 1,500.00 | | | Negotiable |
| 332944 IRWD Ledger | 30-AUG-12 | LLC STANEART, JEFF | | 440.00 | | | Negotiable |
| IRWD Ledger | Pranc | Payment | Register 1 | For 01-AUG-12 To | 31-AUG-12 | Report Date: 17- | SEP-2012 14:47 |
| IRWD Ledger BANK: Bank of America N.A. Bank Account Currency: Payment Type: All | USD (US D | ollar) | Dis | Payment Curre | ency: USD (U | S Dollar) | ,,, |
| Payment Number Sequence Num | Date | Supplier Name | Site | Payment Amount | Cleared Date | Cleared Amount | Status |
| Payment Document : IRWD CH | | | | | | | |
| 332945 | 30-AUG-12 | SUN-STAR ELECTRIC | | 8,096.79 | | | Negotiable |
| 332946 332947 | | SYNAGRO SOUTH, LLC T AND S LARSEN | : | 23,681.93 400.00 | | | Negotiable Negotiable |
| 332948 | 30-AUG-12 | MAINTENANCE TEKDRAULICS | | 3,966.37 | | | Negotiable |
| 332949 | | TELEDYNE LEEMAN | | 213.17 | | | Negotiable |
| 332950 | 30-AUG-12 | LABS TESTAMERICA | | 320.25 | | | Negotiable |
| 332951 | 30-AUG-12 | LABORATORIES, INC THERMX SOUTHWEST | | 13,823.53 | | | Negotiable |
| 332952 | | THYSSENKRUPP ELEVATOR | | 210.87 | | | Negotiable |
| 332953 | | TOXGUARD FLUID TECHNOLOGIES | | 1,417.90 | | | Negotiable |
| 332954 332955 | | TRANSCAT, INC TRENCH SHORING COMPANY | | 2,612.51 768.86 | | | Negotiable Negotiable |
| 332956 | 30-AUG-12 | TROPICAL PLAZA NURSERY INC | | 15,832.59 | | | Negotiable |
| 332957 | 30-AUG-12 | TRUGREEN LANDCARE | | 5,815.58 | | | Negotiable |
| 332958 | | UNITED PARCEL SERVICE INC | | 100.72 | | | Negotiable |
| 332959 | | UNITED PARTITION SYSTEMS INC | | 2,691.98 | | | Negotiable |
| 332960 332961 | | UNIVAR USA INC US PEROXIDE LLC | | 9,500.97 12,470.22 | | | Negotiable Negotiable |
| 332962 | | VERIZON CALIFORNIA | 1 | 87.17 | | | Negotiable |
| 332963 | | VERIZON WIRELESS SERVICES LLC | | 6,369.01 | | | Negotiable |
| 332964 | | VULCAN MATERIALS COMPANY | | 2,971.67 | | | Negotiable |
| 332965 332966 | | VWR INTERNATIONAL, LLC | | 1,321.06 | | | Negotiable |
| 332967 | | W.M. LYLES CO WASTE MANAGEMENT OF ORANGE COUNTY | | 862,801.83 1,920.47 | | | Negotiable Negotiable |
| 332968 | 30-AUG-12 | | | 1,779.80 | | | Negotiable |
| 332969 | 30-AUG-12 | WECK LABORATORIES | | 4,064.00 | | | Negotiable |
| 332970 | 30-AUG-12 | WEST COAST SAND & GRAVEL INC. | | 1,056.37 | | | Negotiable |
| 332971 | 30-AUG-12 | ZDROJEWSKI, MARK | | 31.05 | | | Negotiable |
| IRWD Ledger BANK: Bank of America N.A. | Branc | | | For 01-AUG-12 To Account: Checki | | Report Date: 1/ Page: | |
| Bank Account Currency: Payment Type: All | | | | | ency: USD () | JS Dollar) | , |
| Payment Number Sequence Num | Date | Sunnlier Name | Site | Payment Amount | Cleared | Cleared Amount | Status |
| Payment Document : IRWD CH | | | AT C | Amount | | Cleared Willouit | |
| - | | | | | | | |
| | | ument Subtotal: | | 11,742,577.14 | | | |
| Payment Document : IRWD Wi | re | | | | | | |
| 9549 | 08-AUG-12 | YORK INSURANCE SERVICES GROUP INC | PAY | 2,103.00 | | | Negotiable |
| 9550 | 10-AUG-12 | - CA INTERNAL REVENUE | FRESNO | 148,478.44 | | | Negotiable |
| 9551 | 10-AUG-12 | SERVICE FRANCHISE TAX | SACRAMENT | 0 41,590.66 | | | Negotiable |
| 9552 | 10-AUG-12 | BOARD EMPLOYMENT DEVELOPMENT | W SACRAMENT | 9,331.89 | | | Negotiable |
| 9553 | 10-AUG-12 | DEPARTMENT WILLIAMS, TWYLA | | 1,158.79 | | | Negotiable |
| | | | | | | | |

| 9554 | | 10-AUG-12 | CALIFORNIA DEPARTMENT OF CHILD SUPPORT | SACRAMENTO | 1,954.76 | | | Negotiable |
|-------------------------------------------|---------------------------------------|------------------------|-----------------------------------------------------------------|-----------------------------------|--------------------------------------------------|--------------------------------------|--------------------------------------|--------------------------|
| 9555 | | 10-AUG-12 | SERVICES EMPLOYEE BENEFIT | PAY | 11,710.67 | | | Negotiable |
| 9556 | | 10-AUG-12 | SPECIALIST, INC GREAT WEST | DENVER | 79,843.30 | | | Negotiable |
| 9557 9558 | | 10-AUG-12 | | SACRAMENTO | 78,613.85 | | | Negotiable Negotiable |
| 9559 | | | MARKETS INC. BANK OF NEW YORK MELLON TRUST | | 3,878.88 | | | Negotiable |
| 9560 | | 13-AUG-12 | COMPANY NA SUMITOMO MITSUI | | 5,871.15 | | | Negotiable |
| 9561 | | 13-AUG-12 | BANKING CORPORATIONAL | | 6,971.32 | | | Negotiable |
| 9562 | | 13-AUG-12 | ASSOCIATION BANK OF AMERICA MERRILL LYNCH | PAY | 10,122.97 | | | Negotiable |
| 9563 | | 13-AUG-12 | BANK OF NEW YORK MELLON TRUST | PAY | 7,037.35 | | | Negotiable |
| 9564 | | 13-AUG-12 | COMPANY NA BANK OF NEW YORK MELLON TRUST | PAY | 4,691.77 | | | Negotiable |
| 9565 | | 13-AUG-12 | COMPANY NA SUMITOMO MITSUI | | 2,028.06 | | | Negotiable |
| 9566 | | 13-AUG-12 | BANKING CORPORAION BANK OF NEW YORK MELLON TRUST | | 1,100,086.86 | | | Negotiable |
| | | | COMPANY NA | | | | | |
| IRWD Ledger BANK: Bank of Bank Acco | America N.A. | Branc USD (US D | Payment ch : Los Angeles collar) | Register For | 01-AUG-12 To Account: Checki Payment Curre | 31-AUG-12 ing AP and ency: USD | Report Date: 17 PR Page: (US Dollar) | -SEP-2012 14:47 35 |
| Payment | Type: All | | | Displa | ay Supplier Addı | ress: No | | |
| Davest Worker | C N | D-4- | Constitution Name | Gi ba | | Cleared | Classed Brount | Status |
| | | | Supplier Name | | Payment Amount | | Cleared Amount | Status |
| rayment bocum | tent . INND NI. | Le | | | | | | |
| 9567 9568 | | | CALPERS YORK INSURANCE SERVICES GROUP INC | SACRAMENTO PAY C | 316,242.55 4,156.74 | | | Negotiable Negotiable |
| 9569 | | 23-AUG-12 | - CA INTERNAL REVENUE | FRESNO | 134,900.99 | | | Negotiable |
| 9570 | | 23-AUG-12 | SERVICE FRANCHISE TAX BOARD | SACRAMENTO | 37,501.99 | | | Negotiable |
| 9571 | | 23-AUG-12 | EMPLOYMENT DEVELOPMENT DEPARTMENT | W SACRAMENTO | 8,952.56 | | | Negotiable |
| 9572 9573 | | | WILLIAMS, TWYLA CALIFORNIA DEPARTMENT OF CHILD SUPPORT SERVICES | PARKER SACRAMENTO | 1,158.79 1,991.98 | | | Negotiable Negotiable |
| 9574 | | 23-AUG-12 | EMPLOYEE BENEFIT SPECIALIST, INC | PAY | 10,843.36 | | | Negotiable |
| 9575 | | | GREAT WEST | DENVER | 77,468.76 | | | Negotiable |
| 9576 9577 | | 23-AUG-12 24-AUG-12 | MUNICIPAL WATER DISTRICT OF ORANG | SACRAMENTO FOUNTAIN EVALLEY | 76,686.30 1,947,109.77 | | | Negotiable Negotiable |
| 9578 | | 24-AUG-12 | COUNTY GREAT WEST | DENVER | 3.45 | | | Negotiable |
| 9579 | | | YORK INSURANCE SERVICES GROUP IN | PAY | 202.57 | | | Negotiable |
| 9580 | | 27-AUG-12 | - CA J.R. FILANC CONSTRUCTION | ESCONDIDO | 1,169,028.35 | | | Negotiable |
| 9581 | | 28-AUG-12 | COMPANY INC. BANK OF AMERICA MERRILL LYNCH | PAY | 295.00 | | | Negotiable |
| 9582 | | 28-AUG-12 | BANK OF NEW YORK MELLON TRUST | LOS ANGELES | 1,000.00 | | | Negotiable |
| 9583 | | 29-AUG-12 | COMPANY NA YORK INSURANCE SERVICES GROUP INC | PAY C | 6,108.04 | | | Negotiable |
| 9584 | | 29-AUG-12 | - CA BANK OF NEW YORK MELLON TRUST | NEWARK | 133.33 | | | Negotiable |
| 9585 | | 30-AUG-12 | COMPANY NA BANK OF NEW YORK MELLON TRUST | LOS ANGELES | 1,843,950.00 | | | Negotiable |
| | | Branc | h : Los Angeles | Register For | 01-AUG-12 To Account: Checki | ing AP and | | '-SEP-2012 14:47 36 |
| Bank Acco | America N.A. ount Currency: Type: All | | Oollar) | Displa | ay Supplier Addı | | | |
| BANK: Bank of Bank Acco | unt Currency: | | ollar) | Displa | | | | |

| | 8,846,446.06 | 8,840 | Document Subtotal: | Payment | |
|---------------------------------|-----------------------------------------|------------------------------------------|----------------------|---------------------|-----|
| | 0,589,023.20 | | : Account Subtotal : | Bank | |
| 189 2899 3896 682 2 3 4 5 5 5 5 | 20,589,023.20 | | Report Total: | Report Count : 1013 | Rep |
| | = ===================================== | == = = = = = = = = = = = = = = = = = = = | = | | |
| | *** | *** End of Report *** | | | |

September 24, 2012 2012

Prepared by: K. Lew/M. Cortez

Submitted by: K. Burton

Approved by: Paul Cook

CONSENT CALENDAR

REIMBURSEMENT AGREEMENT WITH SHEA BAKER RANCH ASSOCIATES

SUMMARY:

Shea Baker Ranch Associates (Shea Baker) is beginning development of Shea Baker Ranch which includes the construction of streets, storm drains, domestic water, sewer, and recycled water improvements. Staff recommends that the Board authorize the General Manager to execute a Reimbursement Agreement (RA) with Shea Baker for construction of IRWD's capital facilities for a total estimated cost of \$647,900,

BACKGROUND:

Shea Baker has requested that IRWD enter into a RA for construction of IRWD capital facilities for the Shea Baker Ranch development. Shea Baker Ranch is bound by Rancho Parkway to the north, Bake Parkway to the east, Commercentre Drive to the south, and the City of Lake Forest boundary to the west. Shea Baker is moving forward with backbone improvements which are shown in the location map as provided in Exhibit "A". The capital facilities consist of approximately 4,300 LF of 12-inch domestic water pipeline, 3,300 LF of 16-inch domestic water pipeline, 700 LF of 6-inch recycled water pipeline, 5,700 LF of 8-inch recycled water pipeline, and 1,500 LF of 12-inch recycled water pipeline. The total estimated construction cost for these capital improvements is \$647,900. Shea Baker anticipates starting grading in September 2012, with capital facilities construction beginning in February 2013.

The terms of the Shea Baker RA are substantially the same as IRWD's RAs with the Irvine Community Development Company and Heritage Fields El Toro. The proposed RA has been reviewed by IRWD's legal counsel and is provided as Exhibit "B". The required IRWD domestic water, sewer, and recycled water capital facilities are documented in the Lake Forest Area Sub-Area Master Plan (prepared in October 2010) and shown in the system maps as provided in Exhibit "C".

FISCAL IMPACTS:

Projects 11562 (1189) and 31562 (1517) for Lake Forest domestic water and recycled water improvements are included in the FY 2012-13 Capital Budget. Expenditure Authorizations for the projects will be requested at the time of construction award.

ENVIRONMENTAL COMPLIANCE:

Activities such as executing reimbursement agreements are not subject to the California Environmental Quality Act (CEQA) as authorized under the California Code of Regulations, Title 14, Chapter 3, Section 15061 (b) (3), in that CEQA applies only to projects which have the potential for causing a significant effect on the environment.

Consent Calendar: Reimbursement Agreement with Shea Baker Ranch Associates September 24, 2012
Page 2

Construction of capital domestic water, sewer, and recycled water facilities for the Shea Baker Ranch Project is subject to CEQA. In conformance with the California Code of Regulations Title 14, Chapter 3, Article 7 a Supplemental Environmental Impact Report was certified by the City of Lake Forest on May 15, 2012 (2004071039).

COMMITTEE STATUS:

This item was reviewed at the Engineering and Operations Committee on September 18, 2012.

RECOMMENDATION:

THAT THE BOARD AUTHORIZE THE GENERAL MANAGER TO EXECUTE A REIMBURSEMENT AGREEMENT WITH SHEA BAKER RANCH ASSOCIATES FOR THE CONSTRUCTION OF CAPITAL FACILITIES FOR A TOTAL ESTIMATED COST OF \$647,900.

LIST OF EXHIBITS:

Exhibit "A" - Shea Baker Ranch Location Map

Exhibit "B" – Reimbursement Agreement between IRWD and Shea Baker Ranch Associates for the Construction of Capital Facilities

Exhibit "C" - Lake Forest Area Sub-Area Master Plan System Maps

EXHIBIT "A" SHEA BAKER RANCH ASSOCIATES CAPITAL FACILITIES avision binasimid CAPITAL RECYCLED WATER (LF-B) CAPITAL DOMESTIC WATER (LF3R) CAPITAL RECYCLED WATER (LF-C) CAPITAL DOMESTIC WATER (LF2) COMMERCENTRE DRIVE LEGEND

| | | | , |
|--|--|--|---|
| | | | |
| | | | |
| | | | |

EXHIBIT "B"

REIMBURSEMENT AGREEMENT BETWEEN IRVINE RANCH WATER DISTRICT AND SHEA BAKER RANCH ASSOCIATES FOR CONSTRUCTION OF CAPITAL FACILITIES

This Agreement is made and entered into as of this _____ day of ______, 2012, by and between IRVINE RANCH WATER DISTRICT, a California water district formed and existing pursuant to the California Water District Law of the State of California, hereinafter referred to as "DISTRICT," and SHEA BAKER RANCH ASSOCIATES, a California Limited Liability Company, hereinafter referred to as "BUILDER."

WITNESSETH:

WHEREAS, BUILDER proposes to construct street and utility improvements within "A" Street between Alton Parkway and Dimension Drive, "B" Street between Alton Parkway and Dimension Drive, Dimension Drive between Bake Parkway and "A" Street, Rancho Parkway between Alton Parkway and Station 26+50, Baffin Bay Drive between "B" Street and Bake Parkway, and Lot 647 between "A" Street and Rancho Parkway (the "Project"), within the jurisdictional boundaries of DISTRICT and the City of Lake Forest; and

WHEREAS, prior to or in conjunction with BUILDER's construction of the Project, IRWD desires to construct, within or adjacent to the street improvements that comprise the Project, the following capital facilities and appurtenances thereto: approximately 4,300 lineal feet (LF) of 12-inch domestic water pipeline, 3,300 lineal feet (LF) of 16-inch domestic water pipeline, 700 LF of 6-inch recycled water pipeline, 5,700 LF of 8-inch recycled water pipeline and 1,500 LF of 12-inch recycled water pipeline as depicted on Exhibit "A" attached hereto incorporated by reference herein (hereinafter referred to as the "IRWD FACILITIES"); and

WHEREAS, the parties have determined that it would be more expedient for BUILDER to construct the IRWD FACILITIES rather than for DISTRICT to do so; and

WHEREAS, DISTRICT is amenable to the design and construction of the IRWD FACILITIES by BUILDER, at the cost of BUILDER, which cost is to be reimbursed by DISTRICT; and

WHEREAS, except as otherwise provided herein, upon the completion of the IRWD FACILITIES, the IRWD FACILITIES shall become the property of DISTRICT in accordance with the terms and conditions hereinafter set forth.

NOW, THEREFORE, the parties hereto, in consideration of the mutual promises and covenants hereinafter set forth, do agree as follows:

<u>SECTION 1</u>. <u>IRWD FACILITIES</u>. In conjunction with the Project, BUILDER agrees to initiate and diligently pursue to completion the design and construction of the IRWD FACILITIES.

SECTION 2. PLANS. BUILDER agrees that the IRWD FACILITIES shall be completed pursuant to approved project plans and specifications (the "Plans and Specifications") which shall be approved by DISTRICT and used in awarding the construction contract. Prior to commencement of preparation of the Plans and Specifications, BUILDER shall submit its design engineer's proposal for the design of the IRWD FACILITIES to DISTRICT. DISTRICT will have a period of five (5) calendar days from its receipt of such design proposal to review and either indicate its approval or request changes. BUILDER shall cause its design engineer to review and respond to any requested changes. The Plans and Specifications shall be deemed to incorporate the applicable portions of DISTRICT's latest edition of "Construction Manual for the Construction of Water, Sewer, and Recycled Water Facilities" (the "Construction Manual"). The IRWD FACILITIES shall be contracted by BUILDER together with non-reimbursable work to be completed by BUILDER within the Project pursuant to plans prepared by BUILDER's design engineer.

SECTION 3. BIDDING AND AWARD. The parties agree that the construction of the IRWD FACILITIES shall be included in BUILDER's contract(s) awarded for the Project and that the IRWD FACILITIES shall be bid as a separate item or items that can be deleted. During the bidding process, BUILDER shall deliver to IRWD one (1) complete set of the bid documents that include the IRWD FACILITIES, including all related addenda concurrently with the distribution thereof to prospective bidders. Upon opening of bids by BUILDER, BUILDER will submit the bids or a spread sheet summary of the bids to DISTRICT. DISTRICT will have a

period of ten (10) calendar days from its receipt of the bid results for review and approval of the IRWD FACILITIES bid item(s) submitted by the bidder identified to DISTRICT by BUILDER as BUILDER's proposed successful bidder. BUILDER agrees that bids received for the construction of the IRWD FACILITIES bid item(s) shall be subject to the approval of DISTRICT prior to award of the Project construction contract(s) that include the IRWD FACILITIES; and further agrees that in the event DISTRICT does not approve such bids, either party may terminate this Agreement upon twenty-four (24) hours' prior written notice, in which event BUILDER shall have no further obligation to construct the IRWD FACILITIES, and DISTRICT may elect to install the IRWD FACILITIES with its own contractor. If DISTRICT approves of the IRWD FACILITIES bid item(s) of BUILDER's successful bidder, BUILDER agrees to cause the IRWD FACILITIES to be constructed as part of the contract awarded to such bidder. The total estimated construction cost for the IRWD FACILITIES is \$647,900, provided, however, the amount to be reimbursed by DISTRICT shall be based on the actual costs of construction. Upon award of the construction contract, BUILDER shall provide DISTRICT with one (1) original copy of the fully executed contract documents and one (1) copy of the bid package relating to the IRWD FACILITIES received from the successful bidder.

SECTION 4. DESIGN REVISIONS AND CHANGE ORDERS. BUILDER agrees that if, during design or construction, BUILDER requests or initiates any revision to the Plans and Specifications that would increase the cost of the IRWD FACILITIES, such additional costs shall be borne by BUILDER, and shall not be reimbursed by DISTRICT, except for such revision(s) and cost(s) that are determined necessary to construct IRWD FACILITIES in accordance with the Construction Manual and could not reasonably have been foreseen at the time bids were received. The cost of any such necessary and unforeseeable revisions, and the cost of any revisions requested or initiated by DISTRICT shall be reimbursed by DISTRICT as provided herein.

BUILDER shall promptly furnish DISTRICT with copies of any proposed change orders to the Project contract within five (5) working days of initiation of changed conditions to such contract, which change orders shall be subject to DISTRICT approval if and to the extent any of the IRWD FACILITIES are affected thereby. DISTRICT will review and respond to proposed change orders affecting the IRWD FACILITIES within five (5) working days of receipt by DISTRICT.

<u>SECTION 5.</u> <u>REIMBURSEMENT.</u> DISTRICT agrees to reimburse BUILDER for the following costs (collectively, the "Costs"): (1) the actual costs of design, construction, permits,

bonds, and legal fees (excluding the costs of preparation of this Agreement) incurred by BUILDER for the design and construction of the IRWD FACILITIES, plus (2) an administration fee which shall be equal to one percent (1%) of the actual cost of construction (costs paid directly to BUILDER's contractor for construction, only, excluding any cost for design, surveying, geotechnical or other work) of the IRWD FACILITIES and which shall be deemed to cover all costs of project administration, including, but not limited to, accounting, inspection, surveying, compaction testing, geotechnical services and engineering. BUILDER shall keep a separate accounting of all Costs incurred by BUILDER in relation to the IRWD FACILITIES.

Within thirty (30) days following receipt from BUILDER of each invoice for DISTRICT's portion of a construction progress payment, accompanied by supporting documentation as may be necessary to show the amounts which represent Costs of IRWD FACILITIES, DISTRICT shall deposit with BUILDER the amount of such invoice. Within sixty (60) days of DISTRICT's acceptance of the IRWD FACILITIES as provided in Section 8, a final accounting of the Costs shall be made by BUILDER and submitted to DISTRICT along with an invoice for the Costs and any supporting documentation necessary to show the amounts which represent Costs of IRWD FACILITIES. Amounts paid pursuant to progress payment invoices shall be subject to adjustment in the final accounting. Within thirty (30) days of said final accounting, DISTRICT agrees to pay to BUILDER the total amount of the Costs less previous progress payments made DISTRICT. If the total of the previously paid progress payments exceeds the Costs, BUILDER shall refund the difference to IRWD within thirty (30) days of BUILDER's submittal of the final accounting.

SECTION 6. LAWS, ORDINANCES, RULES AND REGULATIONS. BUILDER shall require in its contract for the construction of the IRWD FACILITIES that its contractor be fully informed of and comply with all laws, ordinances, rules and regulations, including, but not limited to, all applicable requirements of the California Labor Code, prevailing wage laws, the Construction Manual, and the Rules and Regulations of DISTRICT, in connection with the construction of the IRWD FACILITIES.

SECTION 7. INSPECTION. DISTRICT shall have sole and absolute discretion as to all aspects of design and construction of the IRWD FACILITIES, and DISTRICT shall be entitled to inspect the construction of IRWD FACILITIES as it deems necessary to assure compliance with the Plans and Specifications, including shop drawing review and material inspection thereof. DISTRICT shall have access to all phases of the Project work to be performed by BUILDER for the purpose of such inspection; provided, however, all questions regarding the

work being performed will be directed to BUILDER's resident engineer. DISTRICT will promptly notify BUILDER of any portion of the work on the IRWD FACILITIES which appears not to conform to the Plans and Specifications. The determination of DISTRICT as to conformity of the IRWD FACILITIES with the Plans and Specifications shall be made in DISTRICT's sole and absolute discretion. DISTRICT agrees not to unreasonably withhold its approval as to such conformity of the IRWD FACILITIES with the Plans and Specifications. BUILDER shall require its contractor to construct the IRWD FACILITIES so that the IRWD FACILITIES conform to the Plans and Specifications. BUILDER agrees to assume full responsibility for certifying or obtaining certification of the compaction of backfill material over the IRWD FACILITIES.

SECTION 8. ACCEPTANCE. DISTRICT agrees to accept the IRWD FACILITIES when the IRWD FACILITIES have been substantially completed by BUILDER in accordance with all requirements of the Plans and Specifications, including any change orders approved by DISTRICT as provided in Section 3 hereof. At the time of completion and acceptance of the IRWD FACILITIES, BUILDER agrees to furnish DISTRICT with one (1) copy of the contractor's redlined set of "record" drawings (showing all revisions, manufacturer and type of valves, pipe and fittings as required by DISTRICT) and one (1) copy of the compaction reports and certificate, survey notes and cut sheets.

SECTION 9. OWNERSHIP. It is mutually agreed between the parties hereto that notwithstanding the fact that BUILDER shall accomplish the construction of the IRWD FACILITIES subject to reimbursement, the IRWD FACILITIES to be completed hereunder, together with the necessary franchises, licenses, easements, rights-of-way, and other privileges, shall at all times be subject to the applicable rates, rules and regulations of DISTRICT, as modified or amended from time to time. BUILDER hereby disclaims any interest in the IRWD FACILITIES and does hereby transfer and assign to DISTRICT any and all right, title, and interest it may have in the IRWD FACILITIES. BUILDER shall be responsible for operation and maintenance of the IRWD FACILITIES until acceptance by the DISTRICT. DISTRICT shall own, operate and maintain the IRWD FACILITIES following acceptance thereof.

SECTION 10. GUARANTEES. BUILDER will, pursuant to the requirement(s) of the Plans and Specifications, cause its contractor(s) for the IRWD FACILITIES to guarantee the IRWD FACILITIES against defects in workmanship and materials for a period of one (1) year from the date of acceptance by BUILDER, which acceptance shall be given only after acceptance by DISTRICT as provided in Section 8. It is further agreed that BUILDER shall

cause the IRWD FACILITIES to be brought or restored to full compliance with the requirements of the Plans and Specifications, including any test requirements, for any portions of the IRWD FACILITIES which during said one (1) year period are found not to be in conformance with the provisions of the Plans and Specifications. This guarantee is in addition to any and all other warranties, express or implied, from BUILDER's contractors or material manufacturers, with respect to the IRWD FACILITIES. The guarantee and obligations under this section shall in no way be relieved by DISTRICT's inspection and/or acceptance of the IRWD FACILITIES. This section sets forth the entire guarantee and warranty of BUILDER with respect to the IRWD FACILITIES. The express or implied warranties of other persons with respect to IRWD FACILITIES shall in no way be limited by the guarantee and warranty of BUILDER contained in this section. If requested by DISTRICT, BUILDER agrees to assign to DISTRICT the contractor's guarantee and/or any other guarantees or warranties relating to the IRWD FACILITIES.

SECTION 11. INDEMNIFICATION. BUILDER shall indemnify, defend and hold DISTRICT, its officers, agents, employees, and engineers harmless from any expense, liability or claim for death, injury, loss, damage or expense to persons or property which may arise or is claimed to have arisen during construction of the IRWD FACILITIES as a result of any work or action performed by BUILDER or on behalf of BUILDER, save and except to the extent such expense, liability or claim is proximately caused in whole or in part by any act, omission, or negligence of DISTRICT, its officers, agents, employees or engineers or by any act or omission for which DISTRICT, its officers, agents, employees or engineers are liable without fault.

DISTRICT shall indemnify, defend and hold BUILDER, its officers, agents, and employees, harmless from any expense, liability or claim for death, injury, loss, damage or expense to persons or property which may arise or is claimed to have arisen either (i) as a result of any acts performed by DISTRICT, its officers, agents, or employees, with respect to the IRWD FACILITIES construction; or (ii) following DISTRICT acceptance of the IRWD FACILITIES, with respect to maintenance and operation of the IRWD FACILITIES, save and except to the extent such expense, liability or claim is proximately caused in whole or in part by any negligence of BUILDER, its officers, agents, employees or engineers, or by any act or omission for which BUILDER, its officers, agents, employees or engineers are liable without fault.

<u>SECTION 12. INSURANCE AND BONDING.</u> BUILDER shall cause its contractor(s) to provide performance and payment bonds for the construction of the Project including the

IRWD FACILITIES and to obtain insurance coverage sufficiently broad to insure the matters set forth in this Agreement and to include DISTRICT, its officers, agents, employees and engineers, as additional insureds on all insurance policies that BUILDER requires its contractor(s) to provide. As evidence of such insurance coverage, BUILDER shall, prior to commencement of construction of the IRWD FACILITIES, provide DISTRICT with certificates of insurance and insurance endorsements from BUILDER's contractor(s) in a form acceptable to DISTRICT.

SECTION 13. TERMINATION. DISTRICT shall have the right to terminate this Agreement at any time, subject to the provisions of this section, by providing five (5) business days' prior written notice to BUILDER, except as noted in Section 3. If at the request or direction of a party other than BUILDER, the construction of the IRWD FACILITIES is not accomplished or completed, DISTRICT shall remain obligated for the actual amount of the Costs incurred by BUILDER to the date of termination.

If BUILDER's Project is canceled or modified so as to eliminate the necessity of the construction of the IRWD FACILITIES, BUILDER shall have the right to terminate this Agreement and thereby terminate its obligation to construct the IRWD FACILITIES, by providing five (5) business days' prior written notice to DISTRICT. In such case, DISTRICT will not be obligated for any design or any other Costs incurred by BUILDER. If IRWD elects to construct the IRWD FACILITIES, DISTRICT may, but shall not be obligated to, acquire the design or other work from BUILDER by separate agreement.

<u>SECTION 14.</u> <u>NOTICE</u>. Any notice or other written instrument required or permitted by this Agreement to be given to either party shall be deemed received when personally served or twenty-four (24) hours after being deposited in the U.S. Mail, postage prepaid, registered or certified and addressed as follows:

DISTRICT:

Irvine Ranch Water District 15600 Sand Canyon Avenue

P.O. Box 57000

Irvine, CA 92619-7000 Attn: General Manager

BUILDER:

Shea Baker Ranch Associates 1250 Corona Pointe Court

Corona, CA 92879

Attn: Community Development

SECTION 15. SUCCESSORS AND ASSIGNS; INTEGRATION; AMENDMENT.

This Agreement shall be binding upon and inure to the benefit of the successor and assigns of BUILDER and DISTRICT. This Agreement constitutes the entire Agreement between BUILDER and DISTRICT and supersedes all prior understandings and agreements between the parties with respect to the subjects hereof. This Agreement may be modified only in writing signed by both parties hereto.

<u>SECTION 16</u>. <u>LEGAL FEES</u>. In the event of any declaratory or other legal or equitable action instituted between BUILDER and DISTRICT in connection with this Agreement, the prevailing party shall be entitled to recover from the losing party all of its costs and expenses, including court costs and reasonable attorneys' fees.

SECTION 17. DEEMED APPROVAL. Any approval required to be given by either party pursuant to this Agreement shall be deemed given if no response to the party's request for such approval is received by the requesting party within fifteen (15) days following the written request for such approval.

SECTION 18. SEVERABILITY. If any term, provision, covenant or condition of this Agreement is held to be invalid, void or other unenforceable, to any extent, by any court of competent jurisdiction, the remainder of this Agreement shall not be affected thereby, and each term provision, covenant or condition of this Agreement shall be valid and enforceable to the fullest extent permitted by law.

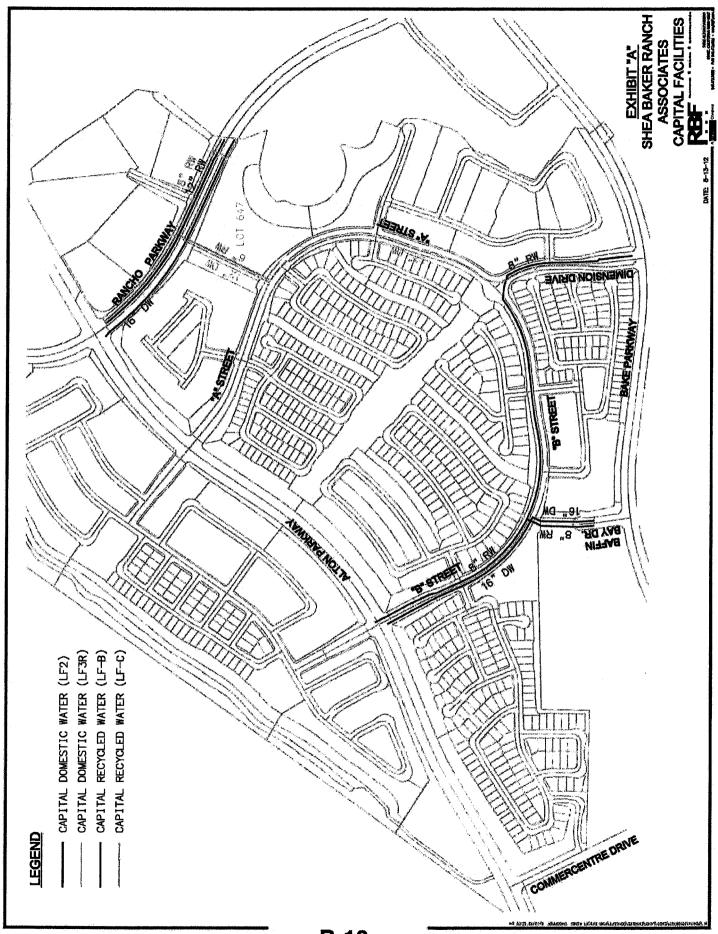
<u>SECTION 19</u>. <u>APPLICABLE LAW</u>. This Agreement shall be construed and enforced in accordance with the laws of the State of California.

SECTION 20. WAIVER. The waiver of any provision of this Agreement by either party shall not be deemed to be a waiver of any other provision or of any preceding or subsequent breach hereunder.

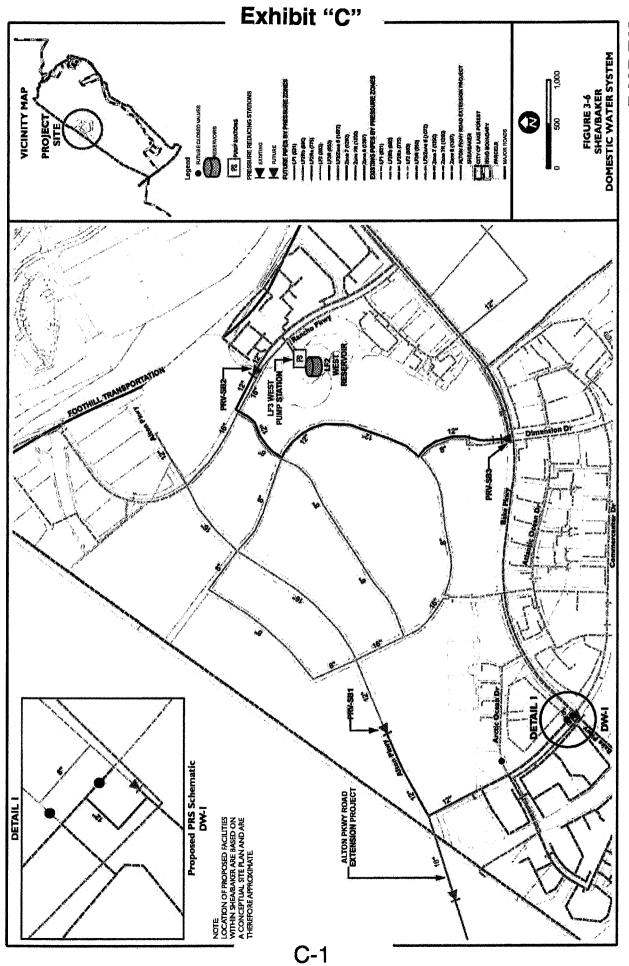
IN WITNESS WHEREOF, the parties to the Agreement have executed this Agreement on the date herein above written.

IRVINE RANCH WATER DISTRICT

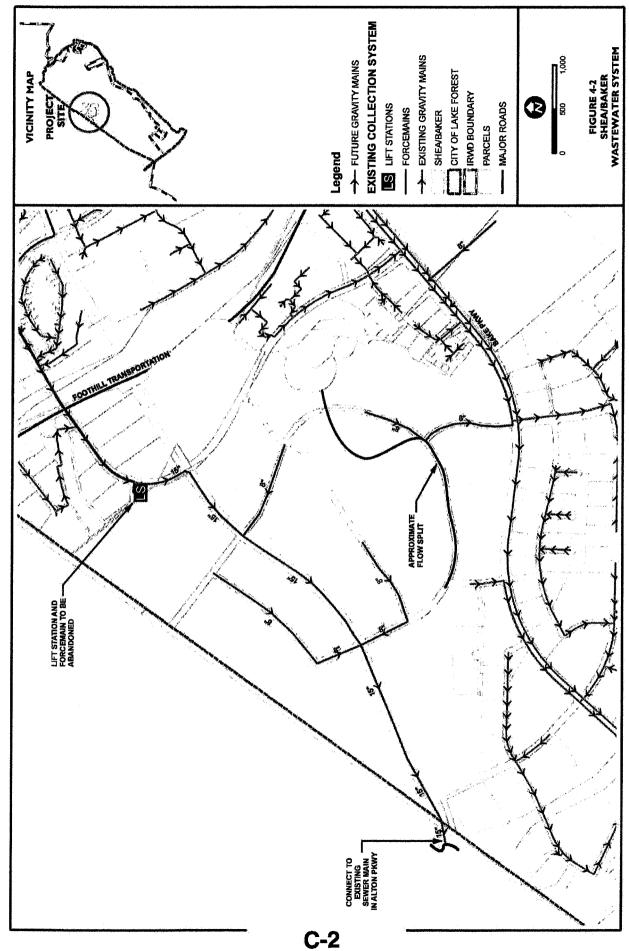
| Ву | Dated |
|---------------------------------|-------|
| Paul Cook, General Manager | |
| ATTEST: | |
| BySecretary/Assistant Secretary | Dated |
| APPROVED AS TO FORM: | |
| By Legal Counsel, IRWD | Dated |
| BUILDER: | |
| ByTitle: | Dated |
| ATTEST: | |
| By Title: | Dated |
| APPROVED AS TO FORM: | |
| ByAttorney for BUILDER | Dated |
| Amorno, for Domestar | |



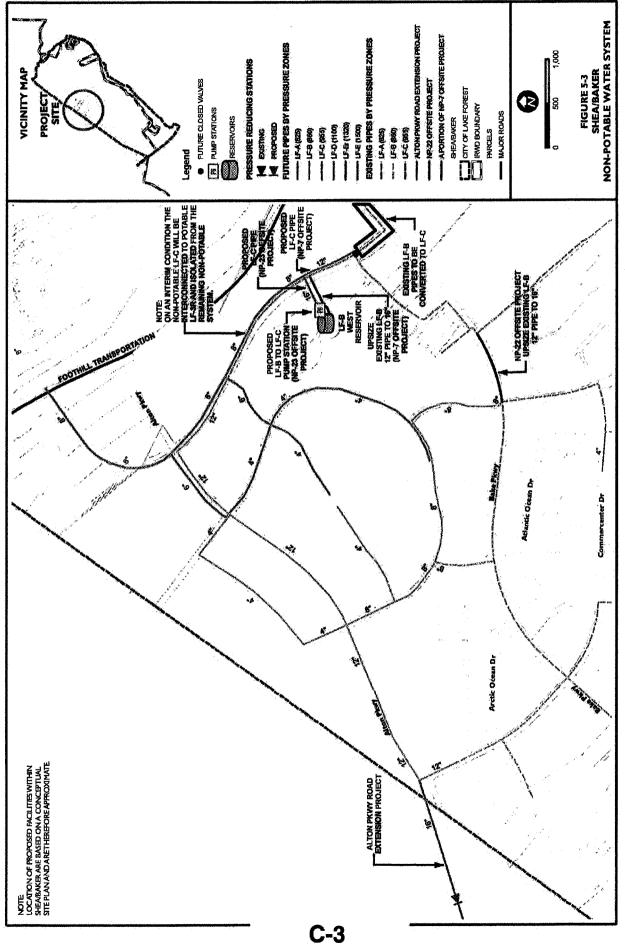
B-10



Lake Forest Area SAMP



Lake Forest Area SAMP



Lake Forest Area SAMP

September 24, 2012

Prepared and

Submitted by: Janet Wells

Approved by: Paul Cook

ACTION CALENDAR

MEMORANDUM OF UNDERSTANDING WITH THE IRVINE RANCH WATER DISTRICT EMPLOYEES ASSOCIATION

SUMMARY:

On June 19, 2012, the general employees of a proposed bargaining unit voted in favor of representation by the Irvine Ranch Water District Employees Association (IRWDEA). General Manager Paul Cook, Director of Human Resources Janet Wells, and special legal counsel James Payne and Jim Moss of Payne and Fears, LLP were appointed by the IRWD Board of Directors to act as negotiators to develop a Memorandum of Understanding (MOU) between the two parties. Negotiations were completed and the IRWDEA members voted to approve the MOU negotiated. Staff recommends that the Board authorize the General Manager to execute a MOU with IRWDEA subject to non-substantive changes.

BACKGROUND:

General Manager Cook and Director of Human Resources Wells met with the IRWDEA Board on several occasions to provide data and facts regarding health insurance, CalPERS retirement changes, deferred compensation and other benefits and areas of interest. Additionally, the IRWDEA Board was provided information regarding the objectives and impacts associated with the proposed changes in benefits and other areas of concern. After reviewing the information presented the IRWDEA Board conducted a meeting with its members where this information was provided to the membership for discussion, along with the proposed MOU between IRWD and the IRWDEA. On September 12, 2012, the dues-paying members of the IRWDEA voted on the proposed MOU and it was approved by a vote of 36 "For" and six "Opposed".

The MOU, a collaboration of recommendations and decisions made by the District and the IRWDEA Board members, is now being presented to the IRWD Board for final approval. The MOU, attached as Exhibit "A", has been reviewed by the District's legal counsel, Payne and Fears, as well as IRWDEA's legal counsel.

FISCAL IMPACTS:

The funds for the benefits and terms discussed in the proposed MOU are included in the IRWD Fiscal Year 2012-13 Operating Budget and actual projected expenses compared to budget will be brought back to the Board as each item is approved by the Board.

ENVIRONMENTAL COMPLIANCE:

Not applicable.

Closed Session: Memorandum of Understanding Between IRWD and IRWDEA

September 24, 2012

Page 2

RECOMMENDATION:

THAT THE BOARD AUTHORIZE THE GENERAL MANAGER TO EXECUTE THE MEMORANDUM OF UNDERSTANDING BETWEEN IRWD AND THE IRWDEA, SUBJECT TO NON-SUBSTANTIVE CHANGES.

LIST OF EXHIBITS

Exhibit "A" - Memorandum of Understanding

EXHIBIT "A"

Memorandum of Understanding

Between IRWDEA and IRWD

September 24, 2012

TERM OF AGREEMENT

The terms and conditions of this Memorandum of Understanding ("MOU") shall remain in full force and effect from September 25, 2012 until September 24, 2013 inclusive. This MOU represents the total agreement between the parties. Neither party shall be compelled to negotiate on any subject within the scope of this Agreement during the term of this Agreement without the express agreement of the other. If either party desires to make any changes or modifications of this Agreement for the ensuing period, it shall give notice to the other party not less than sixty (60) days prior to the termination of this Agreement, in writing.

SCOPE OF AGREEMENT

Recognition. This Agreement shall apply to IRWD's employees in the positions listed in Exhibit A, excluding managerial, confidential and supervisory employees as defined in the Meyers Milias Brown Act and applicable Public Employee Relations Board regulations.

Representation. The IRWD recognizes the Association as the exclusive representative of all employees covered hereby for the purpose of meeting and conferring, as defined by the Meyers Milias Brown Act, with respect to wages, hours and working conditions.

DISTRICT RIGHTS

A. The District shall retain and continue to have sole and exclusive responsibility and right, except as otherwise expressly and clearly provided by this Agreement, to manage, plan, direct and control all aspects of its operations, to direct its employees and its work force; to hire, promote, transfer, demote, layoff, recall, discipline, suspend or discharge employees at will and in its sole discretion; to assign and reassign employees to new or different duties or classifications, hours of work and shifts; to add or delete job classifications and duties; to establish rules and regulations not in direct conflict with this Agreement; to introduce new and improved methods of operation; to subcontract to others any work on or off premises; to set and attain work and production standards; to improve quality; to reduce costs; to perform any and all other things which the District deems necessary and desirable for the efficient and successful operation of its business, subject to any meet and confer obligations imposed by the Meyers Milias Brown Act.

The District shall be the sole judge as to the reliability, competency and performance of any of the employees. All employees must perform their work to the satisfaction of the District.

Nothing in this Agreement shall limit the District's management functions, under which it shall have, among others, the right to determine the qualifications of employees; to observe and evaluate an employee's job performance and to apply disciplinary action as the District deems necessary, desirable or appropriate; and to require employees to observe District rules and regulations presently in effect and/or to be put into effect, provided they are not in direct violation with the provisions of this Agreement, subject to any meet and confer obligations imposed by the Meyers Milias Brown Act.

B. It is the exclusive right of the District to administer the merit system.

- C. Without limiting the above, the District retains the authority to take whatever action may be necessary when it determines there exists an emergency situation.
- D. The right and responsibility of final decisions regarding wages, hours, fringe benefits, working conditions, and other terms and conditions of employment resides solely with the District's Board, subject to any meet and confer obligations imposed by the Meyers Milias Brown Act law.
- E. This Agreement shall not abridge any right to a "Skelly" hearing, if such right is due to an employee independent of this Agreement.

CONTRIBUTION TO Calpers RETIREMENT BENEFIT

Employees hired by the District on or after September 29, 2012 and through December 31, 2012 who are members of IRWDEA shall be enrolled for CalPERS retirement benefits at 2% at age 60 and will contribute the full amount of the employee portion of the CalPERS contribution commencing at their date of hire. Employees hired on or after January 1, 2013 who are members of IRWDEA shall be enrolled for CalPERS retirement benefits at 2% at age 62 as mandated by the California Public Employees' Pension Reform Act of 2012 (PEPRA), and will contribute an employee contribution of 50% of the total normal cost of benefits, limited to a maximum of 8% of compensation as provided by PEPRA. Employees who are hired on or after January 1, 2013 that have worked for another CalPERS or other reciprocal agency without a six month break in service may be eligible to participate in the IRWD CalPERS retirement benefit in effect for new hires on December 31, 2012.

For IRWDEA employees hired before the effective date of this Agreement, the District's Employer Paid Member Contribution (EPMC) benefit shall be modified by the District to consist of paying the portion of the normal member contribution equal to two percent (2%) of pay effective March 1, 2013, with the effect that such IRWDEA employees shall contribute 6% of their salary as the employee share of the CalPERS normal retirement contribution from March 1, 2013 until March 1, 2014 provided the cost of living adjustment (COLA) as defined herein for the prior year effective December 1, 2012 is greater than zero. If the COLA is zero or a negative number, the 1% increase to the employee contribution to CalPERS will not be adjusted until the following year effective March 1, 2014.

It is the intent that this section shall be construed in a manner consistent with PEPRA; to the extent of any conflict between PEPRA and this MOU, PEPRA shall be controlling.

Resolutions, amendments to the District's contract with CalPERS and such other proceedings and documents as may be necessary or requested by CalPERS to implement the changes to the CalPERS retirement benefits as discussed in this MOU will be submitted for adoption by the District's Board.

COST OF LIVING ADJUSTMENT

On December 1, 2012, IRWDEA employees shall receive a Cost of Living Adjustment equal to the change in the Consumer Price Index for the Orange-Riverside-Los Angeles All Urban Consumers, as measured from September 2011 to September 2012. In the event that the actual change in CPI from September 2011 to September 2012 is a negative number, the District agrees to carry this negative adjustment forward to December 1, 2013 and apply the negative balance to any positive changes in CPI for that year.

DEFERRED COMPENSATION

The District will continue to match up to 3% of employees' contribution to the District's deferred compensation plan during the term of this Agreement.

HEALTHCARE BENEFITS CONTRIBUTION

IRWDEA Employees will continue to receive CalPERS medical insurance for which employee premiums will be paid partly by the District. Beginning January 1, 2013, employee contributions to the premiums for each Plan provided by the District will be increased to the amounts set forth in Exhibit B.

REGULAR WORK TIME TO PERFORM IRWDEA

IRWDEA Board Members will be allowed reasonable time to meet with management and to perform IRWDEA duties as needed. Time spent during regular work hours must be approved in advance by the Director of Human Resources or the General Manager.

OTHER BENEFITS AND FORMS OF COMPENSATION

All other benefits and forms of compensation not specifically mentioned in this MOU shall remain unchanged for the duration of the MOU.

AGENCY SHOP/IRWDEA FEES AND/OR DUES

There shall be no "agency shop" requirements. The District will deduct IRWDEA fees and/or dues in the amount specified by any employee who voluntarily authorizes such payroll deduction

in writing on a payroll deduction form provided by the District. The collected fees and dues will be automatically deposited to the IRWDEA bank account provided by the IRWDEA Board and on file with the District. Such authorization shall remain in effect for one year, but may be revoked by the employee at any time.

NO LOCKOUT/WORK STOPPAGES

No employee shall engage in a strike, work stoppage, slowdown, job action, sick-in, sick-out, or any concerted interference with work of the District or impeding of work or business of the District. Due to the direct threat to public health and safety that would result, participation by any employee in a strike, work stoppage, slowdown, job action, sick-in, sick-out, or any concerted interference with work of the District or impeding of work or business of the District shall subject the employee to immediate discharge at the sole discretion of the District. Without limiting the foregoing, the District shall be entitled to injunctive relief to end any such strike, work stoppage, slowdown, job action, sick-in, sick-out, or any concerted interference with work of the District or impeding of work or business of the District

For the purposes of this Agreement, "strike" or "striking activity" is defined to mean or include engaging or directly participating in any strike, slowdown, job action, sick-in, sick-out, or any concerted interference with the work of the District or impending of work or business of the District.

SAVINGS CLAUSE

Should any part hereof or any provision herein contained be rendered or declared illegal or an unfair labor practice by reason of any existing or subsequently enacted legislation, or by any decree of a court of competent jurisdiction, or by the decision of any authorized

governmental agency, including the Public Employee Relations Board, such invalidation of such part or portion of this Agreement shall not invalidate the remaining portions hereof; provided however, upon such invalidation the parties agree immediately to meet and negotiate substitute provisions for such parts or provisions rendered or declared illegal or an unfair labor practice.

The remaining parts or provisions shall remain in full force and effect.

ADOPTED, SIGNED and APPROVED this ____ day of September 2012.

Craig M. Irey, President IRVINE RANCH WATER DISTRICT EMPLOYEES ASSOCIATION and of the Association thereof

Paul A. Cook, General Manager IRVINE RANCH WATER DISTRICT

APPROVED AS TO FORM: PAYNE AND FEARS, LLP Legal Counsel - IRWD

Positions Included in the General Employees Unit of the IRWDEA September 24, 2012

Accountant
Accounting Clerk
Assistant Engineer/Planner
Automation Programmer
Automation Specialist
Automation Technician

Buyer

Collection Systems Technician I Collection Systems Technician II Collections Systems CCTV Tech II

Computer Operator

Construction Inspector I

Construction Inspector II

Construction Inspector III

Cross Connection Specialist

Customer Service Field Technician

Customer Service Specialist I

Customer Service Specialist II

Customer Service Specialist III

Electrical Technician

Electrical/Instrumentation Designer

Engineer/Planner

Engineering Technician I

Engineering Technician II

Engineering Technician III

Facilities Services Technician

Government Affairs Assistant

Information Services Coordinator

Instrumentation Technician

Laboratory Analyst

Laboratory QA/QC

Landscape Contracts Administrator

Mail Coordinator

Maintenance Apprentice

Maintenance Mechanic

Material Control Clerk I

Material Control Clerk II

Metering Systems Technician I

Metering Systems Technician II

Metering Systems Technician III

Positions Included in General Employees Unit of IRWDEA - Continued

Office Assistant

Office Specialist

Operations Coordinator

Operator I

Operator II

Operator III

Programmer/Analyst

Public Affairs Specialist

Purchasing Coordinator

Recycled Water Project Specialist

Recycled Water Specialist

Right of Way Agent

Risk Analyst

Safety & Security Specialist

Scientist

Senior Accounting Clerk

Senior Buyer

Senior Collection Systems CCTV Tech

Senior Collection Systems Technician

Senior Computer Operator

Senior Customer Service Field Technician

Senior Electrical Technician

Senior Instrumentation Technician

Senior Maintenance Mechanic

Senior Office Specialist

Senior Purchasing Coordinator

Senior Recycled Water Specialist

Senior Scientist

Senior Vehicle/Equipment Maint Mech

Senior Water Use Efficiency Specialist

Senior Wetlands Specialist

Treasury Analyst

Utility Worker

Vehicle/Equip Maintenance Mechanic

Water & Energy Resources Manager

Water Maintenance Technician I

Water Maintenance Technician II

Water Maintenance Technician III

Water Resources Manager

Water Use Efficiency Analyst

Water Use Efficiency Specialist

Wetlands Specialist

2013 Monthly Premiums/Contributions

| 2015 Monthly I Tentunia Contributions | | | | | | |
|---------------------------------------|---------------------------|-----------------------------------------------------|------------------------------------------------------|--------------------------------------------------------------|-----------------------------------------------------|---------------------------------------------|
| Plan Providers | 2013 Premium Change | 2012 Employee Contribution (Emp‡Emp±1/Fam) | .2012 District Contribution (Emp/Emp+1/Fam) | Proposed 2013 Employee Contribution (Emp/Emp+1/Fam) | Proposed 2013 District Contribution (Emp/Emp*1/Fam) | Total 2013 Premium (Emp/Emp+1/Fam) |
| PERS Choice PPO | 16.17% | \$36 / \$71 / \$107 | \$490 /\$980/ \$1261 | \$60 / \$120/ \$160 | \$551 /\$1103/ \$1429 | \$611 /\$1223/ \$1589 |
| Blue Shield Access Plus | 10.34% | \$88/\$178/\$246 | \$495/\$989/ \$1271 | \$92/\$184/\$246 | \$552 /\$1104/ \$1428 | \$644 /\$1288/ \$1674 |
| Kaiser Permanente | 9.01% | \$15 / \$30 / \$54 | \$498 /\$996/ \$1279 | \$7 /\$15/ \$33 | \$552 /\$1103/ \$1420 | \$559 /\$1118/ \$1453 |
| PERS Care PPO | 5.23% | \$421 / \$843 / \$1110 | \$490 /\$980/ \$1261 | \$441/\$882/\$1152 | \$552 /\$1103/ \$1429 | \$993 /\$1985/ \$2581 |
| PERS Select PPO | -0.04% | \$20 / \$40 / \$60 | \$427 /\$853/ \$1101 | \$20 / \$40 / \$60 | \$426 /\$853/ \$1101 | \$446 /\$893/ \$1161 |
| Blue Shield NetValue | 9.58% | \$7 / \$15 / \$33 | \$495 /\$989/ \$1272 | \$7/\$15/\$33 | \$543 /\$1085/ \$1397 | \$550 /\$1100/ \$1430 |

September 24, 2012

Prepared by: Gretchen Maswadeh

Submitted by: Janet Wells

Approved by: Paul Cook

ACTION CALENDAR

FINAL RESOLUTION TO AMEND CALPERS CONTRACT

SUMMARY:

California Public Employees' Retirement System (CalPERS) has provided a Final Resolution to amend IRWD's contract to provide for the following:

- Provide Section 20475 Different Level of Benefits
- Addition of Section 21353 2% @ 60 Full Formula
- Addition of Section 20037 Three-Year Final Compensation

Section 21353 and Section 20037 are applicable to local miscellaneous employees entering membership for the first time in the miscellaneous classification after the effective date of the amendment to the contract. The required local miscellaneous member contribution for Section 21353 is 7.0% of reportable earnings for those miscellaneous members entering membership for the first time in the miscellaneous classification after the effective date of the amendment to the contract.

BACKGROUND:

At the Board workshop on February 22, 2012 and the Finance and Personnel Committee meeting on March 5, 2012, staff was directed to proceed with the necessary steps to implement a second pension tier for newly hired employees. Employees hired on or after the effective date of the contract amendment will be covered under the 2% @ 60 formula and pay the full 7.0% required Employee Contribution. Employees hired after the implementation of the Public Employees Pension Reform Act (PEPRA) will be covered under the mandated formula based on their status as "new members," as defined under PEPRA. In its current form, PEPRA stipulates that future employees hired as "existing members" of CalPERS will be covered under the formula IRWD has in place as of December 31, 2012.

The approval of the Resolution of Intention for adopting the 2% @ 60 formula occurred on April 9, 2012. The adoption of the Final Resolution and execution of the Amendment to Contract is the last step in the contract amendment process. The Resolution and Amendment to the Contract is included as Exhibit "A." A summary of the major provisions for Section 21353 is included as Exhibit "B."

This change in benefits, as described above, is included in the terms of the Memorandum of Understanding (MOU) between IRWD and the IRWD Employees Association presented to the IRWD Board in an item earlier on the agenda of this meeting.

Action Calendar – CalPERS Contract Amendment Final Resolution September 24, 2012 Page 2

FISCAL IMPACTS:

The projected fiscal impacts for the contract amendment were reviewed at the Finance and Personnel Committee meeting on April 4, 2012 and with the Board at its meeting on April 23, 2012.

A copy of the letter received from CalPERS regarding the projected Employer Contribution rate impact from this amendment is included as Exhibit "C". The final information received from CalPERS projects a future decrease in the Employer Contribution rate of 2.7% at the time when the mix of active member entry ages is the same for both the existing tier of benefits and the new tier. This decrease will be impacted by the implementation of the new 2% @ 62 formula legislated by PEPRA. The impact of these changes will occur gradually, beginning no earlier than July 1, 2014, and will be based on the ratio of the second and third tier annual payroll as compared to the District's annual payroll as of June 30, 2011 (the most recent valuation available at the time of the contract amendment). IRWD is required to disclose that the decreases in the employer rate will occur as employees are hired into the second tier.

ENVIRONMENTAL COMPLIANCE:

Not applicable.

COMMITTEE STATUS:

On March 5, 2012, the committee recommended staff request a valuation and contract amendment documents from CalPERS. On April 4, 2012, the committee reviewed the effect of the contract amendment on future Employer Contribution rates.

RECOMMENDATION:

THAT THE BOARD ADOPT THE FOLLOWING RESOLUTION BY TITLE:

RESOLUTION NO. 2012-__

RESOLUTION AUTHORIZING AN AMENDMENT TO THE CONTRACT
(BETWEEN THE BOARD OF ADMINISTRATION
CALIFORNIA PUBLIC EMPLOYEES' RETIREMENT SYSTEM AND
THE BOARD OF DIRECTORS OF IRVINE RANCH WATER DISTRICT)

LIST OF EXHIBITS:

Exhibit "A" - Resolution and Amendment to CalPERS Contract

Exhibit "B" – Summary of Major Provisions of Section 21353 – 2% @ 60 Full Formula

Exhibit "C" – Letter to IRWD regarding the contract amendment impact on future Employer Contribution rates

EXHIBIT "A"

IRVINE RANCH WATER DISTRICT

RESOLUTION AUTHORIZING AN AMENDMENT TO THE CONTRACT

| | N | lo | |
|--------------|-------------------------------------------------|---------------------------------------------------------------------------------|----------------------------------------------------------------------------------------------------------------------|
| WHEREAS, | System and the Boar entered into a contra | d of Directors of the link act effective on March Sublic agency in the Ca | ablic Employees' Retirement rvine Ranch Water District 1, 1965 providing for the alifornia Public Employees |
| WHEREAS | , it is now desirable to said Retirement Syster | take advantage of certa n and not included in sai | ain benefits provided under d contract; |
| NOW, THE | does hereby authorize | e, an amendment to sa nereto and by such refer | ing body authorized, and it id contract, a copy of said ence made a part hereof as |
| NOW, THE | governing body is here | HER RESOLVED, that eby authorized, empowe nd on behalf of said publi | the presiding officer of said red and directed to execute c agency. |
| | Adopted this | _day of | |
| | | Presiding Officer | |
| A4 4- | | | |
| Attest: | | | |
| Clerk/Secre | etary | | |



EXHIBIT

California Public Employees' Retirement System

AMENDMENT TO CONTRACT

Between the
Board of Administration
California Public Employees' Retirement System
and the
Board of Directors
Irvine Ranch Water District

The Board of Administration, California Public Employees' Retirement System, hereinafter referred to as Board, and the governing body of the above public agency, hereinafter referred to as Public Agency, having entered into a contract effective March 1, 1965, and witnessed February 5, 1965, and as amended effective June 16, 1979, July 25, 2000, December 31, 2000, February 1, 2003, September 1, 2004, November 16, 2006 and July 1, 2008 which provides for participation of Public Agency in said System, Board and Public Agency hereby agree as follows:

- A. Paragraphs 1 through 14 are hereby stricken from said contract as executed effective July 1, 2008, and hereby replaced by the following paragraphs numbered 1 through 16 inclusive:
 - 1. All words and terms used herein which are defined in the Public Employees' Retirement Law shall have the meaning as defined therein unless otherwise specifically provided. "Normal retirement age" shall mean age 55 for local miscellaneous members entering membership in the miscellaneous classification on or prior to the effective date of this amendment to contract and age 60 for local miscellaneous members entering membership for the first time in the miscellaneous classification after the effective date of this amendment to contract.

- 2. Public Agency shall participate in the Public Employees' Retirement System from and after March 1, 1965 making its employees as hereinafter provided, members of said System subject to all provisions of the Public Employees' Retirement Law except such as apply only on election of a contracting agency and are not provided for herein and to all amendments to said Law hereafter enacted except those, which by express provisions thereof, apply only on the election of a contracting agency.
- 3. Public Agency agrees to indemnify, defend and hold harmless the California Public Employees' Retirement System (CalPERS) and its trustees, agents and employees, the CalPERS Board of Administration, and the California Public Employees' Retirement Fund from any claims, demands, actions, losses, liabilities, damages, judgments, expenses and costs, including but not limited to interest, penalties and attorneys fees that may arise as a result of any of the following:
 - (a) Public Agency's election to provide retirement benefits, provisions or formulas under this Contract that are different than the retirement benefits, provisions or formulas provided under the Public Agency's prior non-CalPERS retirement program.
 - (b) Public Agency's election to amend this Contract to provide retirement benefits, provisions or formulas that are different than existing retirement benefits, provisions or formulas.
 - (c) Public Agency's agreement with a third party other than CalPERS to provide retirement benefits, provisions, or formulas that are different than the retirement benefits, provisions or formulas provided under this Contract and provided for under the California Public Employees' Retirement Law.
 - (d) Public Agency's election to file for bankruptcy under Chapter 9 (commencing with section 901) of Title 11 of the United States Bankruptcy Code and/or Public Agency's election to reject this Contract with the CalPERS Board of Administration pursuant to section 365, of Title 11, of the United States Bankruptcy Code or any similar provision of law.
 - (e) Public Agency's election to assign this Contract without the prior written consent of the CalPERS' Board of Administration.
 - (f) The termination of this Contract either voluntarily by request of Public Agency or involuntarily pursuant to the Public Employees' Retirement Law.
 - (g) Changes sponsored by Public Agency in existing retirement benefits, provisions or formulas made as a result of amendments, additions or deletions to California statute or to the California Constitution.

- 4. Employees of Public Agency in the following classes shall become members of said Retirement System except such in each such class as are excluded by law or this agreement:
 - a. Employees other than local safety members (herein referred to as local miscellaneous members).
- 5. In addition to the classes of employees excluded from membership by said Retirement Law, the following classes of employees shall not become members of said Retirement System:
 - a. ALL HOURLY PAID OR HOURLY BASIS EMPLOYEES;
 - b. ASSESSOR:
 - c. COLLECTORS; AND
 - d. LOCAL SAFETY EMPLOYEES.
- 6. This contract shall be a continuation of the contract of the Los Alisos Water District, hereinafter referred to as "Former Agency". The accumulated contributions, assets and liability for prior and current service under the Former Agency's contract shall be merged pursuant to Section 20508 of the Government Code. Such merger occurred December 31, 2000.
- 7. This contract shall be a continuation of the contract of the Santiago County Water District, hereinafter referred to as "Former Agency". The accumulated contributions, assets and liability for prior and current service under the Former Agency's contract shall be merged pursuant to Section 20508 of the Government Code. Such merger occurred July 1, 2006.
- 8. The percentage of final compensation to be provided for each year of credited prior and current service for local miscellaneous members in employment before and not on or after July 1, 2008 shall be determined in accordance with Section 21354 of said Retirement Law, subject to the reduction provided therein for service prior to March 31, 1975, termination of Social Security, for members whose service has been included in Federal Social Security (2% at age 55 Full and Modified).
- 9. The percentage of final compensation to be provided for each year of credited prior and current service for local miscellaneous members in employment on or after July 1, 2008 and not entering membership for the first time in the miscellaneous classification after the effective date of this amendment to contract shall be determined in accordance with Section 21354.4 of said Retirement Law, subject to the reduction provided therein for service prior to March 31, 1975, termination of Social Security, for members whose service has been included in Federal Social Security (2.5% at age 55 Full and Modified).

- 10. The percentage of final compensation to be provided for each year of credited current service as a local miscellaneous member entering membership for the first time in the miscellaneous classification after the effective date of this amendment to contract shall be determined in accordance with Section 21353 of said Retirement Law (2% at age 60 Full).
- 11. Public Agency elected and elects to be subject to the following optional provisions:
 - a. Section 21574 (Fourth Level of 1959 Survivor Benefits).
 - b. Section 20042 (One-Year Final Compensation) for local miscellaneous members entering membership on or prior to the effective date of this amendment to contract.
 - c. Section 20938 (Limit Prior Service to Members Employed on Contract Date).
 - d. Section 21548 (Pre-Retirement Option 2W Death Benefit).
 - e. Section 21024 (Military Service Credit as Public Service).
 - f. Section 20475 (Different Level of Benefits). Section 21353 (2% @ 60 Full formula) and Section 20037 (Three-Year Final Compensation) are applicable to local miscellaneous members entering membership for the first time in the miscellaneous classification after the effective date of this amendment to contract.
- 12. Public Agency, in accordance with Government Code Section 20790, ceased to be an "employer" for purposes of Section 20834 effective on June 16, 1979. Accumulated contributions of Public Agency shall be fixed and determined as provided in Government Code Section 20834, and accumulated contributions thereafter shall be held by the Board as provided in Government Code Section 20834.
- 13. Public Agency shall contribute to said Retirement System the contributions determined by actuarial valuations of prior and future service liability with respect to local miscellaneous members of said Retirement System.
- 14. Public Agency shall also contribute to said Retirement System as follows:
 - a. Contributions required per covered member on account of the 1959 Survivor Benefits provided under Section 21574 of said Retirement Law. (Subject to annual change.) In addition, all assets and liabilities of Public Agency and its employees shall be pooled in a single account, based on term insurance rates, for survivors of all local miscellaneous members.

- b. A reasonable amount, as fixed by the Board, payable in one installment within 60 days of date of contract to cover the costs of administering said System as it affects the employees of Public Agency, not including the costs of special valuations or of the periodic investigation and valuations required by law.
- c. A reasonable amount, as fixed by the Board, payable in one installment as the occasions arise, to cover the costs of special valuations on account of employees of Public Agency, and costs of the periodic investigation and valuations required by law.
- 15. Contributions required of Public Agency and its employees shall be subject to adjustment by Board on account of amendments to the Public Employees' Retirement Law, and on account of the experience under the Retirement System as determined by the periodic investigation and valuation required by said Retirement Law.
- 16. Contributions required of Public Agency and its employees shall be paid by Public Agency to the Retirement System within fifteen days after the end of the period to which said contributions refer or as may be prescribed by Board regulation. If more or less than the correct amount of contributions is paid for any period, proper adjustment shall be made in connection with subsequent remittances. Adjustments on account of errors in contributions required of any employee may be made by direct payments between the employee and the Board.

| B. | This amendment shall be effective on the _ | , day of |
|-----|-------------------------------------------------------------------------------------------|--------------------------------------------------|
| | RD OF ADMINISTRATION LIC EMPLOYEES' RETIREMENT SYSTEM | BOARD OF DIRECTORS IRVINE RANCH WATER DISTICT |
| CUS | EN DE FRANK, CHIEF TOMER ACCOUNT SERVICES DIVISION LIC EMPLOYEES' RETIREMENT SYSTEM | BYPRESIDING OFFICER |
| | | Witness Date |
| | | Attest: |
| | | Clerk |

AMENDMENT CalPERS ID #5161985321 PERS-CON-702A

CALIFORNIA PUBLIC EMPLOYEES' RETIREMENT SYSTEM

Actuarial and Employer Services Branch Public Agency Contract Services (888) CalPERS (225-7377)

SUMMARY OF MAJOR PROVISIONS

2% @ 60 Formula (Section 21353) Local Miscellaneous Members

SERVICE RETIREMENT

To be eligible for service retirement, a member must be at least age 50 and have five years of CalPERS credited service. There is no compulsory retirement age.

The monthly retirement allowance is determined by age at retirement, years of service credit and final compensation. The basic benefit is 2% of final compensation for each year of credited service upon retirement at age 60. If retirement is earlier than age 60, the percentage of final compensation decreases for each quarter year of attained age to 1.092% at age 50. If retirement is deferred beyond age 60, the percentage of final compensation increases for each quarter year of attained age to 2.418% at age 63.

Final compensation is the average monthly pay rate during the last consecutive 36 months of employment, or 12 months if provided by the employer's contract, unless the member designates a different period of 36 or 12 consecutive months when the average pay rate was higher.

DISABILITY RETIREMENT

Members substantially incapacitated from performing the usual duties for the position for his/her current employer, <u>and</u> from performing the usual duties of the position for other CalPERS covered employers (including State agencies, schools, and local public agencies), and where similar positions with these other employers with reasonably comparable in pay, benefits, and promotional opportunities are not available, would be eligible for disability retirement provided they have at least five years of service credit. The monthly retirement allowance is 1.8% of final compensation for each year of service. The maximum percentage for members who have between 10.000 and 18.518 years of service credit is one-third of their final compensation. If the member is eligible for service retirement the member will receive the highest allowance payable, service or disability. If provided by the employer's contract, the benefit would be a minimum of 30% of final compensation for the first five years of service credit, plus 1% for each additional year of service to a maximum benefit of 50% of final compensation.

INDUSTRIAL DISABILITY RETIREMENT

If provided by the employer's contract, members permanently incapacitated from performing their duties, as defined above under Disability Retirement, and the disability is a result of a job-related injury or illness may receive an Industrial Disability Retirement benefit equal to 50% of their final compensation. If provided in the employer's contract and the member is totally disabled, the disability retirement allowance would equal 75% of final compensation in lieu of the disability retirement allowance otherwise provided. If the member is eligible for service retirement, the service retirement allowance is payable. The total allowance cannot exceed 90% of final compensation.

PRE-RETIREMENT DEATH BENEFITS

<u>Basic Death Benefit</u>: This benefit is a refund of the member's contributions plus interest and up to six months' pay (one month's salary rate for each year of current service to a maximum of six months).

1957 Survivor Benefit: An eligible beneficiary may elect to receive either the Basic Death Benefit or the 1957 Survivor Benefit. The 1957 Survivor Benefit provides a monthly allowance equal to one-half of the highest service retirement allowance the member would have received had he/she retired on the date of death. The 1957 Survivor Benefit is payable to the surviving spouse or registered domestic partner until death or to eligible unmarried children until age 18.

1959 Survivor Benefit: (If provided by the employer's contract and the member is not covered under social security.) A surviving spouse or registered domestic partner and eligible children may receive a monthly allowance as determine by the level of coverage. This benefit is payable in addition to the Basic Death Benefit or 1957 Survivor Benefit. Children are eligible if under age 22 and unmarried.

<u>Pre-Retirement Optional Settlement 2 Death Benefit</u>: (If provided by the employer's contract.) The spouse or registered domestic partner of a deceased member, who was eligible to retire for service at the time of death, may to elect to receive the Pre-Retirement Optional Settlement 2 Death Benefit in lieu of the lump sum Basic Death Benefit. The benefit is a monthly allowance equal to the amount the member would have received if he/she had retired for service on the date of death and elected Optional Settlement 2, the highest monthly allowance a member can leave a spouse or registered domestic partner.

COST-OF-LIVING ADJUSTMENTS

The cost of living allowance increases are limited to a maximum of 2% compounded annually unless the employer's contract provides a 3, 4, or 5% increase.

DEATH AFTER RETIREMENT

The lump sum death benefit is \$500 (or \$600, \$2,000, \$3,000, \$4,000 or \$5,000 if provided by the employer's contract) regardless of the retirement plan chosen by the member at the time of retirement.

TERMINATION OF EMPLOYMENT

Members who have separated from employment may elect to leave their contributions on deposit or request a refund of contributions and interest. Those who leave their contributions on deposit may apply at a later date for a monthly retirement allowance if the minimum service and age requirements are met. Members who request a refund of their contributions terminate their membership and are not eligible for any future benefits unless they return to CalPERS membership.

EMPLOYEE CONTRIBUTIONS

Miscellaneous members covered by the 2% @ 60 formula contribute 7% of reportable earnings. Those covered under a modified formula (coordinated with Social Security) do not contribute on the first \$133.33 earned.

The employer also contributes toward the cost of the benefits. The amount contributed by the employer for current service retirement benefits generally exceeds the cost to the employee. In addition, the employer bears the entire cost of prior service benefits (the period of time before the employer provided retirement coverage under CalPERS). All employer contribution rates are subject to adjustment by the CalPERS Board of Administration.

EXHIBIT "C"



California Public Employees' Retirement System Actuarial Office

P.O. Box 942709 Sacramento, CA 95812-1494 TTY: (877) 249-7442

(888) 225-7377 phone • (916) 795-2744 fax

www.calpers.ca.gov

March 14, 2012

CALPERS ID: 5161985321

Employer Name: IRVINE RANCH WATER DISTRICT

Rate Plan: MISCELLANEOUS PLAN

Re: New 2% @ 60 Full Formula and 3 Year Final Compensation Second Tier within a Non-pooled Plan (Section

20475: Different Level of Benefits Provided for New Employees)

Dear Requestor:

As requested, employer contribution rate information on your proposed second tier follows.

If you are aware of others interested in this information (i.e. payroll staff, county court employees, port districts, etc.), please inform them.

The information is based on the most recent annual valuation and is good until the completion of the next annual valuation, that is, the annual valuation as of June 30, 2011. If your agency has not taken action to amend its contract and we have already completed the June 30, 2011 annual valuation report, you must contact the Retirement Contract Services Unit for an updated cost analysis.

If the employee contribution rate changes, that change would take place immediately. There will be no immediate employer contribution rate impact from this amendment. Ultimately, though, your employer normal cost will decrease. If the mix of active member entry ages were the same for both the current continuing first tier employees and the new second tier employees, the decrease in the employer rate would be 2.7% and the decrease in the employee contribution rate would be 1%.

The employer rate reduction will occur gradually, beginning on July 1, 2014, if there are second tier employees hired on or before June 30, 2012. For fiscal years 2014/2015 and beyond, the projected annual amount of rate reduction you can expect from introducing a second tier is approximately equal to the ratio of your second tier annual payroll to your total plan annual payroll two and a half years earlier. For example if 1/10 of your Miscellaneous Plan members were in second tier on June 30, 2012 and the ultimate expected normal cost decrease was 2.7%, the cumulative rate reduction you can expect by the 2014/2015 fiscal year would be $1/10 \times 2.7\% = 0.27\%$.

To initiate an amendment to the contract, please follow the Contract Amendment Request process on MyCalPERS with our Retirement Contract Services Unit, indicating your wish to contract for Section 20475 (Different Level of Benefits) and identifying the group(s) to which the benefit reduction applies.

In sections 20463 (b) and (c), the California Public Employees' Retirement Law requires the governing body of a public agency within five days of receipt of the contract amendment cost analysis, to provide each employee organization with a copy of the analysis. If this cost analysis was requested by an employee organization, the employee organization is also required within five days of receipt of the analysis, to provide a copy of the analysis to the public agency.

If you have questions, please call (888) CalPERS (225-7377).

KERRY J. WORGAN, MAAA, FSA, FCIA Senior Pension Actuary, CalPERS

September 24, 2012

Prepared by: Gretchen Maswadeh

Submitted by: Janet Wells

Approved by: Paul Cook

ACTION CALENDAR

2013 MEDICAL INSURANCE COVERAGE RENEWAL

SUMMARY:

The District currently utilizes the CalPERS medical insurance program and receives premium rates each year in advance of open enrollment in September or October. For the 2013 calendar year, CalPERS has notified the District of premium increases for each of the specific plans from which IRWD employees can choose.

IRWD has retained a consultant, Aon Hewitt, to review the District's overall retirement and health benefits package to maximize value to the employees and develop an equitable cost sharing method to minimize increasing exposure to rising costs. The study is on-going, with further results to be delivered in the area of health benefits. Initial recommendations from the consultant include continuing in the CalPERS medical insurance program for calendar year 2013. As a result, staff recommends that the District make adjustments to the employee contribution rates for the CalPERS medical plans in line with the District's past practices. With the recommended adjustments to employee contributions and assuming similar plan enrollments as for 2012, the District's projected overall medical insurance costs for FY 2012-13 (\$3,692,688) will increase by 6.7% over projected actual costs for FY 2011-12 (\$3,460,560).

BACKGROUND:

Medical Insurance Premiums:

The District has been notified that for the 2013 contract year, premiums for the District's plans will change as follows:

| | 2013 Premiums | 2012 Premiums |
|---------------------------|-----------------|-----------------|
| PERS Care | 5.23% increase | 15.15% increase |
| PERS Choice | 16.17% increase | 1.92% increase |
| PERS Select | -0.04% decrease | -1.06% decrease |
| Blue Shield Advantage HMO | 10.34% increase | 2.77% increase |
| Blue Shield Net Value HMO | 9.58% increase | 2.72% increase |
| Kaiser Permanente | 9.01% increase | 7.28% increase |

Plan Design Changes:

Staff has not been notified of any substantive changes to the plan designs or benefits available to employees under the current CalPERS health plan offerings. Employees will be notified of any changes that may affect their health plan choices prior to open enrollment. The CalPERS open enrollment period is September 10, 2012 through October 5, 2012. Employees have been notified during open enrollment meetings in September to make their open enrollment selections by the end of the month.

Action Calendar: 2013 Medical Insurance Coverage Renewal

September 24, 2012

Page 2

Proposed Changes to Employee and Employer Contributions:

Staff recommends that modifications be made to employee contributions for calendar year 2013 based on the District's past practice of using the high enrollment PPO plan (PERS Choice) to set employee and employer contributions, and setting the employee and employer contributions for the other plans by using the calculated employer contribution for the PERS Choice plan. For plans with lower monthly premiums than the PERS Choice plan, staff recommends a strategy that shares the potential savings associated with enrollment in these plans between the employee and the employer in order to provide an incentive for employees who elect to enroll in one of these lower cost plans. Attached is Exhibit "A" which outlines the proposed employee and employer costs for this recommendation by plan and in the aggregate.

Employee and employer contributions for 2012 and proposed contributions for 2013 as shown in Exhibit "A" for 2013 are summarized in the tables below.

2012 and Proposed 2013 Monthly Contributions and Premiums

| Plan Providers | 2013 Premium Change | 2012 Employee Contribution (Emp/Emp+1/Fam) | 2012 District Contribution (Emp/Emp+1/Fam) | Proposed 2013 Employee Contribution (Emp/Emp+1/Fam) | Proposed 2013 District Contribution (Emp/Emp+1/Fam) | Total 2013 Premium (Emp/Emp+1/Fam) |
|------------------------------------------------------|---------------------------|-----------------------------------------------|------------------------------------------------------------------|-------------------------------------------------------------|-------------------------------------------------------------------------|-------------------------------------------------------------------------|
| PERS Care PPO PERS Choice PPO | 5.23% | \$421 / \$843 / \$1110 \$36 / \$71 / \$107 | \$490 /\$980/ \$1261 \$490 /\$980/ \$1261 | \$441/\$882/\$1152 \$60/\$120/\$160 | \$552 /\$1103/ \$1429 \$551 /\$1103/ \$1429 | \$993 /\$1985/ \$2581 \$611 /\$1223/ \$1589 |
| PERS Choice PPO PERS Select PPO Blue Shield Access + | -0.04% 10.34% | \$20 / \$40 / \$60 \$88/ \$178 / \$246 | \$427 /\$853/ \$1101 | \$20 / \$40 / \$60 | \$426 /\$853/ \$1101 | \$446 /\$893/ \$1161 |
| Blue Shield NetValue Kaiser Permanente | 9.58% 9.01% | \$7 / \$15 / \$33 \$15 / \$30 / \$54 | \$495/\$989/\$1271 \$495 /\$989/\$1272 \$498 /\$996/\$1279 | \$92/ \$184 / \$246 \$7 / \$15 / \$33 \$7 /\$15/ \$33 | \$552 /\$1104/ \$1428 \$543 /\$1085/ \$1397 \$552 /\$1103/ \$1420 | \$644 /\$1288/ \$1674 \$550 /\$1100/ \$1430 \$559 /\$1118/ \$1453 |

Proposed 2013 Annual Contributions and Premiums

| | 1 10p03cu 201 | J Milliam Collaborate | illo alla i icilitallio | |
|-----------------------|--------------------------------------------------------------|--------------------------------------------------------------|------------------------------------------------------------------------------|---------------------------------------------|
| Plan Providers | Proposed 2013 Employee Contribution (Emp/Emp+1/Fam) | Proposed 2013 District Contribution (Emp/Emp+1/Fam) | Proposed 2013 Employee Contribution as % of Premium (Emp/Emp+1/Fam) | Total 2013 Premium (Emp/Emp+1/Fam) |
| PERS Choice PPO | \$720/\$1440/\$1920 | \$6612/\$13236/\$17148 | 9.8% / 9.8% / 10.1% | \$7332/\$14676/\$19068 |
| Blue Shield Advantage | \$1104/\$2208/\$2952 | \$6624/\$13248/\$17136 | 14.3% / 14.3% / 14.7% | \$7728/\$15456/\$20088 |
| Kaiser Permanente | \$84/\$180/\$396 | \$6624/\$13236/\$17040 | 1.3% / 1.3% / 2.3% | \$6708/\$13416/\$17436 |
| PERS Care PPO | \$5292/\$10584/\$13824 | \$6624/\$13236/\$17148 | 44.4% / 44.4% / 44.6% | \$11916/\$23820/\$30972 |
| PERS Select PPO | \$240/\$480/\$720 | \$5112/\$10236/\$13212 | 4.5% / 4.5% / 5.2% | \$5352/\$10716/\$13932 |
| Blue Shield NetValue | \$84/\$180/\$396 | \$6516/\$13020/\$16764 | 1.3% / 1.3% / 2.3% | \$6600/\$13200/\$17160 |
| | | | | |

CalPERS Administrative Fees and Reserves:

From July 2011 through June 2012, the CalPERS administrative fee was 0.36%. Staff has been notified that the administrative fee effective July 1, 2012 will decrease to 0.25%. The administrative fee is calculated on total active and total retired health premiums each month. CalPERS can also charge up to 4% for a contingency reserve fund but has not charged once since 1985. There was no contingency reserve fee charged for the 2012 calendar year, and to date we have not been notified of any contingency reserve fees for 2013.

Action Calendar: 2013 Medical Insurance Coverage Renewal

September 24, 2012

Page 3

FISCAL IMPACTS:

Renewal of the District's current health insurance coverage with CalPERS, as represented in Table A, will result in total projected expenses for FY 2012-13 of \$3,660,230. The District's budget for this coverage for FY 2012-13 is \$3,826,330. Projected annual medical insurance premiums for FY 2012-13 will be approximately \$166,100 (4.3%) under budget.

ENVIRONMENTAL COMPLIANCE:

This item is not a project as defined in the California Environmental Quality Act Code of Regulations, Title 14, Chapter 3, Section 15378.

RECOMMENDATION:

THAT THE BOARD AUTHORIZE THE CONTINUANCE OF THE DISTRICT'S HEALTH CARE COVERAGE WITH CALPERS FOR THE CALENDAR YEAR 2013 AND APPROVE CHANGES IN EMPLOYEE CONTRIBUTION LEVELS AS RECOMMENDED.

LIST OF EXHIBITS:

Exhibit "A" - Medical Premium Comparison with Increased Employee Contributions

Irvine Ranch Water District 2013 CalPERS Monthly Medical Insurance Premiums Comparison and Proposed IRWD Payroll Deductions

| | 0040 | 2012 | 2013 | 2013 | | 2012 | Proposed |
|-----------------------------|--------------------|----------------------------------|-----------------------------------|--------------------|--------------|-------------------------|------------------------|
| | 2012 Enrollment | Medical Premiums | Medical Premiums | Premium In | creases % | P/R Deductions | 2013 P/R Deductions |
| PERS Care PPO | Linominone | Tiomanio | Tromano | • | 70 | Boddollorio | Doddonono |
| Single | 0 | \$943.26 | \$992.61 | \$49.35 | 5.23% | \$421.00 | \$441.00 |
| Two Party | 0 | \$1,886.52 | \$1,985.22 | \$98.70 | 5.23% | \$843.00 | \$882.00 |
| Family | 0 | \$2,452.48 | \$2,580.79 | \$128.31 | 5.23% | \$1,110.00 | \$1,152.00 |
| | <u>0</u> | \$0.00 | \$0.00 | | | \$0.00 | \$0.00 |
| PERS Choice PPO | | | | | | | |
| Single | 28 | \$526.19 | \$611.30 | \$85.11 | 16.17% | \$36.00 | \$60.00 |
| Two Party | 35 | \$1,052.38 | \$1,222.60 | \$170.22 | 16.17% | \$71.00 | \$120.00 |
| Family | <u>50</u> | \$1,368.09 | \$1,589.38 | \$221.29 | 16.18% | \$107.00 | \$160.0 |
| | 113 | \$119,971.12 | \$139,376.40 | | | \$8,843.00 | \$13,880.00 |
| PERS Select PPO | | | | | | | |
| Single | 1 | \$446.68 | \$446.49 | (\$0.19) | -0.04% | \$20.00 | \$20.0 |
| Two Party | Ö | \$893.36 | \$892.98 | (\$0.38) | -0.04% | \$40.00 | \$40.0 |
| Family | 2 | \$1,161.37 | \$1,160.87 | (\$0.50) | -0.04% | \$60.00 | \$60.0 |
| , | <u>2</u> 3 | \$2,769.42 | \$2,768.23 | (40.00) | 0.01,0 | \$140.00 | \$140.00 |
| Blue Shield Access + | | | | | | | |
| Single | 11 | \$583.60 | \$643.93 | \$60.33 | 10.34% | \$88.00 | \$92.0 |
| Two Party | 7 | \$1,167.20 | \$1,287.86 | \$120.66 | 10.34% | \$178.00 | \$184.0 |
| Family | <u>28</u> | \$1,517.36 | \$1,674.22 | \$156.86 | 10.34% | \$246.00 | \$246.0 |
| 1 dilliny | 46 | \$57,076.08 | \$62,976.41 | ψ130.00 | 10.5470 | \$9,102.00 | \$9,188.0 |
| D. 0// 111/ 0// 1 | | | | | | . , | |
| Blue Shield NetValue Single | 7 | \$501.93 | \$550.03 | \$48.10 | 9.58% | \$7.00 | \$7.0° |
| Two Party | 1 | \$501.93 | \$550.03 \$1,100.06 | \$48.10 \$96.20 | 9.58% | \$7.00 \$15.00 | \$7.0 \$15.0 |
| Family | <u>13</u> | \$1,005.80 \$1,305.02 | \$1,100.00 \$1,430.08 | \$125.06 | 9.58% | \$13.00 | \$13.0 |
| 1 army | 21 | \$21,482.63 | \$23,541.31 | ψ125.00 | 9.0070 | \$493.00 | \$493.00 |
| | | | | ľ | | | |
| Kaiser HMO | 40 | ©E40.70 | # 550.05 | £40.40 | 0.040/ | 045.00 | |
| Single | 18 | \$512.76 | \$558.95 | \$46.19 | 9.01% | \$15.00 | \$7.0 |
| Two Party Family | 18 | \$1,025.52 | \$1,117.90 | \$92.38 | 9.01% | \$30.00 | |
| ганну | <u>49</u> 85 | <u>\$1,333.18</u> \$93,014.86 | <u>\$1,453.27</u> \$101,393.53 | \$120.09 | 9.01% | \$54.00 \$3,456.00 | \$33.00 \$2,013.00 |
| | | ψοσ,σ 1 1.00 | Ψ101,000.00 | | | ψο, 400.00 | Ψ2,010.00 |
| PERS Choice LA | | - A | | | | | |
| Single | 0 | \$505.63 | \$587.46 | \$81.83 | 16.18% | \$36.00 | , |
| Two Party | 3 | \$1,011.26 | \$1,174.92 | \$163.66 | 16.18% | \$71.00 | \$120.0 |
| Family | 3 3 6 | <u>\$1,314.64</u> \$6,977.70 | \$1,527.40 \$8,106.96 | \$212.76 | 16.18% | \$107.00 \$534.00 | \$160.00 |
| | U | φο,977.70 | \$6,100.90 | | | \$554.00 | \$840.00 |
| PERS Select LA | | | | | | | |
| Single | 0 | \$429.22 | \$429.08 | (\$0.14) | -0.03% | \$20.00 | \$20.0 |
| Two Party | 0 | \$858.44 | \$858.16 | (\$0.28) | -0.03% | \$40.00 | \$40.0 |
| Family | <u>0</u> | <u>\$1,115.97</u> \$0.00 | <u>\$1,115.61</u> \$0.00 | (\$0.36) | -0.03% | \$60.00 | \$60.0 |
| | U | Φ0.00 | φυ.υυ | | | \$0.00 | \$0.00 |
| Blue Shield Access + | | | | | | | |
| Single | 1 | \$510.72 | \$530.75 | \$20.03 | 3.92% | \$88.00 | \$92.0 |
| Two Party | 1 | \$1,021.44 | \$1,061.50 | \$40.06 | 3.92% | \$178.00 | \$184.0 |
| Family | <u>1</u> 3 | \$1,327.87 \$2,860.03 | \$1,379.95 \$2,972.20 | \$52.08 | 3.92% | \$246.00 \$513.00 | \$246.0 \$533.0 |
| | | \$2,860.03 | \$2,972.20 | | | \$512.00 | \$522.0 |
| Blue Shield Net Value | 1 | | | | | | |
| Single | 0 | \$439.25 | \$453.35 | \$14.10 | 3.21% | \$7.00 | \$7.0 |
| Two Party | 1 | \$878.50 | \$906.70 | \$28.20 | 3.21% | \$15.00 | \$15.0 |
| Family | <u>2</u> 3 | <u>\$1,142.05</u> \$3,162.60 | <u>\$1,178.71</u> \$3,264.12 | \$36.66 | 3.21% | \$33.00 \$81.00 | \$33.00 \$81.00 |
| | | \$5,102.00 | ΨΟ,ΔΟ-Τ. ΙΔ | | | Ψ01.00 | Ψ01.0 |
| Kaiser LA | | | | | | | |
| Single | 2 | \$465.63 | \$502.40 | \$36.77 | 7.90% | \$15.00 | \$7.0 |
| Two Party | 1 | \$931.26 | \$1,004.80 | \$73.54 | 7.90% | \$30.00 | |
| Family | <u>2</u> 5 | \$1,210.64 \$4,283.80 | \$1,306.24 \$4,622.08 | \$95.60 | 7.90% | \$54.00 \$168.00 | \$33.0 \$95.0 |
| | | ¥ 1,200,00 | Ψ .,022.00 | | | \$100.00 | ψ,σ,ο,ο |
| No coverage | | 00.55 | | 00.00 | | | |
| Single Two Party | 1 5 | \$0.00 | \$0.00 | \$0.00 | | \$0.00 | \$0.0 |
| Family | 5 6 | \$0.00 \$0.00 | \$0.00 | \$0.00 | | \$0.00 | \$0.0 |
| r arring | <u>6</u> 12 | <u>\$0.00</u> \$0.00 | <u>\$0.00</u> \$0.00 | \$0.00 | 11 11 11 | <u>\$0.00</u> \$0.00 | \$0.0 \$0.0 |
| Monthly Premium | 14 | \$311,598.24 | \$349,021.24 | | | Ψ0.00 | \$0.0 |
| Less: Employee Contrib | outions | 23,329.00 | 27,252.00 | | / | | |
| Net Monthly Premium | | 288,269.24 | 321,769.24 | | | | |
| Net Annual Premium | | 3,459,230.88 | 3,861,230.88 | 402,000.00 | 11.62% | | |

| | | · | | |
|--|--|---|--|--|
| | | | | |
| | | | | |
| | | | | |
| | | | | |
| | | | | |

September 24, 2012

Prepared by: M. Jack Submitted by: K. Burton

Approved by: Paul Cook

ACTION CALENDAR

ON-CALL CONSTRUCTION INSPECTION SERVICES

SUMMARY:

The current construction inspection workload for capital, development and operational improvement projects continues to exceed a level that cannot be supported by the District's inspection staff. Staff recommends that the Board authorize the General Manager to execute a Professional Services Agreement with AndersonPenna in the amount of \$400,000 for two years of on-call construction inspection services.

BACKGROUND:

The District's current and upcoming inspection workload for capital, development and operational improvement projects continues to exceed the level that cannot be supported by the District's inspection staff. The District's construction inspection group consists of five staff inspectors and one consultant field inspector that are currently responsible for the inspection, field coordination, documentation and record drawing preparation of over 147 projects spread across the District. The group is also supported by an additional three consultant treatment plant inspectors that are assigned to the Michelson Water Recycling Plant (MWRP) Phase II Expansion Project and Wells 21 and 22 Desalter Project.

Based on currently active and upcoming construction projects, staff anticipates the need for the continued support of one full time field inspector for a period of up to two years. The three consultant treatment plant inspectors will also continue to be utilized on the upcoming MWRP Biosolids and Baker Water Treatment Plant projects. Upon completion of the current high volume of construction projects, staff anticipates that these inspection services will no longer be required as the workload should return to a level that can be supported by District inspection staff.

Construction Inspector Selection Process:

The current consultant field inspector provided by Tetra Tech has worked well within the inspection group and has demonstrated the ability to inspect and coordinate multiple projects simultaneously. The existing one year on-call inspection services contract with Tetra Tech in the amount of \$200,000 is nearly expended and Mark Sanchez, the inspector assigned to IRWD, is in the process of changing employment to AndersonPenna.

Staff met with AndersonPenna, the construction management and inspection services company, that recently hired Mark Sanchez and negotiated the same very favorable fully burdened rate of \$95 per hour for Mark Sanchez, which includes a truck and fuel, cell phone and laptop computer.

Action Calendar: On-Call Construction Inspection Services

September 24, 2012

Page 2

Staff recommends awarding a Professional Services Agreement to AndersonPenna in the amount of \$400,000 for up to two years of on-call field inspection services. AndersonPenna's scope of work and billing rate schedule are attached as Exhibit "A".

FISCAL IMPACTS:

Funding for the construction inspection services will be provided from the various developer and capital projects being constructed as part of each project's budget.

ENVIRONMENTAL COMPLIANCE:

Not applicable.

COMMITTEE STATUS:

This item was reviewed at the Engineering and Operations Committee on September 18, 2012.

RECOMMENDATION:

THAT THE BOARD AUTHORIZE THE GENERAL MANAGER TO EXECUTE A PROFESSIONAL SERVICES AGREEMENT WITH ANDERSONPENNA IN THE AMOUNT OF \$400,000 FOR ON-CALL CONSTRUCTION INSPECTION SERVICES.

LIST OF EXHIBITS:

Exhibit "A" - AndersonPenna Inspection On-Call Proposal

EXHIBIT "A"



24 August 2012

Mr. Mike Jack
Construction Inspection Manager
Irvine Ranch Water District
15600 Sand Canyon Avenue
Irvine, California 92618
email: jack@irwd.com

Subject: Proposal to Provide As Needed Inspection Services

Dear Mike:

Pursuant to your recent request, AndersonPenna Partners is pleased to submit this letter proposal offering candidates to provide as needed inspection for the Irvine Ranch Water District projects.

Attached are several inspector resumes and a rate schedule that includes rates for both prevailing wage and non-prevailing wage regular and overtime work.

We appreciate the opportunity to propose on this work, and hope to establish a positive working relationship with the District. If there are any questions regarding this proposal, please contact me at (951) 840-5920 or GHeinbuch@andpen.com

Respectfully submitted, AndersonPenna Partners, Inc.

Digitally signed by Gary Heinbuch
DN: cn=Gary Heinbuch,
o=AndersonPenna Partners, Inc.,
ou=Construction Services,
amalignishin by the Bandoon come Construction

emall=gheinbuch@andpen.com, c=US Date: 2012.08.26 20:23:05 -07'00'

Gary Heinbuch Senior Construction Manager Dino P. D'Emilia

Vice President, Construction Services

20280 Acacia Street, Suite 100 . Newport Beach, CA 92660

www.andpen.co

m

PHN 949 428 1500 . FAX 949 258 5053

Certified UDBE

Mark Sanchez Inspector

Mr. Sanchez is highly skilled at performing construction oversight of sanitary sewer systems; pump stations; water infrastructure; wastewater treatment plants; and roadway construction. He excels at interpreting plans and specifications, performing on-site inspections and providing final completion punch-list and warranty walkthroughs. He has sound knowledge of all phases of construction, from award of contract through project completion. Mr. Sanchez has maintained an excellent working relationship with project owners through his meticulous documentation and effective communication skills.

RELEVANT EXPERIENCE

Transmission Mains/ Pipes

Relocation of 30-inch Eastern Transmission Line, Moulton Niguel Water District and City of San Juan Capistrano, CA: inspector for the relocation of a 30-inch concrete mortar lined cement water transmission main. A portion of the project included micro tunneling approximately 125 linear feet under Oso Creek and the excavation of a bore and receiving pit.

Education

Chaffey Junior College

Registrations/Certifications

Metrolink Safety Trained

ACI Concrete field Testing Technician #00163572

10-Hour Construction OSHA Safety

Heavy Equipment- Teamster Union Training

Years of Experience

Entered the profession in 2000.

On-Call Construction Observation Services, Irvine Ranch Water District, Irvine, CA: A contract inspector for several projects with the District including the installation of new water mains (up to 12-inch), lowering of water mains, service connections, house Line connections, fire services, water quality testing, street resurfacing, pulling permits, and managing punch list items to completion.

Vista Del Verde Village IV Improvement, Yorba Linda Water District, Yorba Linda, CA: Inspector for this project involving the construction of 4,000 linear feet of 12-inch C900 PVC water main, 36-inch CML&C water main pipe, and 4,500 linear feet of 36-inch Zone 4 CML&C steel pipe to serve a new planned community development. Project duties included involvement with all shutdowns and tie-ins to all existing water mains.

Lakeview Avenue Water Pipeline Toll Bros. 36 Inch Zone 4 Domestic Water Transmission Main, Yorba Linda Water District, CA: Inspector for the construction of 1,300 linear feet of 36-inch Zone 4 CML&C steel pipe. Project duties included involvement with all shutdowns and tie-ins to all existing water mains.

Sewers

Verdugo A venue Sanitary Sewer Improvement, City of Burbank, CA: Inspector for the construction of a sanitary sewer main and appurtenances, storm drain improvements, and permanent street and alley resurfacing. This project also involved ties into live sewers, requiring temporary sewer bypass during construction; pumps, hoses, and other equipment were necessary to divert the flow, including special equipment and devices including Cal-OSHA-acceptable lifeline harness system, breathing apparatus, and gas detection devices capable of identifying presence and levels of toxic gases. Other aspects of this project included micro tunneling and jack and bore.

Colorado Ocean Relief Project, City of Santa Monica, CA: Inspector for the Colorado and Ocean Avenue sewer system improvements which involved micro tunneling under the I-10 Freeway to install two 42-inch diameter high density polyethylene sewer lines. Project also included the fabrication of sewer manhole



structures, enlargement of existing sewer manholes, upgrading existing water lines, and installation of water service lines.

Headlands Development Project, South Coast Water District, Dana Point, CA: Inspector for the installation of 8-inch and 12-inch water main and appurtenances including water services, fire hydrants, air vacs, disinfection of pipeline and hydrostatic pressure testing; 8-inch sewer main and appurtenances including sewer services, cleanouts, manholes and air pressure testing.

Capital Improvement Replacements, Sanitary Sewer Improvements and Vista Lorna Sewer Realignment, Yorba Linda Water District, CA: Inspector for the construction of upsizing existing 8-inch sewer to 10- to 12-inch size VCP and the construction of manholes for new sewer lines and tie-ins to existing sewer. Project duties included air testing and creating a final video at the end of project.

Developments

University Park Project, Hover Development Company, Inc., Palm Desert, CA: Inspector for the construction of a 250-acre development site of a combination of residential and commercial tracts. Project involved the mass grading of over 1.5 million cubic yards of dirt; the construction of new roadways, sewer and domestic water services, and storm drain systems; and the installation of dry utility conduits. This project also included the construction of retaining walls and all aspects of landscaping construction, including two new parks.

Improvement Plans for Tentative Tract Map 16549 Lakeview Avenue - (Station 17+00 to 63+00), Yorba Linda Water District, CA, 2005 - Construction Observer during the construction of approximately 4,600 linear feet of 8-inch VCP sewer pipe. Project involved construction of manholes for new sewer lines and tie-ins to existing sewer. Project duties included air testing and creating final video at end of project.

Capital Street Water Improvements for Housing Developments, Lambert Ranch Phase 1 and 2 Portola Parkway: Inspector for this project consisting of installation of sanitary sewer, recycled water and domestic water with tie-ins to existing utilities on Portola Parkway. Currently finishing up two PRV stations for Lambert Ranch Phase 1 and 2 on Portola Springs which involved 16" CMLC transmission line BFV re-locations and construction of pre-cast PRV vaults with piping and cla-val installation.

Treatment Plants

Arsenic Treatment Plant Well 27, City of Lakewood, CA: Inspector for the Arsenic Treatment Plant consisting of three 22-foot long by 7-foot diameter horizontal filter vessels and a Chemical Treatment System which will be constructed within concrete containment bays complete with chemical dosing pumps and piping equipment. This system will monitor chlorine residual, turbidity and pH. The treatment plant will have a bolted steel backwash holding tank with a recycling pumping system. The system will operate automatically and utilize its own effluent for backwash water. The filter final effluent will be conveyed to an on-site potable storage tank.

Well Drilling and Equipping

Recycled Water Well 78, Irvine Ranch Water District, CA: Inspector for this project that involved underground cast in place vault construction with piping to existing IRWD recycled water connections to move water to be used for recycled water uses minimizing water contamination stemmed by El Toro Air Base. This involved coordinating water shut downs with IRWD. The United States Navy was involved in funding the project. This project was a High Profile job due to the location. IRWD had minimal complaints from the public during construction.



Recycled Water Well 107, Irvine Ranch Water District, CA: Inspector for an above ground Well Facility that will be used for potable water in Irvine. Worked closely with the District's groundwater groundwater geologists consultants to document all drilling procedures. Also responsible for coordinating water shut downs with IRWD.

Reservoirs

Cooks Reservoir Replacement, City of San Juan Capistrano, CA: Inspector for the demolition of an existing 0.3 MG reservoir and pump station. Project also involved the construction of a new 1.17 MG castin-place concrete reservoir; installation of an altitude valve vault, ancillary piping, and valves; excavation; shoring, rough grading, and stockpiling of graded material; finished grading; landscaping; surface improvements; electrical site work; and miscellaneous site improvements.

12 MG Ogden Reservoir Site Improvements, City of San Bernardino, CA: Inspector for site improvements to accommodate the future construction of a 12.0 MG partially buried reservoir and booster pump station at the Ogden site for the City of San Bernardino Municipal Water Department. Project included rough and fine grading, water piping, storm drainage system, on-site percolation basin, and fencing.

12 MG Medical Center (Scott Labs) Reservoir Construction, City of San Bernardino, CA: Inspector for the construction of a 12 MG concrete reservoir with site provisions for a future 12.0 MG reservoir for the City of San Bernardino Municipal Water Department. Appurtenant elements included site grading, water piping, storm drainage system, access, telemetry, lighting, landscaping, and security measures.

925-2A 6MG Pre-stressed Concrete Reservoir, City of Ontario, CA: Inspector for over-excavation and recompaction to build concrete reinforced reservoir pad. Observation included underground perforated pipe installation for leak drainage, placement of rebar for concrete pad, and seismic cable installation.

1010-2B 6MG Pre-stressed Reservoir, City of Ontario, Ontario, CA: Inspector during the placement of the reservoir wall. Project duties included inspection of all rebar, column, pedestals, and concrete pours. Project involved striping of all walls and columns, installation of new concrete mortar lined piping, and installation of storm drain structures.

Street Improvements/Roadway

Bid Schedule No. 1307: Rallroad and Street Improvements Project, City of Burbank, Burbank, CA: Inspector for this ARRA project that involves road improvements and widening for northbound traffic on Buena Vista Street from Winona Avenue to the I-5 NB ramps; road improvements and new catch basins on Buena Vista Street between N. San Fernando Boulevard and the I-5 NB ramps; a new pre-signal on Buena Vista Street for SB traffic approaching the railroad tracks; permanent closure of N. San Fernando Boulevard between Buena Vista Street and Winona Avenue; road improvements and widening of Winona Avenue between Buena Vista Street and N. San Fernando Boulevard; road improvements and new catch basin on Winona Avenue between Buena Vista Street and N. San Fernando Boulevard; modification of the existing traffic signal at the intersection of Buena Vista Street and Winona Avenue; and new signs and stripes on Buena Vista Street and Winona Avenue.

Buena Vista North Project, City of Burbank, CA: Inspector for the construction of sidewalk, pedestrian ramps, curb and gutter improvements, asphalt concrete pavement and asphalt concrete hot mix overlay, minor utility adjustments, and signs and striping improvements at Buena Vista Street from Vanowen Street to San Fernando Boulevard, excluding the intersection of Buena Vista Street and Empire Avenue. Project involved the removal of concrete curb, concrete gutter, and concrete sidewalk; the removal and reconstruction of pedestrian ramps with cast -in-place truncated domes and PCC driveway apron; furnishment and installation of surface applied truncated domes and water meter box; construction of



PCC curb, PCC gutter, PCC sidewalk, asphalt concrete (AC) leveling course, and asphalt-rubber hot mix (ARHM) pavement; cold milling of existing AC pavement; of manhole and cover to finished grade, water valve and cover to finished grade, and gas valve and cover to finished grade; construction surveying; environmental compliance (NPDES); and Traffic Control.

Miscellaneous

Peacock Hills Service Area Pressure Regulating Station, City of Oceanside, CA: Inspector for the expansion, upgrade, and installation of a new pressure regulating station facility. This project involved the construction of an aboveground concrete masonry unit building on a below-ground reinforced concrete slab and wall structure to house pipe lines, telemetry (SCADA) equipment, electrical and instrumentation equipment, CLA-VAL regulating valves, butterfly and gate valves, air and vacuum valves, manual air release valves, bridge and jib cranes, and other appurtenances. The pipeline work included the installation and testing of CML&C steel pipe and fabricated steel fittings and connections to the existing City of Oceanside facilities. The project also included upgrading the existing pressure regulating vault and converting it into a meter vault facility including magnetic flow meters, valves, electrical upgrades, and roof and wall retrofits. Other items of work included by-pass piping and appurtenances, grading, trench and structure excavation and backfill, site improvements, and excavation safety measures.

Natural Treatment System Basin Construction for PA 40 in Irvine, CA: Inspector for the construction of basin channeling for storm water runoff from streets and newly constructed town homes near the basin. The basin acts as a retention basin by planting native and non-native seed mixture to remove nitrates and other harmful water quality issues from storm water then allowing water to be released back to the ocean. The project included construction of water quality sample stations at three different locations for IRWD Water Quality to perform testing on water run-off. The project also involved constructing a construction access road with concrete decorative ramps to enter the basin for maintenance purposes and the site beautification near the school and shopping centers on Jeffrey and Trabuco.



Billing Rates

| | Regular Time | Overtime Hourly Rates | | | | | | |
|------------------------------------------|--------------------------|-----------------------|----------|----------------|--|--|--|--|
| Staff | Hourly Rate ¹ | Mon – Fri | Saturday | Sunday/Holiday | | | | |
| Principal Construction Manager | \$165 | \$165 | \$165 | \$165 | | | | |
| Sr. Construction Manager | \$150 | \$150 | \$150 | \$150 | | | | |
| Public Works Inspector (Prevailing Wage) | \$ 95 | \$ 95 | \$ 95 | \$ 95 | | | | |

The above hourly rates include all items necessary to perform the proposed scope of work including: Distribution of fringe benefits to inspection staff are covered by the current Prevailing Wage Determination. The billing rates above include inspection documents, tools and equipment, a vehicle (and all associated costs), and a cell phone.

Other Direct Costs: Reimbursement of extra-ordinary non-salary costs that are directly attributable to the project such as oversized and/or high volume color reproduction costs, site facility hard phone line and/or internet service charges, travel costs to remote fabrication yards / batch plants (in excess of 50 miles one-way), overnight postage / couriers, etc., are billed at actual cost plus 5 percent to cover overhead and administration. Travel charges to a casting/ fabrication yard or batch plant will include the hourly billing rate plus travel expenses as listed in the Caltrans Travel Guide (State rates).

Fees for expert witness services: Charged at \$300.00 per hour with a 4-hour minimum per day.

Fees for subconsultant services: Billed at actual cost plus 5 percent to cover overhead and administration.

Payment Terms: A late payment finance charge at a rate of 12 percent per annum will be applied to any unpaid balance commencing 60 days after the date of original invoice. This rate schedule is effective through December 31, 2012. Should the Contract duration be extended beyond October 31, 2012, rate will be subject to annual and/or periodic revisions as necessary to accommodate inflationary trends, salary adjustments and the general costs of business, as mutually agreeable to the parties and approved via Contract amendment prior to implementing higher rates.

Exclusions to Scope & Fee: The following items are specifically excluded:

- Legal advice
- Design engineering
- Temporary field office facilities, equipment, furniture and/or utilities
- Building Code Inspection, Soils and/or materials deputy inspection and/or testing
- Specialized Software (other than MS Office Suite) & MS Project



September 24, 2012 W

Prepared by: R. Joshi/M. Hoolihan

Submitted by: K. Burton

Approved by: Paul Cook

ACTION CALENDAR

POTABLE WATER SYSTEM HYDRAULIC MODEL **CONSULTANT SELECTION**

SUMMARY:

The 2012 Potable Water System Hydraulic Model project will provide an important tool to more efficiently plan, manage, and operate the District's potable water distribution system. Staff evaluated proposals submitted by six consultants for developing the hydraulic model and recommends the Board:

- Authorize a budget increase to the FY 2012-13 Capital Budget for Project 11384 by \$66,000, from \$401,500 to \$467,500;
- Approve an Expenditure Authorization in the amount of \$467,500 for Project 11384; and
- Authorize the General Manager to execute a Professional Services Agreement with AKM Consulting Engineers in the amount of \$359,690 for development of the hydraulic model.

BACKGROUND:

In the late 1990's the District developed a static hydraulic computer model. This model was an effective tool, but developed primarily to aid with preparation of the 1999/2000 Water Resources Master Plan.

Current technology allows for Extended Period Simulation (EPS) models to be developed and calibrated. The proposed project consists of developing a District-wide EPS potable water system hydraulic model. Major components of the project include a calibrated, extended period simulation, existing system model and an "ultimate" (in 2035) system model.

The hydraulic model will be used to more efficiently plan, manage, and operate the District's water infrastructure. Some of the uses include:

- Evaluating existing hydraulic capabilities of the District's distribution system and assist in optimizing operations;
- Identifying opportunities for energy savings through operational adjustments;
- Providing solutions to operational challenges high and low pressures;
- Optimizing water supply project infrastructure delivering new water supply projects to the distribution system; and
- Analyzing impacts of future development (or redevelopment) on regional facilities.

Action Calendar: Potable Water System Hydraulic Model Consultant Selection

September 24, 2012

Page 2

Consultant Selection:

In June 2012, a Request for Proposal was issued to 12 consulting firms: AKM Consulting Engineers (AKM), Brown & Caldwell, CDM Smith, DCSE, Dudek Consultants, HDR, Inc., ID Modeling, Kennedy/Jenks Consultants, RBF Consulting, Stantec, Tetra Tech, and MWH Americas, Inc. Six proposals were received from the following consultants/teams: AKM, DCSE, Dudek Consultants, ID Modeling/Stantec Team (IDM/Stantec), RBF Consulting, and MWH. The proposals were reviewed and ranked based on project understanding, technical approach, project team qualifications and experience, with the intent of interviewing the top two or three consultants. The cost proposals were submitted separately and not considered in the initial interview selection.

Based on the proposal evaluations, AKM and IDM/Stantec were shortlisted for interviews. Both teams were given an opportunity to present its approach for model development, calibration of the model, working with and training of District staff on using the model. Based on the evaluation, staff recommends that the project be awarded to AKM. Below are specific factors for selecting the AKM team:

- Demonstrated understanding of the District's system and the project: AKM demonstrated that they spent the time necessary during the proposal preparation period to develop a high degree of understanding of the District's potable water distribution system as shown by the hydraulic schematic of the system that was prepared for the proposal preparation and referenced for the interview;
- Preparation of field monitoring and data acquisition: AKM prepared a detailed field monitoring plan, including equipment rental for 51 pressure sites, 25 largest water users, and 12 flow monitoring locations. The proposal also included adequate time to accomplish the field work with minimal assistance by District staff;
- Diurnal curve development: The field monitoring effort supported the proposal to develop diurnal curves based on both land use types and pressure zones. While other teams proposed updating diurnal curves based on pressure zones, similar to techniques used by staff in the past, AKM also proposed isolating specific land use types to develop diurnal curves. Staff anticipates this effort will yield a more accurate calibrated model. Additionally, this work will provide new and more refined diurnal curves for updating the Water Resources Master Plan; and
- Collaboration, training, and data collection: The approach to collaboration, training, and
 data collection fit well with the needs and culture of the District and demonstrated how
 this can be accomplished with minimal impacts to the project schedule or budget. AKM
 suggested using training methods they currently employ in training its staff. Additionally,
 they demonstrated an understanding of the level of effort and interactions required to
 effectively train District staff.

The final consultant selection matrix is attached as Exhibit "A". The scope of work is attached as Exhibit "B."

Action Calendar: Potable Water System Hydraulic Model Consultant Selection

September 24, 2012

Page 3

AKM's proposal, for the amount of \$359,690, is approximately \$120,000 higher than the IDM/Stantec proposal in the amount of \$239,900. Staff believes that the demonstrated understanding of the appropriate level of effort and value-added components in AKM's proposal validate the higher cost:

- Field monitoring and diurnal curve development (+\$59,000): AKM's analysis resulted in approximately 50 field monitoring locations and one month of staff time. AKM's proposal specifically assigned a former water system operator to manage all of the field work and installation. In comparison, IDM/Stantec proposed eight field monitoring locations and less than two weeks of staff time. IDM/Stantec stated in the interview that additional field monitoring requirements would likely result in a contract variance.
- Data collection, control settings, training, and collaboration (+\$45,000): During the interview process, AKM articulated a more interactive approach to training and collaboration. Although AKM's approach will take more time in one-on-one interactions with both Engineering and Operations staff, this investment of time and effort is required for the work envisioned.

FISCAL IMPACTS:

Project 11384 (1095) is included in the FY 2012-13 Capital Budget. A budget increase and Expenditure Authorization are requested as shown in the table below and in Exhibit "C":

| | Project | Current | Addition | Total | Existing | This EA | Total EA |
|---|--------------|-----------|-------------------------|-----------|----------|-----------|-----------|
| | No. | Budget | <reduction></reduction> | Budget | EA | Request | Request |
| _ | 11384 (1095) | \$401,500 | \$66,000 | \$467,500 | \$0 | \$467,500 | \$467,500 |

ENVIRONMENTAL COMPLIANCE:

This project is exempt from the California Environmental Quality Act (CEQA) as authorized under the California Code of Regulations, Title 14, Chapter 3, Section 15262 which provides exemption for planning studies.

COMMITTEE STATUS:

This item was reviewed at the Engineering and Operations Committee on September 18, 2012.

RECOMMENDATION:

THAT THE BOARD AUTHORIZE A BUDGET INCREASE TO THE FY 2012-13 CAPITAL BUDGET FOR PROJECT 11384 (1095) BY \$66,000, FROM \$401,500 TO \$467,500; APPROVE AN EXPENDITURE AUTHORIZATION IN THE AMOUNT OF \$467,500 FOR PROJECT 11384 (1095); AND AUTHORIZE THE GENERAL MANAGER TO EXECUTE A PROFESSIONAL SERVICES AGREEMENT WITH AKM CONSULTING ENGINEERS IN THE AMOUNT OF \$359,690 FOR DEVELOPMENT OF THE POTABLE WATER SYSTEM HYDRAULIC MODEL, PROJECT 11384 (1095).

Action Calendar: Potable Water System Hydraulic Model Consultant Selection

September 24, 2012

Page 4

LIST OF EXHIBITS:

Exhibit "A" - Consultant Selection Matrix

Exhibit "B" – Scope of Work
Exhibit "C" – Expenditure Authorization

EXHIBIT "A"

CONSULTANT EVALUATION MATRIX

POTABLE WATER SYSTEM HYDRAULIC MODEL

| ltem | Description V | Velghts | | KM BULTING | ם | CSE | Dυ | IDEK | | DELING/ NTEC | М | WH | | DF ULTING |
|-----------------------|----------------------------------------------------------------------------------------------------------------|--------------------|----------|---------------|--------------------------|--------------------|--------------------------------------------------------------------------------------------------------------------------------------------------------------------------------------------------------------------------------------------------------------------------------------------------------------------------------------------------------------------------------------------------------------------------------------------------------------------------------------------------------------------------------------------------------------------------------------------------------------------------------------------------------------------------------------------------------------------------------------------------------------------------------------------------------------------------------------------------------------------------------------------------------------------------------------------------------------------------------------------------------------------------------------------------------------------------------------------------------------------------------------------------------------------------------------------------------------------------------------------------------------------------------------------------------------------------------------------------------------------------------------------------------------------------------------------------------------------------------------------------------------------------------------------------------------------------------------------------------------------------------------------------------------------------------------------------------------------------------------------------------------------------------------------------------------------------------------------------------------------------------------------------------------------------------------------------------------------------------------------------------------------------------------------------------------------------------------------------------------------------------|-------------|------------------------------------------|--------------------------------------------------|-----------------------------------------|--------------------------------|-----------|--------------------------------|
| Α | TECHNICAL APPROACH | 50% | | | | | | | | | | | | |
| 1 | Overall Project Understanding | 15% | | 1 | | 3 | | Ä. | | 2 | | 5 | | 6 |
| 2 | Model Development | 15% | | 1 | | 8 | | 8 | | 2 | | 6 | | 4 |
| 3 | Calibration Methodology | 25% | | 2 | | 5 | | 4 | | 1 | | 6 | | 3 |
| 4 | Analysis and Model Runs | 15% | | 2 | **** | 5 | | 8 | | 8 | | 4 | | 1 |
| 5 | Level of Effort | 15% | - | 1 | | 3 | | 5 | | 2 | | 8 | 7 | 4 |
| 6 | Partnering/Training | 15% | 7 | 2 | and and a second | 3 | | 8 | | 1 | | 4 | | 5 |
| | Weighted Score (Technical Approach) | | 1 | 1.55 | 3 | .80 | 4 | .90 | 1 | .75 | 5 | 25 | 3, | .75 |
| В | QUALIFICATIONS AND EXPERIENCE | 50% | | | | | Service of the servic | | 1 | | - | engeliel, tegelen is beleggebe | | |
| | Project Manager | | 37 | 1 | | 2 | | 3 | | 4 | | 8 | | 6 |
| 4 | | 30% | Zaki Ke | yiran, P.E | Masoud H | louseni, PhD | Bob Or | Nund, P.E. | | wards, P.E. | G, Krishna | murthy, P.E. | Keyin Gı | |
| 34.1 | (Name & Credentials) | | | 8 yas Exp | Mark. | 1 yrs Exp | | 6 yrs Exp | | 5 yrs Exp | | 7 Yrs | | yrs Exp |
| | Project Engineer | | | 1 | | 3 | | | 100 | 5 | | е . | | 2 |
| 2 | | 30% | 10000000 | Pay, PE | Hantha 1 | /endra, EIT | Rusa Re | raholz, PE | Kevin | Trott, PE | | uang, PE | Barkey Me | eserijan. |
| | e kon leda essenti neste de la secono de la s | " | | 16 yrs | | 11 yrs | | 18 yrs | | , 6 yrs | | ? Yrs | | 8 yrs |
| 3 | Project Team Experience | 30% | | t | | 5 | | 3 | | 2 | | 5 | | 6 |
| 3 | Firm's Relevant Experience | 10% | | 2 | | 6 | | 5 | | 1 | | 8 | | 4 |
| | Weighted Score (Experience) | | 1 | .10 | 3 | ,60 | 3 | ,50 | 3 | ,40 | 5 | .10 | 4. | 60 |
| | COMBINED WEIGHTED SCORE | | 1 | .33 | 3 | ,70 | 4 | .20 | 2 | .58 | 5 | 18 | 4, | 18 |
| | Ranking of Consultants | | | 1 | | 3 | | 5 | | 2 | | 6 | | 4 |
| ć | SCOPE OF WORK | | | | | | | | L | | | | وتنتهمنا | |
| 100 | | | Task | | Task | | Task | | Task | | Task | | Task | |
| TASK | | | Hours | FEE | Hours | FEE | Hours | FEE | Hours | PEE | Houre | FEE | Hours | FEE |
| 1 | Project Management/ Meetings & Coordination | | 48 | \$8,760 | 160 | \$26,850 | 112 | \$20,830 | 113 | \$19,802 | 344 | \$54,224 | 152 | \$26, |
| 2 | Partnering | | 48 | \$7,200 | 120 | \$18,000 | 32 | \$4,960 | 23 | \$3,574 | 200 | \$29,600 | 124 | \$16, |
| 3 | Data Collection & Review | | 72 | \$10,720 | 180 | \$28,350 | 82 | \$9,900 | 184 | \$29,694 | 272 | \$34,848 | 313 | 541, |
| 4 | Develop Hydraulic Model of Existing System | Heart Makini marin | 602 | \$83,330 | 540 | \$22,200 | 268 | \$42,480 | 342 | \$40,464 | 530 | \$68,816 | 154 | 519, |
| 5 | Allocation of System Demands | | 280 | \$37,000 | 244 | \$28,240 | 148 | \$22,820 | 48 | \$6,872 | 394 | \$52,506 | 120 | \$18, |
| 6 | Model Celibration | ************ | 408 | \$97,080 | 300 | \$35,200 | 236 | \$39,080 | 327 | \$45,727 | 914 | \$119,414 | 212 | \$39, |
| 7 | Existing System Analysis | | 178 | \$25,040 | 118 | \$16,560 | 44 | \$7,426 | 143 | \$20,068 | 324 | \$43,812 | 108 | 513, |
| 8 | Develop Hydraulic Model of Future System | | 72 | \$10,720 | 160 | \$17,600 | 146 | \$23,660 | 50 | \$7,854 | 296 | \$37,857 | 178 | \$22, |
| 9 | Future System Analysis | لتيبنين | 120 | \$17,240 | 100 | \$14,320 | 50 | \$8,596 | 102 | \$15,664 | 308 | \$41,776 | 66 | \$11, |
| 10 | Analysis of Emergency Supply Conditions | | 88 | \$13,640 | 106 | \$13,880 | 66 | \$11,258 | 117 | \$16,306 | 208 | \$30,367 | 86 | \$11, |
| 11 | Water Resources Master Plan Update | | 138 | \$18,960 | 128 | \$19,600 | 150 | \$24,832 | 130 | \$20,789 | | \$22,621 | 136 | \$18, |
| 12 | Training/Deliverables | | 200 | \$30,000 | 50 | 59,485 | 168 | \$28,344 | 92 | \$13,086 | 200 | \$40,840 | 118 | \$18, |
| | TOTAL ENGINEERING SERVICES, FEE (Does Not Include Optional Items) | | 2,250 | \$359,690 | 2,236 | \$243,285 | 1,482 | \$242,124 | 1,669 | \$239,900 | 4,158 | \$576,760 | 1,789 | \$249, |
| | | Avg \$/hr | | \$160 | | \$109 | L | \$163 | | \$144 | | \$130 | | \$1 |
| D | OTHER | | | | | | | | | | 10 | | | |
| | Misoelianeous kems | | | | | | | | | | Parameter Print, Secretaria Visia | | | |
| | Multiplier | 4 | 2 | 54 | A-74-1 | • | (1-11-12-10) | * | 3.2 | 2/3.1 | 3, | 03 | | en ere i verre P |
| | Conflict of Interest | | | Na | | Va . | ľ | No | en e | * | , | lo | N | ło |
| . 1 | Joint Venture | | 7 | No | KEC Eng | lineers, Inc | , | No | Ý | '08 | N | lo | N | ło |
| . 1 | | | | /es | (tertissening | '0В | | '83 | Y | 'es | Υ | DS | Ý | ta . |
| | Addedndum Acknowledgement | | | | | لأستسموه والمستمسي | نيبنب ندسببين | | , | ,,,,,,,,,,,,,,,,,,,,,,,,,,,,,,,,,,,,, | | | بينجييب | مبسيمين |
| | Addedndum Acknowledgement Scope of Work Exclusions | | | No | | No | 1 | No | ľ | Vo I | ١ | io. | Y | 9 5 |
| And the second second | and and and and and and and and and and | | , | | | No No | · Actorio de Companyo de Compa | No No | 1 | * * | *************************************** | fo lo | | 9 5 96 |

EXHIBIT "B"



Resources

Water

Intrastructure

Construction Management

553 Wald Irvine, CA 92618

Telephone: 949.753.7333 Facsimile: 949.753.7320

August 1, 2012

Irvine Ranch Water District

Engineering Department 15600 Sand Canyon Avenue Irvine, California 92618

Attention: Mr. Michael J. Hoolihan, P.E., Principal Engineer

Master Planning and Technical Services

Subject: Proposal for Potable Water System Hydraulic Model

Dear Mr. Hoolihan:

In response to your request for proposal dated June 27, 2012, and Addendum No. 1 (attached) dated July 19, 2012, AKM Consulting Engineers is pleased to submit this proposal to provide engineering services for the development of a Potable Water System Hydraulic Model. As requested, our proposed fee and schedule of hourly rates are submitted in a separate sealed envelope.

Based upon our review of the scope of work, the July 11, 2012 pre-proposal meeting, discussions with Irvine Ranch Water District (IRWD) staff, and our experience with similar projects, we have assembled a Project Team with extensive experience and expertise in preparing well calibrated hydraulic models to undertake this project and complete it within a reasonable schedule. The proposed project team will be under the direction of Mr. Zeki Kayiran, P.E. who has over 40 years of water resources engineering and management expertise. He has been responsible for the completion of thirty (30) water and recycled water master plans. Ms. Diann Pay, P.E., who has 16 years of water resources engineering experience with AKM, and has been responsible for successful completion of sixteen (16) water and five (5) recycled water master plans will be the Project Mr. John Loague, P.E., an AKM Principal with 28 years of responsible water resources engineering experience, will serve as QA/QC Manager. Mr. Jon Nitta, P.E., an Associate with AKM for eleven (11) years, and Ms. Serpil Kara, E.I.T., an Associate Engineer with AKM for eight (8) years, will be responsible for hydraulic modeling and analysis. Mr. Nitta has extensive working knowledge of the H2ONET, H2OMAP, and InfoWater software, having prepared and updated the water system models for the Cities of Manhattan Beach, Port Hueneme, Glendora, Inglewood, El Segundo, Seal Beach, San Clemente, Whittier and El Segundo. Ms. Kara has extensive experience in hydraulic modeling and analysis of water, recycled water and wastewater systems. She has prepared and updated the water/recycled system models for the Cities of Monterey Park, Ontario, West Basin Municipal Water District, Whittier, Arcadia, San Clemente, Corona, and San Juan Capistrano. Mr. Steve Patterson, a Construction Manager/Inspector with AKM for four (4) years, has over 20 years of water, recycled water, and wastewater infrastructure construction, operation, maintenance and design experience.. He has extensive experience in the water utilities field and numerous

certifications, training and knowledge pertaining to the safe and reliable construction, operation, and maintenance of water infrastructure. Mr. Patterson will be responsible for field data collection and fire flow testing. He will work with IRWD staff to get monitoring equipment installed and conduct hydrant flow tests.

This project team has been responsible for the successful development of numerous comprehensive calibrated domestic water and recycled water system models and master plans for a number of municipal and special district agencies centered in Southern California. These include the Cities of Arcadia (2001, 2008 Update), Whittier (2008), Glendora (1994, 2004 Update), Inglewood (2004), El Segundo (2005), Manhattan Beach (2010), San Clemente (1994, 2006 Update; Recycled Water 1995, 2007 Update), Seal Beach (2003, 2012 Update), San Juan Capistrano (1999, 2004 Update; Non-domestic Water 2000, 2006 Update), Corona (Water 2005 and Recycled Water 2010), Ontario (2012; Recycled Water Model 2012), Port Hueneme (2011), and Monterey Park (2012), as well as South Montebello Irrigation District, West Basin Municipal Water District (2009), Montebello Land and Water Company, and the former Tri-Cities Municipal Water District. AKM maintains the models for the Cities of El Segundo, San Clemente, Seal Beach, Corona, Ontario, Port Hueneme, South Montebello Irrigation District, and West Basin Municipal Water District, and conducts as needed special studies. The project team has also been responsible for evaluating existing pump stations, wells, reservoirs, treatment facilities, and SCADA systems; preparing preliminary design reports; final plans, specifications, estimates; and construction support services for numerous booster pumping facilities, wells, reservoirs, and treatment facilities.

The members of our project team have personally served as the engineer-in-responsible-charge for the development of these master plans. Combined as a group, we offer the Irvine Ranch Water District a superb team that will provide full efficiency and attention to all elements of project detail as well as providing technical and managerial depth ensuring the successful development of a well calibrated water model, and a planning study to support the design of IRWD's Potable Water System Hydraulic Model.

There are no conflicts of interest prohibited by law that would prevent AKM Consulting Engineers from performing this work for the Irvine Ranch Water District,

AKM Consulting Engineers does not propose any modifications to the standard terms and conditions of IRWD's professional services agreement.

We appreciate the opportunity to submit our proposal and look forward to being of service to Irvine Ranch Water District on this most important project. Should you have any questions regarding the contents of our proposal or require any additional information, please do not hesitate to contact the undersigned or Ms. Diann Pay.

Very truly yours,

AKM Consulting Engineers

Żeki Kayiran, P.E.

Principal





IRVINE RANCII WATER DISTRICT 15600 Sand Canyon Ave., P.O. Box 57000, Irvine, CA 92819-7000 (949) 453-5300

July 19, 2012

Subject: Addendum No. 1

Request for Proposals - Potable Water System Hydraulic Model

Notice is hereby given to proposing consultants that the Request for Proposals (RFP) for Potable Water System Hydraulic Model dated June 27, 2012 has been modified. The following changes, additions, or deletions shall be made to the RFP as noted and shall take precedence over the original RFP; all other provisions remain the same.

I. PROPOSAL DUE DATE

Proposals will be accepted until 4:00 PM Wednesday, August 1, 2012 at the Engineering Department of the Irvine Ranch Water District, 15600 Sand Canyon Avenue, Irvine, CA 92618 (Mailing address PO Box 57000, Irvine, CA 92619-7000). Proposals should be limited to twenty pages or less and an appendix. Six copies of your technical proposal and one copy of the separately sealed fee proposal are requested. Also include a compiled electronic copy of your proposal in pdf format.

--- END OF ADDENDUM NO.1 ---

Yours truly.

Michael J. Hoolihan, P.E.

Principal Engineer

Master Planning and Technical Services

Consultants shall acknowledge receipt of this Addendum No. 1 in the space below and shall include this page within the Proposal.

I have received one page of Addendum No. 1 to Request for Proposals - Potable Water System Hydraulic Model.

| Section | Page Page |
|---------|----------------------------------------|
| 1 | PROJECT UNDERSTANDING / METHODOLOGY1-1 |
| 2 | PROJECT TEAM2-1 |
| 3 | RELATED EXPERIENCE / REFERENCES |
| | Related Experience |
| | References 3-8 |
| .4 | PROJECT SCHEDULE |
| 5 | BUDGET – STAFF HOUR SCHEDULE |
| 6 | PARTNERING |
| 7 | INSURANCE COVERAGE |

1.1 Project Understanding

PREVIOUS STUDIES

Irvine Ranch Water District's (IRWD) existing Water Resources Master Plan was prepared in 1999. Chapter 8 (Distribution System Analysis) and Chapter 10 (Estimated Capital Costs) was updated in January 2000. It evaluated and developed major water resources planning components, including existing and future land use and demands, future sources of water supply, system storage requirements, and distribution system criteria. The planning period extended to the year 2025. Total water demands were projected to increase from 86,550 acre feet in FY 2000 to 127,490 acre feet by 2025. The service area population was estimated to increase from 259,800 in 2001 to 384,230 in 2025. The Capital Improvement Program totaled \$172 Million for the potable water system and \$109 Million for the non-potable water system.

IRWD's 2010 Urban Water Management Plan was published in June 2011. IRWD's baseline per capita water use is estimated at 213 gallons per capita per day (gpcd) and its individual 2020 target is set at 170 gpcd. The Distict is participating in the Municipal Water District of Orange County's (MWDOC) Regional Alliance in which the 2020 target is set at 157 gpcd.

EXISTING SYSTEM

IRWD's water service area is approximately 181 square miles, encompassing the City of Irvine, and portions of the Cities of Costa Mesa, Lake Forest, Newport Beach, Orange, and Tustin as well as unincorporated areas of Orange County. The existing system provides an average of 77,830 acre-feet (69.5 mgd) to a population of about 338,000 through 99,969 connections (2010 UWMP). This includes both domestic and recycled water.

IRWD's potable water system consists of 12 main pressure zones and several sub-zones with reduced pressures and 7 coastal pressure zones. The major facilities include the following:

- > 1,250 miles of distribution water mains, sizes from 8-inch to 72-inches, and 127 miles of pipe less tan 8-inch diameter
- 38 reservoirs
- > 39 booster pump stations
- > 35 active wells
- > 16 imported water supply tumouts
- > 170 pressure regulating stations
- > 39 emergency interconnections
- 3 treatment plants

The distribution system is made up of primarily asbestos cement pipe (48 percent) and polyvinyl chloride pipe (38 percent). The elevations served range from just over sea level to 1400 feet above mean sea level.

SOURCE OF SUPPLY

IRWD's sources of water supply include local groundwater and imported water from Municipal Water District of Orange County (MWDOC).

Groundwater - IRWD owns and operates 35 active groundwater wells. Groundwater is drawn from the Orange County Groundwater Basin and the Irvine and Lake Forest sub-basins. The Dyer Road Wellfield has 16 wells with a rated capacity of 80 cfs and an annual

IRVINE RANCH WATER DISTRICT 1-1
Proposal for Potable Water System Hydraulic Model

SECTION 1

vield of 28,000 acre feet. The Deep Aguifer Treatment System (DATS) has two wells that can produce 8,000 AFY with approximately 98 percent that can be supplied into the potable water system. Treated water from Wells 21 and 22 will provide an additional 7,100 AFY from the Orange County Groundwater Basin when this system is placed into operation shortly.

Orange County Water District (OCWD) manages the Orange County Groundwater Basin production by establishing a Basin Production Percentage (BPP), which is the percent of the member agencies' total demand within the basin that can be pumped from the groundwater basin. There is no legal limit as to how much an agency can pump from the basin, but there is a financial disincentive for pumping above the BPP in the form of Basin Equity Assessment, which brings the total cost of groundwater production to MWDOC's melded rate. The BPP is set uniformly for all producers on an annual basis. There are exemptions from the BPP for production that enhances water quality in the basin, such as the colored water treated at the Deep Aquifer Treatment System and Wells 21 and 22. The BPP was set at 62 percent for fiscal year 2010-2011. Per the OCWD 2010-2011 Engineer's Report, IRWD pumped 46,466 AF. The BPP was set at 65.0 percent for fiscal year 2011-2012.

IRWD also produces water supplies from the Irvine Sub-basin, a sub-basin of the Orange County Groundwater Basin. This groundwater is high in total dissolved solids, color, and nitrates and is therefore primarily used for agricultural and landscape use. A portion of the subbasin contains water of potable quality. IRWD has constructed the Irvine Desalter facility to treat this water for potable use. The desalter has the capacity to produce approximately 5,640 AFY of potable water and 3,900 AFY of nonpotable water (2010 UWMP).

Much less water is produced from the Lake Forest Sub-basin and the water quality is also poor. IRWD is in the process of evaluating future use of wells in this area.

Imported Water - Imported water is purchased from the Metropolitan Water District of Southern California (MWD) through MWDOC. IRWD has 16 imported water supply turnouts. Three major transmission pipelines deliver MWD water to IRWD's system, the Allen McColloch Pipeline (AMP), the East Orange County Feeder No. 2 (EOCF2), and Orange County Feeder/Coastal Supply Line. The AMP and EOCF2 are supplied by the Diemer Filtration Plant, while Orange County Feeder Is primarily supplied by the Weymouth Filtration Plant. IRWD owns 64.7 cfs capacity in the AMP, 41.4 cfs capacity in the EOCF2, and 18.0 cfs in Orange County Feeder. Currently, imported water supplies meet about 27 percent of IRWD's potable water needs (2010 UWMP).

Emergency Interconnections - IRWD has 39 emergency interconnections with multiple neighboring agencies, including El Toro Water District, Mesa Consolidated Water District, Santa Margarita Water District, Trabuco Canyon Water District, East Orange County Water District, and the Cities of Newport Beach, Tustin, and Orange.

Recycled Water - IRWD owns and operates two water reclamation plants: The Michelson Water Reclamation Plant (MWRP) and the Los Alisos Water Reclamation Plant (LAWRP). Approximately 23 percent of IRWD's total water demand is met through production of recycled water at these two facilities. Recycled water is primarily used for landscape and agricultural irrigation. The MWRP Phase 2 Expansion Project is currently ongoing. It will expand the plant capacity from 18 mgd to 28 mgd. Construction is anticipated to be completed by early 2013.

WATER DEMANDS

Per IRWD's 2010 Urban Water Management Plan, IRWD's existing average water demand is approximately 77,830 AFY for a population of 337,876. The service area population is projected to increase to 446,633 by 2035. This is an increase of 32 percent. Water demand is expected to increase to 120,073 AFY by 2035, an increase of 54 percent. An important factor in the diurnal variation of demands is the daytime population which is significantly higher than the residential nighttime population.

IRVINE RANCH WATER DISTRICT Proposal for Potable Water System Hydraulic Model



SECTION 1

PURPOSE

The primary goals of this project are as follows:

- Develop two distinct hydraulic models of IRWD's domestic water system:
 - 1. Existing system model representing current conditions and operations
 - 2. Ultimate system model representing build-out conditions (2035) and predicted operations
- > Calibrate the developed existing model
- Conduct system analyses and identify system deficiencies
- > Identify future improvements to the distribution system and supply sources
- Update "Distribution System Analysis" and "Estimated Capital Costs" sections of IRWD's Water Resources Master Plan document
- Work with IRWD staff throughout project so that methodologies and model development are fully understood by IRWD staff. Transfer information related to model development and system analysis to IRWD staff so that they are able to update and run the models in the future.

1.2 Scope of Work

A calibrated hydraulic model of a domestic water system is an essential tool for utility systems in analyzing existing system conditions and planning for future expansions. The hydraulic model is ideally based upon the best information available and flexible enough so that it can be updated as changes occur in the system.

AKM's approach to hydraulic modeling and water resources planning assignments involve several basic procedures which ensure that the finished product is used for accomplishing the agency's goals. In order to accomplish this, the project has to be staffed with professionals with expertise in not only water system modeling, but also with deep insight into all elements that make up a water system.

TASK 1: PROJECT MANAGEMENT / MEETINGS & COORDINATION

Project management activities to ensure adherence to schedule and budget, communication between AKM and IRWD, and implementation of an effective quality assurance/quality control (QA/QC) program will include the following:

- Bi-weekly status reports (email)
- Monthly meetings as needed, with prepared agendas and follow-up meeting minutes
- > Monthly billing statements with list of all tasks, budgets, percent complete, and hours charged to each task
- > Updated project schedule in MS Project

TASK 2: PARTNERING

In order for the IRWD engineer assigned to the project to become intimately familiar with both model construction and model runs, we propose workshop type meetings at the following model development milestones, which may be supplemented by working with AKM staff on a weekly basis (one day or more) as needed.:

1. Startup of Model Development: Review collected data (GIS data, meter data, as-built plans, certified pump test curves, efficiency test results, any other test results conducted by IRWD/consultants, SCADA data, control information) and discuss



steps to be taken to develop the model. Discuss what GIS elements and information is planned to be utilized as the basis of the model geometry.

- 2. Completion of Model Geometry: Discuss how the GIS data was used to create the model geometry. We will show which pipes are included in the model and what data from the GIS was utilized in the model. This includes data such as pipe and node identification numbers, pipe size, pipe material, and pressure zone. We will also show how the node elevations were created from the contour data.
- Completion of Existing Model Demand Allocation: Discuss how the existing meter data was adjusted for unaccounted
 for water and linked to the GIS and then allocated to the model nodes to create demand datasets. We will also show how
 the meter data is adjusted to represent existing average day and existing maximum day demands.
- 4. Completion of Existing Model Facilities and Controls: Discuss how the facilities (pump stations, reservoirs, pressure regulating stations, wells, treatment facilities) were implemented in the model. Details of facilities will include the geometry, pump curves, elevations, and controls.
- Completion of Calibration: Discuss calibration process, including data collection, running model, comparing results to field data and adjustments made to calibrate the model.
- Completion of Future Model: Discuss how future developments were modeled, including projected demands and facilities such as Wells 51, 52, and 53; and Baker Filtration Plant.
- Completion of Existing and Future Analysis: Discuss scenarios run and results, including fire flow runs and emergency scenario runs.

At each workshop/meeting, we will discuss the steps to be taken to meet the next model development milestone. The IRWD engineer will have the opportunity to comment and make recommendations or provide preferences for the way the model is set up what information is included in the model. The IRWD engineer will be provided with the model files as of the date of the workshop/meeting, which can then be reviewed at the IRWD office at his/her leisure. This will allow the IRWD engineer more time to determine if he/she has additional questions, comments, or recommendations to make as to the development of the model. Ultimately, the model will be customized for IRWD staff so that it is easy to navigate and user friendly. This will be a great benefit to the IRWD engineer for future modeling assignments and water system analysis.

As an enhancement of the workshop/meetings, the assigned IRWD Engineer can work for a day or more every week with AKM staff so that he/she participates in the development of all elements of the calibrated model and analyses. IRWD Engineer would participate in creation of the geometric model from GIS, preparing data, inputting data into the model, work with AKM staff in the field instrument calibration and installation effort, data collection, analysis of collected data in developing diurnal use curves, model calibration, hydrant flow testing, further refinement of the model, existing system analyses, creation of the ultimate model, and ultimate system analyses.

PHASE I - EXISTING MODEL DEVELOPMENT

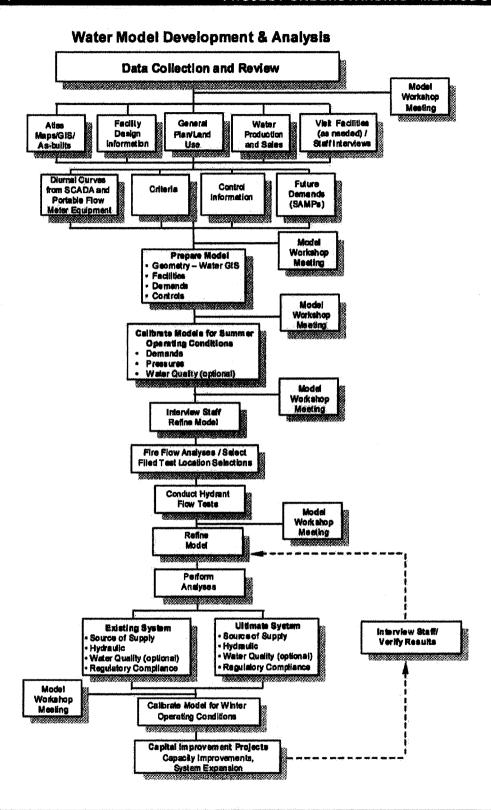
Our general approach to the water model development and analysis assignment is illustrated in the flow chart on the following page.

TASK 3: DATA COLLECTION AND REVIEW

The first step of the project will be to meet with IRWD staff to determine what information is available and can be used in developing the calibrated hydraulic model. At a minimum, the following information is expected to be collected:

Hydraulic models for SAMPs for future development areas

IRVINE RANCH WATER DISTRICT 1-4
Proposal for Potable Water System Hydraulic Model



IRVINE RANCH WATER DISTRICT

1-5

Proposal for Potable Water System Hydraulic Model



- > Water system atlas maps
- > GIS files / base data Water GIS, parcels, streets, contours, service boundaries, land use
- Orthopholography
- As-built and design drawings for facilities treatment facilities, booster pump stations, reservoirs, wells, pressure reducing stations, flow control stations, turnouts
- Pump curves (certified test curves if available) for all booster pump stations and well pumps
- Efficiency tests for all existing booster pumps and well pumps
- > Groundwater level information at wells
- > Facility control settings for various operating conditions (normal, summer, winter, etc.)
- Production and purchase records including individual turnout data
- Water use records
- > Fire flow test results
- SCADA data
- Breakdown of unaccounted for water (system flushing if not metered, and possible other unmetered uses)
- > Sub-Area Master Plan reports and hydraulic models
- Population and demand projections

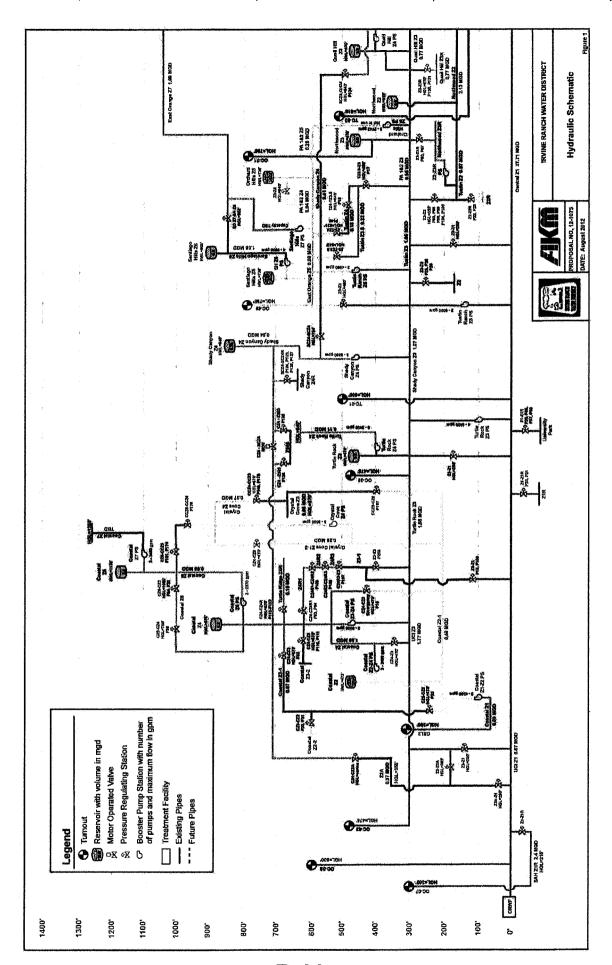
A well organized data collection binder will be compiled and submitted along with the 50 percent model submittal. All collected and verified information for the project will be organized and included in this binder. Any additional information will be added to this binder as the project proceeds. The final product will completely and clearly document the information used to create the model.

TASK 4: DEVELOP HYDRAULIC MODEL OF EXISTING POTABLE WATER SYSTEM

Preparation of Computer Model

We will use innovyze's InfoWater software to create a new calibrated water system hydraulic model, based on IRWD's current Water GIS data. Creating the hydraulic model will involve the development of system geometry, demands, supply points, facility information, and controls.

One of the first steps we will take is to develop a hydraulic schematic of IRWD's potable water system based on the data collected in Task 3. This will help us to develop insight into the components of the system, which in turn will aid in preparing the hydraulic model. The schematic will be revised as the project progresses and more is learned about the system through model development, interview with system operators, and field investigations. Figure 1 shows the hydraulic schematic for a portion of IRWD's water system, primarily the coastal zones. This schematic will be expanded to encompass the entire system. It will be included in the project documentation and provided to IRWD in electronic form for future use.



B-11

Geometry

We have reviewed IRWD's existing Water GIS, which will be used as the basis for the geometry of the hydraulic model. The Water GIS consists of approximately 1,367 miles of pipe owned by IRWD and 65 miles of pipe owned by other agencies. As shown on Figure 2, the majority of the pipes are 8-inches in diameter (698 miles) and a small portion of pipes is 4-inches in diameter and smaller (10 miles). It is proposed that the computer model include all IRWD pipes 4-inches and larger (excluding meter connections, fire hydrant laterals, and private lines that do not loop the system), pump stations, wells, reservoirs, interconnections, pressure regulating stations, and treatment facilities. This will be important in developing proper water quality models if desired in the future.

Modeling information for each pipe will include identification numbers, service zone identification, diameter, length, and roughness. Model nodes will be located to represent points of intersection, ends of pipes, fire hydrant lateral locations, changes in diameter or material, and/or locations where supply or demands are applied to the system. Modeling information associated with each node will include identification numbers, service zone identification, demand, fire flow demand requirement and elevation. The elevations will be extracted from IRWD's digital contour information.

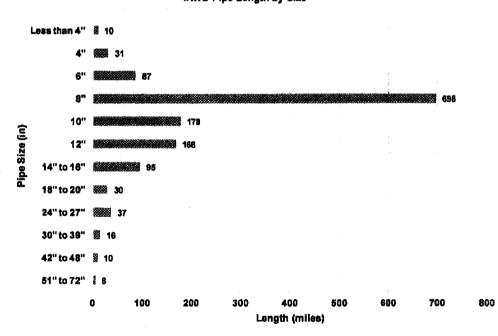


Figure 2 IRWD Pipe Length by Size

Demands and Peaking Factors

We will analyze the existing water system's purchase and production (supply) data for the last 3 years to establish the existing system average day, maximum month, maximum week, and maximum day demands and peaking factors. If peak hour demands are available from SCADA, we will use it, and compare it to peak hour factors we will develop from the diurnal curves that we will create from SCADA data during the study.

If total amount of water used for flushing and any other unmetered uses can be quantified, we will subtract this value from the average purchase and production values when determining the average day demand. Flushing is not an everyday activity and therefore

IRVINE RANCH WATER DISTRICT 1-8
Proposal for Potable Water System Hydraulic Model

AKM Proposal No. 12-1075

flushing volumes should not be included as a part of unaccounted for water. If it were to be included, the flushing volume would also be peaked for the maximum month, maximum week, and maximum day scenarios which would technically be an inaccurate estimate of the water used during these periods.

Facilities

We will obtain all facility (well, pump station, reservoir, pressure regulating station, treatment plant, turnout and interconnection) information from IRWD. We will model each facility based upon as-built construction drawings and the existing operating conditions. We will enter pump curves into the model based on the latest field performance tests. At least five points will be input for each pump curve. Most recent water well data will be reviewed to set the ground water levels in the model.

Operational Controls and Settings

We will obtain facility controls and settings from IRWD staff and SCADA information. After an initial review of facility control/settings information, we will interview IRWD operations staff for further insight into the operation of the system and to discuss any operational problems that the system may experience. We will also discuss the logistics of serving the system with groundwater only, at least with AMP and EOCF2 turnouts closed. Since the source of water for OCF is different, its turnouts can be operational in testing an emergency operation scenario with the main imported water supply out.

If operational controls and settings change during different times of the year, we will set up separate control sets in the model to reflect the various operational conditions. If the wells are operated to reduce the electric power costs, we will model the wells on time of use schedules per review of the SCADA data and information from IRWD staff.

TASK 5: ALLOCATION OF SYSTEM DEMANDS

Allocation of Demands

model.

We propose to use one or more years of actual water use data collected from meter readings or billing information to compute and distribute the water system demands in the hydraulic Figure 3

IRWD has already developed a water meter shapefile that contains a unique meter ID that can be used to link billing data records to the GIS map. Any remaining consumption data can be tied to the GIS parcels utilizing Assessor's Parcel Numbers or service address. This method will allow us to use the meter data to obtain a very accurate spatial distribution of demands. Meter consumption data will be adjusted to match the established existing average day and maximum day demands.

Theissen polygons will be created around established demand nodes, similarly to what is shown on Figure 3. All model nodes are not necessarily considered demand nodes. Nodes that do not have demands

Example of Theissen Polygons

IRVINE RANCH WATER DISTRICT
Proposal for Potable Water System Hydraulic Model

are typically those that are located near system facilities (wells, reservoirs, pump stations, pressure regulating stations) or along major transmissions lines that don't have service lateral connections. Some nodes are also excluded when there are a cluster of nodes located in one area, such as an intersection. This prevents an immense number of Theissen polygons to be created.

The demands located within each Theissen polygon will be assigned to the associated model node. This allocation method will inherently account for all high water users at their actual locations. It will most closely represent the current water use, and will be the most appropriate data to use for model calibration after incorporating unaccounted for water. High water users will be segregated out in order to properly represent their diurnal use pattern in the model.

Diurnal Curves

We will retrieve SCADA data for an average and a high demand period for developing diurnal demand curves for each zone. We will collect data for reservoir levels; well flows, groundwater levels and start/stop times; booster pump flows and start/stop times; imported water flows and delivery pressures, pressure reducing station flows and settings, and any system pressure.

It is our understanding that not all the pressure reducing stations have flow meters to track the flows through the valves. There are a total of 170 pressure reducing stations in the system. It would be very costly to install flow metering equipment at each of these stations for developing diurnal curves for each zone. In order to reduce the project cost, we propose to combine some of the smaller closed zones with an adjacent open zone and create one diurnal curve for those areas, eliminating the need for flow data to be collected at several pressure reducing stations.

We propose to only install flow metering equipment at pressure reducing stations that typically experience large enough flow through the valves on a daily basis. We will not install flow metering equipment at the stations that are primarily for emergency/fire flow purposes and do not regularly experience flow through the valves.

As a result of combining zones and eliminating the pressure reducing stations used for emergency/fire flow purposes, it is estimated that we will need to install flow metering equipment at about ten (10) pressure reducing stations.

We will develop individual diurnal use patterns for high water users with specific use patterns by monitoring actual use with equipment such as *Meter Masters* that can be installed over the customer meters and record flows in very short time increments. We will review the water billing data, identify the high water users, and select those that will require a unique use pattern. As requested for proposal purposes, we have assumed that specific use patterns will be developed for about 25 users. This number may increase or decrease upon review of the water billing data. The specific use patterns can be developed at any time during the project because it is assumed that the customer uses water in the same manner from day to day or week to week. The amount of water will differ but the manner in which it is used is assumed to stay relatively consistent. Meters can be installed for a week at a time and moved from one customer to another to gather information. *Our proposal includes the cost to rent 15 Meter Masters for a one month period*.

TASK 6: MODEL CALIBRATION

Field Data and SCADA Data Collection

We propose to calibrate the model for a 24-hour period by collecting field pressure measurements and SCADA data (pump flows and pressures; reservoir levels; well flows, discharge pressures and groundwater levels; pressure reducing station flows; and import connection flows and pressures) for a 2-week time period.

It is our current understanding that the SCADA data can be provided electronically in a database format for the following items:

IRVINE RANCH WATER DISTRICT 1-10
Proposal for Potable Water System Hydraulic Model

- 1. Reservoirs levels and flow
- Booster Pump Stations --suction pressure, discharge pressure, and flow at pump stations
- 3. Wells level, flow, and discharge pressures
- 4. Turnouts upstream pressure, downstream pressure, and flow
- Pressure Regulating Stations suction pressure and discharge pressure at most stations

As we review the SCADA information, we will document SCADA existence at each facility and include the documentation with the data collection binder.

As previously mentioned, the flow data at select pressure regulating stations will be collected using ultrasonic flow monitoring equipment. <u>Our proposal includes the cost to rent ten (10) meters for a one month period.</u>

The system pressure data will be collected by attaching data loggers to selected fire hydrants throughout the system. We currently anticipate the need for about 51 data loggers to cover the entire system adequately, as shown in Table 1. *Our proposal includes the cost to rent 51 data loggers for a one month period.* If it is determined that the budget cannot accommodate the rental of 51 data loggers, we will work with IRWD staff to reduce the number of test points without sacrificing the quality of the calibration work. This may result in eliminating data loggers in the small zones, and covering primarily the large zones. We will install the data loggers with assistance from IRWD staff. AKM will direct and oversee the field calibration process.

Table 1
Pressure Data Logger Estimate

| Zone Designation | Number of Data Loggers |
|-----------------------------------------|---------------------------|
| Zone 1 | 2 |
| Zone 1R | 12 |
| Zone 2 | 4 |
| Zone 3 | 8 |
| Lake Forest Zone 4 | 3 |
| Lake Forest Zone 5 | 3 |
| Portola Hills / Foothill Ranch Zones | 4 |
| Coastal Zone 4 | 5 |
| Coastel - Upper Zones | 4 |
| SCWD / East Orange Zones | 6 |
| Total | 51 |

Model Adjustments

Diurnal curves will be developed from the collected field data and SCADA data. Individual curves will be developed for large water users. We will input the pump operational settings, as well as the initial conditions of facilities (reservoir levels, pump and well on-off status) in the model. We will adjust the demands to the demand experienced by the system during the calibration period (determined from SCADA data). We will run the model and compare the results to the SCADA data and field measured pressures. We will also compare the model's demands and reservoir levels to the SCADA data collected. If the model results are close to the field measurements (no more than 5 percent deviation in pressure regulating station flows, booster station flows, well flows, and tank levels (to within 1 foot), the model will be deemed calibrated. Otherwise, we will determine the causes of the differences, make adjustments to the model, and re-run it until it closely matches the field conditions. The pipe roughness coefficients (C values) will be the last variable adjusted in the model to reach calibration. Through an iterative process, the system calibration will be refined. Model versus field data graphs for each site will be developed to ensure accuracy within a 5 percent deviation.

Fire Flow Testing

Fire flow testing shall assist in reefing the calibration of the hydraulic model. Locations for fire hydrant flow testing will be selected after performing the initial calibration. We will first run fire flow analysis throughout the system with appropriate fire flows for the various land uses and preliminarily identify potentially deficient areas. We will select the locations based on the results of this analysis, which may include isolated areas; locations which may aid model calibration, particularly to determine pipe friction factors and to locate closed, partially closed and/or open zone isolation valves. Tests will only be performed in areas where a measureable impact can be expected. The information from previous fire flow tests conducted by IRWD will be reviewed and IRWD staff will be

IRVINE RANCH WATER DISTRICT 1-11
Proposal for Potable Water System Hydraulic Model



PROJECT UNDERSTANDING / METHODOLOGY

SECTION 1

consulted prior to selecting the test locations so as not to duplicate results and to gain further insight as to where meaningful data can be collected.

IRWD staff will assist in performing fire hydrant tests. We propose to use several data loggers near the hydrants flowed to record actual conditions in each area during the hydrant flow tests. These locations will be selected based on the results of the initial fire flow analyses. It is possible that we will flow more than one hydrant in the same vicinity to develop sufficient and meaningful flow in the area.

We will collect the SCADA data from the same time period as the fire flow tests. We will input the recorded flows from each test into the model at the appropriate location. Based on the SCADA data, we will input the pump operational settings and initial conditions of facilities (reservoir levels, pump on-off status) in the model. The recorded static pressures as well as the residual pressures during the fire flow tests will be compared. The system demands will be adjusted to match the test period demands as closely as possible. Adjustment to the model will be made until the model results closely match the fire flow test results.

For proposal purposes, we have included 12 fire flow test locations.

Additional Calibration

We suggest that the imported water turnouts on the AMP and EOCF2 be closed for several days covering weekday and weekend conditions, if possible, during the calibration data collection period to develop meaningful and accurate data for system analysis during emergencies and planned shutdown of the imported water sources. If desired, turnouts on OCF and Coastal Supply Line can also be closed, but since the source of supply is different and the demand off these turnouts is smaller, it may not be necessary to include them in this effort. We would then calibrate the model for these conditions.

We understand that removing the wells from service is difficult, and requires extensive coordination. However, if it can be done, we can also calibrate the system with an outage of the Dyer Road Wellfield supply line. This may be done with the model calibration for the winter operating conditions.

Schedule

We propose to install field equipment as soon as possible after the project contract is initiated. If possible, we would like to collect data during the month of September, which is typically one of the warmest months in the service area with a monthly peaking factor of 1.27 per the Water Resources Master Plan. It will most likely capture data closest to maximum demand conditions.

IRWD would like the final model to be calibrated to both summer and winter operating conditions. Further into the project, SCADA data will again be collected during the winter months and the model will be run with winter operational settings.

TASK 7: EXISTING SYSTEM ANALYSIS

We will conduct extended period simulations of the existing system for the following conditions:

- a. Average day demands
- b. Maximum week demands
- c. Maximum month demands
- d. Maximum day demands (peak hour conditions will be modeled in this scenario)
- e. Maximum day plus fire flow demands

SECTION 1

Specifically, the following analyses will be conducted:

- > Evaluation of piping system to meet existing demands and fire flow requirements
- > Evaluation of pump stations to meet the criteria for the existing conditions.
- > Evaluation of reservoirs to meet existing conditions critera.
- Evaluation of supply (wells and imported water) to meet existing conditions critera.

We will review the results with IRWD staff to ascertain that they are reasonable. If needed, adjustments will be made and analyses will be conducted again. The maximum week and maximum month demand scenarios are recommended for evaluating the adequacy of the storage facilities.

Typically, for the fire flow analysis, the initial model simulation attempts to supply the entire fire flow from one location. This often results in low residual pressures at many locations. In reality, fire fighting often takes place by using multiple fire hydrants. Therefore, the areas identified with low residual pressures will be reanalyzed using simultaneous fire flow analysis. This is a more manual process by which fire flows will be split between multiple hydrants (typically 2 or 3) and the analysis will be rerun to determine residual pressures. Often times, the system will then be able to meet fire flow demands, eliminating the system deficiencies initially identified.

We will interview the staff again following the initial completion of hydraulic analyses to compare the results to field observations and staff's knowledge of the system.

We will formulate mitigation projects for eliminating the deficiencies identified through the hydraulic analyses. This will include recommendations for expansion and/or replacement of facilities. We will analyze the system until the established criteria is met. We will meet with IRWD for review and obtain comments at appropriate points.

Phase II - Potable Water Future System Model Development

TASK 8: DEVELOP HYDRAULIC MODEL OF FUTURE POTABLE WATER SYSTEM

A separate future potable water system model will be developed. The basis for this model will be the fully calibrated existing system model developed in Task 6.

Future Developments

Available Sub-Area Master Plans (SAMP) documents and files will be utilized in adding future developments within the future hydraulic model. The future pipe geometry and associated data will be imported from available GIS data or previously completed SAMP models of the future developments. The future demands and allocation of demands will be based upon the SAMP documents and hydraulic models. If a SAMP is not available for a particular area, IRWD's GIS-based demand forecasting tool will be utilized.

Future Demands

IRWD has developed demand projects for the entire service area for the period from 2010 to 2035, based on the general plan information and developer projections. The 2035 projections will be utilized for the future hydraulic model. If the projections are separated by planning area, we will determine the percentage increase in demand for each planning area. Then we will increase the existing demands to the projected demand level for each planning area.

PROJECT UNDERSTANDING / METHODOLOGY

SECTION 1

We will meet with IRWD staff to discuss whether or not the 2035 projections and SAMP demand projections have accounted for future water conservation efforts and recycled water service expansion that may be expected to meet the requirements of Senate Bill SBx7-7 (The Water Conservation Act of 2009). Adjustments to demand projections will be made if it is found that the previously calculated projections are too conservative.

The peaking factors developed in Task 4 will be implemented in the future hydraulic model, assuming that the service area use patterns will remain relatively the same.

TASK 9: FUTURE SYSTEM ANALYSIS

We will conduct extended period simulations of the future system similar to the existing system for the following conditions:

- f. Average day demands
- g. Maximum week demands
- h. Maximum month demands
- i. Maximum day demands (peak hour conditions will be modeled in this scenario)
- j. Maximum day plus fire flow demands

Specifically, the following analyses will be conducted:

- > Evaluation of piping system to meet future demands and fire flow requirements
- > Evaluation of pump stations to meet future conditions.
- > Evaluation of reservoirs to meet future conditions.
- > Evaluation of supply (wells and imported water) to meet future conditions.

We will identify future improvements to the distribution system and supply sources as required to service anticipated growth within the service area. This will include recommendations for expansion and/or replacement of facilities. We will analyze the system until the established criteria is met. We will meet with IRWD for review and obtain comments at appropriate points.

PHASE III - OPERATIONAL SCENARIO ANALYSIS

TASK 10: ANALYSIS OF EMERGENCY SUPPLY CONDITIONS

We will evaluate the flexibility of the existing and future distribution system to operate under various emergency supply conditions, such as the following:

- Month long outage of the Diemer Plant
- > 15-day outage of the Dyer Road Well Field (DRWF)

The actual emergency scenarios for analysis will be finalized at the project kick-off meeting.

TASK 11: WATER RESOURCES MASTER PLAN UPDATE

A capital improvement program (CIP) will be developed based on the results of the existing and future system hydraulic analyses, and discussions with IRWD staff regarding replacement of aging facilities, if desired.. It will include all identified improvements required to support future growth in the service area, as well as improvements required to correct existing system capacity and operational deficiencies. The CIP will include recommendations for improvements to the water distribution system, supply sources, pump

IRVINE RANCH WATER DISTRICT

Proposal for Potable Water System Hydraulic Model



stations, storage facilities, treatment facilities, and instrumentation. We will meet with IRWD for review and obtain comments at appropriate points. Cost estimates will be developed for each recommended CIP project and will include engineering, construction, and other contingencies. To the extent possible, cost estimates will be based on actual bid data for similar projects in the area for agencies with similar contract requirements to that of IRWD.

We will update Chapter 8 (Distribution System Analysis) and Chapter 10 (Estimated Capital Costs) of the IRWD Water Resources Master Plan for the potable water system. If IRWD desires to include any non-potable water system information in these chapters, we will include them as provided by IRWD. Our approach to updating Chapter 8 will be to give a general overview of how the model was developed and calibrated without going into extensive detail. The detailed description of model development and calibration will be provided in the deliverable of Task 12. The Chapter 8 update will include the results of the analyses conducted, providing the basis for the Capital Improvement Program recommendations presented in Chapter 10. A discussion of the basis of future cost estimates and assumptions in developing the cost of capital improvements will be included in Chapter 10.

As requested, an outline of the portions of the two chapters to be updated is included below. Note that the sections related to the non-potable water system will <u>not</u> be updated as a part of this project, but can be included if provided by IRWD.

Chapter 8 Distribution System Analysis

- 8.1 Purpose
- 8.2 Distribution System Modeling
- 8.2.1 Model Development
- 8.2.2 Model Calibration
- 8.2.3 Existing System Analysis
- 8.2.4 Future System Model
- 8.2.5 Future System Analysis
- 8.2.6 Operational Scenario Analysis
- 8.3 Recommended improvements
- 8.3.1 Distribution System Existing System Improvements (pipelines, reservoirs, pump stations, PRVs)
- 8.3.2 Source Development Existing System Improvements (turnouts, treatment facilities, wells)
- 8.3.3 Distribution System Ultimate System improvements (pipelines, reservoirs, pump stations, PRVs)
- 8.3.4 Source Development Ultimate System Improvements (turnouts, treatment facilities, wells)

Chapter 10 Estimated Capital Costs

- 10.1 Purpose
- 10.2 Basis of Costs
- 10.2.1 Distribution System Existing System Improvements (pipelines, reservoirs, pump stations, PRVs)
- 10.2.2 Source Development Existing System Improvements (turnouts, treatment facilities, wells)
- 10,2.3 Distribution System Ultimate System improvements (pipelines, reservoirs, pump stations, PRVs)
- 10.2.2 Source Development Ultimate System Improvements (turnouts, treatment facilities, wells)
- 10.3 Capital Costs
- 10.3.1 Potable Water System

IRVINE RANCH WATER DISTRICT 1-15
Proposal for Potable Water System Hydraulic Model



TASK 12: TRAINING/DELIVERABLES

A report entitled "Potable Water System Hydraulic Model" will be submitted as a final deliverable for this project. This report will be in constant development as the project progresses. It will include documentation of the model development including a description of model controls, runs, results, pump curves, facility information, etc. An outline of the final report is as follows:

- 1.0 Hydraulic Model Overview
- 2.0 Model Geometry This section will describe how the model geometry was developed based on GIS data, previous models, as-built plans, etc.
- 3.0 Demands This section will describe how the demands were developed and distributed in the models.
- 4.0 Diurnal Curves This section will describe how the diurnal curves were developed for various service zones and specific customers. A plot of each one, as well as tabular list will be provided.
- 5.0 Reservoir Data This section will include a summary table of pertinent reservoir information. Additional information such as as-built plans will be included in the appendix of the report.
- 6.0 Pipe Data This section will include a summary table of pipe information included in the model(s) and friction factors implemented.
- 7.0 Booster Hydraulic Data This section will include a summary table of pertinent booster pump information. Additional information such as as-built plans, pump curves, and efficiency tests will be included in the appendix of the report.
- 8.0 Well Pump Deta This section will include a summary table of pertinent well pump data. Additional information such as as-built plans, pump curves, efficiency tests, and drilling logs will be included in the appendix of the report.
- 9.0 Pressure Regulating Station Data This section will include a summary table of pertinent pressure regulating station information. Additional information such as as-built plans will be included in the appendix of the report.
- 10.0 Control Data This section will include a summary table(s) of control information for the pumps, valves, wells, and treatment facilities.
- 11.0 Scenarios and Datasets This section will describe the scenarios and datasets set up in each model (i.e. average day, maximum month, maximum week, maximum day, maximum day plus fire).
- 12.0 Model Calibration
- 13.0 Existing System Analysis
- 14.0 Future System Modei
- 15.0 Future System Analysis
- 16.0 Operational Scenario Analysis

Submittals shall include the following:

- 50 Percent Submittal Model files with all facilities modeled, demands allocated, controls implemented. A binder of all facility information collected (as-built plans, pump curves, control settings, etc.) will be compiled and submitted with the model files.
- 90 Percent Submittal Fully calibrated and functional model files and draft model documentation.
- 100 Percent Submittal Final calibrated model files, all input files, graphics, spreadsheets, databases, GIS coverages, etc.
 10 copies of final report along with MS Word 2007 compatible file.

IRVINE RANCH WATER DISTRICT 1-16
Proposal for Potable Water System Hydraulic Model



The following workshops will be conducted:

- 1. One 4-hour workshop for the review of the 50 percent submittal
- 2. One 4- hour workshop for the review of the 90 percent submittal
- 3. A 2-day workshop once the models are completed. This workshop will cover the following topics:
 - a. Model construction
 - b. Adding or modifying the model elements
 - c. Model calibration
 - d. Fire-flow modeling and analysis
 - e. Modeling select scenarios
 - f. Updating the model with future GIS information

SECTION 2 Project Team

AKM Consulting Engineers provides an in-house multi-disciplinary staff of professionals who are recognized specialists in their areas of expertise. The staff members have superb technical training and academic backgrounds. Furthermore, they regularly attend technical seminars to keep abreast of the professional developments in their fields.

Resumes providing a list of water and recycled water system modeling and master planning related projects completed by key staff are included in this section. We included detailed descriptions of sample projects in Section 3.

AKM's Project Team is well qualified to undertake the work and provide superior technical and project management services. All personnel assigned to this project are recognized technical specialists in calibrated water model development and water and recycled water master planning. All proposed AKM staff is located in its Irvine, California office. The key staff assigned to the project will not be reassigned without prior IRWD written approval.

Project Organizational Chart IRVINE RANCH WATER DISTRICT QA/QC John Loague, P.E. Project Engineer Diann:Pay, P.E. Jon Nitts, P.E. Serpli Kara, E.U.T. Project Engineer Steve Patterson

IRVINE RANCH WATER DISTRICT

EXHIBIT "C"

Expenditure Authorization

Project Name:

HYDRAULIC MODEL UPDATE / CALIBRATION - DOMESTIC

EPMS Project No:

11384

EA No: 1

ID Split:

Oracle Project No: Project Manager:

1095

HOOLIHAN, MICHAEL

Project Engineer:

AKIYOSHI, ERIC

Request Date:

September 7, 2012

Summary of Direct Cost Authorizations

| Previously Approved EA Requests: | \$0 |
|--------------------------------------|-----------|
| This Request: | \$467,500 |
| Total EA Requests: | \$467,500 |
| Previously Approved Budget: | \$401,500 |
| Budget Adjustment Requested this EA: | \$66,000 |
| Updated Budget: | \$467,500 |
| Budget Remaining After This EA | \$0 |

Comments:

Regional Water Split with LAWD (11/08) Improvement District (ID) Allocations

| ID No. | Allocation % | Source of Funds |
|--------|--------------|------------------------|
| 112 | 3.6 | BONDS YET TO BE SOLD** |
| 113 | 4.4 | BONDS YET TO BE SOLD** |
| 115 | 6.2 | CAPITAL FUND |
| 121 | 12.8 | BONDS YET TO BE SOLD** |
| 130 | 10.0 | BONDS YET TO BE SOLD** |
| 135 | 16.2 | PREVIOUSLY SOLD BONDS |
| 140 | 3,5 | BONDS YET TO BE SOLD** |
| 150 | 26,1 | BONDS YET TO BE SOLD** |
| 153 | 2.9 | BONDS YET TO BE SOLD** |
| 154 | 1.2 | BONDS YET TO BE SOLD** |
| 161 | 6.7 | BONDS YET TO BE SOLD** |
| 182 | 2,5 | BONDS YET TO BE SOLD** |
| 184 | 2.3 | BONDS YET TO BE SOLD** |
| 186 | ,8 | BONDS YET TO BE SOLD** |
| 188 | .8 | BONDS YET TO BE SOLD** |
| Total | 100.0% | |

| Phase | This EA Request | Previous EA Requests | EA Requests to Date | This Budget Request | Previous Budget | Updated Budget | Start | Finish |
|------------------------------------------|--------------------|-------------------------|------------------------|---------------------------|--------------------|-------------------|-------|--------|
| ENGINEERING - PLANNING IRWD | 50,000 | 01 | 50,000 | 0 | 50,000 | 50,000 | 1/13 | 1/14 |
| ENGINEERING - PLANNING OUTSIDE | 360,000 | 0 | 360,000 | 60,000 | 300,000 | 360,000 | 1/13 | 1/14 |
| CONSTRUCTION FIELD SUPPORT | 15,000 | 0 | 15,000 | 0 | 15,000 | 15,000 | 1/13 | 1/14 |
| Contingency - 10.00% Subtotal | \$42,500 | \$0 | \$42,500 | \$6,000 | \$36,500 | \$42,500 | | |
| Subtotal (Direct Costs) | \$467,500 | \$0 | \$467,500 | \$66,000 | \$401,500 | \$467,500 | | |
| Estimated G/A - 180.00% of direct labor* | \$117.000 | \$0 | \$117,000 | \$0 | \$117,000 | \$117,000 | | |
| Total | \$584,500 | \$0 | \$584.500 | \$66,000 | \$518,500 | \$584,500 | | |
| Direct Labor | \$65,000 | \$0 | \$65,000 | \$0 | \$65,000 | \$65,000 | | |

*EA includes estimated G&A. Actual G&A will be applied based on the current ratio of direct labor to general and administrative costs. **EA Originator:**

Department Director:

Finance:

Board/General Manager:

^{**} IRWD hereby declares that it reasonably expects those expenditures marked with two asterisks to be reimbursed with proceeds of future debt to be incurred by IRWD in a maximum principal amount of \$597,000. The above-captioned project is further described in the attached staff report and additional documents, if any, which are hereby incorporated by reference. This declaration of official intent to reimburse costs of the above-captioned project is made under Treasury Regulation Section 1.150-2.

September 24, 2012 REM Prepared by: S. Bomkamp/R. Mori

Submitted by: K. Burton 44.3

Approved by: Paul Cook

ACTION CALENDAR

WELLS 21 AND 22 DESALTER CONTRACT CHANGE ORDER

SUMMARY:

The Wells 21 and 22 Desalter Project is being constructed by Pascal & Ludwig Constructors (P&L). Staff recommends that the Board:

- Approve an Expenditure Authorization in the amount of \$1,659,600; and
- Approve Contract Change Order (CCO) No. 17 in the amount of \$302,496 to P&L for the Wells 21 and 22 Desalter, Project 10286.

BACKGROUND:

The Wells 21 and 22 Project, located in the City of Tustin, is being constructed under three separate construction contracts: the treatment plant, the offsite pipelines, and the wellhead facilities. The project is receiving 25% matching funds, up to a maximum of \$11,700,000, in Title XVI funding through the United States Bureau of Reclamation (USBR) from the American Recovery and Reinvestment Act of 2009 (ARRA). The design/build of the Wells 21 and 22 Desalter Plant was awarded to P&L in June 2010 in the amount of \$14,152,587. Tetra Tech is serving as the engineering consultant to P&L.

In July 2011, the Board authorized CCO No. 4 to P&L to reconfigure the site from the layout that was initially bid. The modification resulted in an improved site layout that has built-in plant expansion capabilities, and which maximized the space on the front of the plant site for possible future development, similar to the IDP plant site. Since that time, staff has continued to work closely with the design-build team of Pascal & Ludwig/Tetra Tech to resolve various design and construction issues while continuing to progress the construction. Through that process, various additions, deletions, and changes to the job have been implemented. Staff has recently finalized these changes which are included in CCO No. 17 as described below.

Contract Change Order No. 17:

CCO No. 17, in the amount of \$302,496, consists of the following items:

- Construction changes associated with the major site layout change executed with CCO No.
 4 prior to fully developing the revised construction design drawings in the amount of
 \$165,540;
- Project enhancements, substitutions, and deletions in the amount of \$740; and
- Extended field operating costs and additional contract time in the amount of \$136,216 and 191 calendar days.

Staff has reviewed the cost and time proposals, negotiated changes, and mutually agreed with P&L on this change order, as attached as Exhibit "A".

sb wells 21 and 22 desalter cco

Action Calendar: Wells 21 and 22 Desalter Contract Change Order

September 24, 2012

Page 2

Schedule:

The construction of the plant facilities is nearing completion. CCO No. 17 includes a time extension of 191 calendar days, which staff has evaluated and found to be acceptable. This time extension days provides additional time to compensate for delayed procurements, added work, loss of efficiency due to more confined work area, re-sequenced schedule activities, and all impacts associated with these changes. Based on this request, the current completion date of May 8, 2012 will be extended to November 15, 2012.

The project has been proceeding in accordance with the revised USBR funding schedule that requires reimbursable project costs to be incurred prior the October 31, 2012. With the revised completion schedule extending beyond the funding milestone, staff will begin coordination efforts with USBR to discuss available options which may include a schedule extension request.

FISCAL IMPACTS:

Project 10286 (1081) is included in the FY 2012-13 Capital Budget. An Expenditure Authorization is requested as shown in the table below and in Exhibit "B" for CCO No. 17, staff time, construction management and inspection services, and other project close-out items.

| Project No. | Current | Addition | Total Budget | Existing | This EA | Total EA |
|-------------|--------------|-------------------------|--------------|--------------|-------------|--------------|
| - | Budget | <reduction></reduction> | | EA | Request | Request |
| 10286(1081) | \$39,921,300 | \$-0- | \$39,921,300 | \$38,261,700 | \$1,659,600 | \$39,921,300 |

ENVIRONMENTAL COMPLIANCE:

This project is subject to the California Environmental Quality Act (CEQA). In conformance with the California Code of Regulations Title 14, Chapter 3, Section 15004, a Mitigated Negative Declaration was adopted February 8, 2010. To fulfill requirements of the American Recovery and Reinvestment Act of 2009, the project is also subject to compliance with the National Environmental Policy Act (NEPA). An Environmental Assessment was prepared to achieve NEPA compliance for the project and the U.S. Bureau of Reclamation adopted the Categorical Exemption for the project on March 17, 2010.

COMMITTEE STATUS:

This item was reviewed at the Engineering and Operations Committee on September 18, 2012.

RECOMMENDATION:

THAT THE BOARD APPROVE AN EXPENDITURE AUTHORIZATION IN THE AMOUNT OF \$1,659,600 AND APPROVE CONTRACT CHANGE ORDER NO. 17 IN THE AMOUNT OF \$302,496 TO PASCAL & LUDWIG CONSTRUCTORS FOR THE WELLS 21 AND 22 DESALTER, PROJECT 10286 (1081).

Action Calendar: Wells 21 and 22 Desalter Contract Change Order

September 24, 2012

Page 2

LIST OF EXHIBITS:

Exhibit "A" – Pascal and Ludwig Constructors Contract Change Order No. 17 Exhibit "B" – Expenditure Authorization

EXHIBIT "A"

Change Order No. 17 Summary 21/22 Desalter Plant Design/Build by Pascal & Ludwig Constructors

Construction Change Order (CCO) No. 17 for \$302,496 is being submitted for approval. This CCO consists of the following work items:

1. MODIFIED SITE LAYOUT - \$165,540

1.1. Site Fencing Modifications - \$12,615

Added additional Montage wrought iron perimeter fencing and modified corner alignments, as well as the addition of chain link fencing/barb wire to conform to neighbors' fence lines.

1.2. SCRRA Permit Costs - \$13.848

Mandated requirements and associated costs as of 30 April necessary to conform to the SCRRA permit issued to construct the offsite dump line crossing the Railroad Right of Way. These requirements included specialized SCRRA safety training, permits, flagmen, meetings and coordination.

1.3. Construction Changes for the Revised Site Layout - \$139,077

- 1.3.1. Cartridge Filter Pad The Cartridge Filter Pad was relocated and revised/extended to facilitate the insertion of control valves. \$10,056
- 1.3.2. Bollards The reconfigured site resulted in eleven additional bollards to protect relocated and additional equipment. \$7,127
- 1.3.3. Light Pole Bases With the elimination of the side perimeter walls and attached lighting, separate light pole bases were added. \$6,069
- 1.3.4. Site Surface Drainage The relocation of the site necessitated additional drainage swales, curb and gutter, and curb. \$15,026
- 1.3.5. Site Paving The OCFA mandated site access has resulted in additional AC paved access road, \$4,922
- 1.3.6. Tote Pads The chemical tote pads were relocated to the rear of the site necessitating concrete pads. \$8,469
- 1.3.7. Air Gap Piping Pad The relocation of the air gap and the lines dumping into this facility required an additional concrete slab on grade and pipe supports. \$20.927
- 1.3.8. West Utility Pad The revised SCE utility drawings required an additional slab on grade incorporating the utility trench and immediate area. \$8,872
- 1.3.9. Miscellaneous Pads Upgraded concrete landings and ramps have been incorporated. \$5,341
- 1.3.10. Site Markings and signage OCFA has mandated additional fire signage, curb markings, and building lettering. \$11,341
- 1.3.11. Site Drainage has been enhanced as a result of the City of Tustin Requirement for Biofilter storm water treatment and additional storm drain line. \$40,927

2. MISC. ENHANCEMENTS, SUBSTITUTIONS, AND DELETIONS - \$740

2.1. Deletion of Leak Detectors – (\$2,426)

The final design resulted in the elimination of eleven redundant leak detectors on the underground double containment piping system associated with the chemical feed systems.

2.2. Biwater Fall Protection – (\$1,737)

The final design revealed that the fall protection system at the CIP tanks was not required either by code or operational necessity.

2.3. Miscellaneous Valve Modifications (\$2,303)

The electrical operator on the supply line shut off valve on each of five chemical tanks was deemed superfluous and was been eliminated.

2.4. Ethernet Switches - \$10,366

Two additional Ethernet switches were added to PLC 1 and PLC2.

2.5. Modifications to the Fire Monitoring System - \$1,840

District requested that the Fire alarm monitoring system be configured to facilitate IRWD SCADA monitoring in addition to the landline monitoring service required by OCFA.

2.6. Delete Laboratory Furniture - (\$5,000)

At the time of proposal, the contractor included a \$5,000 allowance for control room/laboratory furniture. The District has elected to take this as a credit and supply whatever furniture deemed necessary.

3. <u>TIME EXTENSION - \$136,216</u>

Additional time and costs associated with additional work and permit acquisition required for the off spec line to the channel; modifications made to the Product Water Pumps; and the associated extended design effort. Additionally, this change order covers all additional costs associated with the cumulative time extension to November 15, 2012.

CONTRACT CHANGE ORDER

IRVINE RANCH WATER DISTRICT 15600 Sand Canyon Avenue Irvine, California 92619 (949) 453-5300



| C.O. | No. | | - 17 | la Tanàna ao Frantsa |
|-------|-------|----|------|-------------------------|
| | Final | | | |
| Drois | at No | 10 | 286 | /1081 |

| Wells 2 | | |
|---------|--|--|
| | | |
| | | |

Project Title

Date: September 10, 2012

| THE FOLLOWING CHANGE TO CONTRACT, DRAWINGS AND SPECIFICATIONS IS PROPOSED. | \$ ADDITIONS | \$ DELETIONS | DAYS± |
|------------------------------------------------------------------------------------------------------------------------------------------------------------------------------------------------------------------------|---------------------------------------------|---------------------------------|---------------------|
| Site Modifications and Miscellaneous Changes: 1. Modified site layout 2. Project enhancements, substitutions, and deletions 3. Extended field operating costs and additional time | \$165,540.00 \$12,206.00 \$136,216.00 | \$11,466.00 | 0 0 191 |
| This change order covers cost and schedule impacts for all changes through September 5, 2012 and extends the contract completion | | | |
| requirement from May 8, 2012 to November 15, 2012. The change order also includes all corresponding costs associated with the cumulative | | | |
| | \$313,962.00 | \$11,466.00 | 191 DAYS + |
| also includes all corresponding costs associated with the cumulative schedule extension to November 15, 2012. | \$313,962.00 | \$11,466.00 \$302,496.00 | 191 DAYS± 19) |
| also includes all corresponding costs associated with the cumulative schedule extension to November 15, 2012. TOTAL | \$313,962.00 | | DAYS ± |
| also includes all corresponding costs associated with the cumulative schedule extension to November 15, 2012. TOTAL 1. NET AMOUNT THIS CHANGE ORDER 2. ORIGINAL CONTRACT AMOUNT 3. TOTAL PREVIOUS CHANGE ORDER(S) = | \$313,962.00 | \$302,496.00 | DAYS± 19 |
| also includes all corresponding costs associated with the cumulative schedule extension to November 15, 2012. TOTAL 1. NET AMOUNT THIS CHANGE ORDER = 2. ORIGINAL CONTRACT AMOUNT = | \$313,962.00 | \$302,496.00 \$14,152,587.00 | DAYS ± 19 45 |

We hereby agree to make the above change subject to the terms of this change order for the sum of:_

| Three Hundred and Two Thousand, Four 9-11-12 Pascal & L Date Contractor | | Constructors | Alan Sulvey. | | | |
|-------------------------------------------------------------------------------|-----------|---------------|---------------------------------------------------------------|--|--|--|
| SIGNATU | RE | DATE | APPROVAL LEVEL REQUIRED | | | |
| 134/L | | 8/11/2012_ | Department Director Approval Required | | | |
| TRWD Engineer or Consulting E | oginieer. | Date 09/11/12 | General Manager Approval Required Committee Approval Required | | | |
| Principle Engineer Director of Engineering and Construction General Manager | | Date 9/11/12 | Board Approval Required | | | |
| | | Date | By Date 500997 | | | |
| | | Date | Purchase Order No. | | | |

NOTE: The documents supporting this Change Order, including any drawings and estimates of cost, if required are attached hereto and made a part hereof. This Change Order shall not be considered as such until it has been signed by the Owner and the Contractor. Upon final approval, distribution of copies will be made as required. The parties mutually agree the pricing set forth in this Change Order are complete and fair compensation for the entirely of the work authorized under this Change Order and that no additional compensation is warranted nor shall it be allowed.

CHANGES: All workmanship and materials called for by this Order shall be fully in accord with the original Contract Documents insofar as the same may be applied without conflict to the conditions set forth by this Order. The time for completing the contract will not be extended unless expressly provided for in this Change Order.

CSG-02

IRVINE RANCH WATER DIST EXHIBIT "B"

EA No: 17

Expenditure Authorization

Project Name:

WELLS 21 & 22 WELLHEAD, PIPELINE & TREATMENT PLANT

EPMS Project No:

10286

Oracle Project No: Project Manager:

1081

MORI, RICHARD MORI, RICHARD

Project Engineer: Request Date:

September 12, 2012

Summary of Direct Cost Authorizations

| Previously Approved EA Requests: | \$38,261,700 |
|--------------------------------------|--------------|
| This Request: | \$1,659,600 |
| Total EA Requests: | \$39,921,300 |
| Previously Approved Budget: | \$39,921,300 |
| Budget Adjustment Requested this EA: | \$0 |
| Updated Budget: | \$39,921,300 |

Comments:

ID Split: Regional Potable Water Splits (11/08)
Improvement District (ID) Allocations

| ID No. | Allocation % | Source of Funds |
|--------|--------------|------------------------|
| 112 | 4.3 | BONDS YET TO BE SOLD** |
| 113 | 5.2 | BONDS YET TO BE SOLD** |
| 115 | 7.3 | CAPITAL FUND |
| 121 | 15.3 | BONDS YET TO BE SOLD** |
| 130 | 11.8 | BONDS YET TO BE SOLD** |
| 140 | 4.2 | BONDS YET TO BE SOLD** |
| 150 | 31.2 | BONDS YET TO BE SOLD** |
| 153 | 3.4 | BONDS YET TO BE SOLD** |
| 154 | 1.5 | BONDS YET TO BE SOLD** |
| 161 | 8.0 | BONDS YET TO BE SOLD** |
| 182 | 3.0 | BONDS YET TO BE SOLD** |
| 184 | 2.8 | BONDS YET TO BE SOLD** |
| 186 | 1.0 | BONDS YET TO BE SOLD** |
| 188 | 1.0 | BONDS YET TO BE SOLD** |

Total 100.0%

| | | | the state of the s | | | |
|--------------------|-----------------------------------------------------------------------------------|-----------------------------------------------------------------------------------------------------------------------------------------------------------------------------------------------------------------------------------------------------------------------------------------------------------------------------------------------------------------------------------------------------------------------------------------------------------------------------------------------------------|--------------------------------------------------------------------------------------------------------------------------------------------------------------------------------------------------------------------------------------------------------------------------------------------------------------------------------------------------------------------------------------------------------------------------------------------------------------------------------------------------------------------------------------------------------------------------------------------------------------------------------------------------------------------------------------------------------------------------------------------------------------------------------------------------------------------------------------------------------------------------------------------------------------------------------------------------------------------------------------------------------------------------------------------------------------------------------------------------------------------------------------------------------------------------------------------------------------------------------------------------------------------------------------------------------------------------------------------------------------------------------------------------------------------------------------------------------------------------------------------------------------------------------------------------------------------------------------------------------------------------------------------------------------------------------------------------------------------------------------------------------------------------------------------------------------------------------------------------------------------------------------------------------------------------------------------------------------------------------------------------------------------------------------------------------------------------------------------------------------------------------|---------------------------------------------------------------------------------------------------------------------------------------------------------------------------------------------------------------------------------------------------------------------------------------------------------------------------------------------------------------------------------------------------------------------------------------------------------------------------------------------------------------------------------------------------------------------------------------------------------------------------------------------------------------------------------------------------------------------------------------------------------------------------------------------------------------------------------------------------------------------------------------------------------------------------------------------------------------------------------------------------------------------------------------------------------------------------------------|---------------------------------------------------------------------------------------------------------------------------------------------------------------------------------------------------------------------------------------------------------------------------------------------------------------------------------------------------------------------------------------------------------------------------------------------------------------------------------------------------------------------------------------------------------------------------------------------------------------------------------------------------------------------------------------------------------------------------------------------------------------------------------------------------------------------------------------------------------------------------------------------------------------------------------------------------------------------------------------------------------------------------------------------------------------------------------------------------------------------------------------------------------------------------------------------------------------------------------------------------------------------------------------------------------------------------------------------------------------------------------------------------------------------------------------------------------------------------------------------------------------------------------------------------------------------------------------------------------------------------------------------------------------------------------------------------------------------------------------------------------------------------------------------------------------------------------------------------------------------------------------------------------------------------------------------------------------------------------------------------------------------------------------------------------------------------------------------------------------------------------------------------------------------------------------------------------------------------------------------------------------------------------------------------------------------------------------------------------------------------------------------------------------------------------------------------------------------------------------------------------------------------|-------------------------------------------------------------------------------------------------------------------------------------------------------------------------------------------------------------------------------------------------------------------------------------------------------------------------------------------------------------------------------------------------------------------------------------------------------------------------------------------------------------------------------------------------------------------------------------------------------------------------------------------------------------------------------------------------------------------------------------------------------------------------------------------------------------------------------------------------------------------------------------------------------------------------------------------------------------------------------------------------------------------------------------------------------------------------------------------------------------------------------------------------------------------------------------------------------------------------------------------------------------------------------------------------------------------------------------|
| This EA Request | Previous EA Requests | EA Requests to Date | This Budget Request | Previous Budget | Updated Budget | Start Finisl |
| 0 | 20,000 | 20,000 | 0 | 20,000 | 20,000 | 10/11 9/12 |
| 0 | 150,000 | 150,000 | 0 | 150,000 | 150,000 | 10/11 9/12 |
| 0 | 250,000 | 250,000 | 0 | 250,000 | 250,000 | 11/09 6/12 |
| 0 | 4,025,000 | 4,025,000 | 0 | 4,025,000 | 4,025,000 | 11/09 6/12 |
| 0 | 10,000 | 10,000 | 0 | 70,000 | 10,000 | 11/09 6/12 |
| 0 | 250,000 | 250,000 | 0 | 250,000 | 250,000 | 5/10 7/12 |
| 0 | 2,440,100 | 2,440,100 | 0 | 2,440,100 | 2,440,100 | 5/10 7/12 |
| 0 | 50,000 | 50,000 | 0 | 50,000 | 50,000 | 5/10 7/12 |
| 1,627,000 | 25,771,300 | 27,398,300 | 0 | 27,398,300 | 27,398,300 | 5/10 7/12 |
| 0 | 50,000 | 50,000 | 0 | 50,000 | 50,000 | 11/09 7/12 |
| 0 | 4,325,100 | 4,325,100 | 0 | 4,325,100 | 4,325,100 | 1/10 6/10 |
| 0 | 170,000 | 170,000 | 0 | 170,000 | 170,000 | 11/09 9/12 |
| 0 | 0 | o l | 0 | 0 | 0. | 6/09 6/10 |
| \$32,600 | \$750,200 | \$782,800 | \$0 | \$782,800 | \$782,800 | |
| \$1,659,600 | \$38,261,700 | \$39,921,300 | \$0 | \$39,921,300 | \$39,921,300 | |
| \$0 | \$1,350,000 | \$1,350,000 | \$0 | \$1,350,000 | \$1,350,000 | |
| \$1,659,600 | \$39,611,700 | \$41,271,300 | \$0 | \$41,271,300 | \$41,271,300 | |
| \$0 | \$750,000 | \$750,000 | \$0 | \$750,000 | \$750,000 | |
| | Request 0 0 0 0 0 0 0 0 0 0 1,627,000 0 0 0 \$32,600 \$1,659,600 \$0 \$1,659,600 | Request Requests 0 20,000 0 150,000 0 250,000 0 4,025,000 0 10,000 0 250,000 0 2,440,100 0 50,000 1,627,000 25,771,300 0 50,000 0 4,325,100 0 170,000 0 \$750,200 \$1,659,600 \$38,261,700 \$1,350,000 \$39,611,700 | Request Requests to Date 0 20,000 20,000 0 150,000 150,000 0 250,000 250,000 0 4,025,000 4,025,000 0 10,000 10,000 0 250,000 250,000 0 2,440,100 2,440,100 0 50,000 50,000 1,627,000 25,771,300 27,398,300 0 50,000 50,000 0 4,325,100 4,325,100 0 170,000 170,000 0 0 0 \$32,600 \$750,200 \$782,800 \$1,659,600 \$38,261,700 \$39,921,300 \$1,659,600 \$39,611,700 \$41,271,300 | This EA Requests Previous EA Requests to Date Budget Request 0 20,000 20,000 0 0 150,000 150,000 0 0 250,000 250,000 0 0 4,025,000 4,025,000 0 0 10,000 10,000 0 0 250,000 250,000 0 0 250,000 250,000 0 0 2,440,100 2,440,100 0 0 50,000 50,000 0 1,627,000 25,771,300 27,398,300 0 0 50,000 50,000 0 0 50,000 50,000 0 0 4,325,100 4,325,100 0 0 170,000 170,000 0 \$32,600 \$750,200 \$782,800 \$0 \$1,350,000 \$1,350,000 \$0 \$1,659,600 \$39,611,700 \$41,271,300 \$0 | This EA Requests Previous EA Requests EA Requests to Date Budget Request Previous Budget 0 20,000 20,000 0 20,000 0 20,000 0 150,000 150,000 0 150,000 0 150,000 0 250,000 250,000 0 250,000 0 250,000 0 10,000 10,000 0 10,000 0 10,000 0 250,000 250,000 0 250,000 0 250,000 0 250,000 250,000 0 250,000 0 250,000 0 2,440,100 2,440,100 0 2,440,100 0 2,440,100 0 50,000 50,000 0 50,000 0 27,398,300 0 50,000 50,000 0 50,000 50,000 0 4,325,100 4,325,100 0 4,325,100 0 170,000 170,000 0 5782,800 <t< td=""><td>This EA Requests Previous EA Requests EA Requests to Date Budget Request Previous Budget Updated Budget 0 20,000 20,000 0 20,000 20,000 20,000 20,000 20,000 20,000 20,000 20,000 20,000 20,000 20,000 20,000 20,000 20,000 20,000 20,000 20,000 20,000 20,000 20,000 20,000 20,000 20,000 20,000 20,000 20,000 250,000 250,000 250,000 250,000 250,000 250,000 250,000 10,000 10,000 10,000 10,000 10,000 10,000 250,000 250,000 250,000 250,000 250,000 250,000 250,000 250,000 250,000 250,000 250,000 250,000 250,000 250,000 250,000 250,000 250,000 250,000 250,000 250,000 250,000 250,000 250,000 250,000 250,000 250,000 250,000 250,000 250,000 250,000 250,000</td></t<> | This EA Requests Previous EA Requests EA Requests to Date Budget Request Previous Budget Updated Budget 0 20,000 20,000 0 20,000 20,000 20,000 20,000 20,000 20,000 20,000 20,000 20,000 20,000 20,000 20,000 20,000 20,000 20,000 20,000 20,000 20,000 20,000 20,000 20,000 20,000 20,000 20,000 20,000 20,000 250,000 250,000 250,000 250,000 250,000 250,000 250,000 10,000 10,000 10,000 10,000 10,000 10,000 250,000 250,000 250,000 250,000 250,000 250,000 250,000 250,000 250,000 250,000 250,000 250,000 250,000 250,000 250,000 250,000 250,000 250,000 250,000 250,000 250,000 250,000 250,000 250,000 250,000 250,000 250,000 250,000 250,000 250,000 250,000 |

| EA Originator: | J-M- | 9/12/12 |
|----------------------|-----------------|---------|
| Department Director: | RKM Blani I But | 9-12-12 |
| Finance: | | |

^{**} IRWD hereby declares that it reasonably expects those expenditures marked with two asterisks to be reimbursed with proceeds of future debt to be incurred by IRWD in a maximum principal amount of \$42,097,000. The above-captioned project is further described in the attached staff report and additional documents, if any, which are hereby incorporated by reference. This declaration of official intent to reimburse costs of the above-captioned project is made under Treasury Regulation Section 1.150-2.