AGENDA IRVINE RANCH WATER DISTRICT BOARD OF DIRECTORS REGULAR MEETING

JUNE 23, 2014

PLEDGE OF ALLEGIANCE

CALL TO ORDER	5:00 P.M., Board Room, District Office 15600 Sand Canyon Avenue, Irvine, California
ROLL CALL	Directors Matheis, Reinhart, Swan, Withers and President LaMar
	Steven LaMar will participate via conference call Agenda posted at: 34 Abeto, Irvine, CA 92620

NOTICE

If you wish to address the Board on any item, including Consent Calendar items, please file your name with the Secretary. Forms are provided on the lobby table. Remarks are limited to five minutes per speaker on each subject. Consent Calendar items will be acted upon by one motion, without discussion, unless a request is made for specific items to be removed from the Calendar for separate action.

COMMUNICATIONS TO THE BOARD

- 1. A. <u>Written</u>:
 - B. <u>Oral:</u>

2. <u>ITEMS RECEIVED TOO LATE TO BE AGENDIZED</u>

Recommendation: Determine that the need to discuss and/or take immediate action on item(s) introduced come to the attention of the District subsequent to the agenda being posted.

PUBLIC HEARING

3. <u>PROPOSED CHANGES TO THE SCHEDULE OF RATES AND CHARGES</u> EFFECTIVE JULY 1, 2014

- 1. Recommendation: Open the hearing.
- 2. Inquire of the Secretary how the hearing was noticed.
- 3. Receive and file the affidavit of mailing.
- 4. Request legal counsel to describe the nature of the proceedings.
- 5. Request the Director of Finance to report on written protests received.
- 6. Hear any person who wish to speak regarding the proposed changes to the rates and charges.
- 7. Inquire of the Board if they have any comments or questions.
- 8. Close the hearing.
- 9. Adopt a resolution by title.

CONS	SENT CALENDAR Next Resolution No. 2	2014-32	Items 4-11
4.	<u>MINUTES OF REGULAR BOARD MEETING AND A</u> <u>REGULAR BOARD MEETING</u>	ADJOURNED	
	Recommendation: That the minutes of the June 9, 2014 and June 16, 2014 Adjourned Regular Board Meeting be		
5.	MAY 2014 TREASURY REPORTS		
	Recommendation: That the Board receive and file the T Summary Report, the Monthly Interest Rate Swap Summ Disclosure Report of Reimbursements to Board member May 2014 Summary of Payroll ACH Payments in the to \$2,139,905 and approve the May 2014 Accounts Payabl Summary of Warrants 348232 through 349246, workers distributions, wire transfers, payroll withholding distribu- checks in the total amount of \$16,165,585.	nary for May 2014, and s and staff; approve the tal amount of e Disbursement ' compensation	
6.	APPROVAL OF IRWD'S SHARE OF SOCWA'S FISC OPERATING BUDGET	CAL YEAR 2014-15	
	Recommendation: That the Board recommend approva SOCWA's Operations and Maintenance Fiscal Year 20 amount of \$255,208.		
7.	SYPHON RESERVOIR INTERIM FACILITIES BUDG EXPENDITURE AUTHORIZATION, AND VARIANC		
	Recommendation: That the Board authorize a budget in (3729) in the amount of \$189,100 from \$2,732,300 to \$2 Expenditure Authorization for Project 30374 (3729) in the and authorize the General Manager to execute Variance \$10,500 with URS Corporation, Inc. for the Syphon Res Project 30374 (3729).	2,921,400; approve an he amount of \$189,100; No. 5 in the amount of	
8.	SAN JOAQUIN RESERVOIR ACTUATOR REPAIR/F EXPENDITURE AUTHORIZATION	REPLACEMENT	
	Recommendation: That the Board approve an Expenditu amount of \$155,700 for the San Joaquin Reservoir Actua Project 30455 (5153).		

CONS	SENT CALENDAR – Continued Next Resolution No. 2014-32	Items 4-11
9.	MICHELSON WATER RECYCLING PLANT PHASE 2 EXPANSION VARIANCE	
	Recommendation: That the Board authorize the General Manager to execute Variance No. 9 in the amount of \$52,390 with Delta Systems Engineering for supplemental services associated with the remaining start-up and commissioning activities for the Michelson Water Recycling Plant Phase 2 Expansion, Projects 20214 (1599) and 30214 (1706).	
10.	FISCAL YEAR 2014-15 EXPENDITURE AUTHORIZATIONS	
	Recommendation: That the Board approve Expenditure Authorizations for FY 2014-15 in the amount of \$198,000 for Engineering Planning Study Reserve (water), project 11056 (1790); \$171,600 for Engineering Planning Study Reserve (sewer), project 21056 (1366); \$176,000 for Engineering Planning Study Reserve (recycled), project 31056 (1593); \$1,391,000 for OCSD Solids Handling, project 20812 (1410); \$110,000 for raise manholes to grade 14/15, project 20947 (5299); \$39,000 for Great Park Coordination and Sub-area Master Plan update, project 11469 (1520); and \$39,000 for Great Park Coordination and SAMP update, project 21469 (1167).	
11.	FISCAL YEAR 2014-15 OPERATIONS EXPENDITURE AUTHORIZATIONS	
	Recommendation: That the Board approve Expenditure Authorizations for projects 10392 (1409) \$445,000; 11652 (3770) \$336,600; 11646 (5149) \$916,900; 11648 (3768) \$190,300; 11649 (3769) \$203,500; 11653 (5492) \$130,200; 11703 (4422) \$660,000; 20914 (4438) \$332,200; 20959 (5482) \$330,000; 21010 (4420) \$132,000; 21646 (5490) \$218,900; 21703 (4432) \$400,000; 31646 (3781) \$342,100; 31648 (5485) \$82,500; and 31703 (4429) \$440,000 included in the FY 2014-15 Capital Budget for the total budgeted amount of \$5,160,200.	

ACTION CALENDAR

12. <u>SILVERADO CANYON DOMESTIC WATER PIPELINE CONSTRUCTION</u> <u>AWARD</u>

Recommendation: That the Board approve an Expenditure Authorization in the amount of \$2,000,300 for project 11743 (4919); find that the irregularity in the bid submitted by Sully-Miller Contracting Company on June 5, 2014 did not affect the amount of the bid or afford Sully-Miller a competitive advantage over the other bidders and waive the irregularity; and authorize the General Manager to execute a construction contract with Sully-Miller Contracting Company in the amount of \$1,742,143 for the Silverado Canyon Domestic Water Pipeline, project 11743 (4919).

ACTION CALENDAR - Continued

13. <u>PORTOLA SPRINGS 16-INCH RECYCLED WATER PIPELINE</u> <u>CONSTRUCTION AWARD</u>

Recommendation: That the Board authorize a budget increase for project 30433 (4951) in the amount of \$40,200, from \$284,500 to \$324,700; approve an Expenditure Authorization in the amount of \$285,000; and authorize the General Manager to execute a construction contract with TE Roberts, Inc. in the amount of \$184,665.90 for the Portola Springs 16-inch Recycled Water Pipeline, project 30433 (4951).

14. <u>STRAND RANCH WELL OPTIMIZATION AND MONITORING PROJECT</u> <u>BUDGET INCREASE, EXPENDITURE AUTHORIZATION CHANGE</u> <u>ORDERS AND VARIANCES</u>

Recommendation: That the Board authorize an increase to the FY 2014-15 Capital Budget in the amount of \$153,100 which includes an increase to Project 11794 in the amount of \$211,500, from \$501,600 to \$713,100, and a decrease to Project 11289 in the amount of \$58,400, from \$17,739,700 to \$17,681,300; approve an Expenditure Authorization for Project 11794 for \$211,500; authorize the General Manager to execute Change Order Nos. 2 and 3 with Bakersfield Well & Pump in the amount of \$106,731 for additional cost of stainless steel couplings, work and to lower the pump and install wellhead monitoring equipment on SREX-4R, and to start up SREX-4R; authorize the General Manager to execute Variance No. 2 with Kennedy/Jenks Consultants in the amount of \$14,536 for additional design services to add SREX-4R to the Strand Ranch Well Optimization and Monitoring Project and prepare record drawings; and approve Variance No 1 with Dee Jaspar & Associates in the amount of \$28,630 for construction oversight services for the replacement of SREX-4R and for the pump lowering and instrumentation installation for SREX-4R.

OTHER BUSINESS

Pursuant to Government Code Section 54954.2, members of the Board of Directors or staff may ask questions for clarification, make brief announcements, make brief reports on his/her own activities. The Board or a Board member may provide a reference to staff or other resources for factual information, request staff to report back at a subsequent meeting concerning any matter, or direct staff to place a matter of business on a future agenda. Such matters may be brought up under the General Manager's Report or Directors' Comments.

15. A. General Manager's Report

OTHER BUSINESS

15. B. Directors' Comments

C. Ajourn

<u>Availability of agenda materials</u>: Agenda exhibits and other writings that are disclosable public records distributed to all or a majority of the members of the Irvine Ranch Water District Board of Directors in connection with a matter subject to discussion or consideration at an open meeting of the Board of Directors are available for public inspection in the District's office, 15600 Sand Canyon Avenue, Irvine, California ("District Office"). If such writings are distributed to members of the Board less than 72 hours prior to the meeting, they will be available from the District Secretary of the District Office at the same time as they are distributed to Board Members, except that if such writings are distributed one hour prior to, or during, the meeting, they will be available at the entrance to the Board of Directors Room of the District Office.

The Irvine Ranch Water District Board Room is wheelchair accessible. If you require any special disability-related accommodations (e.g., access to an amplified sound system, etc.), please contact the District Secretary at (949) 453-5300 during business hours at least seventy-two (72) hours prior to the scheduled meeting. This agenda can be obtained in alternative format upon written request to the District Secretary at least seventy-two (72) hours prior to the scheduled meeting.

June 23, 2014 Prepared by: Christopher Smithson Submitted by: Cheryl Clary Approved by: Paul Cook

PUBLIC HEARING

PROPOSED CHANGES TO THE SCHEDULE OF RATES AND CHARGES EFFECTIVE JULY 1, 2014

SUMMARY:

The Fiscal Year (FY) 2014-15 Operating Budget was adopted by the Board at the public workshop held on April 28, 2014. The proposed changes to the rates and charges were publicly noticed by mail as required under Proposition 218 and protests to the implementation of those rates and charges have been tallied by the District. As of June 18, 2014, six written protest letters were received by the District, which represents 0.01% of the total customers, substantially less than the 50% which would have been required to prevent the Board from adopting the current proposed rates and charges. Protests may be received up until the commencement of the public hearing; staff will provide an updated report as part of the hearing process.

Pursuant to the requirements of Proposition 218, a Public Hearing on the rates and charges is required. Following the Public Hearing, staff recommends that the Board adopt the proposed changes to the Schedule of Rates and Charges required to fund operating expenses.

OUTLINE OF PROCEEDINGS

President:	Declare this to be the time and place for a hearing on the proposed changes to the rates and charges. Ask the Secretary how the hearing was noticed.
Secretary:	The hearing was noticed by mail. Present affidavit of mailing.
Board:	<u>RECOMMENDED MOTION:</u> "RECEIVE AND FILE THE AFFIDAVIT OF MAILING BY AN INDEPENDENT PROCESSING FIRM AS PRESENTED BY THE SECRETARY."
President:	Request Legal Counsel to describe the nature of the proceedings.
Legal Counsel:	Describe the proceedings.
President:	Request a staff report from the Executive Director of Finance on the proposed rates and charges and inquire whether there have been any written communications.
Executive Dir	rector

of Finance: Provide staff report and respond regarding the number of protests received to the implementation of the rates and charges.

President: Inquire whether there is anyone present who wishes to address the Board regarding the proposed changes to the rates and charges.

President: Inquire whether there are any comments or questions from members of the (continued) Board of Directors. After comments or questions, State that the hearing will be closed.

Board: <u>RECOMMENDED MOTION:</u> THAT THE HEARING BE CLOSED AND THAT THE FOLLOWING RESOLUTION BE ADOPTED BY TITLE:

RESOLUTION NO. 2014 -

RESOLUTION OF THE BOARD OF DIRECTORS OF IRVINE RANCH WATER DISTRICT, ORANGE COUNTY, CALIFORNIA RESCINDING RESOLUTION NO. 2013- AND ADOPTING CHANGES TO THE SCHEDULE OF RATES AND CHARGES AS SET FORTH IN EXHIBIT "B" TO THE RULES AND REGULATIONS OF IRVINE RANCH WATER DISTRICT FOR WATER, SEWER AND RECYCLED WATER SERVICE

BACKGROUND:

Proposed Rates and Charges for FY 2014-15:

A redline version showing the changes to the rates and charges proposed for FY 2014-15 is attached as Exhibit "B". The proposed changes include both updates identified through the rate setting process and changes to the wording and format to better communicate the application of the District's rates to the customer.

Staff has reviewed costs and revenues for the treated water system, the untreated water system and the sewer system (which includes recycled water system). As a result of this review, changes to the water and sewer rates for the Irvine Ranch rate area, Orange Park Acres (OPA) rate area and the Los Alisos rate area recommended for FY 2014-15 include:

Irvine Ranch Rate Area

Treated Water System:

- The low volume rate will be reduced by \$0.03 from \$0.91/ccf to \$0.88/ccf.
- An increase to the base commodity rate of \$0.07/ccf, from \$1.27/ccf to \$1.34/ccf.
- An additional base commodity rate increase of \$0.02/ccf effective after January 1, 2015 if the dry conditions continue and additional imported purchases are required.
- An increase of \$0.65 to the current monthly service charge, from \$9.85 to \$10.50, which includes monthly user rate contributions of \$0.80/month for water capital infrastructure replacements and \$0.70/month for water capital infrastructure enhancements.

Sewer and Recycled Water System:

• An increase to the current monthly service charge of \$2.10, from \$18.40 to \$20.50, which includes monthly user rate contributions of \$6.70/month for sewer/recycled water capital infrastructure replacements and \$0.70/month for sewer and recycled water capital infrastructure enhancements. The \$6.70/month increase includes a \$1.00/month addition from FY 2013-14 and the first of three annual \$0.65 incremental additions to provide funding for a significant portion of the bio-solids treatment facility.

OPA Rate Area (ID 156)

Treated Water System:

The OPA rate area has tiered rates that are not allocation-based conservation rates, but escalate based on set levels of water used per month. Changes in the rates for the OPA rate area are indexed to the changes in the Irvine rate area by agreement until such time as the acquisition balance is paid in full:

- An increase to the base commodity rate of \$0.07/ccf, from \$1.79 to \$1.86/ccf.
- An additional base commodity rate increase of \$0.02/ccf effective after January 1, 2015 if the dry conditions continue and additional imported purchases are required.
- An increase of \$0.65 to the current monthly service charge, from \$18.35 to \$19.00.

Los Alisos Rate Area (ID 135/235)

Treated Water System:

The rate adjustments for the Los Alisos rate area treated system include a factor aligning Los Alisos meter rates with the Irvine Ranch meter rates.

- An increase to the base commodity rate of \$0.07/ccf, from \$2.24/ccf to \$2.31/ccf.
- An increase of \$0.65 to the current monthly service charge, from \$9.85 to \$10.50, which includes monthly user rate contributions of \$0.80/month for water capital infrastructure replacements and \$0.70/month for water capital infrastructure enhancements.

Sewer and Recycled Water System:

• An increase to the current monthly service charge of \$2.10, from \$18.40 to \$20.50, which includes monthly user rate contributions of \$6.70/month for sewer/recycled water capital infrastructure replacements and \$0.70/month for sewer and recycled water capital infrastructure enhancements. The \$6.70/month increase includes a \$1.00/month addition from FY 2013-14 and the first of three annual \$0.65 incremental additions to provide funding for a significant portion of the bio-solids treatment facility.

Tiers	Irvine Ranch	Los Alisos
Low Volume	\$0.88	\$1.51
Base Rate	\$1.34	\$2.31
Inefficient	\$3.91	\$3.91
Excessive	\$6.22	\$6.22
Wasteful	\$12.60	\$12.60

The proposed treated tiered rates for both rate areas follow:

A proposed redline version of the schedule of rates and charges is provided as Exhibit "B", and contains all of the proposed rates for all three rate areas.

User/Replacement and Enhancement Capital Component:

The replacement component was increased for sewer as noted above. The added component is estimated to generate an additional \$1.3 million for the sewer system. Combined with the existing replacement and enhancement rate components, the total capital components area are estimated to generate \$3.8 million and \$15.7 million on the treated water and sewer systems, respectively.

Comparison to City of Orange Rates:

On August 28, 2006, IRWD and the City of Orange executed an agreement by which IRWD would provide services to the area known as the "Santiago Hills II / East Orange Area". One of the conditions stipulated in this agreement was that the cumulative fixed and commodity charges for water service to an IRWD customer using the median amount of water would not exceed the same charges incurred by a customer in the City of Orange using the median amount of water in the City. Based on the rates as proposed for FY 2014-15, a customer in IRWD using the median amount of water (12 ccf per month) will pay an average of \$22.90 per month for the water service fixed and commodity charges. Based on the most current water rates in the City of Orange, a customer using the IRWD median amount of water (12 ccf per month) will pay an average of \$28.47 per month for the water service fixed and commodity charges or 24% more than a comparable ratepayer in IRWD.

Proposition 218 Notice:

Proposition 218, enacted in 1996, mandates that proposed increases in "property-related fees" must be noticed to property owners, and that such owners have an opportunity to protest prior to the enactment of the fee increases. While water districts and sewer agencies throughout the state believed, based on court decisions, that water and sewer service was exempt from this requirement, in July 2006, the California Supreme Court issued a decision in the matter of <u>Bighorn</u>, which held that water delivery charges are property-related. Following the Supreme Court's logic, most interpretations of the decision are that both water and sewer charges should be noticed in order to be in compliance with Proposition 218.

Under Proposition 218, the notice to customers must be sent to all property owners. As permitted by statute, the District sent its notices to all of its customers (including tenants) in the District's service area at their billing addresses.

The District received all written protests from property owners in the District at a separate post office box from the rest of the District's mail. As of June 18, 2014, six written protests have been received, representing 0.01% of the 87,035 notices sent, 0.59% were retained as undeliverable. Under Proposition 218, more than 50% of the IRWD customers would have had to protest in order to prevent the Board from adopting the Proposed Rates and Charges.

Copies of all six protest letters received to date are attached as Exhibit "C".

ENVIRONMENTAL COMPLIANCE:

The establishment, modification, structuring, restructuring or approval of rates, tolls, fares, or other charges by public agencies are exempt from the requirements of the California Environmental Quality Act (CEQA) provided that certain findings are made specifying the basis for the claim of exemption. The necessary findings are contained in the proposed resolution.

FISCAL IMPACTS:

The District's FY 2014-15 Consolidated Operating Budget totals \$130.6 million, representing a \$13.6 million or 11.6% increase from the Fiscal Year 2013-14 Operating Budget. The proposed adjustments to the District's Schedule of Rates and Charges will generate approximately \$3.5 million of additional revenue for the treated water system and approximately \$5.6 million of additional revenue in the sewer system.

Included in the additional revenue is \$1.3 million generated to provide funding for the bio-solids capital project within the sewer system.

In addition, the District has elected to utilize \$3.0 million of the rate stabilization fund to minimize the rate increase.

COMMITTEE STATUS:

The proposed changes to the Schedule of Rates and Charges were reviewed by the:

- Finance and Personnel Committee on March 4, 2014, March 19, 2014 and April 1, 2014.
- Board of Directors Workshop on April 14, 2014 and April 28, 2014.

LIST OF EXHIBITS:

Exhibit "A" – Resolution to Adopt Schedule of Rates and Charges

Exhibit "B" – Proposed changes to the Schedule of Rates and Charges

Exhibit "C" - Protest Letters received as of June 18, 2014

EXHIBIT "A"

RESOLUTION NO. 2013 -

RESOLUTION OF THE BOARD OF DIRECTORS OF IRVINE RANCH WATER DISTRICT, ORANGE COUNTY, CALIFORNIA ADOPTING CHANGES TO THE SCHEDULE OF RATES AND CHARGES AS SET FORTH IN EXHIBIT "B" TO THE RULES AND REGULATIONS OF IRVINE RANCH WATER DISTRICT FOR WATER, SEWER AND RECLAIMED WATER SERVICE

WHEREAS, the Irvine Ranch Water District (IRWD) is a California Water District organized and existing under the California Water District Law, and all of the lands within the boundaries of said District are located in the County of Orange, State of California; and

WHEREAS, Sections 35423, 35470 and Section 35501 of the California Water Code empower the District to establish, print and distribute equitable rules and regulations and prescribe and collect rates or other charges for water and sewer service; and

WHEREAS, the Board of Directors of IRWD, by adoption of Resolution No. 2009-4 approved and adopted amended "Rules and Regulations of Irvine Ranch Water District for Water, Sewer, Recycled Water, and Natural Treatment System Service," effective February 9, 2009"; and

WHEREAS, Exhibit "B" of said Rules and Regulations sets forth Rates and Charges, which Exhibit "B" may be changed from time to time by adoption of changes to any of the rates and charges or any new rates and charges as may be established and set forth therein; and

WHEREAS, Section 21080(b) (8) of the Public Resources Code provides that the establishment, modification, structuring, restructuring or approval of rates, tolls, fares, or other charges by public agencies are exempt from the requirements of the California Environmental Quality Act (CEQA) provided that certain findings are made specifying the basis for the claim of exemption; and

WHEREAS, Article XIIIB of the Constitution of the State of California, limiting local agencies' appropriations of proceeds of taxes, excludes user charges or fees or regulatory fees from the definition of proceeds of taxes, as long as such fees and charges do not produce revenue exceeding the costs reasonably borne in providing the regulation, product or service, and further excludes appropriations for debt service and appropriations for qualified capital outlay projects from appropriations subject to limitation; and

WHEREAS, the Board of Directors of IRWD deems it advisable and finds that it would be in the best interest of the District to amend or establish certain rates and charges, consistent with applicable constitutional and statutory requirements; and

WHEREAS, Article XIIID of the Constitution of the State of California provides that, in imposing or increasing any property-related fee or charge (which term was held by the California Supreme Court in July, 2006, in the case *Bighorn-Desert View Water Agency v. Virjil*, to include charges for water delivery), an agency shall provide written notice by mail of the proposed fee or charge to the record owner of each identified parcel upon which the fee or charge is proposed for imposition, the amount, basis of calculating, and reason for such proposed fee or charge, and the date, time and location of a public hearing on the proposed fee or charge to be conducted not less than 45 days after the mailing of said notice, and Government Code Section 53755 provides for such notice to be given by mailing to the address where billing statements are customarily sent by the District;

WHEREAS, said mailed notice was given, setting Monday, June 24, 2013, at the hour of 5:00 p.m. of said day in the Board of Directors Room of Irvine Ranch Water District, 15600 Sand Canyon Avenue, Irvine, California, as the time and place for a public hearing on the proposed increases in property-related rates and charges and any proposed new property-related rates and charges set forth in Exhibit "A" to this resolution; and

WHEREAS, at the time set, the duly noticed public hearing was held and all persons interested were given an opportunity to be heard concerning the increases in propertyrelated rates and charges and any proposed new property-related rates and charges;

WHEREAS, this Board of Directors has considered all protests presented to the District by owners of identified parcels against the proposed increases in property-related rates and charges and any proposed new property-related rates and charges;

follows:

NOW, THEREFORE, BE IT RESOLVED by the Board of Directors of IRWD as

Section 1. It is hereby found and determined that the number of written protests presented to the District against the proposed increases in property-related rates and charges and any proposed new property-related rates and charges has been tabulated and does not constitute a majority of the number of owners of identified parcels.

Section 2. It is hereby found and determined that the proposed changes to the Schedule of Rates and Charges are within the purposes set forth in Section 21080(b) of the Public Resources Code including but not by way of limitation, the purposes of (1) meeting operating expenses, (2) purchasing or leasing supplies, equipment or materials, (3) meeting financial reserve needs and requirements, and (4) obtaining funds for capital projects necessary to maintain service within existing areas, and therefore, that such changes are exempt from CEQA.

Section 3. It is hereby found and determined that the rates and charges of IRWD are imposed on the basis of demand as determined by measurements including water metering and meter size, equivalent dwelling unit sewage loads or sewage volume and strength characteristics, dwelling units, acreage or other demand-generation characteristics of properties requesting connection, and cost of service restoration, inspection and other services provided for all fees; that such rates, charges and fees are imposed upon the request for or use of services; and that the water user charges satisfy the criteria and requirements of Water Code Sections 370 *et seq.* relating to allocation-based conservation water pricing.

Section 4. It is hereby found and determined that relative to Article XIIIB of the Constitution of the State of California, the user charges and fees and regulatory fees established or increased hereby do not produce revenues exceeding the costs reasonably borne in providing the regulation, product or service and/or are used for debt service or qualified capital outlay projects and accordingly do not constitute proceeds of taxes, the appropriation of which is limited under Article XIIIB, and that the documentation used in making such determinations has been on file in the office of IRWD for not less than 15 days prior to the date hereof, pursuant to Section 7910 of the Government Code of the State of California.

Section 5. The new and/or revised rate(s), fee(s) and/or charge(s) as set forth in Exhibit "A" attached to this resolution and by this reference incorporated herein are hereby adopted, and the corresponding rate(s), fee(s) or charge(s), if any, as set forth in Exhibit B currently in effect, are hereby superseded. Staff is directed to incorporate the hereby adopted new and/or revised rate(s), fee(s) and/or charge(s) into Exhibit "B" to the Rules and Regulations.

<u>Section 6.</u> That the provisions of this Resolution shall be effective upon adoption.

<u>Section 7.</u> That the Secretary is hereby ordered and directed to post a certified copy of this Resolution in a public place within the Irvine Ranch Water District.

ADOPTED, SIGNED and APPROVED this 24th day of June, 2013.

President, IRVINE RANCH WATER DISTRICT and of the Board of Directors thereof

Secretary, IRVINE RANCH WATER DISTRICT and of the Board of Directors thereof

APPROVED AS TO FORM: BOWIE, ARNESON, WILES & GIANNONE Legal Counsel - IRWD

By: _____

Exhibit "B"

IRVINE RANCH WATER DISTRICT SCHEDULE OF RATES AND CHARGES



EFFECTIVE JULYNE 231, 2014

Table of Contents

Monthly	on 1: Water System Charges	
Service	Charges - Private Fire Protection Service	
1	Service-Line Charge	
2	Fire Hydrant Charge	
3.	Fire Flow Testing	
4	Former Santiago County Water District Rate Area.	
	odity Charges: Potable Water	6
	anch Rate Area: Commodity Charge for Residential Detached Dwelling Units	6
1,	Commodity Charge for Residential Detached Dwelling Units	6
2,	Commodity Charge for Residential Attached Dwelling Units	
3.	Commodity Charge for Apartments	
4.	Commodity Charge for Commercial, Industrial and Public Authority and Mixed Usage	0
5	Commodity Charge for Potable Landscape Irrigation (Acre Feet per Acre Basis)	
6.	Charge for Non-Conforming Uses	
Los Alis	os Rate Area:	
7.	Commodity Charge for Residential Detached Dwelling Units	
8.	Commodity Charge for Residential Attached Dwelling Units	
9.	Commodity Charge for Apartments	
10.	Commodity Charge for Commercial, Industrial, Public Authority and Mixed Usage	8
11.		
12	Charge for Non-Conforming Uses	
12	Commodity Charge for Orange Park Rate Area.	
Commo	odity Charges: Potable Water System - Agricultural	9
	Commodity Charge:	9
1.	Los Alisos Rate Area	9
2.	Los Alisos Rale Alea	1110
	odity Charges: Nonpotable Water System Including Agricultural	1110
1.	Commodity Charge	10
2.	Santiago Aqueduct Commission (SAC) Water	
3.	Surcharge	
4,	Seasonal Pricing Policy	
Commo	odity Charges: Nonpotable (Untreated) Water System- Non-Agricultural Landscape Irrigation	
1.	Commodity Charge	
Commo	odity Charges: Recycled Water System - Non-Agricultural Landscape Irrigation	
1.	Commodity Charge	
2.	Recycled Loan Customers	
Commo	odity Charges: Recycled Water System - Commercial/Industrial	
1.	Commodity Charge for Commercial and Industrial	
2.	Commodity Charge for Commercial and Industrial Loan Customers	
Allocat	ions and Variances	
	Base Allocations for Commodity Charges	1514
1	Variances from Ascending Tiered Rate Allocations	1514
2.	Grounds for Variance	15
	Grounds for variance	
4.	Limitations Effect of Increased Allocations	16
_ 5	Effect of Increased Allocations	101617
Pumpir	ng Surcharges	
1.	Potable Water Pumping Surcharges	
2.	Recycled Water Pumping Surcharges	
Tempo	rary Water Service Connection	
1.	Monthly Service Charge	
2.	Commodity Charge	
3.	Meter Deposit	
4.	Materials for Repairing Damaged Construction Meters.	
5.	Replacement Cost for Residential Customers Who Destroy District Property	
Now A	count Fees for Water Service	201820
	Charges	201820
1.	Charges Residential Deposit	201020
2.		201020
3.	Non-Residential Deposit	

Effective 0774/01/20134

Section 1: Water System Charges (Continued)	Page
Section 1: Water System Charges (Continued) Delinquency and Service Restoration Charges	
1. Delinquency Charges	
2. Restoration Charges	
3. Non-Sufficient Funds Checks	
Section 2: Wastewater System Charges	Page
Monthly Wastewater Service Charges	
Non-Residential Class II Wastewater	<u>ZZ</u>
1 Discharge Limits	
2 Appeals to the Board of Directors	20
3 Charges and Fees	
 Fees for Noncompliance with Permit Conditions 	
Section 3: Developer Services	Page
Water Connection Fees	
Service Installations by District.	
Plan Check and Inspection Fees	
Non-Digital Submittal Surcharge	
Interim Water Service Charge - New Developments	
Sewer Connection Fees	
Sewer Installation Charges	
Non-Digital Submittal Surcharge	
District Closed Circuit Television Inspection Charges	

xhibit B: History of Revisions to Schedule of Rates and Charges

Effective 0774/01/20134

Section

Water System Charges

Monthly Water Service Charge

Customer Description Irvine Ranch and Los	Alisos Rate Are	as			
				1	See abort (ab)
Residential detached		•			See chart (ab)
Residential apartmer	nts and condom	iniums (master m	etered)		See chart (b)
Commercial, Industri	al, Public Autho	rity and Landsca	be		See chart (b)
Landscape recycled					See chart (b)
Temporary water ser		IS			See chart (cb)
Orange Park Acres					
Residential and Non				0100	See chart (d)
Mater Olar	Flow in Gallons	Chart	Chart (b)	Chart (C)	Chart (d)
Meter Size 5/8" er-by 3/4" Disc	0-22	(a) \$10.50 \$9.85	\$10.50 \$9.85	\$83_11 \$78.00	\$19.00 \$18.3
5/8" Disc	0-22	\$10.50 \$0.00	\$10.00 \$0.00	φ00.11 φ10.00	010.00 010.0
3/4" Disc	0-22	\$15.55 -	1		
1" Disc	23-37	\$18.00 \$9.85	\$26.25 \$19.45	\$117.72 \$87.20	\$19.00 \$18.3
1 1/2" Disc	38-75	\$38.05 \$23.20	\$52.50 \$53.85	\$118.87 \$121.90	\$19.00 \$18.3
2" Disc	76-120	\$58.30 \$31.75	\$84,00 \$88.65	\$148.49 \$156.70	\$19.00 \$18.3
3" Compound	161-280	\$30.00 \$31.10	\$168.00 \$211.35	\$222.10 \$279.40	\$19.00 \$18.3
4" Compound	361-450		\$315.00 \$342.20	\$427 25 \$464.15	\$19.00 \$18.3
6" Compound	451-750		\$525.00 \$549.40	\$589.70 \$617.10	010100 01010
8" Compound	1001-1450		\$1,010.65 <u>\$1,226.65</u>	\$921.35 \$1,118.30	
10" Compound	1451-1600		\$1,155.00 \$1,361.30	\$1,212.35 \$1,428.90	
14" Compound	2001-3500		\$1.837.50 \$2,099.70	\$1,830,20 \$2,091,35	
2" Turbo	120-160		\$110.25 \$118.85	\$173 30 \$186.80	
3" Turbo	281-360		\$252.00 \$272.95	\$314 50 \$340.65	
4" Turbo	751-1000		\$525.00 \$811.15	\$568.70 \$878.65	
6" Turbo	1601-2000		\$1,050.00 \$1,435.70	\$1,099 45 \$1,503.30	
8" Turbo	2001-3500		\$1,837.50 \$2,099.70	\$1,896.45 \$2,167.05	
10" Turbine	3500-5500		\$2,205,00 \$3,268.35	\$2,272.90 \$3,369.00	
2" Magnetic Meter	161-280		\$163.30 \$211.35	\$215.85 \$279.40	
4" Magnetic Meter	751-1000		\$652.60 \$811.15	\$706.90 \$878.65	
6" Magnetic Meter	1601-2000		\$1,468.45 \$1,435.70	\$1,537 60 \$1,503.30	
8" Magnetic Meter	2001-3500		\$2,611.35 \$2,099.70	\$2,695.10 \$2,167.05	
6" Propeller	1001-1450		\$708.75 \$1,226.65		
8" Propeller	1451-1600		\$945.00 \$1.361.30		
10" Propeller	1601-2000		\$1,260.00 \$1,435.70		
12" or 14" Propeller	2001-3500		\$1,771 90 \$2,099.70		
16", 18", or 20" Propeller	3501-5500		\$2,992.50 \$3.301.85		
Construction Meters			\$951.15		\$309 05 \$307.7
3 Main Line			\$133.05		
4 Main Line			\$266.45		
6 Main Line			\$499.40		
8 Main Line			\$599.40		
10 Main Line		1. The second	\$798.85-		

-Santiago rates migrating to IRWD rates

Service Charges - Private Fire Protection Service

1. Service-Line Charge

FIRELINE CHARGES BY SERVICE AREA		
Rate Area	Monthly Service Charge	Commodity Charge
All Else	\$13.60/per diameter inch	NA
Former Los Alisos	\$9.50/per diameter inch	\$2.31/ccf
Former Santiago County Water District Rate Area	mer Santiago County 1"-1½" \$9.40	
	Others \$13.60/per diameter inch	NA

2. Fire Hydrant Charge

The monthly charge for private fire hydrant service shall be \$23.70 per hydrant. This charge includes water used for fire extinguishing purposes.

3. Fire Flow Testing

The District will charge a one-time fee of \$250.00 to administer fire flow tests.

4. Former Santiago County Water District Rate Area

Monthly private fire line service will be:

Larger meter(s) charge \$ 13.60 per diameter inch

Commodity Charges: Potable Water

Irvine Ranch Rate Area

1. Commodity Charge for Residential Detached Dwelling Units

Tier	Rate/ccf	Percent of Allocation
Low Volume	\$0.88	0-40
Base Rate	\$1.34 	41-100
Inefficient	\$3.91 \$ 2.86	101-13 5 0
Excessive	\$6.22 \$ 4.80	151 131 -200 160
Wasteful	\$12,60 \$ 9.84	201 161+

2. Commodity Charge for Residential Attached Dwelling Units

(Base allocation x number of dwelling units)

Tier	Rate/ccf	Percent of Allocation
Low Volume	\$0.88 \$ 0.91	0-400-40
Base Rate	\$1.34 \$ 1.27	41-10041-100
Inefficient	\$3.91 \$ 2.86	101-130 101-150
Excessive	\$6.22 \$ 4.80	131-160151-200
Wasteful	\$12.60 \$ 9.84	161+201+

3. Commodity Charge for Apartments

(Base allocation x number of dwelling units)

Tier	Rate/ccf	Percent of Allocation
Low Volume	\$0.88 \$ 0.91	0-40
Base Rate	\$1.34 \$ 1.27	41-100
Inefficient	\$3.91 \$ 2.86	101-130
Excessive	\$6.22 \$ 4.80	131-160
Wasteful	\$12.60 \$ 9.84	161+

4. Commodity Charge for Commercial, Industrial, and Public Authority and Non-residential Mixed Usage

Tier	Rate/ccf	Percent of Allocation
Base Rate	\$1.34 \$ 1.27	0-100
Inefficient	\$3.91 \$ 2.86	101-110
Excessive	\$6.22 \$ 4.80	111-120
Wasteful	\$12.60 \$ 9.84	121+

Irvine Ranch Rate Area (Continued)

5. Commodity Charge for Potable Landscape Irrigation (Acre Feet per Acre Basis)

Tier	Rate/ccf	Percent of Allocation
Low Volume	\$0.88 \$ 0.91	0-40
Base Rate	\$1.34 \$ 1.27	41-100
Inefficient	\$3.91 \$ 2.86	101-110
Excessive	\$6.22 \$ 4.80	111-120
Wasteful	\$12.60 \$ 9.84	121+

6. Charge for Non-Conforming Uses

*Non-Conforming Use	Rate/ccf	
Base Rate	\$ 6.22	
*Non-Conforming Use	Rate/ccf	
Base Rate	\$ 4.80	

* The non-conforming use charge shall be applied, as defined in IRWD's "Rules and Regulations", in addition to the applicable commodity charge.

Los Alisos Rate Area

7. Commodity Charge for Residential Detached Dwelling Units

Tier	Rate/ccf	Percent of Allocation
Low Volume	\$1.51 \$ 1.54	0-40
Base Rate	\$2.31 \$ 2.24	41-100
Inefficient	\$3.91 \$ 3.20	101-130
Excessive	\$6.22 \$ 4.80	131-160
Wasteful	\$12.60 \$ 9.84	161+

8. Commodity Charge for Residential Attached Dwelling Units

Rate/ccf	Percent of Allocation
\$1.51 \$ 1.54	0-40
\$2.31 \$ 2.24	41-100
\$3.91 \$ 3.20	101-130
\$6.22 \$ 4.80	131-160
\$12.60 \$ 9.84	161+
	\$1.51 \$ 1.54 \$2.31 \$ 2.24 \$3.91 \$ 3.20 \$6.22 \$ 4.80

9. Commodity Charge for Apartments

(Base allocation x number of dwelling units)

Tier	Rate/ccf	Percent of Allocation
Low Volume	\$1.51 \$ 1.54	0-40 0-2
Base Rate	\$2.31 \$ 2.24	41-100 3-4
Inefficient	\$3.91 \$ 3.20	101-130 5-7
Excessive	\$6.22 \$ 4.80	131-160 8-9

Effective 0774/01/20134

Wasteful

\$12.60 \$ 9.84

10+161+

Effective 0774/01/20134

Los Alisos Rate Area (Continued)

10. Commodity Charge for Commercial, Industrial, Public Authority and Non-residential Mixed Usage

Tier	Rate/ccf	Percent of Allocation
Base Rate	\$2.31 \$ 2.24	0-100
Inefficient	\$3.91 \$ 3.20	101-110
Excessive	\$6.22 \$ 4.80	111-120
Wasteful	\$12.60 \$ 9.84	121+

11. Commodity Charge for Potable Landscape Irrigation (Acre Feet per Acre Basis)

Tier	Rate/ccf	Percent of Allocation
Low Volume	\$1.51 \$ 1.5 4	0-40
Base Rate	\$2.31 \$ 2.24	41-100
Inefficient	\$3.91 \$ 3.20	101-110
Excessive	\$6.22 \$ 4.80	111-120
Wasteful	\$12.60 \$ 9.84	121+

12. Charge for Non-Conforming Uses

*Non-Conforming Use	Rate/ccf
Base Rate	\$6.22 \$ 4.80

* The non-conforming use charge shall be applied, as defined in IRWD's "Rules and Regulations", in addition to the applicable commodity charge.

Orange Park Rate Area

13. Commodity Charge

Rate/ccf	Allocation/Tier
\$1.86 \$ 1.79	0-10 ccf
\$2.20 \$ 2.13	11-40 ccf
\$2.75 \$ 2.68	41+ ccf
	\$1.86 \$ 1.79 \$2.20 \$ 2.13

Commodity Charges: Potable Water System - Agricultural

Water supplied under this section shall be used only for the growing or raising, in conformity with recognized practices of husbandry, for the purposes of commerce, trade, or industry, of agricultural, or floricultural products, and produced (1) for human consumption or for the market, or (2) for the feeding of fowl or livestock produced for human consumption or for the market, such products to be grown or raised on parcels of land having an area of not less than five acres utilized exclusively there for.

1. Commodity Charge:

Area	Rate/ccf	Per Acre Foot
Irvine Ranch Rate Area	\$1.62 \$ 1.54	0-100\$705.70
Los Alisos Rate Area	\$2.680	\$705.701,167.40
Excessive	\$ 5.81	111-120
Wasteful	\$ 11.96	121+

2. Los Alisos Rate Area

Tier	Rate/ccf	Percent of Allocation
Base Rate	\$_2.60	0-100
Inefficient	\$ 4.52	101-110
Excessive	\$ 7.21	111-120
Wasteful	\$ 11.70	121+

Commodity Charges: Nonpotable Water System Including Agricultural

1. Commodity Charge

The commodity charge for nonpotable ILP water used for agricultural purposes (including agricultural irrigation, landscape irrigation, commercial usage, lake users and grading users of nonpotable water) shall be:

Area	Rate/ccf	Per Acre Foot	
IRWD rate area	\$ 1. 12 21	\$ 4 87.90 527.10	

Non-potable water used for ILake fillers used for landscape irrigation purpose:

Tier	Rate/ccf	Percent of Allocation
Low Volume	\$0.79 \$ 0.82	0-40
Base Rate	\$1.19 \$ 1.11	41-100
Inefficient	\$2.56 \$ 2.48	101-110
Excessive	\$5.17 \$ 4.23	111-120
Wasteful	\$11.47 \$ 8.85	121+

The commodity charge for recycled water used for agricultural purposes (including agricultural and landscape irrigation) shall be:

AreaSource	Rate/ccf	Per Acre Foot
Recycled IRWD rate area	\$ 1. 11 19	\$ 4 83.50 518.40

2. Santiago aqueduct Commission (SAC) Water

The commodity charge for nonpotable SAC water used for agricultural and non-agricultural (landscape irrigation, commercial and grading) purposes shall be:

Area	Rate/ccf	Per Acre Foot	
Agricultural	\$1.66 \$ 1.57	\$ 683.90 723.10	
Non-Agricultural	\$1.58 \$ 1.50	\$ 653.40 688.25	

3. Surcharge

The District reserves the right to impose, based upon relevant factors, a surcharge to the basic commodity rate for nonpotable agricultural irrigation water.

4. Seasonal Pricing Policy

The District may from time to time, at the discretion of the General Manager, implement a seasonal pricing structure that offers available supplies of untreated water at a discounted rate. The seasonal rate will be established by the Board of Directors.

Commodity Charges: Nonpotable (Untreated) Water System-Non-Agricultural Landscape Irrigation

1. Commodity Charge

The commodity charge for nonpotable ILP-water used for landscape irrigation (other than SAC water) (acre foot per acre basis) based on evapotranspiration (ET) for each microclimate:

Tier	Rate/ccf	Percent of Allocation
Low Volume	\$0.79 \$ 0.82	0-40
Base Rate	\$1.19 \$ 1.11	41-100
Inefficient	\$2.56 \$ 2.48	101-110
Excessive	\$5.17 \$ 4.23	111-120
Wasteful	\$11.47 \$ 8.85	121+

Commodity Charges: Recycled Water System Non-Agricultural Landscape Irrigation

1. Commodity Charge

Commodity charge for nonpotable-recycled water used for landscape irrigation (acre foot per acre basis) based on evapotranspiration (ET) for each microclimate:

Tier	Rate/ccf	Percent of Allocation
Low Volume	\$0.79 \$ 0.82	0-40
Base Rate	\$1 .19 \$ 1 .11	41-100
Inefficient	\$2.56 \$ 2.48	101-110
Excessive	\$5.17 \$ 4.23	111-120
Wasteful	\$11.47 \$ 8.85	121+

2. Recycled Loan Customers

The commodity charge for recycled loan customers (acre foot basis):

Tier	Rate/ccf	Percent of Allocation
Low Volume	\$0.88 \$ 0.91	0-40
Base Rate	\$1.34 \$-1.27	41-100
Inefficient	\$3.91 \$ 2.86	101-110
Excessive	\$6.22 \$ 4.80	111-120
Wasteful	\$12.60 \$ 9.84	121+

Commodity Charges: Recycled Water System - Commercial/Industrial

1. Commodity Charge for Commercial and Industrial

Tier	Rate/ccf	Percent of Allocation
Base Rate	\$0.80 \$ 0.76	0-100
Inefficient	\$2.35 \$ 1.67	101-110
Excessive	\$3.73 \$ 2.82	111-120
Wasteful	\$7.56 \$ 5.91	121+

2. Commodity Charge for Commercial and Industrial Loan Customers

Tier	Rate/ccf	Percent of Allocation
Base Rate	\$1.34 \$ 1.27	0-100
Inefficient	\$3.91 \$ 2.86	101-110
Excessive	\$6.22 \$ 4.80	111-120
Wasteful	\$12.60 \$ 9.84	121+

Allocations and Variances

1. Base Allocations for Commodity Charges

Monthly allocation includes a fixed component for indoor usage and a variable component based on evapotranspiration (ET) rate for landscape irrigation.

Account Type	Base Allocation Number of Residents	Landscape Area (LA)	Base Allocation Indoor	Base Allocation Outdoor	Total Allocation
Residential Detached	4	1300 sq. ft (0.03 acres)	# Residents x 505 gpd	ET x Kc x 1.40 x LA	(Indoor x # days in bill service period) + Outdoor
Residential Attached*	3	435 sq. ft (0.01 acres)	# Residents x 505 gpd	ET x Kc x 1.40 x LA	(Indoor x # days in bill service period) + Outdoor
Apartments*	2	N/A	# Residents x 505 gpd		Indoor x # days in bill service period
Irrigation		Site specific based on irrigated acreage	N/A	ET x Kc x 1.40 x LA	Outdoor based on bill service period
Commercial, Industrial, Institutional			Site specific, based on productivity, employees, water use efficiency practices etc.	Site specific, based on irrigation needs	Site specific, adjusted for # days in bill service period

*For master-metered apartments and condominiums, the base allocation is multiplied by the number of dwelling units.

gpd = gallons per day

CCF = 100 cubic feet. 1 CCF = 1 billing unit = 748 gallons

<u>ET</u> (evapotranspiration) – from IRWD weather stations located in coastal, central or foothill zones <u>Kc</u> (crop co-efficient) – relative amount of water warm-season turf needs at various times of the year <u>1.40 irrigation system efficiency</u> – extra water to make up for inefficiencies in the irrigation system <u>LA</u> = landscape acreage. Assumes that 100% of the landscape is warm-season turf-grass

2. Variances from Ascending Tiered Rate Allocations

Water allocations are based on the number of residents, landscape square footage and actual daily weather and evapotranspiration (ET) data for each of three microclimates within the District rate area. Variances are available for larger than normal landscaped areas, more people living in the home or special medical needs.

Procedure

See IRWD Rules and Regulations, Section 12.6

3. Grounds for Variance

Proof acceptable to the District will be required for each ground(s) of variance.

a. Number of people residing in a residential dwelling unit.

Each additional person increases the base by 1.68 ccf/month (indoor usage factor x 0.8)

b. Landscape

Increased allocations shall be given for residential lot size beyond the standard base allocation lot size. It is the obligation of the customer to provide to the District acceptable documentation of the actual irrigated landscape area served.

c. Medical Needs

- Approval is contingent upon medical documentation.
- Increased allocation will be determined on a case by case basis and based on the type of medical need.

d. Licensed Care Facilities (in a residential dwelling unit)

- A current license from appropriate regulatory agency will be required.
- A licensed 24-hour care facility will be allocated increases based on the additional people per dwelling unit formula at 1.8-6 ccf per month per additional person.
- A licensed day care facility (not 24-hour) will be granted one ccf per additional person, or one third of the allotment (rounded to the next highest ccf) of the licensed 24-hour care facility.
- Additional allocation for medical reasons will be determined on a case by case basis.

e. Fire Control Zones

 Increased Adjustments to allocations will be determined by the District based upon relevant factors such as area, slope, planting material, etc.

f. Commercial/Industrial/Public Authority

Increases Adjustments to the base allocation will be determined on a case by case basis.
 Relevant factors —will include expansion of productive capacity, existing conservation practices that can be shown to have reduced water usage, severe economic hardship, etc.

g. New Account Establishment Variance

Landscape Accounts - will be placed on conservation base rate for the first six months.

Commercial and Industrial Accounts - will be placed on conservation base rate for the first six months.

4. Limitations

a. An approved variance will become effective on the date the request for variance is submitted to the District, but must be submitted within thirty (30) days of receipt of the bill.

b. Approvals are valid for a period specified by the District (one year or less), and must be resubmitted on or before the expiration date to remain in effect.

5. Effect of Increased Allocations

a. Residential:

Approved variances will extend each tier of the residential structure, excluding the low volume tier, by the number of increased ccfs by a percentage.

b. Non-Residential:

Approved variances will extend each tier of the non-residential structure by a given percentage (or other method) determined on a case by case basis.

Pumping Surcharges

1. Potable Water Pumping Surcharges

A surcharge will be added to the commodity rate of those users who reside at higher elevations and cause the District to incur additional pumping costs to supply their water. The surcharge is based upon prevailing energy costs.

Zone Name	Surcharge/ccf	
Zone 4	\$ 0.17	
Coast Zone 4	\$ 0.16	
Zone 6	\$ 0.18	
Zone 6A	\$ 0.25	
Coast Zone 6	\$ 0.29	
Zone 7	\$ 0.42	
Zone 8	\$ 0.28	
Zone 9	\$ 0.32	
Los Alisos Zone 3	\$ 0.18	

2. Recycled Water Pumping Surcharges

A surcharge will be added to the commodity rate of those users who reside at higher elevations and cause the District to incur additional pumping costs to supply their water. The surcharge is based upon prevailing energy costs.

Zone Name	Surcharge/ccf	
Zone D	\$ 0.16	
Zone D (Quail Hill Zone B)	\$ 0.16	
Zone G	\$ 0.29	
Zone H	\$ 0.42	

Temporary Water Service Connection

1. Monthly Service Charge

See Chart C on page 4.

2. Commodity Charge

Wherever feasible, recycled water shall be used for temporary construction uses. The Commodity Charge shall be as follows:

Irvine Ranch Rate Area – Potable	\$ 1.7888/ccf
Recycled - All rate areas	\$ 1.6069/ccf
Former Orange Park Acres Rate Area – Potable	\$ 1.8595/ccf
Former Los Alisos Rate Area- Potable	\$ 2.6471/ccf

[CS1]3. Meter Deposit

A deposit equal to the replacement cost of the construction meter shall be collected at the time of service application. For FY 20143-154, this is estimated to be \$1,025.00. The deposit will be applied to the closing bill and any remaining amount refunded to the customer. Lost meters will result in forfeiture of deposit.

4. Materials for Repairing Damaged Construction Meters

	Cost
Eddy Valve (2")	\$ 200.00
Eddy Vaive (3")	\$ 380.00
Meter, complete	\$ 1,012.00
Swivel Adapter	\$ 158.00
Register	\$ 113.00
Male Fitting	\$ 95.00
Female Attachment	\$ 158.00
Lock & Chain	\$ 30.00
Chain (per five-foot length)	\$ 11.00
Lock	\$ 15.00
Handle (main case)	\$ 323.00
Hydrant Collar	\$ 100.00
Rotor	\$ 94.00
Rotor Cap	\$ 27.00
Collar (with barrel lock)	\$ 106.00
Barrel Lock	\$ 6.00
Stores Clearing	40% of total parts billed
Labor & Overhead	\$ 120.00
Meter Body only	\$ 323.00
Meters	At cost
(1) Santiago rates migrating to IRWD rates	

(1) Santiago rates migrating to IRWD rates

5. Replacement Costs for Residential Customers Who Destroy District Property

	-Cost	_
5/8" meter	\$ 41.00	
3/4" meter	\$ 64.00	
1" meter	\$ - 93.00	
1 1/2" meter	\$ 218.00	
2" meter	\$ 298.00	

New Account Fees for Water Service

This section is applicable to all requests for new or transferred service.

1. Charges

A fee of \$1720.00 shall be collected to establish a new account for water and sewer service, or to transfer an existing account to a new location.

2. Residential Deposit

For residential customers, a deposit of \$50.00 may be required until a one year payment history is established.

3. Non-Residential Deposit

A deposit of \$100.00 is required until a one year payment history is established.

Delinquency and Service Restoration Charges

All bills and charges for water and, sewer and recycled water service shall be due and payable upon presentation and shall become delinquent twenty-five (25) calendar days thereafter.

1. Delinquency Charges

If payment is not made within twenty-five (25) days after presentation, a late charge will be levied upon the unpaid balance as follows:

For residential and non-residential accounts with an unpaid balance of \$10 or more, a one-time charge of 10% of the unpaid balance plus 1.5% interest will be assessed, and each month thereafter the unpaid balance will be subject to an interest charge of 1.5%.

2. Restoration Trip Charges

When service is discontinued because of delinquency in payment of a water, sewer, or recycled water bill, the service shall not be restored until all charges, including a restoration-trip charge, have been paid.

- (a) Restoration-Trip Charge During Normal Working Hours: The restoration-trip charge applicable for work requested to be performed during normal working hours of the District will be \$70.00.
- (b) Restoration Trip Charge After Normal Working Hours: The restoration trip charge applicable for work — requested to be performed after normal working hours of the District will be \$95.00.

3. Non-Sufficient Funds Checks

A \$20.00 service fee will be charged for each check returned from the bank for non-sufficient funds.

Section

Wastewater System Charges

Monthly Wastewater Service Charges

Residential	
(a) Single Family and Multi-family Dwelling Units	
AVERAGE MONTHLY WATER USE	SERVICE CHARGE PER MONTH
Over 1000 cubic feet	 100% rate = \$ 18.4020.50 per unit
(10 ccf)	
501-1000 cubic feet	 90% rate = \$ 16.5518.45 per unit
(5.01-10.0 ccf)	
0-500 cubic feet (0-5.0 ccf)	• 75% rate = \$ 13.8015.40 per unit
(1) Monthly service charge based upon actual water meter read	lings during the twelve month period ending December 31.
(2) To qualify for the reduced rates a customer must have usag	
	SERVICE CHARGE PER MONTH
(b) Multiple Family Dwelling Units	• \$ 13.80 15.40 per unit
	rmal turnover of occupants in an existing multiple dwelling unit. The
price structure contained herein includes considerations of aver	
•	the non-residential metered rate, with appropriate allowance for landscape
irrigation, until the structure is substantially occupied.	
(c) Single or Multiple Family Dwelling Units	
	SERVICE CHARGE PER MONTH
(1) Portola Hills	• \$ 20.50 18.40 per unit
(2) Collection charge for in Newport Coast (assumes 10.0 ccf)	• \$ 6.707.20 per unit
NON-RESIDENTIAL - CLASS II	
Quantity charges are based on the supposition that 90 percent (90%) of no of landscape irrigation or consumptive usage, some non-residential users	may discharge substantially less of their metered water into the
Quantity charges are based on the supposition that 90 percent (90%) of ne	may discharge substantially less of their metered water into the mitted to have the amount of water being discharged into the
Quantity charges are based on the supposition that 90 percent (90%) of no of landscape irrigation or consumptive usage, some non-residential users wastewater system. Those users may, upon request to the District, be per	may discharge substantially less of their metered water into the
Quantity charges are based on the supposition that 90 percent (90%) of no of landscape irrigation or consumptive usage, some non-residential users wastewater system. Those users may, upon request to the District, be per sewer determined by means acceptable to the District.	may discharge substantially less of their metered water into the mitted to have the amount of water being discharged into the
Quantity charges are based on the supposition that 90 percent (90%) of no of landscape irrigation or consumptive usage, some non-residential users wastewater system. Those users may, upon request to the District, be per sewer determined by means acceptable to the District. (a) Shall apply to all commercial, industrial and institutional users	may discharge substantially less of their metered water into the mitted to have the amount of water being discharged into the
Quantity charges are based on the supposition that 90 percent (90%) of no of landscape irrigation or consumptive usage, some non-residential users wastewater system. Those users may, upon request to the District, be per sewer determined by means acceptable to the District. (a) Shall apply to all commercial, industrial and institutional users whose consumption is equal to or less than an average of 10 ccf per	may discharge substantially less of their metered water into the mitted to have the amount of water being discharged into the <u>SERVICE AND QUANTITY CHARGE PER MONTH</u>
 Quantity charges are based on the supposition that 90 percent (90%) of nu of landscape irrigation or consumptive usage, some non-residential users wastewater system. Those users may, upon request to the District, be per sewer determined by means acceptable to the District. (a) Shall apply to all commercial, industrial and institutional users whose consumption is equal to or less than an average of 10 ccf per month. 	may discharge substantially less of their metered water into the mitted to have the amount of water being discharged into the SERVICE AND QUANTITY CHARGE PER MONTH • Service charge – \$ 20 5018.40
 Quantity charges are based on the supposition that 90 percent (90%) of no of landscape irrigation or consumptive usage, some non-residential users wastewater system. Those users may, upon request to the District, be per sewer determined by means acceptable to the District. (a) Shall apply to all commercial, industrial and institutional users whose consumption is equal to or less than an average of 10 ccf per month. (1) To qualify for this rate, a customer usage history based upor year. 	 may discharge substantially less of their metered water into the mitted to have the amount of water being discharged into the <u>SERVICE AND QUANTITY CHARGE PER MONTH</u> Service charge – \$20,5018.40 Quantity charge beyond 10 ccf - \$2.4435/ccf
 Quantity charges are based on the supposition that 90 percent (90%) of no of landscape irrigation or consumptive usage, some non-residential users wastewater system. Those users may, upon request to the District, be persewer determined by means acceptable to the District. (a) Shall apply to all commercial, industrial and institutional users whose consumption is equal to or less than an average of 10 ccf per month. (1) To qualify for this rate, a customer usage history based upor year. (b) Shall apply to all commercial, industrial and institutional users 	 may discharge substantially less of their metered water into the mitted to have the amount of water being discharged into the <u>SERVICE AND QUANTITY CHARGE PER MONTH</u> Service charge – \$20 5018.40 Quantity charge beyond 10 ccf - \$2.4135/ccf on actual water meter readings is not greater than 120 ccf in a full calendar
 Quantity charges are based on the supposition that 90 percent (90%) of no of landscape irrigation or consumptive usage, some non-residential users wastewater system. Those users may, upon request to the District, be per sewer determined by means acceptable to the District. (a) Shall apply to all commercial, industrial and institutional users whose consumption is equal to or less than an average of 10 ccf per month. (1) To qualify for this rate, a customer usage history based upor year. 	 may discharge substantially less of their metered water into the mitted to have the amount of water being discharged into the <u>SERVICE AND QUANTITY CHARGE PER MONTH</u> Service charge – \$20 5018.40 Quantity charge beyond 10 ccf - \$2.4135/ccf on actual water meter readings is not greater than 120 ccf in a full calendar
 Quantity charges are based on the supposition that 90 percent (90%) of no of landscape irrigation or consumptive usage, some non-residential users wastewater system. Those users may, upon request to the District, be persewer determined by means acceptable to the District. (a) Shall apply to all commercial, industrial and institutional users whose consumption is equal to or less than an average of 10 ccf per month. (1) To qualify for this rate, a customer usage history based upor year. (b) Shall apply to all commercial, industrial and institutional users 	 may discharge substantially less of their metered water into the mitted to have the amount of water being discharged into the SERVICE AND QUANTITY CHARGE PER MONTH Service charge – \$20,5018.40 Quantity charge beyond 10 ccf - \$2.4435/ccf on actual water meter readings is not greater than 120 ccf in a full calendar SERVICE /QUANTITY/COMMODITY CHARGE PER MONTH Service charge - \$20,5018.40
 Quantity charges are based on the supposition that 90 percent (90%) of no of landscape irrigation or consumptive usage, some non-residential users wastewater system. Those users may, upon request to the District, be persewer determined by means acceptable to the District. (a) Shall apply to all commercial, industrial and institutional users whose consumption is equal to or less than an average of 10 ccf per month. (1) To qualify for this rate, a customer usage history based upor year. (b) Shall apply to all commercial, industrial and institutional users 	may discharge substantially less of their metered water into the mitted to have the amount of water being discharged into the <u>SERVICE AND QUANTITY CHARGE PER MONTH</u> • Service charge – \$20 5018.40 • Quantity charge beyond 10 ccf - \$2 4435/ccf on actual water meter readings is not greater than 120 ccf in a full calendar <u>SERVICE /QUANTITY/COMMODITY CHARGE PER MONTH</u> • Service charge - \$20.5018.40 • Quantity charge beyond 10 ccf - \$2.4135/ccf =
 Quantity charges are based on the supposition that 90 percent (90%) of no of landscape irrigation or consumptive usage, some non-residential users wastewater system. Those users may, upon request to the District, be per sewer determined by means acceptable to the District. (a) Shall apply to all commercial, industrial and institutional users whose consumption is equal to or less than an average of 10 ccf per month. (1) To qualify for this rate, a customer usage history based upor year. (b) Shall apply to all commercial, industrial and institutional users whose consumption is in excess of 10 ccf per month. 	may discharge substantially less of their metered water into the mitted to have the amount of water being discharged into the <u>SERVICE AND QUANTITY CHARGE PER MONTH</u> Service charge - \$20 5018.40 Quantity charge beyond 10 ccf - \$2 4435/ccf Quantity charge beyond 10 ccf - \$2 4435/ccf SERVICE /QUANTITY/COMMODITY CHARGE PER MONTH Service charge - \$20,5018.40 Quantity charge beyond 10 ccf - \$2.4135/ccf Industrial Waste Charge - \$0.403115/ccf
 Quantity charges are based on the supposition that 90 percent (90%) of no of landscape irrigation or consumptive usage, some non-residential users wastewater system. Those users may, upon request to the District, be persewer determined by means acceptable to the District. (a) Shall apply to all commercial, industrial and institutional users whose consumption is equal to or less than an average of 10 ccf per month. (1) To qualify for this rate, a customer usage history based upor year. (b) Shall apply to all commercial, industrial and institutional users 	may discharge substantially less of their metered water into the mitted to have the amount of water being discharged into the <u>SERVICE AND QUANTITY CHARGE PER MONTH</u> • Service charge – \$20,5018.40 • Quantity charge beyond 10 ccf - \$2,4135/ccf on actual water meter readings is not greater than 120 ccf in a full calendar <u>SERVICE /QUANTITY/COMMODITY CHARGE PER MONTH</u> • Service charge - \$20,5018.40 • Quantity charge beyond 10 ccf - \$2,4135/ccf • Industrial Waste Charge - \$0,403115/ccf <u>SERVICE AND QUANTITY CHARGE PER MONTH</u>
 Quantity charges are based on the supposition that 90 percent (90%) of no of landscape irrigation or consumptive usage, some non-residential users wastewater system. Those users may, upon request to the District, be per sewer determined by means acceptable to the District. (a) Shall apply to all commercial, industrial and institutional users whose consumption is equal to or less than an average of 10 ccf per month. (1) To qualify for this rate, a customer usage history based upor year. (b) Shall apply to all commercial, industrial and institutional users whose consumption is in excess of 10 ccf per month. 	may discharge substantially less of their metered water into the mitted to have the amount of water being discharged into the <u>SERVICE AND QUANTITY CHARGE PER MONTH</u> • Service charge – \$20 5018.40 • Quantity charge beyond 10 ccf - \$2.4135/ccf on actual water meter readings is not greater than 120 ccf in a full calendar <u>SERVICE /QUANTITY/COMMODITY CHARGE PER MONTH</u> • Service charge - \$20,5018.40 • Quantity charge beyond 10 ccf - \$2.4135/ccf • Industrial Waste Charge - \$0.403115/ccf <u>SERVICE AND QUANTITY CHARGE PER MONTH</u> • Service charge - \$0.403115/ccf <u>SERVICE AND QUANTITY CHARGE PER MONTH</u> • Service charge - \$20,5018.40
 Quantity charges are based on the supposition that 90 percent (90%) of no of landscape irrigation or consumptive usage, some non-residential users wastewater system. Those users may, upon request to the District, be per sewer determined by means acceptable to the District. (a) Shall apply to all commercial, industrial and institutional users whose consumption is equal to or less than an average of 10 ccf per month. (1) To qualify for this rate, a customer usage history based upor year. (b) Shall apply to all commercial, industrial and institutional users whose consumption is in excess of 10 ccf per month. 	may discharge substantially less of their metered water into the mitted to have the amount of water being discharged into the <u>SERVICE AND QUANTITY CHARGE PER MONTH</u> • Service charge – \$20,5018.40 • Quantity charge beyond 10 ccf - \$2,4135/ccf on actual water meter readings is not greater than 120 ccf in a full calendar <u>SERVICE /QUANTITY/COMMODITY CHARGE PER MONTH</u> • Service charge - \$20,5018.40 • Quantity charge beyond 10 ccf - \$2,4135/ccf • Industrial Waste Charge - \$0,403115/ccf <u>SERVICE AND QUANTITY CHARGE PER MONTH</u>
 Quantity charges are based on the supposition that 90 percent (90%) of no of landscape irrigation or consumptive usage, some non-residential users wastewater system. Those users may, upon request to the District, be per sewer determined by means acceptable to the District. (a) Shall apply to all commercial, industrial and institutional users whose consumption is equal to or less than an average of 10 ccf per month. (1) To qualify for this rate, a customer usage history based upor year. (b) Shall apply to all commercial, industrial and institutional users whose consumption is in excess of 10 ccf per month. 	may discharge substantially less of their metered water into the mitted to have the amount of water being discharged into the <u>SERVICE AND QUANTITY CHARGE PER MONTH</u> • Service charge – \$20 5018.40 • Quantity charge beyond 10 ccf - \$2.4135/ccf on actual water meter readings is not greater than 120 ccf in a full calendar <u>SERVICE /QUANTITY/COMMODITY CHARGE PER MONTH</u> • Service charge - \$20,5018.40 • Quantity charge beyond 10 ccf - \$2.4135/ccf • Industrial Waste Charge - \$0.403115/ccf <u>SERVICE AND QUANTITY CHARGE PER MONTH</u> • Service charge - \$0.403115/ccf <u>SERVICE AND QUANTITY CHARGE PER MONTH</u> • Service charge - \$20,5018.40
 Quantity charges are based on the supposition that 90 percent (90%) of no of landscape irrigation or consumptive usage, some non-residential users wastewater system. Those users may, upon request to the District, be per sewer determined by means acceptable to the District. (a) Shall apply to all commercial, industrial and institutional users whose consumption is equal to or less than an average of 10 ccf per month. (1) To qualify for this rate, a customer usage history based upor year. (b) Shall apply to all commercial, industrial and institutional users whose consumption is in excess of 10 ccf per month. 	may discharge substantially less of their metered water into the mitted to have the amount of water being discharged into the <u>SERVICE AND QUANTITY CHARGE PER MONTH</u> • Service charge – \$20 5018.40 • Quantity charge beyond 10 ccf - \$2.4135/ccf on actual water meter readings is not greater than 120 ccf in a full calendar <u>SERVICE /QUANTITY/COMMODITY CHARGE PER MONTH</u> • Service charge - \$20,5018.40 • Quantity charge beyond 10 ccf - \$2.4135/ccf • Industrial Waste Charge - \$0.403115/ccf <u>SERVICE AND QUANTITY CHARGE PER MONTH</u> • Service charge - \$0.403115/ccf <u>SERVICE AND QUANTITY CHARGE PER MONTH</u> • Service charge - \$20,5018.40

Non-Residential Class | Wastewater

This section shall be applicable to non-residential and Class I customers who discharge extra-strength wastewater into the wastewater system, or discharge or have the potential to discharge constituents subject to federal or state standards and local discharge limitations.

1. Discharge Limits

The limits in this table are local limits. Customers subject to federal categorical pretreatment standards may be required to meet more stringent limits.

Constituent	Concentration Limit in mg/L	
Arsenic	2.00	
Cadmium	1.00	
Chromium	2.00	
Copper	3.00	
Lead	2.00	
Mercury	0.03	
Nickel	10.00	
Silver	5.00	
Zinc	10.00	
Cyanide (Total)	5.00	
Cyanide (Amenable)	1.00	
Polychlorinated Biphenyls	0.01	
Pesticides	0.01	
Total Toxic Organics	0.58	
Sulfide (Total)	5.00	
Sulfide (Dissolved)	0.50	
Oil and grease of mineral	100.00	
or petroleum origin		

2. Appeals to the Board of Directors

Appeal fee - \$500

3. Charges and Fees

Basic Service and Quality Charge

The Class I charge for use shall be computed by the following formula:

Charge for use = VRv + BRb + SRs

Where V = Total volume of flow in hundred cubic feet.

- B = Total discharge of biochemical oxygen demand (BOD) in pounds.
- S = Total discharge of suspended solids (SS) in pounds
- Rv = \$1.220-359 per hundred cubic feet
- Rb = \$0.340-379 per pound of BOD
- Rs = \$0.296-330 per pound of SS

4. Fees for Noncompliance with Permit Conditions

a. Minor Violation

Condition where the limitation is less than the violation and the violation is less than the technical review criterion.

Fee per violation - \$350

b. Significant Noncompliance or Significant Violation

Condition where the violation is greater than the technical review criterion or qualifies under the definition of significant noncompliance.

Fee per violation - \$550

c. Batch Dump or Slug Load

Fee per violation - \$550

d. Probation Orders

Enforcement Compliance Schedule Agreements and subsequent two year probation, and Regulatory Compliance Schedule Agreements.

Fee per violation - \$550

e. Fats, Oils, and Grease (FOG) Control Programs Fees

FOG Binder:

The FOG Program Binder must be available during an inspection. Failure to locate the binder during an inspection, whether misplaced or lost, will trigger the issuance of a new FOG Binder. The \$50.00 replacement cost will be billed to the Food Service Establishment (FSE) at the time of replacement.

Permitting Fees:

A FOG Wastewater Discharge Permit of two-year duration is \$200.00.

Service Call and Follow Up Inspection Fees:

The General Non-Compliance Fee for District follow-up activities due to permit, ordinance, or regulatory non-compliance is \$100.00 per event.

Significant Non-Compliance Fees:

A condition where the violation continues after 45 days of notification to the FSE, the fee is \$550.00 per violation and \$550.00 every 45 days thereafter.

Section

Developer Services

Water Connection Fees

Residential

	IMPROVEMENT DISTRICT	0-5.8 <u>DUs/acre</u>	5.9-10.8 <u>DUs/acre</u>	10.9-25.8 <u>DUs/acre</u>	25.9-40.0 <u>DUs/acre</u>
Connection Fees Per Dwelling Unit	101*	\$3,505	\$3,092	\$2,618	\$2,212
	112	\$1,000	\$1,000	\$1,000	\$1,000
	113	\$2,435	\$2,435	\$2,435	\$2,435
development shall be gross	125	\$2,500	\$2,500	\$2,500	\$2,500
acres excluding private parks.	153	\$1,836	\$1,836	\$1,836	\$1,836
2	153 PA 30	\$3,431	\$3,431	\$3,431	\$3,431
	185	\$2,468	\$2,468	\$2,468	\$2,468
	188	\$1,400	\$1,400	\$1,400	\$1,400
	All others*				

Commercial, Industrial and Public Authority - Office Building

		-		
	IMPROVEMENT <u>DISTRICT</u>	<u>Commercial</u>	Industrial	Public Authority
Connection Fees Per Gross Acre	101*	\$19, 44 6	\$29,618	\$19,446
	112	\$6,500	\$6,500	\$6,500
	113	\$17,785	\$0	\$8,892
	125	\$12,400	\$17,603	\$12,400
	153	\$9,648	\$13,696	\$9,648
	PA 30	\$17,025	\$24,167	\$17,025
	185	\$11,533	\$11,533	\$11,533
	188	\$5,526	\$5,526	\$5,526
	All others*			

Parks, Churches and Commercial Recreational Facilities

	IMPROVEMENT	Indoor	Outdoor ⁽¹⁾
	DISTRICT	Water Use	Water Use
Connection Fees Per Fixture Unit	101*	\$60.90	\$214.31
(1) As calculated per UPC as revised.	125	\$41.22	\$144.45
	153	\$32.11	\$112. 54
	PA 30	\$56.62	\$198.46
	185	\$66.34	\$233.01
	188	\$27.61	\$97.13
	All others*		

*Connection fees will be set by the Board of Directors upon request for initial service for each such improvement

Schools (Public and Private)

	IMPROVEMENT <u>DISTRICT</u>	Primary & Intermediate	Secondary	Primary Intermediate & <u>Secondary</u>
Connection Fees Per	101*	\$4,799.18	\$6,436.40	\$206.17
100 Students Average Daily Attendance	125	\$3,241.25	\$4,352.01	\$145.07
	153	\$2,525.16	\$3,390.52	\$113.02
⁽²⁾ Minimum required	PA 30	\$4,453.08	\$5,979.12	\$199.30
	185	\$5,005.35	\$7,015.21	\$224.91
	188	\$2,524.95	\$3,378.72	\$107.82

Effective 0774/01/20134

All others*

*Connection fees will be set by the Board of Directors upon request for initial service for each such improvement district.

High Volume User – Commercial and Industrial

This section shall apply to all non-residential applicants in addition to standard connection fees in all improvement districts.

Connection Fee Formula	Additional High Volume Water User Connection Fee =	
	[<u>Est. GPD use – (no. acres x use factor*)] x \$1,095,229/cfs</u> 646,320 gal/day/cfs	
*Non-Residential Water Use Factor	Land Use Category	Water Use Factors (Gal/Acre/Day)
	Commercial Industrial	2,000.00 4,000.00 Special Contract
Definitions	UCI <u>Commercial</u> : Commercial development including retail and offices <u>Industrial</u> : Industrial development including manufacturing, research and development, and distributorships	Special Contract

Service Installations by District

 The District may install individual domestic or fire services upon request. The cost for each service will be based on an estimate prepared by District personnel. The requestor will provide a written request accompanied by a drawing to show the location of the proposed service. The Delistrict will provide their an estimate to the requestor and when the check is received from the requestor the work order will be forwarded to the District crews for installation and coordination.

Meter installation charges are as follows: (customer provides the service and the meter box)

Meter size	Cost
5/8" x ³ ⁄4"	\$55130.00*
5/8" x 3/4"	\$80.00 for individual meters and bypass meters on DDCA
3/4"	\$105200.00
1"	\$175250.00
1-1/2"	\$ 2904 50. 00
2" Disc	\$710750.00
2" Turbo	\$7101,300.00
3" Turbo	\$1, 025 500. 00
4" Turbo	\$ 1,890 2,800. 00

*(Developer installed-Residential only)

Costs for larger meters will have to be determined at the time of request from Purchasing Dept. Cost of meter includes the strainer if not already built-in to the meter.

- 2. If a meter is downsized on a 2" or smaller service lateral there will be no additional charge or refund. If the meter is downsized from a 3" or larger meter, the charge will be based on the service installation charge less the salvage value of the materials recovered from the larger service. Customer will be responsible for any plumbing modifications downstream of the water meter.
- 3. If a meter is to be upsized from 5/8" X ³/₄" to 1", the angle stop will need to be replaced. The cost for District staff to do this work is \$2,000.00 and will be collected along with the standard 1" meter cost. Customer will be responsible for any plumbing modifications downstream of the water meter.

Plan Check and Inspection Fees

Plan check and inspection fees for water systems shall be calculated as 8% of the bondable cost for the off-site, public, potable or recycled water system or a fixed fee as described below:

1.	Installation of a 1" or 2 " service	\$400.00
2.	Removal of a 1" or 2" service	\$400.00
	Installation of a 4" or larger service	\$700.00
4.	Installation or replacement of Fire DDCA	\$500.00

A non-refundable deposit of 5% of the estimated cost of the public potable or recycled water system is required with the submittal of the first plan check to cover the costs of plan checking. The total fee is due and payable prior to final plan approval.

Non-Digital Submittal Surcharge

A surcharge fee, calculated as 2% of the bondable cost for the potable or recycled water system will be charged for any plans not submitted with a digital format. The fee is due and payable prior to final approval of the plans.

Interim Water Service Charge - New Developments

A one-time charge of \$35.10 per connection to each pad in a new tract and/or development will be made to builders and developers for unmetered water service available for that period of time after in-tract lines have been connected to the District's water system until the new customer begins metered water service.

Custom lots will be charged \$164.50 per lot due to the extended construction period. Unmetered water service is not permitted for custom lots. Developers for custom lots will be required to apply for a domestic water construction meter prior to starting construction.

Sewer Connection Fees

Residential

	IMPROVEMENT DISTRICT	0-5.8 <u>DUs/acre</u>	5.9-10.8 Dus/acre	10.9-25.8 Dus/acre	25.9-40.0 <u>Dus/acre</u>
Connection Fees Per Dwelling Unit	1 (201)*	\$6,223	\$5,538	\$4,558	\$3,596
	212	\$4,725	\$4,725	\$4,725	\$4,725
	213	\$4,260	\$4,260	\$4,260	\$4,260
Total acreage for any given	240	\$3,433	\$3,433	\$3,433	\$3,433
development shall be gross	225	\$2,700	\$2,700	\$2,700	\$2,700
acres excluding private parks.	253	\$2,134	\$2,134	\$2,134	\$2,134
Parks.	253 PA 30	\$3,581	\$3,581	\$3,581	\$3,581
	256	\$24,500	\$24,500	\$24,500	\$24,500
	285	\$4,410	\$4,410	\$4,410	\$4,410
	288	\$2,400	\$2,400	\$2,400	\$2,400
	OPA1 (Ridgeline)	\$4,200	\$4,200	\$4,200	\$4,200
	All others*				

Commercial, Industrial and Public Authority - Office Building

	-	•		
	IMPROVEMENT <u>DISTRICT</u>	Commercial	Industrial	Public Authority
Connection Fees Per Gross Acre	1 (201)*	\$34,874	\$60,845	\$34,87 4
	212	\$28,240	\$28,240	\$28,240
	213	\$25,380	\$0	\$12,597
	240	\$15,678	\$0	\$15,678
	225	\$13,200	\$21,904	\$13,200
	253	\$9,794	\$16,252	\$9,794
	253 PA 30	\$15,966	\$26,493	\$15,966
	285	\$8,831	\$8,831	\$8,831
	288	\$9,474	\$9,474	\$9,474
	All others*			

Parks, Churches and Commercial Recreational Facilities

	IMPROVEMENT	
	DISTRICT	Fee
Connection Fees Per Fixture Unit	1 (201)*	\$385.84
	240	\$233.24
	225	\$206.89
	253	\$153.50
	253 PA 30	\$250.23
	288	\$62.86
	All others*	

*Connection fees will be set by the Board of Directors upon request for initial service for each such improvement district.

Schools (Public and Private)

	IMPROVEMENT DISTRICT	Primary & Intermediate	Secondary
Connection Fees Per	1 (201)*	\$18,283	\$24,381
100 Students Average Daily Attendance	240	\$11,024	\$14,701
	225	\$9,720	\$12,960
	253	\$7,212	\$9,616
	253 PA 30	\$11,757	\$15,676
	288	\$3,026	\$4,033
	All Others*		

*Connection fees will be set by the Board of Directors upon request for initial service for each such improvement district.

Former OCSD Irvine Business Complex – Non-Residential

	Commercial/Industrial		
	(1)	(2)	(3)
	Low Demand	Average Demand	High Demand
Connection Fees Per 1,000 Square Feet	\$240	\$1,483	\$3,515

(1) Low Demand connections are the following categories of users: Nurseries, Warehouses, Parking Structures, RV Storage, Churches, Truck Terminals, RV Parks, Lumber/Construction Yards, and other discharge whose flow is similar in volume to these listed categories.

(2) Average Demand connections other than listed in Low or High Demand categories.

(3) High Demand connections are the following categories of users: Restaurants, Supermarkets, Car Washes, Coin Laundries, Amusement Parks, Shopping Centers with Restaurants, Food Processing Facilities, Textile Manufacturers, and other discharges whose flow is similar in volume to these listed categories.

High Volume User - Commercial and Industrial

This section shall apply to all non-residential applicants for 2" and larger meters in addition to standard connection fees in all improvement districts.

Connection Fee Formula	Additional High Volume Sewer User Connection Fee =	
* Sewer GPD = 90% of water GPD	[Est. GPD use * - (no. acres x use factor**)] x \$15.92/Gal. of Sewer Flow	
**Non-Residential Sewage Flow Generators (Use Factors)	Land Use Category	Average Flows
	Commercial	1,300.00
	Industrial	2,600.00
	UCI	Special Contract
Definitions	<u>Commercial</u> : Commercial development including retail and offices <u>Industrial</u> : Industrial development including manufacturing, research and development and distributorships	

Sewer Installation Charges

- 1. A \$100 inspection fee will be charged for sewer laterals installed by the applicant, at no cost to the District, in accordance with District approved plans. The fee is to be paid prior to the approval of the plan for the sewer lateral.
- 2. The plan check and inspection fee for public sewer systems will be calculated as 10% of the bondable cost for the public sewer system or a fixed fee as described above. A non-refundable deposit of 5% of the estimated cost of the sewer system is required with the submittal of the first plan check. The total fee will be due and payable prior to final approval of the plans.

Non-Digital Submittal Surcharge

A surcharge fee, calculated as 2% of the bondable cost for the public sewer system will be charged for any plans not submitted with a digital format. The fee is due and payable prior to final approval of the plans.

District Closed Circuit Television Inspection Charges

Initial TV Inspection Fee

A fee of \$.60 per linearl foot as measured from the center line of manholes will be charged for all 6-inch and larger sewer lines to be inspected by a closed circuit television camera. The District will furnish the special camera equipment and manpower to fulfill this inspection requirement. This fee is to be paid along with the other connection, meter, and inspection fees prior to the District signing developer's tract utility plans.

Reinspection

1

Fees for Reinspection by District TV Crew aAfter cCorrective wWork is cCompleted. Those portions of the pipeline system that ha

- 1. -1.-District fees for retelevising corrective work will be a flat set-up fee of two hundred fifty dollars (\$250.00) plus \$.60 per foot of sewer line reinspected measured centerline to centerline of manholes.
- 2. 2. Payment for retelevising estimated inspection fees must be received by the District Engineering Inspection Division prior to scheduling the reinspection. Retelevising will not be done until the fees are paid.

Cancellation of District's TV Inspection

If it is determined by either the Contractor or Developer that the job site will not be ready or accessible for the television inspection on the scheduled date, as notified, the Contractor shall notify the District Inspection Division of the necessary cancellation at least 24 hours in advance of the scheduled inspection to avoid being charged a cancellation fee.

1. If the [

television inspection.

 2. A rescheduled inspection is to be made through the District's project inspection division.

Optional Developer TV Inspection

If the Contractor or Owner desires to have a portion of, or the entire job, TV inspected for his convenience, he will be charged a fee of one hundred fifty dollars (\$150.00) plus \$.60 per foot of sewer line inspected measured centerline to centerline of manholes.

DATE				EFFECTIVE
	RESOLUTION	REVISIO	N	DATE
05-23-77	1977-49	Rescind 1973-48 & 1977		
08-29-77	1977-71	Change in Connection C	Charges	09-01-77
02-27-78	1978-31	Rescind 1977-71	Discontinue Water &	
			Sewer Service	03-01-78
07-10-78	1978-135	Rescind 1978-31	Increase	07-10-78
08-28-78	1978-154	Rescind 1978-135	Increase Connection Fees	08-28-78
01-08-79	1979-02	Rescind 1978-154	Increase Water Commodity	
			Charges	01-08-79
06-25-79	1979-25	Rescind 1979-02	Increase Water & Sewer	
			Charges	07-01-79
07-30-79	1979-41	Rescind 1979-25	Increase Connection Fees	07-30-79
06-23-80	1980-28	Rescind 1979-41	Increase	07-01-80
08-25-80	1980-49	Rescind 1980-28	Increase Connection Fees	08-25-80
12-22-80	1980-77	Rescind 1980-49	Increase Wastewater	
			System Charges	01-01-81
06-15-81	1981-103	Rescind 1980-77	Increase	07-13-81
07-13-81	1981-132	Rescind 1981-103	Increase Connection Fees	07-13-81
06-28-82	1982-48	Rescind 1981-132	Increase Connection Fees	
			& Water & Sewer Rates	07-01-82
09-27-82	1982-61	Rescind 1982-48	Delinquency Charges	10-01-82
11-22-82	1982-67	Rescind 1981-61	High-rise Connection Fees	12-01-82
06-27-83	1983-116	Rescind 1982-67	Increase	07-01-83
11-21-83	1983-137	Rescind 1983-116	Increase Dom. Water Rates	
			& Imply. Mod. Sewer Rates	01-01-84
12-12-83	1983-132	Rescind 1983-131	High-rise Connection	
			Fees (Sewer)	01-01-84
04-23-84	1984-13	Rescind 1983-132	Untreated & Recycled	
			Water For Ag Use Commodity	
			Charges Increase	06-01-84
06-25-84	1984-22	Rescind 1984-13	Decrease Water & Sewer	
			Charges, Increase	
			Connection Fees	07-01-84
09-10-84	1984-43	Rescind 1984-22	Change Delinquency Charge	10-01-84
01-28-85	1985-2	Rescind 1984-43	Lower Sewer Rates	02-01-85
02-25-85	1985-7	Rescind 1985-2	High Volume Connection Fee	02-25-85
03-25-85	1985-31	Rescind 1985-7	Reduce Connection Fees	03-25-85
			I.D. 103 & 3(203)	
06-24-85	1985-37	Rescind 1985-31	Decrease Water & Sewer Chgs.	07-01-85
			Change Recycled Landscape	
			Charge	
12-16-85	1985-115	Rescind 1985-37	Decrease Sewer Charges	01-01-86
06-23-86	1986-28	Rescind 1985-115	Decrease Sewer Charges	07-01-86
03-23-87	1987-11	Rescind 1986-28	High Volume Connection Fees	04-01-87
		-	•	

Exhibit B: History of Revisions to Schedule of Rates and Charges

Continued

Effective 0771/01/20134

	RESOLUTION	REVISION		EFFECTIVE DATE
06-22-87 08-10-87	1987-27 1987-44	Rescind 1987-11 Rescind 1987-27	Increase R-W; Nonpotable Ag Reduce Connection Fees I.D.'s	07-01-87
			103,3(203), 102(120)121 & 106(160)161	07-10-87
09-28-87	1987-49	Rescind 1987-44	Industrial Waste Program	10-01-87
09-20-07 01-25-88	1987-49	Rescind 1987-49	Add Portola Hills Sewer Serf.	02-01-88
01-25-00	1900-10	Resulta 1907-49	Add Water Pumping Surcharge	02-01-00
06-27-88	1988-61	Rescind 1988-18	Reduce Monthly Sewer Charge	07-01-88
08-22-88	1988-66	Rescind 1988-61	Adjust Connection Fees	08-23-88
06-26-89	1989-38	Rescind 1988-66	Reduce Monthly Sewer Charge Reduce Recycled Landscape Increase Untreated and Recycled Ag Rates	07-01-89
08-28-89	1989-58	Rescind 1989-38	Adjust Connection Fees	08-28-89
06-26-90	1990-20	Rescind 1989-58	Reduce Monthly Sewer Charge Reduce Untreated and Recycled Ag Rates	07-01-90
07-23-90	1990-24	Rescind 1990-20	Adjust Connection Fees	07-23-90
01-28-91	1991-05	Rescind 1990-24	Eliminate High Rise and Adjust Connection Fees Add Excessive Use Surcharge	02-01-91
04-22-91	1991-09	Rescind 1991-05	Ascending Block Rate Structure	
05-28-91	1991-13	Rescind 1991-9	and Request for Variance Commodity Rates for Landscape	06-01-91
06-10-91	1991-19	Rescind 1991-13	Customers Commodity Rates for Ag., Untreated Landscape, Portola Hills Sewer Rates and Coastal Recycled Rates	06-01-91 07-01-91
07-12-91	1991-37	Rescind 1991-19	Adjust Connection Fees	07-12-91
10-28-81	1991-46	Rescind 1991-37	Increase Ag Water Rate	10-28-91
04-30-92	1992-12	Rescind 1991-46	Modify Ascending Block Rate Structure	04-30-92
06-22-92	1992-22	Rescind 1991-13	Modify Ascending Block	
			Rate Structure	07-02-92
09-28-92	1992-40	Rescind 1992-22	Adjust Connection Fees	09-28-92
01-25-93	1993-3	Rescind 1992-40	Landscape Irrigation Rates	02-01-93
03-04-93	1993-8	Rescind 1993-3	Modify Ascending Block Rate Structure	04-01-93
06-28-93	1993-22	Rescind 1993-8	Increase Water Rate and Reduce Monthly Sewer Charge	07-01-93
07-28-93	1993-26	Rescind 1993-22	Decrease Water Rates	08-01-93
07-28-93	1993-29	Rescind 1993-22 Rescind 1993-26	Adjust Connection Fees	09-14-93
09-13-93	1993-29	17636110 1333-20		00-14-00

Continued

DATE				EFFECTIVE
ADOPTED	RESOLUTION		REVISION	DATE
06-13-94	1994-10	Rescind 1993-29	Increase Water Rate	07-01-94
08-08-94	1994-18	Rescind 1993-10	Adjust Connection Fees	08-08-94
08-14-95	1995-20	Rescind 1994-18	Adjust Connection Fees	08-14-95
08-28-95	1995-24	Rescind 1995-20	Adjust Pumping Surcharges	10-01-95
09-25-95	1995-27	Rescind 1995-20	Adjust Connection Fees and	09-25-95
09-25-95	1995-27	Rescind 1995-24	Adjust Pumping Surcharges	11-01-95
10-23-95	1995-31	Rescind 1995-27	Adjust Pumping Surcharges	11-01-95
11-27-95	1995-35	Rescind 1995-31	Add Monthly Sewer Service Charge -	10.01.05
01.08.06	1000 0	Dessind 1005 25	Newport Coast	12-01-95 01-08-96
01-08-96	1996-3	Rescind 1995-35 Rescind 1996-3	Adjust Connection Fees to I.D. 240	01-06-96
06-10-96	1996-19	Rescind 1990-5	Adjust Pumping Surcharges Increase Nonpotable Water Charges and	
			Modify Ascending Block Rate Allocations	07-01-96
08-12-96	1996-27	Rescind 1996-19	Adjust Connection Fees	08-12-96
08-27-96	1996-28	Rescind 1996-27	Adjust Connection Fees to I.D.'s 140 & 240	08-27-96
09-23-96	1996-32	Rescind 1996-28	Adjust Water and Sewer Fixed Charges	09-23-96
10-14-96	1996-33	Rescind 1996-32	Adjust Sewer Service Charges for Non-	10-14-96
10 14 00	1000 00		Residential & Portola Hills	10 11 00
06-30-97	1997-17	Rescind 1996-33	Modify Rates and Charges and Connection	06-30-97
00 00 07	1007 17		Fees	
10-01-97	1997-29	Rescind 1997-17	Modify Ascending Block Rate Structure	10-01-97
			Terminology	
06-08-98	1998-21	Rescind 1997-29	Miscellaneous Adjustments to Schedule of	07-01-98
			Rates and Charges	
08-24-98	1998-33	Rescind 1998-21	Adjust Connection Fees	08-24-98
06-28-99	1999-25	Rescind 1998-33	Adjustments to Schedule of Rates and	07-01-99
			Charges	
06-26-00	2000-18	Rescind 1999-25	Adjustments to Schedule of Rates and	07-01-00
			Charges	
07-24-00	2000-24	Rescind 2000-18	Adjustments to Schedule of Rates and	07-25-00
			Charges	
06-25-01	2001-24	Rescind 2000-24	Adjustments to Schedule of Rates and	07-01-01
			Charges	
06-24-02	2002-22	Rescind 2001-24	Adjustments to Schedule of Rates and	07-01-02
		_	Charges	
12-09-02	2002-47	Rescind 2002-22	Adjustments to Schedule of Rates and	12-09-02
		-	Charges	00.40.00
03-10-03	2003-7	Rescind 2002-47	Adjustments to Schedule of Rates and	03-10-03
		B / 10000 -	Charges	07.04.00
06-23-03	2003-20	Rescind 2003-7	Adjustments to Schedule of Rates and	07-01-03
00.00.00	0000.05	Designed 0000 00	Charges	00.09.02
09-08-03	2003-35	Rescind 2003-20	Adjustments to Schedule of Rates and	09-08-03
00.00.04	2004.05	Descind 0000-05	Charges	07.01.04
06-28-04	2004-25	Rescind 2003-35	Adjustments to Schedule of Rates and	07-01-04
07 40 04	2004.22	Beasing 0004 05	Charges	07 12 04
07-12-04	2004-32	Rescind 2004-25	Adjustments to Schedule of Rates and	07-12-04
10 11 04	2004 E4	Pennind 2004-22	Charges Adjustments to Schedule of Potes and	10 11 04
10-11-04	2004-51	Rescind 2004-32	Adjustments to Schedule of Rates and	10-11-04
06 27 05	2005-20	Rescind 2004-51	Charges Adjustments to Schedule of Rates and	07-01-05
06-27-05	2000-20	17620110 2004-01	Charges	07-01-00
			Unaryes	

	RESOLUTION		REVISION	EFFECTIVE DATE
ADOI 1LD	RECOLOTION			
09-26-05	2005-31	Rescind 2005-20	Adjustments to Schedule of Rates and Charges	10-10-05
10-10-05	2005-35	Rescind 2005-31	Adjustments to Schedule of Rates and Charges	10-10-05
06-26-06	2006-20	Rescind 2005-35	Adjustments to Schedule of Rates and Charges	06-27-06
07-24-06	2006-27	Rescind 2006-20	Changes to Water & Sewer Connection Fees	07-24-06
06-25-07	2007-16	Partially Modifies 2006-27	Adjustments to Schedule of Rates and Charges	06-26-07
07-16-07	2007-21	Partially Modifies 2006-27	Changes to Water & Sewer Connection Fees	07-17-07
06-23-08	2008-36	Rescind 2007-21	Adjustments to Schedule of Rates and Charges	07-01-08
07-28-08	2008-45	Partially Modifies 2008-36	Changes to Water & Sewer Connection Fees	07-29-08
06-22-09	2009-20	2000 00	Adjustments to Schedule of Rates and Charges	06-23-09
07/27/09	2009-24	Partially Modifies 2009-20	Changes to Water & Sewer Connection Fees	07/28/09
06/28/10	2010-19		Adjustments to Schedule of Rates and Charges	07/01/10
07/26/10	2010-22	Partially Modifies 2010-19	Changes to Water & Sewer Connection Fees	07/27/10
02/28/11	2011-3	Partially Modifies 2010-22	Changes to Sewer Connection Fees	03/01/11
06/27/11	2011-25	Rescind 2010-19	Adjustments to Schedule of Rates and Charges	07/01/11
07/25/11	2011-33	Rescind 2011-25	Changes to Water & Sewer Connection Fees	07/26/11
06/25/12	2012-26	Rescind 2011-25	Adjustments to Schedule of Rates and Charges	07/01/12
10/08/12	2012-41	Partially Modifies 2012-26	Changes to Water & Sewer Connection Fees	10/09/12
12/10/12	2012-57		Adjust Connection Fees to IDs 112 & 212	12/11/12
06/24/13	2013-21	Rescind 2012-26	Adjustments to Schedule of Rates and Charges	07/01/13
12/16/13	2013-60	Partially Modifies 2013-21	Changes to Water & Sewer Connection Fees	01/01/14



EXHIBIT "C"

May 20,2014

TO: Irvine Ranch Water District Re: Proposed July 1,2014 Water & Sewer Rate Changes

6	GEORGE KEZIOS 6 RUTHEREORD IRUINE, 54. 92602	RECEIVED MAY 27 2014
	Acet. # 1011 053 5035	FINANCE IRVINE RANCH WATER DISTRICT
	Meter #77407386	

IRWD Board of Directors: This is to inform you that I am filing a written protest for the proposed rate increases on 7/1/2014. My wife and I can certainly live with any of your annual, reasonable rate increases as we have in the past. However, these across-the-board unreasonable rate increases which you are now proposing are nothing short of OUTRAGEOUS! Especially to these of us who are on a fixed income. Sincerely,

Genere Thezis

RECEIVED

MAY 15 2014

FINANCE IRVINE RANCH WATER DISTRICT

Government Created Water Shortage

To: Irvine Ranch Water District

5149 San Canyon Ave Irvine, CA.92618-3102

I do believe that our water shortage cannot be very real, because of all the building going on in the south County area. If we really have such a water shortage, then why are the Development companies not halting construction until there is lots of water available for the existing residents? Let's fill our water reservoirs to last for a long time to come. As it stands for right now I believe that the shortage is only created so our water departments can create the tiers system so they can increase the prices whenever they feel it's advantageous to them, I Would almost call that as daylight robbery. It is unbelievable that we the people have no recourses to fight such injustice created by our local government Check the Baker Ranch Housing project, at least 800 to 1000 new homes are being built plus parks, and Lake Forest building a monstrosity of a Park at Portola and Rancho, nothing wrong with a Park, just must it be now when we have no water for our residents that live here now for twenty years or more, Park the size of this one needs a lot of water, and so do thousands of homes people will buy in the very near future, unless they will not be allowed to use any water. Lake Forest is very proudly announcing the opening of a very large project called Portola Center, which will include 930 single and multi-family new resident homes plus another 5-acre community park, plus multitudes of landscape enhancements. Can any of you administrator imagine of how much development is going on from San Diego to Eureka California. It's time to be honest with us the public, tell us the truth of what you are doing to us, the tier system is worst then a tax, there will be no limit, what about Allocation how often will that change? When are the satellite operated Water meters coming? Is that what you are after, total control of us the public.

P.S. Do not forget anybody can and will be replaced someday, Soon.

Manfred Segger 21242 Countryside Dr. Lake Forest, Ca.92630

Respectfully Manfred Segger.

manfred legger



6500 E. Santiago Canyon Road Orange, Ca 92869

> Phone: 714.633.2366 Fax: 714.633.6937

www.salemorange.com

May 6, 2014

RECEIVED

MAY 1 2 2014

FINANCE IRVINE RANCH WATER DISTRICT

IRWD PO Box 5149 Irvine, CA 92616

Re: Account #72089291016 - 19952 Santiago Canyon Road, OR, OPA

WRITTEN PROTEST

This is a written statement of protest regarding the proposed IRWD Residential Water Rates increase as well as the Usage Tier System being used.

Salem Lutheran Church is being charged Water Usage Tiers using the same CCF limit's as a residential property in the Orange Park Acres area. The subject account serves both Church and School buildings/ restrooms and landscape as well as irrigation for the School recess/ sports field.

It is our position that as a Church and School facility located on 6 acres with over 400 students and staff, our base Standard Tier I should more accurately reflect our non-residential use. Salem should be designated as a commercial account and should not be subject to a rate increase.

Sincerely,

relentura

Dan Ventura Executive Director of Finance & Operations

KNOW Christ

GROW in Community

LIVE with Purpose

Bringing Life to the Community, and the Community to Life.

May 6, 2014

IRWD PO Box 5149 Irvine, CA 92616

RECEIVED MAY 08 2014

FINANCE IRVINE RANCH WATER DISTRICT

I am protesting the proposed rates for the following reasons:

- 1. Increasing the Commodity Rate, AND decreasing the Monthly Allocation is too much
- 2. Due to high cost of housing, and rising unemployment, more residents are forced to live together to shoulder the burden. Increased proposal does not take this into account.
- 3. Fixed monthly Water and Sewer Rate increased are not justified in the proposal. By making the statement it is for "planning and setting aside funds now" in no way reflects how much is needed nor does it state how much is already set aside.

There needs to be language that states the residents will be given refunds when the drought conditions are no longer present, and have been sustained for 3 months.

There is a 3.8% increase for imported water purchases from MWD but rate increases more than cover that expense.

Remove the request "second step of \$0.02 per ccf to the base rate to occur January 1, 2015, or later, but only if necessary" because it does not include any justification. It is an open ended, discretionary rate increase.

Thank you

Mark Dan Mark Digiambattista

2403 La Mesa Court

Costa Mesa, CA 92627

Irvine Ranch Water District PO Box 5149, Irvine, CA 92616

Re: Proposed water and sewer rate change

RECEIVED

MAY 08 2014

FINANCE IRVINE RANCH WATER DISTRICT

To: IRWD representative,

14

I'm writing this letter in protest of the proposed increase in water and sewer rates.

The "necessary" reasons you stated for the proposed rate increase, including electricity costs and water drought, are already addressed on the state level. Our state and local taxes have already increased as a result of this.

The drought state of emergency, as declared by Governor Brown, opened up additional funding from the state and federal level for relief assistance, thereby eliminating the need for rate hikes.

In regards to electrical shortages, it was Larry Agran, Irvine city councilman, who called for the decommissioning of the San Onofre Nuclear power plant without supplying the citizens a clear alternative source of energy. Enough cost of living increases!

Why don't you use existing funds, in conjunction with state and federal grants, to build desalinization plants across the state, rather than going from one shortage to another?

Sincerely,

Boaz Carmi 4585 Green Tree Ln Irvine, CA 92612

IRVINE RANCH WATER DISTRICT

Background

water and sewer services based on the actual cost of operation Irvine Ranch Water District (IRWD) is a government agency that provide and maintenance. Each year, the IRWD Board of Directors adopts an annual operating budget that goes into effect on July 1. Part of that process is setting water and sewer rates. One of IRWD's critical business objectives is to keep costs, and therefore rates, as low as possible for all our customers. When compared with other agencies providing similar services in Orange County, IRWD's rates are consistently among the lowest in the county.

strict Natice of

oposed Water and Sewer

Rate Structure Changes Proposed

Irvine

On July 1, 2014, the Irvine Ranch Water District is proposing to make several changes to the rates and charges on your bill. The first step and all other proposed changes to the rates and charges allocations and tiers will become effective and operative for all bills sent starting on July 1, 2014.

Proposed Commodity Rates

Commodity charges are based on the volume of water used. For FY 2014-15, RWD is proposing a two-step commodity rate increase for the Irvine Ranch rate area. As shown in the table of proposed rates, the rates are proposed to be increased for each tier, except for the low volume tier which is being decreased. The second step increase is proposed to be applied if customer demands for water exceed the projected water budget, requiring IRWD to make additional purchases of imported water the most expensive source of supply for IRWD.

60.07 per ccf (one First and Second Rate Steps: An increase hundred cubic feet of water, or 748 gallons) to the base rate is proposed to occur July 1, 2014. The \$0.07 increase would change the current

base commodity charge for water from \$1.27 to \$1.34 per ccf, which is still one of the lowest water rates in Orange County.

The second step of \$0.02 per ccf to the base rate is proposed to occur January 1, 2015, or later, but only if necessary.

Why Are These Changes Necessary?

The main reasons for the change are due to uncontrollable cost increases from:

The need to huv more imported water as a result of the drier

AVENTOPAUCK CA AVELO-1815

Ties	posed Commodity I FY 2013-14	FY 2014-15
Vow Volume	\$0.91 per ccf	\$0.88* per ccf
Base Rate	\$1.21	\$1.34 (step 1) \$1.36 (step 2)**
nefficient /	\$2.86	\$3.91
xcessive	\$4.80	\$6.22
Wasteful	\$9.84	\$12.60

*the Low Volume rate is decreasing by \$0.03 to reward those customers using the least amount of water, thereby - IC IDIAI 24.0

المالية المراجع يتشمير أو بالشمير المولي والتر في المراجع والم

Rate Chai

07 MAY 2014 PM 8 L



MAY 08 2014

FINANCE IRVINE RANCH WATER DISTRICT

92616514949 C-6

June 23, 2014 Prepared and Submitted by: L. Bonkowski Approved by: P. Cook

CONSENT CALENDAR

MINUTES OF BOARD MEETING

SUMMARY:

Provided are the minutes of the June 9, 2014 Regular Board Meeting and June 16, 2014 Adjourned Regular Board Meeting for approval.

FISCAL IMPACTS:

None.

ENVIRONMENTAL COMPLIANCE:

Not applicable.

COMMITTEE STATUS:

Not applicable.

RECOMMENDATION:

THAT THE MINUTES OF THE JUNE 9, 2014 REGULAR BOARD MEETING AND JUNE 16, 2014 ADJOURNED REGULAR BOARD MEETING BE APPROVED AS PRESENTED.

LIST OF EXHIBITS:

Exhibit "A" – Minutes of June 9, 2014 Regular Board Meeting Exhibit "B" – Minutes of June 16, 2014 Adjourned Regular Board Meeting .

EXHIBIT "A"

MINUTES OF REGULAR MEETING – JUNE 9, 2014

The regular meeting of the Board of Directors of the Irvine Ranch Water District (IRWD) was called to order at 5:10 p.m. by President LaMar on June 9, 2014 in the District office, 15600 Sand Canyon Avenue, Irvine, California.

Directors Present: LaMar, Withers, Matheis, and Swan

Directors Absent: Reinhart.

Also Present: General Manager Cook, Executive Director of Finance Clary, Executive Director of Engineering and Planning Burton, Executive Director of Operations Sheilds, Executive Director of Water Resources Weghorst, Director of Water Resources Sanchez, Director of Human Resources Roney, Director of Risk Management and Treasury Jacobson, Director of Public Affairs Beeman, Director of Administrative Services Mossbarger, Ms. Christine Compton, Ms. Shannon Reed, Legal Counsel Arneson (by teleconference), Secretary Bonkowski, Mr. Barkev Mererlian, Mr. Jim Reed, Mr. Mike Hoolihan, Mr. Eric Akiyoshi, Mr. Bruce Newell and other members of the public and staff.

WRITTEN COMMUNICATION:

Secretary Bonkowski said that a letter was just received from Mr. Tom Levy relative to item No. 14 on the Action Calendar, South Orange County Agencies' Metropolitan Water District of Southern California representative candidate nominations (see page 6).

ORAL COMMUNICATION

Mrs. Joan Irvine Smith's assistant addressed the Board of Directors with respect to the Dyer Road Wellfield. She said it was her understanding that currently wells 2, 4, C-8, C-9, 10, 13, 14, 15 and 17 will operate in accordance with the District's annual pumping plan. Wells 1, 3, 5, 6, 7, 11, 12, and 16 will be off. This was confirmed by Mr. Cook, General Manager of the District.

On October 31, 2013, the District received its fully executed copy of the Annexation Agreement with the Orange County Water District. This was confirmed by Mr. Cook.

With respect to the Groundwater Emergency Service Plan, IRWD has an agreement in place with various south Orange County water agencies, MWDOC and OCWD, to produce additional groundwater for use within IRWD and transfer imported water from IRWD to south Orange County in case of emergencies. This was confirmed by Mr. Cook.

WORKSHOP

FISCAL YEAR 2014-14 CAPITAL BUDGET

General Manager Cook said that a revised resolution had been placed before each Director with a change made on the allocation of sources of funds.

Using a PowerPoint presentation, Mr. Eric Akiyoshi reported on the proposed budget. He said that in the current fiscal year, FY 2013/14, budgeted expenditures were originally estimated at \$110.3 million with actual expenditures projected at approximately \$84.2 million (equating to 76% of projected expenditures) through the end of the current fiscal year. Mr. Akiyoshi said that the construction phases for the Baker Water Treatment Plant and the Michelson Water Recycling Plant (MWRP) Biosolids and Energy Recovery Facilities started later than originally scheduled, resulting in capital expenditures this year being lower than originally anticipated.

Mr. Akiyoshi said that in FY 2013/14, the District released approximately 3,016 dwelling units through April 2013 and that in FY 2014/15 the development activity is projected to be similar to the previous fiscal year with development in Hidden Canyon, Baker Ranch, the Great Park neighborhood, and Orchard Hills.

Mr. Akiyoshi said that staff estimates that capital expenditures for FY 2014/15 will be approximately \$153.7 million; the construction work on two projects (the MWRP Biosolids and Energy Recovery Facilities and the Baker Water Treatment Plant) make-up 60% of the projected expenditures.

Mr. Akiyoshi reviewed the flagged project list with both the upsizing of the Syphon Reservoir and the Irvine Lake Pipeline Conversions being added to the list.

Director Withers reported that this item was reviewed at the Engineering and Operations Committee on May 20, 2014. On <u>MOTION</u> by Withers, seconded and unanimously carried, THE FOLLOWING RESOLUTION AS AMENDED WAS ADOPTED BY TITLE:

<u>RESOLUTION NO. 2014 – 29</u>

RESOLUTION OF THE BOARD OF DIRECTORS OF IRVINE RANCH WATER DISTRICT, ORANGE COUNTY CALIFORNIA, APPROVING THE DISTRICT'S CAPITAL BUDGET FOR FISCAL YEAR 2014-15

CONSENT CALENDAR

On <u>MOTION</u> by Withers, seconded and unanimously carried, CONSENT CALENDAR ITEMS 4 10 WERE APPROVED AS FOLLOWS:

4. MINUTES OF REGULAR BOARD MEETING

Recommendation: That the minutes of the May 27, 2014 Regular Board meeting be approved as presented.

CONSENT CALENDAR (CONTINUED)

5. <u>RATIFY/APPROVE BOARD OF DIRECTORS' ATTENDANCE AT MEETINGS</u> <u>AND EVENTS</u>

Recommendation: That the Board ratify/approve meetings and events for Steven LaMar, Mary Aileen Matheis, John Withers, and Peer Swan.

6. <u>NOTICE OF RELEASE OF COVENANT FOR ACCESS AND SAMPLING RIGHTS</u> <u>RELATED TO GROUNDWATER REMEDIATION IN QUITCLAIM DEEDS – GREAT</u> <u>PARK NEIGHBORHOODS</u>

Recommendation: That the Board adopt the following resolution by title approving execution of the Notice of Release of Covenant for Access and Sampling Rights related to Groundwater Remediation in Quitclaim Deeds – Great Park Neighborhoods.

RESOLUTION NO. 2014 - 30

RESOLUTION OF THE BOARD OF DIRECTORS OF IRVINE RANCH WATER DISTRICT APPROVING EXECUTION OF THE NOTICE OF RELEASE OF COVENANT FOR ACCESS AND SAMPLING RIGHTS RELATED TO GROUNDWATER REMEDIATION IN QUITCLAIM DEEDS - GREAT PARK NEIGHBORHOODS

7. <u>AMENDING OF BOND DOCUMENTS AND CONTINUING</u> <u>DISCLOSURE FOR BOND ISSUES RELATED TO IMPROVEMENT</u> <u>DISTRICT CONSOLIDATION</u>

Recommendation: That the Board adopt the following resolution by title authorizing notices, disclosure, Supplemental Indentures and certain other actions in connection with Improvement District consolidation (Consolidated Series 1993, 1995, 2009A and 2009B; Series 2010B; and Consolidated Refunding Series 2008A).

RESOLUTION NO. 2014-31

RESOLUTION OF THE BOARD OF DIRECTORS OF THE IRVINE RANCH WATER DISTRICT AUTHORIZING NOTICES, DISCLOSURE, SUPPLEMENTAL INDENTURES AND CERTAIN OTHER ACTIONS IN CONNECTION WITH IMPROVEMENT DISTRICT CONSOLIDATIONS (CONSOLIDATED SERIES 1993, 1995, 2009A AND 2009B; SERIES 2010B; AND CONSOLIDATED REFUNDING SERIES 2008A)

CONSENT CALENDAR (CONTINUED)

8. <u>VERIFICATION OF SUFFICIENT WATER SUPPLIES FOR UPTOWN</u> <u>NEWPORT BEACH (TENTATIVE TRACT MAP 17438)</u>

Recommendation: That the Board approve the Verification of Sufficient Water Supplies for Uptown Newport Beach (Tentative Tract Map 17438).

9. <u>2014 STATE LEGISLATIVE UPDATE</u>

Recommendation: That the Board take a "SUPPORT IF AMENDED" position on SB 985 (Pavley).

10. <u>ELECTION OF THE LOCAL AGENCY FORMATION COMMISSION (LAFCO)</u> <u>ALTERNATE SPECIAL DISTRICT MEMBER</u>

Recommendation: That the Board review and discuss the candidates for the Alternate Special District Member seat on the Orange County Local Agency Formation Commission (LAFCO) and authorize President LaMar to cast the District's ballot and submit it to LAFCO no later than the June 13, 2014, deadline.

ACTION CALENDAR

FISCAL YEAR 2014-15 GENERAL COUNSEL SERVICES FOR BOWIE, ARNESON, WILES, AND GIANNONE

General Manager Cook reported that Bowie, Arneson, Wiles & Giannone (BAWG) has provided a proposed letter of engagement for the purpose of providing legal services to the District for Fiscal Year (FY) 2014-15, effective July 1, 2014. BAWG's services shall not exceed \$525,000 without additional authorization from the District, of which \$425,000 is for general legal services and \$100,000 for the J127 matter. The proposed hourly rates and the estimated total cost for general legal services for FY 2014-15 will increase by \$10,000 from FY 2013-14. BAWG's hourly rates are based upon a number of factors, including the level of experience of its attorneys.

Director Swan reported that this item was reviewed and approved by the Finance and Personnel Committee on June 3, 2014. He said that he and the Committee are very pleased with the legal services provided by Ms. Arneson. On <u>MOTION</u> by Swan, seconded and unanimously carried, THE BOARD AUTHORIZED THE GENERAL MANAGER TO EXECUTE THE ENGAGEMENT AGREEMENT WITH BOWIE, ARNESON, WILES, AND GIANNONE EFFECTIVE JULY 1, 2014 FOR GENERAL COUNSEL SERVICES IN THE AMOUNT NOT TO EXCEED \$525,000, SUBJECT TO THE NOT-TO-EXCEED AMOUNTS WITHIN SUCH TOTAL AMOUNT AS PROVIDED IN SEPARATE DETAIL.

WATER SMART SOFTWARE INC. VARIANCE NO. 1

General Manager Cook reported that the Water Smart Program, developed and administered on behalf of IRWD by Water Smart Software Inc., provides enhanced water use information to target

over-allocation customers separately from their water bills. Mr. Cook said that the program is an effective tool that promotes water use efficiency and rate support outreach to customers.

Director Matheis reported that this item was reviewed by the Water Resources Policy and Communications Committee on June 5, 2014 and the Committee is very satisfied with this program. On <u>MOTION</u> by Matheis, seconded and unanimously carried, THE BOARD AUTHORIZED THE GENERAL MANAGER TO EXECUTE VARIANCE NO. 1 TO THE PROFESSIONAL SERVICES AGREEMENT BETWEEN IRWD AND WATER SMART SOFTWARE INC. IN THE AMOUNT OF \$98,550.

ON-CALL DATABASE ADMINISTRATION CONSULTANTS

Director of Administrative Services Mossbarger reported that staff currently utilizes database administration resources from LCS Technologies to provide support for the Oracle Financial System and the Oracle Customer Care and Billing (CC&B) implementation project. There is an ongoing need for database administration services for the District's software systems as a result of several major capital projects the District has recently undertaken, such as the CC&B software implementation project, as well as smaller scale software and networking projects. In addition, consultants with the required skills could be retained to fill in for staff vacancies due to back filling regular positions, terminations, or leaves of absence. Staff proposes to retain database administrators through consultant agencies who would provide services on an on-call basis.

Mr. Mossbarger said that staff requested proposals from LCS technologies and Outsource Technical who have provided excellent service and responsiveness on previous District projects. He said that staff recommends that the Board authorize the General Manager to execute two Professional Services Agreements: with LCS Technologies in the amount of \$120,000 and Outsource Technical in the amount of \$60,000. Outsource Technical will serve as a backup or additional resource to supplement LCS Technologies.

Director Swan said that this item was reviewed and approved by the Finance and Personnel Committee on June 3, 2014. On <u>MOTION</u> by Swan, seconded and unanimously carried, THE BOARD AUTHORIZED THE GENERAL MANAGER TO EXECUTE TWO PROFESSIONAL SERVICES AGREEMENTS, ONE WITH LCS TECHNOLOGIES, INC. IN THE AMOUNT OF \$120,000 AND THE OTHER WITH OUTSOURCE TECHNICAL IN THE AMOUNT OF \$60,000 FOR ON-CALL DATABASE ADMINISTRATION SERVICES.

SOUTH ORANGE COUNTY AGENCIES' METROPOLITAN WATER DISTRICT OF SOUTHERN CALIFORNIA REPRESENTATIVE CANDIDATE NOMINATIONS

General Manager Cook said that the South County Agencies are well into the process to nominate candidates for the open South Orange County Agencies' Metropolitan Water District of Southern California seat. Mr. Cook provided an update on the individuals interested in applying for this position and noted that the first meeting of the Nominating Committee was held today with Ms. Saundra Jacobs elected Chair and Ms. Debby Neeve as Vice Chair. He said that due to scheduling, the Committee will not be meeting until after the July 4th holiday. He said that as noted under Written Communications by Secretary Bonkowski, that Mr. Tom Levy provided an interest letter to the Board this evening. He further said that tonight, staff recommends that the Board authorize

IRWD to submit Mr. Bill Campbell as the candidate to the Nomination Committee before the June 16, 2014 submittal date. Following discussion, Director Withers made a motion which Director Matheis seconded to move forward with submitting Mr. Campbell as the candidate to the Nominating Committee. Prior to the vote, Director Swan said he would like to amend the pending motion to defer action tonight and consider the item on Monday morning when Director Reinhart, who is a member of the Nominating Committee, could be present to vote on this matter. Director Swan's motion was not seconded. Director Withers withdrew his motion. Following discussion, on MOTION by Withers, seconded by Matheis, THE BOARD AUTHORIZED IRWD TO SUBMIT SUPERVISOR BILL CAMPBELL (RET.) AS THE BOARD-APPROVED CANDIDATE TO THE NOMINATION COMMITTEE TO MEET THE JUNE 16, 2014 DEADLINE FOR THE MUNICIPAL WATER DISTRICT OF ORANGE COUNTY METROPOLITAN WATER DISTRICT OF SOUTHERN CALIFORNIA DIRECTOR VACANT SEAT, AND THAT THE PRESIDENT ADJOURN TONIGHT'S MEETING TO MONDAY, JUNE 16, 2014 AT 8:00 A.M. TO CONSIDER ADDITIONAL POTENTIAL CANDIDATES FOR SUBMITTAL TO THE NOMINATION COMMITTEE FOR SAID OPEN SEAT.

GENERAL MANAGER'S REPORT

General Manager Cook reported on the Proposition 218 notice process for this fiscal year's rate increase and noted as of today six protest letters have been received from customers.

Mr. Cook reported on the community meeting held last week held relative to the pipeline project in Silverado Canyon with consultant Mr. Bruce Newell in attendance along with staff. Mr. Newell noted the concerns raised by the residents relative to the pipeline.

Mr. Cook reported that the grant fund application submitted by consultant Ms. Debbie Burris and staff relative to the Stockdale West project was approved for \$1 million with \$700,000 disbursement this year and the remaining \$300,000 next year which he said is contingent upon funding availability.

DIRECTORS' COMMENTS

Director Matheis reported on her attendance at a Watershed Executive Committee meeting.

Director Withers reported on his attendance at the OCSD Legislative and Public Affairs Committee meeting. He said that tomorrow he will be attending an OCBC Infrastructure Committee meeting and that on Thursday he and Director Matheis will be attending the State of the City Address with Mayor Choi.

Director Swan reported on his attendance at an ACWA Board meeting discussing Governor's office request for 20% water reductions, a WACO meeting last Friday with Director LaMar and that he will be attending an ACWA bond briefing this Wednesday at IRWD.

Director LaMar reported on his attendance at MWDOC's Planning and Operations Committee meeting and WACO. He said he will be attending a meeting in Sacramento along with Ms. Christine Compton this week relative to stormwater capture resource plans. In response to

Director Swan's inquiry, General Manager Cook provided an update relative to Senator Correa's bill.

ADJOURNMENT

At 6:50 p.m. President LaMar adjourned the meeting to Monday, June 16 at 8:00 a.m. in the Board room.

APPROVED and SIGNED this 23rd day of June, 2014.

President, IRVINE RANCH WATER DISTRICT

Secretary IRVINE RANCH WATER DISTRICT

APPROVED AS TO FORM:

Legal Counsel - Bowie, Arneson, Wiles & Giannone

.

EXHIBIT "B"

MINUTES OF ADJOURNED REGULAR MEETING - JUNE 16, 2014

The adjourned regular meeting of the Board of Directors of the Irvine Ranch Water District (IRWD) was called to order at 8:00 a.m. by President LaMar on June 16, 2014 in the District office, 15600 Sand Canyon Avenue, Irvine, California.

Directors Present: LaMar, Reinhart, Withers, Matheis, and Swan

Directors Absent: None.

Also Present: General Manager Cook, Executive Director of Water Resources Weghorst, Ms. Christine Compton, Legal Counsel Arneson (via conference call), and Secretary Bonkowski.

WRITTEN COMMUNICATION: None.

ORAL COMMUNICATION: None.

ITEMS RECEIVED TOO LATE TO BE AGENDIZED: None.

ACTION CALENDAR

SOUTH ORANGE COUNTY AGENCIES' METROPOLITAN WATER DISTRICT OF SOUTHERN CALIFORNIA REPRESENTATIVE CANDIDATE NOMINATIONS

Director Reinhart, a member of the Nominating Committee, described the nominating process to the Board and noted the agencies who have placed names in the process for consideration by the Committee as candidates for the nomination. He said the Committee consensus was that the selection criteria will serve as guidelines, and that submissions of names into the process by the various South County Agencies are not intended to signify that the Agencies are endorsing or are pledged to them.

Director Swan said he had reviewed the rating process noting that water knowledge of MWD is an important factor, and said the merit of submitting more than one highly qualified individual should be considered. Following a discussion of the pros and cons of submitting additional qualified individuals, it was the consensus of the Board to not submit additional names to the Nominating Committee.

ADJOURNMENT

There being no further discussion, President LaMar adjourned the meeting at 9:04 a.m.

APPROVED and SIGNED this 23rd day of June, 2014.

President, IRVINE RANCH WATER DISTRICT

Secretary IRVINE RANCH WATER DISTRICT

APPROVED AS TO FORM:

Legal Counsel - Bowie, Arneson, Wiles & Giannone

	-1
June 23, 2014	A
Prepared by:	T. Fournier/J. Davis R. Jacobson/Cheryl Clary
Submitted by:	R. Jacobson/Cheryl Cheryl
	Paul Cook
	- Cort.

CONSENT CALENDAR

MAY 2014 TREASURY REPORTS

SUMMARY:

The following is submitted for the Board's information and approval:

- A. The Investment Summary Report for May 2014. This Investment Summary Report is in conformity with the 2014 Investment Policy and provides sufficient liquidity to meet estimated expenditures during the next six months, as outlined in Exhibit "A".
- B. The Monthly Interest Rate Swap Summary as of May 31, 2014, as outlined in Exhibit "B".
- C. The Summary of Payroll ACH payments in the total amount of \$2,139,905, as outlined in Exhibit "C".
- D. The May 31, 2014 Disbursement Summary of Warrants 348232 through 349246, wire transfers, Workers' Compensation distributions, payroll withholding distributions, and voided checks in the total amount of \$16,165,585, as outlined in Exhibit "D".
- E. The Disclosure Report of Reimbursements to Board Members and Staff for May 2014, detailing payments or reimbursements for individual charges of \$100.00 or more per transaction, as outlined in Exhibit "E".

FISCAL IMPACTS:

As of May 31, 2014, the book value of the investment portfolio was \$322,019,107, with a 0.45% rate of return and a market value of \$322,090,667. Based on the District's March 31, 2014 quarterly real estate investment rate of return of 12.21%, the District's weighted average return for the fixed income and real estate investments was 2.60%.

As of May 31, 2014, the total notional amount of the interest rate swap portfolio was \$130 million of fixed payer swaps. Cash accrual in May from all swaps was negative \$648,202.

Payroll ACH payments totaled \$2,139,905, and wire transfers, all other ACH payments, and checks issued for debt service, accounts payable, payroll, and water purchases for May totaled \$16,165,585.

Consent Calendar – May 2014 Treasury Reports June 23, 2014 Page 2

ENVIRONMENTAL COMPLIANCE:

This item is not a project as defined in the California Environmental Quality Act Code of Regulations, Title 14, Chapter 3 Section 15378.

COMMITTEE STATUS:

This item was not submitted to a Committee; however, the investment and interest rate swap reports are submitted to the Finance and Personnel Committee on a monthly basis.

RECOMMENDATION:

THAT THE BOARD RECEIVE AND FILE THE TREASURER'S INVESTMENT SUMMARY REPORT, THE MONTHLY INTEREST RATE SWAP SUMMARY FOR MAY 2014, AND DISCLOSURE REPORT OF REIMBURSEMENTS TO BOARD MEMBERS AND STAFF; APPROVE THE MAY 2014 SUMMARY OF PAYROLL ACH PAYMENTS IN THE TOTAL AMOUNT OF \$2,139,905 AND APPROVE THE MAY 2014 ACCOUNTS PAYABLE DISBURSEMENT SUMMARY OF WARRANTS 348232 THROUGH 349246, WORKERS' COMPENSATION DISTRIBUTIONS, WIRE TRANSFERS, PAYROLL WITHHOLDING DISTRIBUTIONS AND VOIDED CHECKS IN THE TOTAL AMOUNT OF \$16,165,585.

LIST OF EXHIBITS:

- Exhibit "A" Investment Summary Report
- Exhibit "B" Monthly Interest Rate Swap Summary
- Exhibit "C" Monthly Payroll ACH Summary
- Exhibit "D" Monthly Summary of District Disbursements
- Exhibit "E" Disclosure of Reimbursements to Board Members and Staff

IRVINE RANCH WATER DISTRICT INVESTMENT SUMMARY REPORT

Exhibit "A"

05/06/14 04/24/14 05/28/14 03/04/14 03/04/14 05/28/14 10/17/12	N/A N/A N/A	N/A N/A				State of California Tsy.	21,431,840		0.233%			\$21,431,840.29		
04/24/14 05/28/14 03/04/14 03/04/14 05/28/14	N/A N/A		05/00/14											
05/28/14 03/04/14 03/04/14 05/28/14	N/A		07/30/14 08/26/14	NR NR	FHLB - Discount Note FNMA - Discount Note	Fed Home Loan Bank Discount Note Fed Natl Mortgage Discount Note	15,000,000 5,000,000	0.050% 0.045%	0.051% 0.046%		14,998,228.50 4,999,225.00	14,998,228.50 4,999,225.00	14,999,250.00 4,999,550.00	1,0 3
03/04/14 03/04/14 05/28/14		N/A	09/26/14	NR	FHLMC - Discount Note	Home Loan Mortgage Corp Discount 1		0.043%	0.040%		4,998,991.65	4,999,223.00	4,999,218.50	
05/28/14		N/A	08/28/15	Aaa/AA+/NR	FHLMC - Note	Fed Home Loan Mortgage Corp	2,000,000	0.500%	0.225%		2,008,140.00	2,006,818,38	2,007,260,00	
	N/A	N/A	08/28/15	Aaa/AA+/NR	FHLB - Note	Fed Home Loan Bank	8,000,000	0.375%	0.225%		8,017,720.00	8,014,842.95	8,019,040.00	4,
10/17/12	N/A	N/A	09/10/15	Aaa/AA+/AAA	FHLMC - Note	Fed Home Loan Mortgage Corp	5,000,000	1.750%	0.165%		5,101,550.00	5,100,685.74	5,099,250.00	(1,
	One Time 2yr	10/09/14	10/09/15	Aaa/AA+/NR	FNMA - Note	Fed Natl Mortgage Assoc	5,000,000	0.480%		0.466%	5,002,000.00	5,000,912.60	5,004,950.00	4,
01/07/14	One Time	10/28/14	10/28/15	Aaa/AA+/AAA	FHLMC - Note	Fed Home Loan Mortgage Corp	5,000,000	0.500%	0.300%	0.411%	5,008,050.00	5,006,290.97	5,006,250.00	
12/18/12	Continuous	03/18/13		Aaa/AA+/AAA	FFCB - Note	Fed Farm Credit Bank	10,000,000	0.400%		0.701%	9,992,500.00	9,996,123.29	10,000,200.00	4,
05/27/14	N/A	N/A	12/21/15	Aaa/AA+/AAA	FNMA - Note	Fed Natl Mortgage Assoc	5,000,000	0.375%	0.241%		5,010,450.00	5,010,358.81	5,008,300.00	(2,
01/15/13	N/A	07/15/13		NA/AA+/AAA	FHLB - Note	Fed Home Loan Bank	5,000,000	0.375%	0.390%	0.720.00	4,997,750.00	4,998,623.29	5,000,400.00	1,
03/14/13 03/14/14	Continuous	09/07/13 06/10/14	03/07/16 03/10/16	Aaa/AA+/NR Aaa/AA+/AAA	FHLB - Note FFCB - Note	Fed Home Loan Bank Fed Farm Credit Bank	4,444,444 5,000,000	0.470% 0.350%	0.490%	0.730%	4,438,444.44	4,440,885.21	4,440,000.00	(
03/14/14	Continuous	07/12/13	03/10/16	Aaa/AA+/AAA	FFCB - Note	Fed Farm Credit Bank	5,000,000	0.350%		0.874% 0.851%	4,993,750.00 4,994,500.00	4,994,420.56 4,996,577.55	4,997,850.00 4,998,950.00	3, 2,
	Continuous after	07/25/14	04/25/16	Aaa/AA+/AAA	FFCB - Note	Fed Farm Credit Bank	5,000,000	0.410%	0.447%	0.878%	4,994,250.00	4,996,377.55	4,998,950.00	2, 2,
05/20/13	Quarterly	10/29/13		Aaa/AA+/AAA	FNMA - Note	Fed Natl Mortgage Assoc	5,000,000	0.590%	0.500%	0.500%	5,000,000.00	5,000,000.00	5,001,450.00	2,: 1,-
	Continuous after	05/12/15	05/12/16	Aaa/AA+/NR	FHLB - Note	Fed Home Loan Bank	5,000,000	0.480%	0.480%	0.480%	5,000,000.00	5,000,000.00	4,999,050.00	
12/19/13	Quarterly	11/20/13	05/20/16	Aaa/AA+/AAA	FNMA - Note	Fed Natl Mortgage Assoc	5,000,000	0.520%	0.520%	0.520%	5,000,000.00	5,000,000.00	4,992,500.00	σ,
01/31/14	Continuous	03/27/14	06/27/16	Aaa/AA+/NR	FHLB - Note	Fed Home Loan Bank	5,000,000	0.500%	0.552%	0.552%	4,993,750.00	4,994,604.21	4,988,650.00	(5
05/08/14	N/A	N/A	07/05/16	Aaa/AA+/AAA	FNMA - Note	Fed Natl Mortgage Assoc	5,000,000	0.375%	0.484%		4,988,300.00	4,988,641.06	4,991,250.00	2,
	Continuous after	07/29/14	07/29/16	Aaa/AA+/AAA	FFCB - Note	Fed Farm Credit Bank	5,000,000	0.550%	0.550%	0.550%	5,000,000.00	5,000,000.00	4,999,100.00	(
	Continuous after	08/11/14	08/11/16	Aaa/AA+/AAA	FFCB - Note	Fed Farm Credit Bank	5,000,000	0.570%	0.590%	0.590%	4,997,500.00	4,997,798.79	5,004,100.00	6
12/31/13	Quarterly	06/14/13		Aaa/AA+/AAA	FHLMC - Note	Fed Home Loan Mortgage Corp	5,000,000	0.650%		0.759%	4,985,500.00	4,987,716.09	5,000,900.00	13,
03/14/13 12/03/13	Continuous	12/26/12		Aaa/AA+/NR	FFCB - Note	Fed Farm Credit Bank	5,000,000	0.680%	0.683%	0.690%	4,999,500.00	4,999,671.44	4,999,900.00	(10
12/03/13	One Time Quarterly	11/25/14 12/09/14	11/25/16 12/09/16	Aaa/AA+/NR Aaa/AA+/NR	FNMA - Note FNMA - Note	Fed Natl Mortgage Assoc	5,000,000 5,000,000	0.750% 0.700%		0.716%	5,005,000.00	5,004,178.15	4,991,750.00	(12,
12/19/13	Quarterly	06/19/14		Aaa/AA+/AAA	FHLMC - Note	Fed Natl Mortgage Assoc Fed Home Loan Mortgage Corp	5,000,000	0.750%		0.750%	4,996,000.00 5,000,000.00	4,996,631.39 5,000,000.00	4,980,650.00 4,996,500.00	(15, (3,
12/20/13	Quarterly	06/19/14	12/19/16	Aaa/AA+/AAA	FHLMC - Note	Fed Home Loan Mortgage Corp	5,000,000	0.750%		0.755%	4,999,250.00	4,999,360.96	4,996,500.00	(2,
	Continuous after	06/24/14	12/27/16	Aaa/AA+/NR	FHLB - Note	Fed Home Loan Bank	5.000.000	0.750%		0.760%	4,998,500.00	4,998,712.14	5,002,250.00	3,
12/27/13 S		06/27/14	12/27/16	Aaa/AA+/AAA	FHLMC - Note	Fed Home Loan Mortgage Corp	2,500,000	0.500%	0.550%	0.550%	2,498,750.00	2,498,926.78	2,500,350.00	1,
04/30/14	Quarterly	07/30/14	01/30/17	Aaa/AA+/NR	FHLB - Note	Fed Home Loan Bank	5,000,000	0.850%	0.850%	0.850%	5,000,000.00	5,000,000.00	5,005,650.00	5,
03/13/14	Quarterly	06/13/14	03/13/17	Aaa/AA+/NR	FHLB - Note	Fed Home Loan Bank	5,000,000	0.875%	0.946%	1.719%	4,989,500.00	4,990,256.84	5,001,100.00	10,
03/27/14	Quarterly	06/27/14	03/27/17	Aaa/NR/NR	FHLMC - Note	Fed Home Loan Mortgage Corp	5,000,000	1.125%	1.125%	1.125%	5,000,000.00	5,000,000.00	5,002,850.00	2,
	Continuous after	07/07/14	04/07/17	Aaa/AA+/NR	FHLB - Note	Fed Home Loan Bank	5,000,000	0.950%	0.976%		4,996,250.00	4,996,353.40	5,004,200.00	7,
	Continuous after	04/24/15		Aaa/AA+/NR	FFCB - Note	Fed Farm Credit Bank	5,000,000	0.900%	0.976%		4,988,750.00	4,989,058.22	5,008,593.50	19,
04/30/14	Quarterly	07/28/14		Aaa/AA+/NR	FHLMC - Note	Fed Home Loan Mortgage Corp	5,000,000	1.000%	1.000%	1.000%	5,000,000.00	5,000,000.00	4,987,200.00	(12,
04/10/14	N/A I	₩A.	04/30/36	NR	Direct Muni	ETWD	311,792	4.570%	4.570%	4.570%	311,791.76	311,791.76	311,791.76	
SUB-TOTAL							\$313,688,076				\$313,735,731.64	\$313,742,992.48	\$313,814,552.27	\$71,
RESTRICTED	CASH (Sw	ap Collater	al Deposits)											
05/01/14 05/16/14					Collateral Deposit Collateral Deposit	Citi-Group Merrill Lynch	\$7,086,114 \$1,190,000		0.080% 0.080%		\$7,086,114.34 \$1,190,000,00	\$7,086,114.34 \$1,190,000.00	7,086,114.34 1,190,000.00	850,
SUB-TOTAL					Commun Deposit	And a state of the	\$8,276,114		0.00070		\$8,276,114.34	\$8,276,114.34	\$8,276,114.34	0.00,
JOB-IOIAL							φο,270,114				₽0, 270,114.34	<i>Φ</i> 0, <i>2</i> /0,114.34	\$0,270,114.34	
TOTAL INVE	<u>STMENTS</u>						\$321,964,191				\$322,011,845.98	\$322,019,106.82	\$322,090,666.61	
					Petty Cash						3,400.00			
					May	Bank of America					5,596,658.28			

(1) LAIF market value is as of the most recent quarter-end as reported by LAIF.		Outstanding Variable Rate Debt				\$345,000,000
Security market values are determined using Bank of New York ("Trading Prices"), Bloomberg		Net Outstanding Variable Rate Debt (Le	ess \$130 million fix	ed-payer swaps)		\$215,000,000
and/or broker dealer pricing.		Investment Balance:				\$327,611,904
(2) Gain (loss) calculated against carry value using the trading value provided by Bank of New York/or Brokers		Investment to Variable Rate Debt Ratio	:			152%
(3) Real estate rate of return is based on most recent quarter end return		Portfolio - Average Number of Days To	Maturity			432
				Investment	Real Estate	Weighted Avg.
				Portfolio	Portfolio (3)	Return
This Investment Summary Report is in conformity with the 2014 Investment Policy	A-1		May	0.45%	12.21%	2.60%
and provides sufficient liquidity to meet the next six months estimated expenditures.	A-1		April	0.44%	12.21%	2.59%
			Change	0.01%		
*S - Step up			5			

IRVINE RANCH WATER DISTRICT SUMMARY OF MATURITIES

05/31/14

					COLLATERAL		Agency
DATE	TOTAL	<i>%</i>	LAIF	AGENCIES	DEPOSIT	Direct Muni	Discount Note:
5/14	\$129,707,955	40.29%	\$121,431,840		\$8,276,114		
6/14							
07/14	\$15,000,000	4.66%					15,000,000
08/14	\$5,000,000	1.55%					5,000,000
09/14	\$5,000,000	1.55%					5,000,000
10/14							
11/14				······································			
12/14							
1/15							
02/15							
03/15		Î	······				
04/15							
SUB-TOTAL	\$154,707,955	48.05%	\$121,431,840		\$8,276,114		\$25,000,000
13 Months - 3 YEARS							
5/1/2015 - 6/30/2015	- [······			
07/1/2015 - 9/30/2015	\$15,000,000	4.66%		15,000,000			
10/1/2015 - 12/30/15	25,000,000	7.76%		25,000,000			
01/01/16 - 03/31/2016	14,444,444	4.49%		14,444,444			
04/01/16 - 06/30/2016	30,000,000	9.32%		30,000,000			
07/01/16 - 9/30/2016	25,000,000	7.76%		25,000,000			
10/01/16 - 12/31/2016	27,500,000	8.54%		27,500,000			
1/1/2017 - 3/31/2017	15,000,000	4.66%		15,000,000			
04/01/17-06/30/17	15,000,000	4.66%		15,000,000			
07/01/17 - 9/30/2017							
04/30/2036	311,792	0.10%				311,792	
TOTALS	\$321,964,191	100.00%	\$121,431,840	\$166,944,444	\$8,276,114	\$311,792	\$25,000,000

% OF PORTFOLIO

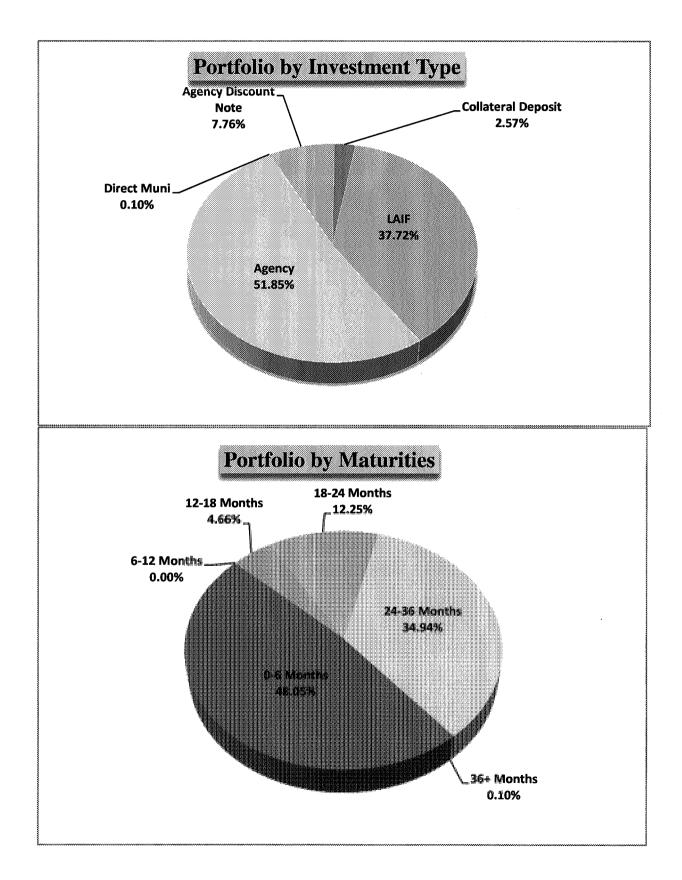
37.72%

0.10%

2.57%

7.76%

May 2014 INVESTMENT PORTFOLIO May 31, 2014



Irvine Ranch Water District Summary of Real Estate 3/31/2014

.

	ACQUISITION DATE	PROPERTY TYPE	OWNERSHIP INTEREST	(ORIGINAL COST	RATE OF RETURN QUARTER ENDED Mar-14
Sycamore Canyon	Dec-92	Apartments	Fee Simple	\$	43,550,810	15.81%
Wood Canyon Villas	Jun-91	Apartments	Limited Partner	\$	6,000,000	8.25%
ITC (230 Commerce)	Jul-03	Office Building	Fee Simple	\$	5,739,845	6.74%
Waterworks Business Pk.	Nov-08	Research & Dev.	Fee Simple	\$	8,630,577	4.82%
Sand Canyon Professional Center	Jul-12	Medical Office	Fee Simple	\$ \$	8,648,594 72,569,826	7.85% 12.21%

IRVINE RANCH WATER DISTRICT INVESTMENT SUMMARY REPORT INVESTMENT ACTIVITY May 2014

.

MATURITIES/SALES/CALLS

PURCHASES

DATE	SECURITY TYPE	PAR	YIELD	Settlement Date	Maturity Date	SECURITY TYPE	PAR	YIELD TO MATURITY
5/1/2014	FFCB	\$5,000,000	0.47%	5/6/2014	7/30/2014	FHLBDN	\$15,000,000	0.05%
5/6/2014	FHLBDN	\$15,000,000	0.05%	5/8/2014	7/5/2016	FNMA	\$5,000,000	0.48%
5/8/2014	FFCB	\$10,000,000	0.36%	5/12/2014	5/12/2016	FHLBDN	\$5,000,000	0.48%
5/23/2014	FHLB	\$5,000,000	0.39%	5/27/2014	12/21/2015	FNMA	\$5,000,000	0.24%
5/27/2014	FNMA	\$5,000,000	0.59%					
5/28/2014	FHLB	\$5,000,000	0.35%					
5/28/2014	FFCB	\$5,000,000	0.29%					

5/31/2014

IRVINE RANCH WATER DISTRICT INTEREST RATE SWAP MONTHLY SUMMARY REPORT - DETAIL May 31, 2014

Prior No. Current No. 12-No Avg


\$

- \$



\$

- \$



	1				ar Active Swa		<u>, </u>			······		Ceeh F			50000 5/06)				(et
Effective	Maturity	Years to	Counter			_	Base				-	urrent		-	umulative	Cu	urrent Mark to		Notional
Date	Date	Maturity	Party	N	lotional Amt	Туре	Index	Fixed Rate	Pr	ior Month	N	<i>l</i> onth	Fiscal YTD		Cash Flow	L	Market		Difference
-	ixed Payer	Swane - I	WE free to	(687)	afo														
6/4/2006	6/4/2019	5.0	ML	\$	20,000,000	FXP	LIBOR	6.200%	\$	(97,350)	\$	(110,823)	\$ (1,121,798)	\$	(7,357,816)	\$	15,423,432	\$	(4,576,50
6/4/2006	6/4/2019	5.0	CG		20,000,000	FXP	LIBOR	6.200%	·	(97,350)		(110,823)	(1,121,798)		(7,357,816)	•	15,438,618	•	(4,561,3
6/17/2006	6/17/2019	5.0	CG		30,000,000	FXP	LIBOR	6.140%		(144,550)		(149,720)	(1,651,402)		(10,890,610)		23,214,452		(6,785,5
3/10/2007	3/10/2029	14.8	ML		30,000,000	FXP	LIBOR	5.687%		(133,646)		(138,418)	(1,526,008)		(9,715,711)		19,458,492		(10,541,5
3/10/2007	3/10/2029	14.8	CG		30,000,000	FXP	LIBOR	5.687%		(133,646)		(138,418)	(1,526,008)		(9,715,711)		19,587,902		(10,412,0
otals/Weigh	hted Avgs	9.5		\$	130,000,000			5.949%	\$	(606,542)	\$	(648,202)	\$ (6,947,014)	\$	(45,037,665)	\$	93,122,896	\$	(36,877,1
otal Curre	ent Year																		

	Current Fiscal Year Terminated Sweps								Cas	hFion		Mark to	
Effective Date	Maturity Date		Counter Party	Notional Amt	Turne	Base Index	Fixed Rate	Prior Month	Current Month	Fiscal YTD	Cumulative Cash Flow	Current Mark to Market	Notional Difference
Date	Date		Faity	Hotional Amt	Туре	IIIdex	Fixed hate		MONUT		Casil Flow	Market	Difference
Total Curre													

Total Current Year				
Terminated Swaps	\$ -	\$	- \$	-

Current Fiscal Year - Total Swaps		Cas	h Flow		Mark to	Market
		Current		Cumulative	Current Mark to	Notional
	Prior Month	Month	Fiscal YTD	Cash Flow	Market	Difference

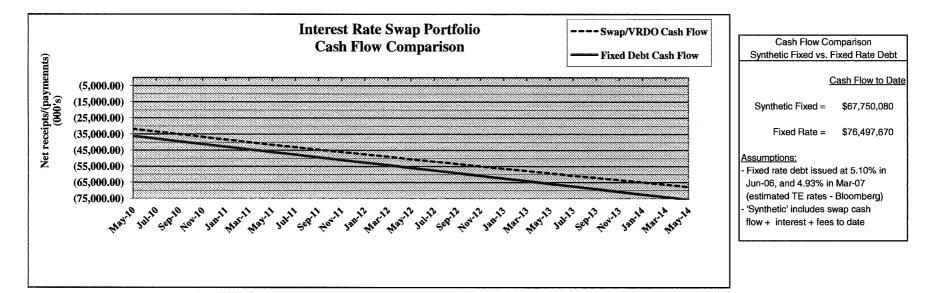


Exhibit "C"

MONTHLY SUMMARY OF PAYROLL ACH PAYMENTS

May 2014

DATE	AMOUNT	VENDOR	PURPOSE
5/2/2014	705,186.44	BANK OF AMERICA	ACH Payments for Payroll
5/16/2014	718,430.36	BANK OF AMERICA	ACH Payments for Payroll
5/30/2014	716,287.83	BANK OF AMERICA	ACH Payments for Payroll
	\$2,139,904.63		

							Report Date: 30-M R Page: US Dollar)	
Payment Number So	equence Num	Date	Supplier Name	Site	Payment Amount	Cleared Date	Cleared Amount	
Payment Document								
348232		01-MAY-14	Dillhoefer, Edwin		75.00	05-MAY-14	75.00	Reconciled
			J (Ed)					Reconcised
348233			Schreck, Jeffrey A					Reconciled
348234		01-MAY-14	Figueroa, Jorge		748.24	05-MAY-14	748.24	Reconciled
348235		01-MAY-14	(Jorge) Koenig, Timothy		50.00	13-MAY-14	50.00	Reconciled
348236			(Tim) ACE STAINLESS					
346236					142.30		142.30	Reconciled
348237 348238		01-MAY-14	SUPPLY AIRGAS-WEST, INC. AKM CONSULTING		117.69 3,450.00	05-MAY-14	117.69 3,450.00	Reconciled
346236			ENGINEERS, INC.			05-MAI-14	3,450.00	Reconciled
348239		01-MAY-14	ALL AMERICAN SEWER TOOLS		440.52	06-MAY-14	440.52	Reconciled
348240		01-MAY-14	ALLIANT INSURANCE		72,699.24	06-MAY-14	72,699.24	Reconciled
348241		01-MAY-14	SERVICES, INC AMERICAN		682.50	02-MAY-14	682,50	Reconciled
			GEOTECHNICAL, INC.					
348242 348243		01-MAY-14 01-MAY-14	ARC ASSURED FLOW SALES		164.48 217.06	05-MAY-14 07-MAY-14	164.48 217.06	Reconciled Reconciled
			INC					
348244 348245		01-MAY-14 01-MAY-14	AT&T AT&T		82.28 1,340.21	06-MAY-14 06-MAY-14	82.28 1,340.21 107.13	Reconciled Reconciled
348246		01-MAY-14	AT&T AUTOZONE PARTS,		107.13	05-MAY-14	107.13	Reconciled
348247					17,635.99	08-MAY-14	17,635.99	Reconciled
348248		01-MAY-14	BANK OF AMERICA BATTERIES PLUS AND BATTERIES PLUS BULBS		146.11	28-MAY-14	17,635.99 146.11	Reconciled
348249		01-MAY-14	BILL'S SWEEPING		575.00	06-MAY-14	575.00	Reconciled
48250		01-MAY-14	SERVICE INC BRENNTAG PACIFIC		2,060,00	05-MAY-14	2,060.00	Reconciled
			INC					
348251		01-MAY-14	CALIFORNIA BARRICADE INC		900.62	07-MAY-14	900.62	Reconciled
348252		01-MAY-14	CANON SOLUTIONS		407.01	05-MAY-14	407.01	Reconciled
348253		01-MAY-14	AMERICA, INC. CITY OF IRVINE CITY OF ORANGE		718,591.00	06-MAY-14	718,591.00	Reconciled
348254		01-MAY-14	CITY OF ORANGE		286.12	05-MAY-14	286.12	Reconciled
348255 348256		01-MAI-14 01-MAY-14	CLEARINGHOUSE		19,760.37	15-MAY-14 05-MAY-14	19,760.37	Reconciled Reconciled
348257		01-MAY-14	CONEYBEARE INC		1,162.80	08-MAY-14	548.29 1,162.80	Reconciled
348258		01-MAY-14	COX COMMUNICATIONS		106.75	05-MAY-14	106.75	Reconciled
348259		UI-MAI-14	CITY OF IRVINE CITY OF ORANGE CITY OF SANTA ANA CLEARINGHOUSE CONEYBEARE INC COX COMMUNICATIONS DATA CLEAN CORPORATION Payment 1		513.25	07-MAY-14	513.25	Reconciled
RWD Ledger		_	Payment 1	Register	For 01-MAY-14 To	31-MAY-14	Report Date: 30-	MAY-2014 15
ANK: Bank of Ame Bank Account Payment Ty	srica N.A. t Currency: ype: All	USD (US I	CORPORATION Payment) Ch : Los Angeles Dollar)	Di	Account: Check: Payment Curre splay Supplier Addı	ng AP and Pi ency: USD (ess: No	<pre>Page: US Dollar)</pre>	2
	equence Num	Date	Supplier Name	Site	Pavment Amount	Cleared Date	Cleared Amount	Statı
yment Number Se								
		ICK						
Payment Document	t : IRWD CHE	01-MAY-14	DATASITE INC		12,746.00	09-MAY-14		Reconciled
Payment Document 948260 948261	t : IRWD CHE	01-MAY-14 01-MAY-14	DELL MARKETING LP		15,807.12	07-MAY-14	15,807.12	Reconciled
Payment Document 48260 48261 48262	t : IRWD CHE	01-MAY-14 01-MAY-14	DELL MARKETING LP ELECTRABOND		15,807.12 730.00	07-MAY-14	15,807.12	Reconciled
Payment Document 948260 948261 948262 948262 948263	t : IRWD CHE	01-MAY-14 01-MAY-14 01-MAY-14	DELL MARKETING LP ELECTRABOND EMA INC		15,807.12	07-MAY-14		Reconciled
Payment Document 448260 448261 448262 448263 448264	t : IRWD CHE	01-MAY-14 01-MAY-14 01-MAY-14 01-MAY-14 01-MAY-14	DELL MARKETING LP ELECTRABOND EMA INC ENVIRON INTERNATIONAL CORP.		15,807.12 730.00 1,890.00 17,578.50	07-MAY-14 13-MAY-14 05-MAY-14 08-MAY-14	15,807.12 730.00 1,890.00 17,578.50	Reconciled Reconciled Reconciled Reconciled
Payment Document 148260 148261 148262 148263 148264	t : IRWD CHE	01-MAY-14 01-MAY-14 01-MAY-14 01-MAY-14 01-MAY-14	DELL MARKETING LP ELECTRABOND EMA INC ENVIRON INTERNATIONAL CORP. ENVIRONMENTAL EXPRESS INC		15,807.12 730.00 1,890.00 17,578.50 2,545.95	07-MAY-14 13-MAY-14 05-MAY-14 08-MAY-14 06-MAY-14	15,807.12 730.00 1,890.00 17,578.50 2,545.95	Reconciled
Payment Document 348260 348261 348262 348263 348264 348265	t : IRWD CHE	01-MAY-14 01-MAY-14 01-MAY-14 01-MAY-14 01-MAY-14	DELL MARKETING LP ELECTRABOND EMA INC ENVIRON INTERNATIONAL CORP. ENVIRONMENTAL		15,807.12 730.00 1,890.00 17,578.50	07-MAY-14 13-MAY-14 05-MAY-14 08-MAY-14	15,807.12 730.00 1,890.00 17,578.50	Reconciled Reconciled Reconciled Reconciled
Payment Document 348260 348261 348262 348263 348264 348265 348265	t : IRWD CHE	01-MAY-14 01-MAY-14 01-MAY-14 01-MAY-14 01-MAY-14 01-MAY-14 01-MAY-14	DELL MARKETING LP ELECTRABOND EMA INC ENVIRON INTERNATIONAL CORP. ENVIRONMENTAL EXPRESS INC ENVIRONMENTAL RESOURCE ASSOCIATES EXECUTIVE LIGHTING		15,807.12 730.00 1,890.00 17,578.50 2,545.95	07-MAY-14 13-MAY-14 05-MAY-14 08-MAY-14 06-MAY-14	15,807.12 730.00 1,890.00 17,578.50 2,545.95	Reconciled Reconciled Reconciled Reconciled
Payment Document 348260 348261 348262 348263 348264 348265 348266 348266	t : IRWD CHE	01-MAY-14 01-MAY-14 01-MAY-14 01-MAY-14 01-MAY-14 01-MAY-14 01-MAY-14	DELL MARKETING LP ELECTRABOND EMA INC ENVIRON INTERNATIONAL CORP. ENVIRONMENTAL EXPRESS INC ENVIRONMENTAL RESOURCE ASSOCIATES EXECUTIVE LIGHTING & ELECTRIC FARRELL &		15,807.12 730.00 1,890.00 17,578.50 2,545.95 338.82	07-MAY-14 13-MAY-14 05-MAY-14 08-MAY-14 06-MAY-14 06-MAY-14	15,807.12 730.00 1,890.00 17,578.50 2,545.95 338.82	Reconciled Reconciled Reconciled Reconciled Reconciled
Payment Document 948260 948261 948262 948263 948265 948265 948266 948266	t : IRWD CHE	01-MAY-14 01-MAY-14 01-MAY-14 01-MAY-14 01-MAY-14 01-MAY-14 01-MAY-14 01-MAY-14	DELL MARKETING LP ELECTRABOND EMA INC ENVIRON INTERNATIONAL CCORP. ENVIRONMENTAL EXPRESS INC ENVIRONMENTAL RESOURCE ASSOCIATES EXECUTIVE LIGHTING & ELECTRIC FARRELL & ASSOCIATES		15,807.12 730.00 1,890.00 17,578.50 2,545.95 338.82 467.41 87.26	07-MAY-14 13-MAY-14 05-MAY-14 08-MAY-14 06-MAY-14 06-MAY-14 02-MAY-14 05-MAY-14	15,807.12 730.00 1,890.00 17,578.50 2,545.95 338.82 467.41 87.26	Reconciled Reconciled Reconciled Reconciled Reconciled Reconciled Reconciled
Payment Document 149260 148261 148262 148263 148265 148266 148266 148266 148266 148268 148268 148269 148270	t : IRWD CHE	01-MAY-14 01-MAY-14 01-MAY-14 01-MAY-14 01-MAY-14 01-MAY-14 01-MAY-14 01-MAY-14 01-MAY-14 01-MAY-14	DELL MARKETING LP ELECTRABOND EMA INC ENVIRON INTERNATIONAL CORP. ENVIRONMENTAL EXPRESS INC ENVIRONMENTAL RESOURCE ASSOCIATES EXECUTIVE LIGHTING & ELECTRIC FARRELL & ASSOCIATES FEDEX FIERKO, SERGIO D		15,807.12 730.00 1,890.00 17,578.50 2,545.95 338.82 467.41 87.26 236.62 3,324.96	07-MAY-14 13-MAY-14 05-MAY-14 08-MAY-14 06-MAY-14 06-MAY-14 02-MAY-14 05-MAY-14 12-MAY-14	15,807.12 730.00 1,890.00 17,578.50 2,545.95 338.82 467.41 87.26 236.62 3,324.96	Reconciled Reconciled Reconciled Reconciled Reconciled Reconciled Reconciled Reconciled
Payment Document 348260 348261 348262 348265 348265 348266 348266 348266 348268 348268 348269 348269 348270	t : IRWD CHE	01-MAY-14 01-MAY-14 01-MAY-14 01-MAY-14 01-MAY-14 01-MAY-14 01-MAY-14 01-MAY-14 01-MAY-14 01-MAY-14	DELL MARKETING LP ELECTRABOND EMA INC ENVIRON INTERNATIONAL CORP. ENVIRONMENTAL EXPRESS INC ENVIRONMENTAL RESOURCE ASSOCIATES EXECUTIVE LIGHTING & ELECTRIC FARRELL & ASSOCIATES FEDEX FIERRO, SERGIO D FIRE EXTINGUISHING		15,807.12 730.00 1,890.00 17,578.50 2,545.95 338.82 467.41 87.26 236.62	07-MAY-14 13-MAY-14 05-MAY-14 08-MAY-14 06-MAY-14 06-MAY-14 02-MAY-14 05-MAY-14 12-MAY-14	15,807.12 730.00 1,890.00 17,578.50 2,545.95 338.82 467.41 87.26 236.62 3,324.96	Reconciled Reconciled Reconciled Reconciled Reconciled Reconciled Reconciled Reconciled
Payment Document 948260 948261 948262 948263 948265 948265 948266 948266 948267 948269 948270 948271 948272	t : IRWD CHE	01-MAY-14 01-MAY-14 01-MAY-14 01-MAY-14 01-MAY-14 01-MAY-14 01-MAY-14 01-MAY-14 01-MAY-14 01-MAY-14 01-MAY-14 01-MAY-14	DELL MARKETING LP ELECTRABOND EMA INC ENVIRON INTERNATIONAL CORP. ENVIRONMENTAL EXPRESS INC ENVIRONMENTAL RESOURCE ASSOCIATES EXECUTIVE LIGHTING & ELECTRIC FARRELL & ASSOCIATES FEDEX FIERRO, SERGIO D FIRE EXTINGUISHING SAFETY & SERVICE FIRST CHOICE SERVICES		15,807.12 730.00 1,890.00 17,578.50 2,545.95 338.82 467.41 87.26 236.62 3,324.96 541.19 273.00	07-MAY-14 13-MAY-14 05-MAY-14 08-MAY-14 06-MAY-14 06-MAY-14 02-MAY-14 05-MAY-14 05-MAY-14 06-MAY-14 06-MAY-14	15,007.12 730.00 1,890.00 17,578.50 2,545.95 338.82 467.41 87.26 236.62 3,324.96 541.19 273.00	Reconciled Reconciled Reconciled Reconciled Reconciled Reconciled Reconciled Reconciled Reconciled Reconciled
Payment Document 148260 148261 148262 148263 148265 148265 148266 148266 148268 148268 148268 148268 148269 148270 148271 148272 148273	t : IRWD CHE	01-MAY-14 01-MAY-14 01-MAY-14 01-MAY-14 01-MAY-14 01-MAY-14 01-MAY-14 01-MAY-14 01-MAY-14 01-MAY-14 01-MAY-14 01-MAY-14 01-MAY-14 01-MAY-14	DELL MARKETING LP ELECTRABOND EMA INC ENVIRON INTERNATIONAL CORP. ENVIRONMENTAL EXPRESS INC ENVIRONMENTAL RESOURCE ASSOCIATES EXECUTIVE LIGHTING & ELECTRIC FARRELL & ASSOCIATES FEDEX FIERRO, SERGIO D FIRE EXTINGUISHING SAFETY & SERVICE FIRST CHOICE SERVICES		15,807.12 730.00 1,890.00 17,578.50 2,545.95 338.82 467.41 87.26 236.62 3,324.96 541.19 273.00 311.25	07-MAY-14 13-MAY-14 05-MAY-14 08-MAY-14 06-MAY-14 06-MAY-14 02-MAY-14 05-MAY-14 05-MAY-14 06-MAY-14 06-MAY-14	15,007.12 730.00 1,890.00 17,578.50 2,545.95 338.82 467.41 87.26 236.62 3,324.96 541.19 273.00	Reconciled Reconciled Reconciled Reconciled Reconciled Reconciled Reconciled Reconciled Reconciled Reconciled Reconciled Reconciled
	t : IRWD CHE	01-MAY-14 01-MAY-14 01-MAY-14 01-MAY-14 01-MAY-14 01-MAY-14 01-MAY-14 01-MAY-14 01-MAY-14 01-MAY-14 01-MAY-14 01-MAY-14 01-MAY-14	DELL MARKETING LP ELECTRABOND EMA INC ENVIRON INTERNATIONAL CORP. ENVIRONMENTAL EXPRESS INC ENVIRONMENTAL RESOURCE ASSOCIATES EXECUTIVE LIGHTING & ELECTRIC FARRELL & ASSOCIATES FEDEX FIERG, SERGIO D FIRE EXTINGUISHING SAFETY & SERVICE FISSERV		15,807.12 730.00 1,890.00 17,578.50 2,545.95 338.82 467.41 87.26 236.62 3,324.96 541.19 273.00	07-MAY-14 13-MAY-14 05-MAY-14 08-MAY-14 06-MAY-14 06-MAY-14 02-MAY-14 05-MAY-14 05-MAY-14 06-MAY-14 06-MAY-14	15,007.12 730.00 1,890.00 17,578.50 2,545.95 338.02 467.41 87.26 236.62 3,324.96 541.19	Reconciled Reconciled Reconciled Reconciled Reconciled Reconciled Reconciled Reconciled Reconciled Reconciled

https://oprap1.irwd.com:4443/OA_CGI/FNDWRR.exe?temp_id=764552539

		EXTERMINATING INC				
348277	01-MAY-14	GANAHL LUMBER CO.	111.96	06-MAY-14	111.96	Reconciled
348278	01-MAY-14	GLOBALSTAR INC	212.12	05-MAY-14	212.12	Reconciled
348279	01-MAY-14	GRAINGER	387.63	05-MAY-14	387.63	Reconciled
348280	01-MAY-14	GRAYBAR ELECTRIC	1,614.27	05-MAY-14	1,614.27	Reconciled
		COMPANY				
348281	01-MAY-14	GRIFFIN DEWATERING	683.19	05-MAY-14	683.19	Reconciled
		CORPORATION				
348282	01-MAY-14	H20 INNOVATION USA	8,578.44	09-MAY-14	8,578.44	Reconciled
		INC				
348283	01-MAY-14	HACH COMPANY	445.19	05-MAY-14	445.19	Reconciled
348284	01-MAY-14	HARDY & HARPER INC	21,240.00	07-MAY-14	21,240.00	Reconciled
348285	01-MAY-14	HILL BROTHERS	11,840.78	07-MAY-14	11,840.78	Reconciled
		CHEMICAL COMPANY				
348286	01-MAY-14	HOME DEPOT USA INC	22.54	06-MAY-14	22.54	Reconciled
348287	01-MAY-14	II FUELS INC	34,331.47	06-MAY-14	34,331.47	Reconciled
348288	01-MAY-14	INDUSTRIAL METAL	394.27	05-MAY-14	394.27	Reconciled
		SUPPLY CO				

IRWD Ledger Payment Register For 01-MAY-14 To 31-MAY-14 Report Date: 30-MAY-2014 15:19 BANK: Bank of America N.A. Branch: Los Angeles Account: Checking AP and PR Page: 3 Bank Account Currency: USD (US Dollar) Payment Currency: USD (US Dollar) Payment Type: All Display Supplier Address: No

Payment Number Sequence Num		Supplier Name		Payment Amount		Cleared Amount	Status
Payment Document : IRWD CH	IECK						
348289	01-MAY-14	INTERNAL REVENUE SERVICE		100.00	07-MAY-14	100.00	Reconciled
348290	01-MAY-14			11,000.00	09-MAY-14	11,000.00	Reconciled
348291	01-MAY-14	IRVINE COMMUNITY DEVELOPMENT COMPANY LLC		563,334.89	09-MAY-14	563,334.89	Reconciled
348292	01-MAY-14	IRVINE PIPE & SUPPLY INC		1,216.00	02-MAY-14	1,216.00	Reconciled
348293	01-MAY-14	IRWD EMPLOYEE ASSOCIATION		680.00	13-MAY-14	680.00	Reconciled
348294	01-MAY-14	IRWD-PETTY CASH CUSTODIAN		892.02	02-MAY-14	892.02	Reconciled
348295	01-MAY-14	JOHN G. ALEVIZOS D.O. INC.		25.00	06-MAY-14	25.00	Reconciled
348296	01-MAY-14	KAZARIANS & ASSOCIATES, INC.		1,637.00	06-MAY-14	1,637.00	Reconciled
348297	01-MAY-14	KELLY SERVICES INC		283.40	05-MAY-14	283.40	Reconciled
348298		KENT & AMY DAHLBERG		4,184.30	05-MAY-14	4,184.30	Reconciled
348299	01-MAY-14	KOELLER NEBEKER CARLSON & HALUCK, LLP		19,408.55	07-MAY-14	19,408.55	Reconciled
348300	01-MAY-14	KS DIRECT LLC		2,033.64	02-MAY-14	2,033.64	Reconciled
348301	01-MAY-14	LAGUNA BEACH COUNTY WATER DISTRICT		13,703.19	08-MAY-14	13,703.19	Reconciled
348302	01-MAY-14	LCS TECHNOLOGIES, INC.		19,625.00	07-MAY-14	19,625.00	Reconciled
348303	01-MAY-14	LUBRICATION ENGINEERS, INC.		653,29	05-MAY-14	653.29	Reconciled
348304	01-MAY-14	MC MASTER CARR SUPPLY CO		417.82	05-MAY-14	417.82	Reconciled
348305	01-MAY-14	MERCURY INSURANCE		13,264.01			Negotiable
348306	01-MAY-14	MOODY'S INVESTORS SERVICE INC		7,000.00	08-MAY-14	7,000.00	Reconciled
348307	01-MAY-14	MUNICIPAL WATER DISTRICT OF ORANGE COUNTY		75.00	05-MAY-14	75.00	Reconciled
348308	01-MAY-14	MUTUAL PROPANE		107.14	05-MAY-14	107.14	Reconciled
348309	01-MAY-14	NATIONAL READY MIXED CONCRETE CO		442.32	05-MAY-14	442.32	Reconciled
348310	01-MAY-14			788.95	07-MAY-14	788.95	Reconciled
348311	01-MAY-14	OLIN CORPORATION		11,291.55	09-MAY-14	11,291.55	Reconciled
IRWD Ledger	14		enister For	01-MAY-14 To		Report Date: 30-	
BANK: Bank of America N.A.	Brond	h : Los Angeles		Account: Checki		Page:	4
BANK: Bank Of America N.A. Bank Account Currency:					ency: USD (U		4
Payment Type: All	55D (05 I	ottat 1	Displa	y Supplier Add			

	Sequence Num Date 	Supplier Name	Site 	Payment Amount	Cleared Date	Cleared Amount	Status
348312	01-MAY-14	ORANGE COUNTY AUTO PARTS CO		559.38	02-MAY-14	559,38	Reconciled
348313	01-MAY-14	ORANGE COUNTY FIRE		353,00	06-MAY-14	353.00	Reconciled
348314	01-MAY-14	ORANGE COUNTY TREASURER		176.00	02-MAY-14	176.00	Reconciled
348315	01-MAY-14	PACIFIC GAS AND ELECTRIC COMPANY		18.56	05-MAY-14	18.56	Reconciled
348316	01-MAY-14	PACIFIC PARTS & CONTROLS INC		545.87	05-MAY-14	545.87	Reconciled

https://oprap1.irwd.com:4443/OA_CGI/FNDWRR.exe?temp_id=764552539

348317	01-MAY-14	PARKHOUSE TIRE INC	1,27	6.71	06-MAY-14	1,276,71	Reconciled
348318	01-MAY-14	PARKWAY LAWNMOWER SHOP	13	8.54	05-MAY-14	138.54	Reconciled
348319	01-MAY-14	PARMA	10	0.00	19-MAY-14	100.00	Reconciled
348320	01-MAY-14	PAUL E BRADLEY INC	3,15	0.00	08-MAY-14	3,150.00	Reconciled
348321	01-MAY-14	PERS LONG TERM CARE	73	18.95	07-MAY-14	738.95	Reconciled
348322	01-MAY-14	PILLSBURY WINTHROP SHAW PITTMAN LLP	3,41	1.00	05-MAY-14	3,411.00	Reconciled
348323	01-MAY-14	PMC ENGINEERING LLC.	74	3.33	05-MAY-14	743.33	Reconciled
348324	01-MAY-14	POWER DESIGN	7,05	6.72	08-MAY-14	7,056.72	Reconciled
348325	01-MAY-14	PRO GROWERS INC	10,30	4.71	13-MAY-14	10,304.71	Reconciled
348326	01-MAY-14	PURCO FLEET SERVICES, INC.	10	15.00	06-MAY-14	105.00	Reconciled
348327	01-MAY-14	RAINBOW NUT & BOLT INC	45	3.82	05-MAY-14	453.82	Reconciled
348328	01-MAY-14	RICHARD C SLADE & ASSOCIATES LLC	2,91	2.00	15-MAY-14	2,912.00	Reconciled
348329	01-MAY-14	RITE AID PHARMACY	2	0.00	07-MAY-14	20.00	Reconciled
348330	01-MAY-14	RRM DESIGN GROUP	6,87	0.00	07-MAY-14	6,870.00	Reconciled
348331	01-MAY-14	SAFECO INSURANCE COMPANY OF AMERICA		0.10			Negotiable
348332	01-MAY-14	SANTA MARGARITA FORD	1,66	3.14	05-MAY-14	1,663.14	Reconciled
348333	01-MAY-14	SHAMROCK SUPPLY CO INC	2,00	2.78	02-MAY-14	2,002.78	Reconciled
348334	01-MAY-14	SOUTHERN CALIFORNIA EDISON COMPANY	138,45	5.66	05-MAY-14	138,455.66	Reconciled
340335	01-MAY-14	SOUTHERN CALIFORNIA SECURITY CENTER, INC.	21	5.48	09-MAY-14	215.48	Reconciled
348336	01-MAY-14	SS MECHANICAL CORPORATION	2,56	2.50	05-MAY-14	2,562.50	Reconciled
IRWD Ledger			Register For 01-MAY-1	4 To 3	31-MAY-14	Report Date: 30-	MAY-2014 15:19
BANK: Bank of America N.A.	Branc	h : Los Angeles			ng AP and PR	Page:	5
Bank Account Currency:	USD (US D	ollar)			ncy: USD (US		
Payment Type: All			Display Supplie			·	

Display	Supplier	Address:	No	
---------	----------	----------	----	--

yment Number S	Sequence Num Date	Supplier Name Site	Payment Amount	Cleared Date	Cleared Amount	Statu
	t : IRWD CHECK					
48337	01-MAY-14	SS MECHANICAL CORPORATION	48,687.50	07-MAY-14	48,687.50	Reconciled
48338	01-MAY-14	STAR BRITE BUILDING MAINTENANCE INC	11,963.75	07-MAY-14	11,963.75	Reconciled
48339	01-MAY-14	STATE FARM INSURANCE	1,612.45			Negotiable
48340	01-MAY-14	SUPERIOR WATER TECHNOLOGIES	6,901.20	08-MAY-14	6,901.20	Reconciled
48341	01-MAY-14	T AND S LARSEN MAINTENANCE	400.00	05-MAY-14	400.00	Reconciled
48342	01-MAY-14	THE NEW HOME COMPANY	820.01			Negotiable
48343	01-MAY-14	THYS SENKRUPP ELEVATOR	162.89	05-MAY-14	162.89	Reconciled
48344	01-MAY-14	TIC-IPG-COMMON	690,37	09-MAY-14	690.37	Reconciled
48345	01-MAY-14	TROPICAL PLAZA NURSERY INC	40,125.55	06-MAY-14	40,125.55	Reconciled
48346	01-MAY-14	TRUCPARCO	710.05	08-MAY-14	710.05	Reconciled
48347	01-MAY-14	TRUGREEN LANDCARE	18,800.00	07-MAY-14	18,800.00	Reconciled
48348	01-MAY-14	ULTRA SCIENTIFIC	233.05	06-MAY-14	233.05	Reconciled
48349	01-MAY-14	UNITED PARCEL SERVICE INC	36.45	05-MAY-14	36.45	Reconciled
48350	01-MAY-14	URS CORPORATION	28,683.01	08-MAY-14	28,683.01	Reconciled
48351	01-MAY-14	US BANK NAT'L ASSOCIATION NORTH DAKOTA	43,943.13	12-MAY-14	43,943.13	Reconciled
48352	01-MAY-14	USA BLUEBOOK	1,062.21	05-MAY-14	1,062.21	Reconciled
48353	01-MAY-14	VA CONSULTING, INC	6,655.00	06-MAY-14	6,655.00	Reconciled
48354		VA CONSULTING, INC	5,390.00	06-MAY-14	5,390.00	Reconciled
48355	01-MAY-14	VANCIU ELECTRIC INC	7,200.00	07-MAY-14	7,200.00	Reconciled
48356	01-MAY-14	VERIZON CALIFORNIA INC	148.00	07-MAY-14	148.00	Reconciled
48357	01-MAY-14	VERIZON WIRELESS SERVICES LLC	6,379.70	12-MAY-14	6,379.70	Reconciled
48358	01-MAY-14	WAXIE'S ENTERPRISES, INC	208.81	05-MAY-14	208.81	Reconciled
48359	01-MAY-14	WECK LABORATORIES	225.00	02-MAY-14	225.00	Reconciled
48360	01-MAY-14	Jones, Morgan HOME	55.00			Negotiable
48361	02-MAY-14	Dillhoefer, Edwin HOME J (Ed)	274.29	05-MAY-14	274.29	Reconciled

Account: Checking AP and PR Page: Payment Currency: USD (US Dollar) Display Supplier Address: No BANK: Bank of America N.A. Branch : Los Angeles Bank Account Currency: USD (US Dollar) Payment Type: All 6

	Sequence Num Date					Cleared Amount	Status
	ent : IRWD CHECK						
348362	02-MAY-14	SOUTH COAST AIR QUALITY MANAGEMENT DISTRICT		1,356.24	05-MAY-14	1,356.24	Reconciled
348363	02-MAY-14	SOUTH COAST AIR QUALITY MANAGEMENT DISTRICT		118.94	05-MAY-14	118.94	Reconciled
348364	02-MAY-14	ALSTON & BIRD LLP		2,772.22	06-MAY-14	2,772.22	Reconciled
348365		BELL, CHERYL N		29.59	12-MAY-14		Reconciled
348366		CALIFORNIA BARRICADE INC		3,050.00	07-MAY-14		Reconciled
348367	02-MAY-14	CHALASANI, KIRAN		26.58 34.82 102.46	19-MAY-14	26.58	Reconciled
348368	02-MAY-14	CHEN, CHIN FING		34.82	08-MAY-14	34.82	Reconciled
348369		CHO, YOON SUN		102.46	15-MAY-14		Reconciled
348370		CONDITION MONITORING		5,060.50			Reconciled
		SERVICES INC		10 500 05			
348371 348372		CONEYBEARE INC DANIELIAN		13,522.25 1,165.20			Reconciled Reconciled
348373	02-MAY-14	ASSOCIATES DECKSIDE POOL SERVICE		754.62	05-MAY-14	754.62	Reconciled
348374	02-MAY-14	DOOSTZADEH, DAVOOL	, ,	29.16	13-MAY-14	29.16	Reconciled
348375		FIRE EXTINGUISHING SAFETY & SERVICE		557.99	06-MAY-14	557.99	Reconciled
348376	02-MAY-14	GLEASON, SCOTT		17,77			Negotiable
348377	02-MAY-14			285.77	05-MAY-14	285.77	Reconciled
348378		GRAVES, DAVID		43.25			Reconciled
348379		HAMEL, MARK		66,76			Reconciled
348380		HAMROCK, TAMMY		24.43			
							Reconciled
348381		HAYEK, SCOTT		60.67	06-MAY-14		Reconciled
348382		HICKS, MARK		31.84	28-MAY-14		Reconciled
348383		HILL BROTHERS CHEMICAL COMPANY		3,344.20	05-MAY-14	,	Reconciled
348384 348385		IRVINE PIPE & SUPPLY INC JENKINS, JEANNIE		316.99 36.78	05-MAY-14 12-MAY-14		Reconciled
348386		JOHN G. ALEVIZOS		170.00	06-MAY-14		Reconciled Reconciled
348387		D.O. INC. KANNO, ATSUSHI KELLY SERVICES INC KIM, JINSOOK KIM, KYOSEONG LBA/PPF IND TOWNE		5 897 10	10-MAY-14		Reconciled
348388	02-MAY-14	KELLY SERVICES INC		3 021 51	05-MAY-14	5,897.10 3,921.51	Reconciled
348389	02-MAY-14	KIM JINSOOK		15.00	06-MAY-14	15.00	Reconciled
348390	02-MAY-14	KIM, UINSOOK		10.00	00-MAI-14	44.53	
348391	02-MAI-14 02-MAY-14	LBA/PPF IND TOWNE CTR DR LLC		44.53	08-MAY-14	44.53	Reconciled Negotiable
348392	02-MAY-14	LEE, MELODY		37.84			Negotiable
348393		LENNAR HOMES		57.71	13-MAY-14	57.71	Reconciled
IRWD Ledger			Register	For 01-MAY-14 To	31-MAY-14	Report Date: 30	
BANK: Bank of i	America N A Brand	th . Los Angeles	Regibter	Account: Check	ing AP and	PP Page:	7
Bank Accor	unt Currency: HSD / HS I	llar)		Barmont Curry	ang Ar ang .	(IE Dollar)	/
Payment	America N.A. Brand unt Currency: USD (US I Type: All	Julian /	Di	splay Supplier Add:	ress: No	(US DOTTAL /	
					Cleared		
	Sequence Num Date	Supplier Name	Site	Payment Amount	Date	Cleared Amount	Status
-	ent : IRWD CHECK						
348394		LETZ, NICOLE			05-MAY-14		Reconciled
348395	02-MAY-14			32.61			Reconciled
348396	02-MAY-14	LI. YANG		15.00	15-MAY-14	15.00	Reconciled

	10394	02-1441-14	LEIZ, NICOLE	22.50	00-1141-14	22.30	Reconcised
34	18395	02-MAY-14	LI, HUI	32.61	05-MAY-14	32.61	Reconciled
34	18396	02-MAY-14	LI, YANG	15.00	15-MAY-14	15.00	Reconciled
34	18397	02-MAY-14	LIN, MINGTING	75.76			Negotiable
34	18398	02-MAY-14	LIN, QILING	36.10			Negotiable
34	18399	02-MAY-14	LITMAN, CARINA	48.75	06-MAY-14	48.75	Reconciled
34	18400	02-MAY-14	MC MASTER CARR	2,339.11	05-MAY-14	2,339.11	Reconciled
			SUPPLY CO				
34	8401	02-MAY-14	MIGLIORE, RENEE	40.92	05-MAY-14	40.92	Reconciled
34	18402	02-MAY-14	MILLER, WENDY	23.79	22-MAY-14	23.79	Reconciled
34	18403	02-MAY-14	MIRANDA, DANIEL	23.33	09-MAY-14	23.33	Reconciled
34	8404	02-MAY-14	MISCOWATER	1,882.24	19-MAY-14	1,882.24	Reconciled
34	18405	02-MAY-14	MITCHELL, SEAN	67.76	07-MAY-14	67.76	Reconciled
34	18406	02-MAY-14	MSC INDUSTRIAL	555.42	08-MAY-14	555.42	Reconciled
			SUPPLY CO				
34	18407	02-MAY-14	MUNICIPAL WATER	2,095.50	05-MAY-14	2,095.50	Reconciled
			DISTRICT OF ORANGE				
			COUNTY				
34	18408	02-MAY-14	NEWAGE INDUSTRIES	700.39	06-MAY-14	700.39	Reconciled
			INC				
34	18409	02-MAY-14	NGUYEN, JOHN	1,466.87	05-MAY-14	1,466.87	Reconciled
34	8410	02-MAY-14	NGUYEN, PHI T	920.18	09-MAY-14	920.18	Reconciled
34	8411	02-MAY-14	ON ASSIGNMENT LAB	1,120.32	05-MAY-14	1,120.32	Reconciled
			SUPPORT				
34	8412	02-MAY-14	PAYNE & FEARS LLP	1,081.25	05-MAY-14	1,081.25	Reconciled
34	8413	02-MAY-14	PEARPOINT	229.04	06-MAY-14	229.04	Reconciled
34	8414	02-MAY-14	PILLSBURY WINTHROP	6,368.00	08-MAY-14	6,368.00	Reconciled
			SHAW PITTMAN LLP				
34	18415	02-MAY-14	PRESCOTT, LOUISE	23.51	09-MAY-14	23.51	Reconciled
34	18416	02-MAY-14	QUICK, STEVEN	124.05	06-MAY-14	124.05	Reconciled
34	18417	02-MAY-14	RAITZ, CLIFF	91.88	16-MAY-14	91.88	Reconciled

https://oprap1.irwd.com:4443/OA_CGI/FNDWRR.exe?temp_id=764552539

348418	02-MAY-14	RICHARD PETTY DRIVING EXPERIENCE	1	948.34	08-MAY-14	948.34	Reconciled
348419	02-MAY-14	ROH, FRANK		3.93			Negotiable
348420	02-MAY-14	RPT PROPERTIES		50.97	07-MAY-14	50.97	Reconciled
348421	02-MAY-14	SAUL, MICHAEL		54.63			Negotiable
348422	02-MAY-14	SHARE, SHAREY		5.17	05-MAY-14	5,17	Reconciled
348423	02-MAY-14	STANTEC CONSULTING	J	5,596.40	08-MAY-14	5,596.40	Reconciled
		SERVICES INC.					
348424	02-MAY-14	STEELE, BRIAN		38.34	05-MAY-14	38.34	Reconciled
348425	02-MAY-14	SUPREMO-ESTOQUE,		91.07	06-MAY-14	91.07	Reconciled
		ELAINE					
348426	02-MAY-14	TELEDYNE ISCO,		7,492.88	12-MAY-14	7,492.88	Reconciled
		INC.					
348427	02-MAY-14	TROPICAL PLAZA		1,602.45	05-MAY-14	1,602.45	Reconciled
		NURSERY INC					
IRWD Ledger		Payment	Register For	01-MAY-14 To	31-MAY-14	Report Date: 30-	MAY-2014 15:19
BANK: Bank of America N.A.	Branc	h : Los Angeles		Account: Check	ing AP and PR	Page:	8
Bank Account Currency;	USD (US D	ollar)		Payment Curr	ency: USD (U	JS Dollar)	
Payment Type: All			Displa	y Supplier Add	ress: No		

Payment Number Sequence Nu		Supplier Name				Cleared Amount	Status
Payment Document : IRWD C				· ·			
348428	02-MAY-14	UNITED PARCEL SERVICE INC		31.53	06-MAY-14	31.53	Reconciled
348429	02-MAY-14			670.79	06-MAY-14	670.79	Reconciled
348430	02-MAY-14	WESTERN NATIONAL CONTRACTORS		792.05			Negotiable
348431	02-MAY-14	YUNG, GARY		58.96			Negotiable
348432	08-MAY-14	SOUTHERN CALIFORNIA EDISON COMPANY	ROSEMEAD 1	2,417.03	13-MAY-14	2,417.03	Reconciled
348433	08-MAY-14	K AND K CONSTRUCTION	PURCHASE	2,300.00	08-MAY-14	2,300.00	Reconciled
348434	08-MAY-14	Mossbarger, Anthony J (Tony)		42.34	08-MAY-14	42.34	Reconciled
348435	08-MAY-14	Lin, Eileen (Eileen)		1,295.00	09-MAY-14	1,295.00	Reconciled
348436	08-MAY-14	Duarte, Elizabeth (Elizabeth)		15.68	12-MAY-14	15.68	Reconciled
348437	08-MAY-14	Garza, Gaspar		340.00	12-MAY-14	340.00	Reconciled
348438	08-MAY-14	Sanchez, Hector A (Hector)		200.00			Negotiable
348439	08-MAY-14	Moeder, Jacob J (Jacob)		115.00	09-MAY-14	115.00	Reconciled
348440	08-MAY-14	Pan, Jenny W (Jenny)		12.32			Negotiable
348441	08-MAY-14	Burton, Kevin L (Kevin)		115.00	08-MAY-14	115.00	Reconciled
348442		Bonkowski, Leslie A (Leslie)		195.39	09-MAY-14	195.39	Reconciled
348443	08-MAY-14	Lewis, Lyndy R		15.68	15-MAY-14	15.68	Reconciled
348444	08-MAY-14	Cortez, Malcolm A (Malcolm)		77.28			Negotiable
348445	08-MAY-14	Matheis, Mary Aileen		244.00	12-MAY-14	244.00	Reconciled
348446	08-MAY-14	Reed, Shannon (Shannon)		189.28	12-MAY-14	189.28	Reconciled
348447	08-MAY-14	Malloy, Steven L (Steven)		366.05	12-MAY-14	366.05	Reconciled
348448	08-MAY-14	Tegel, Zackariah ((Zack)	Ŵ	60.00	14-MAY-14	60.00	Reconciled
348449	08-MAY-14	1 STOP POOL PROS INC		646.41	16-MAY-14	646.41	Reconciled
348450	08-MAY-14	ADS LLC		27,817.00	19-MAY-14	27,817.00	Reconciled
348451	08-MAY-14	ALEXANDER CONTRAC	r	104,600.76	15-MAY-14	104,600.76	Reconciled
IRWD Ledger BANK: Bank of America N.A.	Branc	Payment h : Los Angeles	Register For	O1-MAY-14 To Account: Check:		Report Date: 30- Page:	MAY-2014 15:19 9

Bank OL AMETICA N.A. Branch : Los Angeles Bank Account Currency: USD (US Dollar) Payment Type: All Account: Checking AP and PR Page: Payment Currency: USD (US Dollar) Display Supplier Address: No

Payment Number	Sequence Num Date	Supplier Name	Site	Payment Amount	Cleared Date	Cleared Amount	Status
Payment Docum	ent : IRWD CHECK						
348452	08-MAY-14	ALPHA TRAFFIC SERVICES, INC.		520.00	16-MAY-14	520.00	Reconciled
348453	08-MAY-14	AMERICAN MESSAGING SERVICES LLC		292.82	13-MAY-14	292.82	Reconciled
348454	08-MAY-14	ANTHEM BLUE CROSS		562.26	19-MAY-14	562.26	Reconciled
348455	08-MAY-14	APCO GRAPHICS INC		173.66	12-MAY-14	173.66	Reconciled
348456	08-MAY-14	ASSOCIATION OF CALIFORNIA WATER AGENCIES/JPIA		33,855.58	16-MAY-14	33,855.58	Reconciled
348457	08-MAY-14	AT&T		2,969.37	12-MAY-14	2,969.37	Reconciled
348458	08-MAY-14	ATHENS SERVICES		12,253.06	14-MAY-14	12,253.06	Reconciled
348459	08-MAY-14	AUTOZONE PARTS, INC.		238.42	12-MAY-14	238.42	Reconciled

348460	08-MAY-14	BALLESTA, ANALIE	25.47	12-MAY-14	25.47	Reconciled
348461	08-MAY-14	BK FOUNTAIN WORKS	1,506.98	09-MAY-14	1,506.98	Reconciled
348462	08-MAY-14	BLUE, JOHN	25.40			Voided
348463	08-MAY-14	BYUN, KEVIN	60.06	23-MAY-14	60.06	Reconciled
348464	08-MAY-14	C WELLS PIPELINE MATERIALS INC	107,619.84	15-MAY-14	107,619.84	Reconciled
340465	08-MAY-14	CHO DESIGN ASSOCIATES, INC	2,500.00	12-MAY-14	2,500.00	Reconciled
348466	08-MAY-14	CITY OF IRVINE	2,107.67			Negotiable
348467	08-MAY-14	CONDITION MONITORING SERVICES INC	355.00	12-MAY-14	355,00	Reconciled
348468	08-MAY-14	CONEYBEARE INC	12,878.24	15-MAY-14	12,878.24	Reconciled
348469	08-MAY-14	CREATIVE ALLIANCE GROUP LLC	500.00	13-MAY-14	500.00	Reconciled
348470	08-MAY-14	CREDENTIAL CHECK CORPORATION	115.32	12-MAY-14	115.32	Reconciled
348471	08-MAY-14	CSMFO	60.00			Negotiable
348472	08-MAY-14	DECKER, SILLA	18.61			Negotiable
348473	08-MAY-14	EAGLE PRINT DYNAMICS	2,015.32	09-MAY-14	2,015.32	Reconciled
348474	08-MAY-14	EAST ORANGE COUNTY WATER DISTRICT	2,561.24	09-MAY-14	2,561.24	Reconciled
348475	08-MAY-14	EMPLOYEE BENEFIT SPECIALIST, INC	710.00	15-MAY-14	710.00	Reconciled
348476	08-MAY-14	EMPLOYMENT DEVELOPMENT DEPARTMENT	4,188.00	13-MAY-14	4,188.00	Reconciled
348477	08-MAY-14	EXECUTIVE LIGHTING & ELECTRIC	964,99	09-MAY-14	964.99	Reconciled
348478	08-MAY-14	EXPRESSAIR	289.90	20-MAY-14	289.90	Reconciled
348479	08-MAY-14	EXTERRAN ENERGY SOLUTIONS LP	90,836.00	16-MAY-14	90,836.00	Reconciled
IRWD Ledger		Payment Register For	01-MAY-14 To	31-MAY-14	Report Date: 30	-MAY-2014 15:19

IRWD Ledger Payment Register For 01-MAY-14 To 31-MAY-14 Report Date: 30-MAY-2014 15:19 BANK: Bank of America N.A. Branch : Los Angeles Account: Checking AP and PR Fage: 10 Bank Account Currency: USD (US Dollar) Payment Currency: USD (US Dollar) Fayment Type: All Display Supplier Address: No

ayment Number Seque	nce Num Date	Supplier Name S	ite	Payment Amount	Cleared Date	Cleared Amount	Stati
Payment Document :							
348400	08-MAY-14	FARRELL &		177.50	16-MAY-14	177.50	Reconciled
		ASSOCIATES					
348401	08-MAY-14	FEDEX		255.07	12-MAY-14		Reconciled
348482	08-MAY-14	FEDEX FERGUSON ENTERPRISES, INC. FIDELITY SECURITY		605.70	12-MAY-14	605.70	Reconciled
348483	00 100 1 4	ENTERPRISES, INC.		6 054 07			
348483	08-MAI-14	FIDELITY SECURITY LIFE INSURANCE COMPANY		6,054.27	16-MAY-14	6,054.27	Reconciled
348484	08-MAY-14	FIRST CHOICE		1,096.24	13-MAY-14	1,096.24	Reconciled
		SERVICES				1,000120	
348485		FISHER SCIENTIFIC COMPANY LLC		3,712.07	12-MAY-14	3,712.07	Reconciled
348486	08-MAY-14	FRANK, CHEN		101.64	21-MAY-14	101.64	Reconciled
348487	08-MAY-14	GANAHL LUMBER CO.		2,823.79	13-MAY-14	2,823.79	Reconciled
348488	08-MAY-14	GERTSEN, AMY		19 72	$10_{M}v_{1}$	10 72	Reconciled
348489	08-MAY-14	GRAINGER		5,062.31	19-MAY-14	5,062,31	Reconciled
348490		GRIFFIN DEWATERING CORPORATION		2,040.84	12-MAY-14	5,062.31 2,040.84	Reconcileo
348491	08-MAY-14	GUTHRIE ASSET MANAGEMENT		5,477.81	15-MAY-14	5,477.81	Reconciled
48492		HAAKER EQUIPMENT COMPANY		349.27	09-MAY-14		Reconciled
48493	08-MAY-14	HACH COMPANY		702.33	12-MAY-14	702.33	Reconciled
48494	08-MAY-14	HAYES, MATTHEW		29.51	12-MAY-14	29.51	Reconciled
48495	08-MAY-14	HACH COMPANY HAYES, MATTHEW HEWITT ASSOCIATES LLC		17,500.00	20-MAY-14	17,500.00	Reconciled
48496		HILL BROTHERS CHEMICAL COMPANY		3,878.00	09-MAY-14	3,878.00	Reconciled
348497	08-MAY-14	HOME DEPOT USA INC		981.78	13-MAY-14	981.78	Reconciled
48498		HUNSAKER &		2,520.00			Reconciled
48499		ASSOCIATES IRVINE HYDRO-SCAPE PRODUCTS INC		392.49	12-MAY-14	392.49	Reconciled
48500	08-May-14	PRODUCTS INC IMHOOF, KARIN INOUYE, CHRIS IRVINE PACIFIC, LP		80.56			Negotiable
48501	08-MAY-14	INDUVE CURIC		15.50			
48502	00-MDY-14	INCOME, CHAIN		13.50	00 MAY 14	373.69	Negotiable
48503	08-MAY-14	IRVINE FACIFIC, HF IRVINE FIPE & SUPPLY INC		373.69 146.00	09-MAY-14	146.80	Reconcileo Reconcileo
48504	08-MAX-14	JANG, JAMES		27.74			No
48505		JCI JONES CHEMICALS INC		5,505.50	12-MAY-14	5,505.50	Negotiable Reconciled
48506		JOHN G. ALEVIZOS		225.00	13-MAY-14		Reconciled
48507	08-MAY-14	D.O. INC. KELLY SERVICES INC KIM, SHAWN KIMBALL MIDWEST Payment Re		1,426,00	12-MAY-14	1,426 00	Reconciled
48508	08-MAY-14	KTM. SHAWN		1,929,27	15-MAY-14	1,929,27	Reconciled
48509	08-MAY-14	KIMBALL MIDWEST		2,211 70	15-MAY-14	2,211.70	Reconciled
WD Ledger	00 mm1-14	Daimont Do	dietor For	2,211.70 01-MAY-14 To Account: Checki	1J-MAY-14	2,211.70 Report Date: 30-	
ANK: Bapk of Amoria	NA Prope	h : Los Angeles	gibler for	Decoupt. Charles	DT MAI-14	Report Date: 30-	
Dople Decourt Co	a M.A. Branc	n : nos Augeres		ACCOUNT: CHECK	ing Ar and PR	Page: 1	1
Payment Type:	rrency: usb (US b	ollar)		Payment Curre y Supplier Add		us pollar)	

D-6

			Payment Amount		Cleared Amount	Statu
Payment Document : IR						
348510	08-MAY-14	KLEINFELDER WEST	20,050.85	15-MAY-14	20,050.85	Reconciled
		INC				
348511		LEE & RO, INC.	7,249.46	14-MAY-14	7,249.46	Reconciled
348512		LEE, CHIU-HUA	15.00			Negotiable
348513		LEE, WEI-JEN	12.42	29-MAY-14	12.42	Reconciled
348514	08-MAY-14	LEIGHTON CONSULTING, INC.	982.00	09-MAY-14	982.00	Reconciled
348515	08-MAY-14	LEWIS OPERATING CORP	800.00	14-MAY-14	800.00	Reconciled
348516	08-MAY-14	LU'S LIGHTHOUSE, INC.	1,344.59	12-MAY-14	1,344.59	Reconciled
348517	08-MAY-14	MALONE, MICHAEL	12.15			Negotiable
348518	08-MAY-14	MARVIN GARDENS LLC	185.76	09-MAY-14	185.76	Reconciled
348519	08-MAY-14	MC MASTER CARR SUPPLY CO	482.61	12-MAY-14	482.61	Reconciled
348520	08-MAY-14	MCGLOTHLIN, KEN	60.15	14-MAY-14	60.15	Reconciled
348521		MEENA, KELLY	45.99	19-MAY-14	45.99	Reconciled
348522	08-MAY-14	MR CRANE INC	2,999.80	09-MAY-14	2,999.80	Reconciled
348523	08-MAY-14	MSC INDUSTRIAL SUPPLY CO	455.69	14-MAY-14	455.69	Reconciled
348524	08-MAY-14	NATIONAL READY MIXED CONCRETE CO	1,070.20	12-MAY-14	1,070.20	Reconciled
348525	08-MAY-14	NATURES IMAGE INC	7,421.87	14-MAY-14	7,421.87	Reconciled
348526	08-MAY-14	NEWPORT BEACH CHAMBER OF COMMERCE	2,500.00	13-MAY-14	2,500.00	Reconciled
348527	08-MAY-14	NIRVANA ALONSO	60.00			Negotiable
348528		NORITSU AMERICA CORPORATION	480.00	13-MAY-14	480.00	Reconciled
348529	08-MAY-14	OLIN CORPORATION	16,861.77	16-MAY-14	16,861.77	Reconciled
348530		ONESOURCE DISTRIBUTORS LLC	5,376.25	15-MAY-14	5,376.25	Reconciled
348531	08-MAY-14	ORANGE COUNTY AUTO PARTS CO	186.73	09-MAY-14	186.73	Reconciled
348532	08-MAY-14	ORANGETREE PATIO	1,347.04	09-MAY-14	1,347.04	Reconciled
348533	08-MAY-14	OUTSOURCE TECHNICAL LLC	25,216.00	16-MAY-14	25,216.00	Reconciled
348534	08-MAY-14	PAC RIM ENGINEERING	3,750.00	15-MAY-14	3,750.00	Reconciled
348535	08-MAY-14	PACIFIC COAST BOLT	466.17	09-MAY-14	466.17	Reconciled
48536	08-MAY-14	PAPER DEPOT DOCUMENT DESTRUCTION LLC	926.00	09-MAY-14	926.00	Reconciled
348537	08-MAY-14	PARADA PAINTING INC	5,105.25	19-MAY-14	5,105.25	Reconciled
RWD Ledger			For 01-MAY-14 To	21_N7V_14	Report Date: 30-	-MAY_2014 15

Bank Account Currency: USD (US Dollar) Payment Type: All Account: Checking AP and PR Page Payment Currency: USD (US Dollar) Display Supplier Address: No

Payment Number	Sequence Num Date		ite Payment Amount	Cleared Date	Cleared Amount	Status
Payment Docur	ment : IRWD CHECK					
348538	08-MAY-14	PARKHOUSE TIRE INC	3,752.09	12-MAY-14	3,752.09	Reconciled
348539	08-MAY-14	PAULUS ENGINEERING INC	16,242.52	14-MAY-14	16,242.52	Reconciled
348540	08-MAY-14	PEARPOINT	4,617.13	12-MAY-14	4,617.13	Reconciled
348541	08-MAY-14	PINE ENVIRONMENTAL SERVICES LLC	11,544.29	16-MAY-14	11,544.29	Reconciled
348542	08-MAY-14	PONTON INDUSTRIES INC	6,906.95	16-MAY-14	6,906.95	Reconciled
348543	08-MAY-14	POWER DESIGN	7,504.69	19-MAY-14	7,504.69	Reconciled
348544	08-MAY-14	PRAXAIR DISTRIBUTION INC	1,111.76	12-MAY-14	1,111.76	Reconciled
348545	08-MAY-14	PRINCIPAL LIFE INSURANCE	26,717.72	16-MAY-14	26,717.72	Reconciled
348546	08-MAY-14	PROPERTIES KB	36.16	23-MAY-14	36,16	Reconciled
348547	08-MAY-14	PSOMAS	2,117.00	12-MAY-14	2,117.00	Reconciled
348548	08-MAY-14	PTI SAND & GRAVEL INC	484.05	13-MAY-14	484.05	Reconciled
348549	08-MAY-14	RAINBOW DISPOSAL CO INC	506.33	09-MAY-14	506.33	Reconciled
348550	08-MAY-14	REACH EMPLOYEE ASSISTANCE INC	870.80	28-MAY-14	870.80	Reconciled
348551	08-MAY-14	READY, ROBERT	29,25	21-MAY-14	29.25	Reconciled
348552	08-MAY-14	REAL GREEN INC.	28,560.00	15-MAY-14	28,560.00	Reconciled
348553	08-MAY-14	RESOLUTE CONTRACTORS INC	535.00	09-MAY-14	535.00	Reconciled
348554	08-MAY-14	RYAN HERCO PRODUCTS CORP	2,262.49	12-MAY-14	2,262.49	Reconciled
348555	08-MAY-14		250.93	09-MAY-14	250.93	Reconciled
348556	08-MAY-14		169.16	12-MAY-14	169.16	Reconciled
348557	08-MAY-14	SCHWARTZ, JOSHUA	37.27	29-MAY-14	37.27	Reconciled

348558	08-MAY-14	SECURTEC DISTRICT PATROL INC	10,800.00	16-MAY-14	10,800.00	Reconciled
348559	08-MAY-14	SIGNATURE CONTROL SYSTEMS INC	72.25	13-MAY-14	72.25	Reconciled
348560	08-MAY-14	SIMI VALLEY LANDFILL AND RECYCLING CENTER	684.64	14-MAY-14	684.64	Reconciled
348561	08-MAY-14	SOUTH BAY FOUNDRY, INC	5,400.00	15-MAY-14	5,400.00	Reconciled
348562	08-MAY-14	SOUTH COAST WATER DISTRICT	2,582.50	12-MAY-14	2,582.50	Reconciled
348563	08-MAY-14	SOUTHERN CALIFORNIA EDISON COMPANY	9,140.72	14-MAY-14	9,140.72	Reconciled

 IRWD Ledger
 Payment Register For 01-MAY-14 To 31-MAY-14 Report Date: 30-MAY-2014 15:19

 BANK: Bank of America N.A.
 Branch : Los Angeles
 Account: Checking AP and PR
 Page: 13

 Bank Account Currency: USD (US Dollar)
 Payment Currency: USD (US Dollar)
 Payment Currency: USD (US Dollar)

 Payment Type: All
 Display Supplier Address: No

ayment Number Sequence Nu	n Date	Supplier Name	Site P	ayment Amount	Cleared Date	Cleared Amount	Stati
Payment Document : IRWD Ch							
348564	08-MAY-14	SOUTHERN		405 015 91	09-MAY-14	405,015.91	Reconciled
		CALIFORNIA EDISON COMPANY		,		100,010.01	Reconcilica
348565	08-MAY-14	SOUTHERN COUNTIES LUBRICANTS LLC		1,506.55	12-MAY-14	1,506.55	Reconciled
348566	08-MAY-14	STERILIZER TECHNICAL		375.00	12-MAY-14	375.00	Reconciled
348567	08-MAY-14	TAIT ENVIRONMENTAL SERVICES INC		1,212.05	12-MAY-14	1,212.05	Reconciled
348568	08-MAY-14	TAYLOR MORRISON		15.00	16-MAY-14	15.00	Reconciled
348569	08-MAY-14			4,437.50	12-MAY-14	4,437.50	Reconciled
348570	08-MAY-14			13,920.00		13,920.00	Reconciled
348571	08-MAY-14			1,175.65		1,175.65	Reconciled
348572	08-MAY-14	THE NEW HOME COMPANY		28.22			Negotiable
348573	08-MAY-14	THE NEW HOME COMPANY		939.87			Negotiable
348574	08-MAY-14			1,234.94	13-MAY-14	1,234.94	Reconciled
348575	08-MAY-14			1,336.75	13-MAY-14	1,336.75	Reconciled
348576	08-MAY-14	UNITED PARCEL SERVICE INC		46.73	15-MAY-14	46.73	Reconciled
348577	08-MAY-14	UNITED STATES POSTAL SERVICE		54.95	14-MAY-14	54,95	Reconciled
348578	08-MAY-14	URS CORPORATION		20,850.00	16-MAY-14	20,850.00	Reconcileo
48579	08-MAY-14			70.93	14-MAY-14	70.93	Reconciled
48580	08-MAY-14			692.02	23-MAY-14	692.02	Reconciled
48581	08-MAY-14	VERIZON CALIFORNIA INC		259.50	14-MAY-14	259.50	Reconciled
348582	08-MAY-14	VERIZON WIRELESS SERVICES LLC		726.00	13-MAY-14	726.00	Reconciled
348583	08-MAY-14	VERTEX INC		3,620.00	12-MAY-14	3,620.00	Reconciled
48584		VWR INTERNATIONAL, LLC		114.80	12-MAY-14	114.80	Reconciled
48585	08-MAY-14	WALTERS WHOLESALE ELECTRIC		1,332.61	13-MAY-14	1,332.61	Reconciled
48586	08-MAY-14	WASTE MANAGEMENT OF ORANGE COUNTY		3,028.15	14-MAY-14	3,028.15	Reconciled
348587	08-MAY-14	WATER ENVIRONMENT FEDERATION		249.00	16-MAY-14	249.00	Reconciled
348588	08-MAY-14			924.91	12-MAY-14	924.91	Reconciled
348589	08-MAY-14	WECK LABORATORIES		500.00	09-MAY-14	500.00	Reconciled
RWD Ledger BANK: Bank of America N.A.	Branc		Register For A		31-MAY-14 ing AP and PR	Report Date: 30 Page:	-MAY-2014 15 14

 BANK: Bank of America N.A.
 Branch : Los Angeles
 Account: Checking AP and PR
 Page: 14

 Bank Account Currency: USD (US Dollar)
 Payment Currency: USD (US Dollar)
 Payment Type: All

Payment Number	Sequence Num Date	Supplier Name Site	Payment Amount	Cleared Date	Cleared Amount	Status
Payment Docu	ument : IRWD CHECK					
348590	08-MAY-14	WIRELESS WATCHDOGS, LLC	940.00	27-MAY-14	940.00	Reconciled
348591	08-MAY-14	WORKFLOWONE	2,345.88	12-MAY-14	2,345.88	Reconciled
348592	14-MAY-14	UNITED STATES POSTIRVINE OFFICE	24,580.00	20-MAY-14	24,580.00	Reconciled
348593	15-MAY-14	NASSAU, RYAN LONG BEACH	161.99	16-MAY-14	161.99	Reconciled
348594	15-MAY-14	Collazo, Carlos C (Carlos)	120.00	15-MAY-14	120.00	Reconciled
348595	15-MAY-14	King, Casey (Casey)	90.00	19-MAY-14	90.00	Reconciled
348596	15-MAY-14	Garza, Gaspar	83.75			Negotiable
348597	15-MAY-14	Lassalette, James P (Jim)	50.00	23-MAY-14	50.00	Reconciled

348598	15-MAY-14	Welch, Kelly A	183.78	15-MAY-14	183.78	Reconciled
		(Kellie)				
348599	15-MAY-14	Pfister, Ken D (Ken)	408.53	21-MAY-14	408.53	Reconciled
348600	15-MAY-14	Reed, Shannon (Shannon)	88.88	19-MAY-14	88.88	Reconciled
348601	15-MAY-14	Bonkowski, Thomas J (Thomas)	54.88	19-MAY-14	54.88	Reconciled
348602	15-MAY-14	ACRALIGHT SOLAR, LLC	12,505.00	21-MAY-14	12,505.00	Reconciled
348603	15-MAY-14	AIRGAS-WEST, INC.	176.27	19-MAY-14	176.27	Reconciled
348604	15-MAY-14	ALL AMERICAN SEWER	339.69	16-MAY-14	339.69	Reconciled
348605	15-MAY-14	ARCADIS U.S., INC.	14,820.00	22-MAY-14	14,820.00	Reconciled
348606		ARMORCAST PRODUCTS COMPANY	10,201.53	21-MAY-14	10,201.53	Reconciled
348607	15-MAY-14	ASHFORD, WALT	223.41	16-MAY-14	223,41	Reconciled
348608	15-MAY-14	AT&T	5,555.96	23-MAY-14	5,555.96	Reconciled
348609	15-MAY-14	AT&T	245,11		-	Negotiable
348610	15-MAY-14	AT&T	2,014.33	21-MAY-14	2,014.33	Reconciled
348611	15-MAY-14	AUTOZONE PARTS, INC.	24.75	19-MAY-14	24.75	Reconciled
348612	15-MAY-14	BATTERIES PLUS AND BATTERIES PLUS BULBS	460.30	27-MAY-14	460.30	Reconciled
348613	15-MAY-14	BATTERY SPECIALTIES	1,358.04	20-MAY-14	1,358.04	Reconciled
348614	15-MAY-14	BELL TOWER FLORIST & GIFTS	156.58			Negotiable
348615	15-MAY-14	BIG CANYON COAST INC	1,151.56	28-MAY-14	1,151.56	Reconciled
348616	15-MAY-14	BIGWIG MONSTER, LLC	1,200.00	16-MAY-14	1,200.00	Reconciled
IRWD Ledger		Payment Registe	er For 01-MAY-14 To	31-MAY-14	Report Date: 30-	-MAY-2014 15:19
BANK: Bank of Amer:	ica N.A. Branc	h : Los Angeles	Account: Check:			15
Deals Beeringh		- 1 1	Deserve to deserve	Tap (T		

BANK: Bank of America N.A. Branch : Los Angeles Bank Account Currency: USD (US Dollar) Payment Type: All Account: Checking AP and PR Pag Fayment Currency: USD (US Dollar) Display Supplier Address: No

Payment Number Sequence Num	Date	Supplier Name	Site	Payment Amount	Cleared Date	Cleared Amount	Status
Payment Document : IRWD CH							
348617		BINKERD, ANDY		214.02			Negotiable
		BIOMAGIC INC		214.02 7,472.25	20-MAY-14	7,472.25	Reconciled
348619	15-MAY-14	BRUCE NEWELL BUCCOLA LANDSCAPE		1,316.00	19-MAY-14	1,316.00	Reconciled
348620	15-MAY-14	BUCCOLA LANDSCAPE SERVICES		193.71	19-MAY-14	193.71	Reconciled
348621		BUNDITSATHEON, JEFF		52.17	20-MAY-14	52.17	Reconciled
348622	15-MAY-14	BUSH & ASSOCIATES INC		4,208.00			Negotiable
348623	15-MAY-14	C WELLS PIPELINE MATERIALS INC		112.11	20-MAY-14	112.11	Reconciled
348624	15-MAY-14	CALIFORNIA BARRICADE INC		1,592.50	19-MAY-14	1,592.50	Reconciled
348625	15-MAY-14	CANON FINANCIAL SERVICES, INC		8,422.12	22-MAY-14	8,422.12	Reconciled
348626	15-MAY-14	CANON SOLUTIONS AMERICA, INC.		4,576.88	19-MAY-14	4,576.88	Reconciled
348627	15-MAY-14	CARL WARREN & CO		2,059.11	19-MAY-14	2,059.11	Reconciled
		CDW GOVERNMENT LLC		1,856.52	20-MAY-14	1,856.52	Reconciled
		CHEM SERVICE INC.		88.20	19-MAY-14	88.20	Reconciled
		CHEN, JULIE - ACCT 16034409090		30,20	21-MAY-14		Reconciled
348631	15-MAY-14	Kessler, Christian		652,95	16-MAY-14	652.95	Reconciled
348632	15-MAY-14	CLEARINGHOUSE		548.29	20-MAY-14	548.29	Reconciled
348633	15-MAY-14	COAST PLUMBING HEATING AND AIR, INC		1,485.18	19-MAY-14	548.29 1,485.18	Reconciled
348634	15-MAY-14	COASTAL IGNITION & CONTROLS, INC		567.00	20-MAY-14	567.00	Reconciled
348635	15-MAY-14	CONEYBEARE INC		14,847.79	22-MAY-14	14,847.79	Reconciled
		CORELOGIC INC		42.00	20-MAY-14	42.00	Reconciled
348637	15-MAY-14	COUNTY CIRCUIT BREAKERS		2,052.00		2,052.00	Reconciled
348638	15-MAY-14	CR & R INCORPORATED		12.30	20-MAY-14	12.30	Reconciled
348639	15-MAY-14	D & G SIGNS		850.50	20-MAY-14	850.50	Reconciled
348640	15-MAY-14	DCSE INC		6,500.00	20-MAY-14	850.50 6,500.00	Reconciled
348641	15-MAY-14	DEE JASPAR & ASSOCIATES, INC.		1,351.05	27-MAY-14	1,351.05	Reconciled
348642	15-MAY-14	DISCOVERY SCIENCE CENTER		6,549.24	22-MAY-14	6,549.24	Reconciled
348643	15-MAY-14	EAGLE PRINT DYNAMICS		6,336.63	20-MAY-14	6,336.63	Reconciled
348644	15-MAY-14			2,572.50	16-MAY-14	2,572.50	Reconciled
IRWD Ledger		Pavment F	Register For	01-MAY-14 To	31-MAY-14	Report Date: 30-	-MAY-2014 15.19
BANK: Bank of America N.A. Bank Account Currency:		ch : Los Angeles		Account: Check:		Page: 1	L6
Payment Type: All			Displa	y Supplier Add			

Payment Number Sequence		Supplier Name	Site Pay	ment Amount	Cleared Date	Cleared Amount	Status
Payment Document : IRWD							
348645	15-MAY-14	ENVIRONMENTAL EXPRESS INC		3,900.10	20-MAY-14	3,900.10	Reconciled
348646	15-MAY-14	ENVIRONMENTAL RESOURCE ASSOCIATES		1,485.80	20-MAY-14	1,485.80	Reconciled
348647	15-MAY-14	ENVIRONMENTAL SCIENCE ASSOCIATES		24,116.60	22-MAY-14	24,116.60	Reconciled
348648	15-MAY-14	EQUIPMENT DIRECT		330.88	16-MAY-14	330.88	Reconciled
348649	15-MAY-14	EXECUTIVE LIGHTING & ELECTRIC		209,14	16-MAY-14	209.14	Reconciled
348650	15-MAY-14	FARRELL & ASSOCIATES		691.53	16-MAY-14	691.53	Reconciled
348651	15-MAY-14			317.76	21-MAY-14	317.76	Reconciled
348652	15-MAY-14	FERGUSON ENTERPRISES, INC.		4,153.68	19-MAY-14	4,153.68	Reconciled
348653	15-MAY-14	FISHER SCIENTIFIC COMPANY LLC		1,061.78	19-MAY-14	1,061.78	Reconciled
348654	15-MAY-14	FLETCHER, MONIQUE		23.48			Negotiable
348655		FRONTLINE MANAGEMENT INC		149.00	20-MAY-14	149.00	Reconciled
348656	15-MAY-14	GJ AUTOMOTIVE EQUIPMENT CO INC		742.50	16-MAY-14	742.50	Reconciled
348657	15-MAY-14	GOLDEN BELL PRODUCTS		16,575.00	21-MAY-14	16,575.00	Reconciled
348658	15-MAY-14	GOLDMAN, SACHS & CO		21,521.10	22-MAY-14	21,521.10	Reconciled
348659	15-MAY-14	GRAINGER		293.05	19-MAY-14	293.05	Reconciled
348660	15-MAY-14	GRAYBAR ELECTRIC COMPANY		4,295.65	19-MAY-14	4,295.65	Reconciled
348661	15-MAY-14	HACH COMPANY		1,922.95	19-MAY-14	1,922.95	Reconciled
348662	15-MAY-14	HAMILTON, KURT		911.59	19-MAY-14	911.59	Reconciled
348663	15-MAY-14	HARBOR ALL GLASS & MIRROR INC.		396.51	29-MAY-14	396.51	Reconciled
348664	15-MAY-14	HARMSWORTH ASSOCIATES		1,816.00	28-MAY-14	1,816.00	Reconciled
348665	15-MAY-14	HASLER		542.15	22-MAY-14	542.15	Reconciled
348666	15-MAY-14	HILL BROTHERS CHEMICAL COMPANY		14,229.05	20-MAY-14	14,229.05	Reconciled
348667	15-MAY-14	HOME DEPOT USA INC		997.06	20-MAY-14	997.06	Reconciled
348668	15-MAY-14	HORIZON TECHNOLOGY INC		185.25	19-MAY-14	185.25	Reconciled
348669	15-MAY-14	INDUSTRIAL METAL SUPPLY CO		61.42	19-MAY-14	61.42	Reconciled
348670	15-MAY-14	INTEGRATED PROCESS TECHNOLOGIES, INC.		600.00	19-MAY-14	600.00	Reconciled
IRWD Ledger			Register For 01	-MAY-14 To	31-MAY-14	Report Date: 30-	-MAY-2014 15:19
BANK: Bank of America N. Bank Account Curren		h : Los Angeles	Acc	ount: Check	ing AP and PR ency: USD (Page:	17
Payment Type: All		·		Supplier Add		· · ·	

Payment Number	Sequence Num Date	Supplier Name S	Site Payment	Amount	Cleared Date	Cleared Amount	Status
Payment Docum	ent : IRWD CHECK						
348671	15-MAY-14	INTERNAL REVENUE SERVICE		100.00	21-MAY-14	100.00	Reconciled
348672	15-MAY-14	IRVINE PIPE & SUPPLY INC		401.90	16-MAY-14	401.90	Reconciled
348673	15-MAY-14	IRWD EMPLOYEE ASSOCIATION		680.00			Negotiable
348674	15-MAY-14	IRWD-PETTY CASH CUSTODIAN	1,:	210.12	16-MAY-14	1,210.12	Reconciled
348675	15-MAY-14	JCI JONES CHEMICALS INC	2,	752.75	19-MAY-14	2,752.75	Reconcided
348676	15-MAY-14	JOHN CRANE, INC.	1,	360.38	20-MAY-14	1,360.38	Reconciled
348677	15-MAY-14	JOHN MICHAEL COVAS		138.70	19-MAY-14	138.70	Reconciled
348678	15-MAY-14	KENNEDY/JENKS CONSULTANTS INC	5,	198.75	22-MAY-14	5,198.75	Reconciled
348679	15-MAY-14	KIM, HANA		37.61	19-MAY-14	37.61	Reconciled
348680	15-MAY-14	KONECRANES INC	2,3	249.00	19-MAY-14	2,249.00	Reconciled
348681	15-MAY-14	LA HABRA FENCE COMPANY INC	1,	300.00	20-MAY-14	1,300.00	Reconciled
348682	15-MAY-14	LANCER SALES USA, INC.	1	609.44	28-MAY-14	609.44	Reconciled
348683	15-MAY-14	LEWIS BRISBOIS BISGAARD AND SMITH LLP	1,	660.00	20-MAY-14	1,660.00	Reconciled
348684	15-MAY-14	LU'S LIGHTHOUSE, INC.		417.15	20-MAY-14	417.15	Reconciled
348685	15-MAY-14	LUBRICATION ENGINEERS, INC.	1,9	950.00	20-MAY-14	1,950.00	Reconciled
348686	15-MAY-14	MAGNO, CARLO		26.74	21-MAY-14	26.74	Reconciled
348687	15-MAY-14	MARK ENTERPRISES, INC.	29,	650.00	22-MAY-14	29,650.00	Reconciled
348688	15-MAY-14	MARKET-THINK LLC	3,9	900.00	20-MAY-14	3,900.00	Reconciled
348689	15-MAY-14	MBC APPLIED	1,:	250.00	16-MAY-14	1,250.00	

		ENVIRONMENTAL SCIENCES				
348690	15-MAY-14	MC MASTER CARR SUPPLY CO	1,473.21	19-MAY-14	1,473.21	Reconciled
348691	15-MAY-14	METRO CREEKSIDE CALIFORNIA	778,93			Negotiable
348692	15-MAY-14	MEYER, GRACE	35.12			Negotiable
348693	15-MAY-14	MINCO PRODUCTS INC.	879.87	19-MAY-14	879.87	Reconciled
348694	15-MAY-14	MOODY'S INVESTORS SERVICE INC	1,500.00	19-MAY-14	1,500.00	Reconciled
348695	15-MAY-14	MOUSE GRAPHICS	180.09	20-MAY-14	180.09	Reconciled
348696	15-MAY-14	MSC INDUSTRIAL SUPPLY CO	478.06	22-MAY-14	478.06	Reconciled
IRWD Ledger		Payment Register For	01-MAY-14 To	31-MAY-14	Report Date: 30-	-MAY-2014 15:19
BANK: Bank of America N.A.	Branc	h : Los Angeles	Account: Check	ing AP and PR	-	18

rayment kegister For Ul-MAY-14 To 31-MAY-14 Report Date: 30-MAY-2014 15 BANK: Bank of America N.A. Branch: Los Angeles Account: Checking AP and PR Page: 18 Bank Account Currency: USD (US Dollar) Payment Currency: USD (US Dollar) Payment Type: All Display Supplier Address: No

Payment Number Sequence	Num Date		Site Payment Amount		Cleared Amount	Status
Payment Document : IRWI						
348697	15 - MAY-14	MUNICIPAL WATER DISTRICT OF ORANGE COUNTY	7,192.00	20-MAY-14	7,192.00	Reconciled
348698	15-MAY-14	MUTUAL PROPANE	18.00	19-MAY-14	18.00	Reconciled
348699		NATIONAL READY MIXED CONCRETE CO	697.40	19-MAY-14	697.40	Reconciled
348700	15-MAY-14	NEWAGE INDUSTRIES INC	208.89	20-MAY-14	208.89	Reconciled
348701	15-MAY-14	NINYO & MOORE	887.00	19-MAY-14	887.00	Reconciled
348702	15-MAY-14	OLIN CORPORATION	27,559.46	22-MAY-14	27,559.46	Reconciled
348703	15-MAY-14	ON ASSIGNMENT LAB SUPPORT	7,009.78	22-MAY-14	7,009.78	Reconciled
348704	15-MAY-14	ONESOURCE DISTRIBUTORS LLC	11,374.83	22-MAY-14	11,374.83	Reconciled
348705	15-MAY-14	ORANGE COUNTY AUTO PARTS CO	192.85	16-MAY-14	192.85	Reconciled
348706	15-MAY-14	ORANGE COUNTY FIRE PROTECTION	195.00	19-MAY-14	195.00	Reconciled
348707	15-MAY-14	ORANGE COUNTY VECTOR CONTROL DISTRICT	362.49	23-MAY-14	362.49	Reconciled
348708	15-MAY-14	OUTSOURCE TECHNICAL LLC	98,900.00	20-MAY-14	98,900.00	Reconciled
348709	15-MAY-14	PACIFIC GAS AND ELECTRIC COMPANY	143.18	21-MAY-14	143.18	Reconciled
348710	15-MAY-14	PARADA PAINTING INC	11,097.90	29-MAY-14	11,097.90	Reconciled
348711	15-MAY-14	PEARPOINT	482.85	19-MAY-14	482.85	Reconciled
348712	15-MAY-14	PERS LONG TERM CARE	738.95	20-MAY-14	738.95	Reconciled
348713	15-MAY-14	PIVOT INTERIORS INC	4,173.12	19-MAY-14	4,173.12	Reconciled
348714	15-MAY-14	PONTON INDUSTRIES	659.63	23-MAY-14	659.63	Reconciled
348715	15-MAY-14	PRIME CONTROLS COMPANY INC	365.30	19-MAY-14	365.30	Reconciled
348716	15-MAY-14	PSB INTEGRATED MARKETING	3,002.50	16-MAY-14	3,002.50	Reconciled
348717	15-MAY-14	PTI SAND & GRAVEL INC	9,230.51	21-MAY-14	9,230.51	Reconciled
348718	15-MAY-14	R & S SOIL PRODUCTS INC	842.40	20-MAY-14	842.40	Reconciled
348719	15-MAY-14	RBF CONSULTING	8,600.00	22-MAY-14	8,600.00	Reconciled
348720	15-MAY-14	RED WING SHOES	129.60	21-MAY-14	129.60	Reconciled
348721	15-MAY-14	REED, JAMES D	1,926.14	11	129.00	Negotiable
IRWD Ledger		,	egister For 01-MAY-14 To	31-MAY-14	Report Date: 30-	
BANK: Bank of America N.	A. Branc	h : Los Angeles	Account: Check			19
Bank Account Currer				ency: USD (
Payment Type: All			Display Supplier Add		·	

Payment Number	Sequence Num Date	Supplier Name	Site	Payment Amount	Cleared Date	Cleared Amount	Status
Payment Docum	ent : IRWD CHECK						
348722	15-MAY-14	RINCON TRUCK CENTER INC.		345.42	16-MAY-14	345.42	Reconciled
348723	15-MAY-14	ROSS, JOYCE		24.18	28-MAY-14	24.18	Reconciled
348724	15-MAY-14	ROSTVOLD, ROSEMARIE		30.07	22-MAY-14	30.07	Reconciled
348725	15-MAY-14	RYAN HERCO PRODUCTS CORP		3,561.50	19-MAY-14	3,561.50	Reconciled
348726	15-MAY-14	RYLAND HOMES OF CALIFORNIA INC		61.85	19-MAY-14	61.85	Reconciled
348727	15-MAY-14	SANDERS PAVING INC		7,312.00	23-MAY-14	7,312.00	Reconciled
348728	15-MAY-14	SANTA ANA BLUE PRINT		1,089.44	20-MAY-14	1,089.44	Reconciled
348729	15-MAY-14	SANTIAGO AQUEDUCT COMMISSION		77,637.14	19-MAY-14	77,637.14	Reconciled

348730	15-MAY-14	SCAP	1,075.00	23-MAY-14	1,075.00	Reconciled
348731	15-MAY-14	SEPARATION	1,057.20	19-MAY-14	1,057.20	Reconciled
348732	15-MAY-14	PROCESSES INC SHAMROCK SUPPLY CO	686.81	16-MAY-14	686,81	Reconciled
		INC	000101	10 1111 11	000.01	Reconcilea
348733	15-MAY-14	SOUTH COAST WATER	40.00	22-MAY-14	40.00	Reconciled
348734	15 101 14	CO.	27 226 22	00.000		
348/34	15-MAY-14	SOUTHERN CALIFORNIA EDISON	27,336.93	20-MAY-14	27,336.93	Reconciled
		COMPANY				
340735	15-MAY-14	SOUTHERN	163.25	22-MAY-14	163.25	Reconciled
		CALIFORNIA				
		SECURITY CENTER,				
348736	15-MAY-14	INC. SPARKLETTS	174.19	21-MAY-14	174.19	Reconciled
340737	15-MAY-14	SPARLING	2,020.28	19-MAY-14	2,020.28	Reconciled
		INSTRUMENTS LLC	-,		2,020120	Reconcilca
340738	15-MAY-14	STANDARD & POOR'S	7,000.00	22-MAY-14	7,000.00	Reconciled
		FINANCIAL SERVICES				
348739	15-MAY-14	LLC STATE BOARD OF	2,555.00	00 1011 14	0 555 00	
340/39	15-MAI-14	EOUALIZATION	2,555.00	22-MAY-14	2,555.00	Reconciled
348740	15-MAY-14		1,850.91	20-MAY-14	1,850.91	Reconciled
		RESTORATION			-,	
348741	15-MAY-14	THE GAS COMPANY	440.00	23-MAY-14	440.00	Reconciled
348742	15-MAY-14	THOMAS HARDER & CO	3,031.20	19-MAY-14	3,031.20	Reconciled
348743	15-MAY-14	TRIPAC MARKETING INC	203.12	20-MAY-14	203.12	Reconciled
348744	15-MAY-14	TROPICAL PLAZA	1,193.00	16-MAY-14	1,193.00	Reconciled
510711	10 1011 11	NURSERY INC	1,155.00	10 1411 14	1,195,00	Reconciled
348745	15-MAY-14	TRUCPARCO	302.75	19-MAY-14	302.75	Reconciled
IRWD Ledger		Payment Register Fo			Report Date: 30-	MAY-2014 15:19
BANK: Bank of America N.A.		h : Los Angeles	Account: Checki			0
Bank Account Currency:	USD (US D			ency: USD (U	S Dollar)	
Payment Type: All		Dis	play Supplier Addr	ress: No		

Display Supplier Address:	NO
---------------------------	----

Payment Number Sequence Num		Supplier Name	Site	Payment Amount		Cleared Amount	Status
Payment Document : IRWD CH							
348746	15-MAY-14	TRUGREEN LANDCARE		13,175.00	21-MAY-14	13,175.00	Reconciled
348747	15-MAY-14	TUSTIN RANCH RESTAURANT LLC		380.98	23-MAY-14	380.98	Reconciled
348748	15-MAY-14	ULTRA SCIENTIFIC		565.62	20-MAY-14	565.62	Reconciled
348749	15-MAY-14	UNITED PARCEL SERVICE INC		33.17	19-MAY-14	33.17	Reconciled
348750	15-MAY-14	UNITED SITE SERVICES OF CALIFORNIA INC		458.67	19-MAY-14	458.67	Reconciled
340751	15-MAY-14	VERIZON CALIFORNIA	ł	45.84	20-MAY-14	45.84	Reconciled
348752	15-MAY-14	VOIGT, SHAUN		38.69	29-MAY-14	38.69	Reconciled
348753	15-MAY-14	VWR INTERNATIONAL, LLC		371.82	20-MAY-14	371.82	Reconciled
348754	15-MAY-14	WALTERS WHOLESALE ELECTRIC		1,075.09	20-MAY-14	1,075.09	Reconciled
348755	15-MAY-14	WATERLINE TECHNOLOGIES INC		2,840.00	16-MAY-14	2,840.00	Reconciled
348756	15-MAY-14	WAXIE'S ENTERPRISES, INC		679.49	20-MAY-14	679.49	Reconciled
348757	15-MAY-14	WECK LABORATORIES INC		460.00	16-MAY-14	460.00	Reconciled
348758	15-MAY-14	WELLS SUPPLY COMPANY		1,360.80	16-MAY-14	1,360.80	Reconciled
348759	15-MAY-14	WESTERN EXTERMINATOR COMPANY		8,182.00	22-MAY-14	8,182.00	Reconciled
348760	15-MAY-14	WESTMARK SALES		190.12	22-MAY-14	190.12	Reconciled
348761	15-MAY-14	YORKE ENGINEERING LLC		2,179.25	21-MAY-14	2,179.25	Reconciled
348762	15-MAY-14	ZEBRON CONTRACTING	3	3,510.00	20-MAY-14	3,510.00	Reconciled
348763	15-MAY-14	ZEE MEDICAL SERVICE CO		896.46	16-MAY-14	896.46	Reconciled
348764	19-MAY-14	JCI JONES CHEMICALS INC	CINCINNATI	2,459.31	22-MAY-14	2,459.31	Reconciled
348765	19-MAY-14	BT'S SOUTHERN BBQ, LLC	HUNTINGTON BEAC	4,995.00	23-MAY-14	4,995.00	Reconciled
348766	19-MAY-14	HILLEBRECHT, WARREN K	PAY	162.94	29-MAY-14	162.94	Reconciled
348767	19-MAY-14	MARTIN GUERRA	PURCHASE	450.00	29-MAY-14	450.00	Reconciled
348768	20-MAY-14	JCI JONES CHEMICALS INC	CINCINNATI	15,580.29	27-MAY-14	15,580.29	Reconciled
IRWD Ledger BANK: Bank of America N.A. Bank Account Currency: Payment Type: All		h : Los Angeles	5	01-MAY-14 To Account: Checki Payment Curre ay Supplier Addr	ing AP and PR ency: USD (US	Report Date: 30- Page: 2 Dollar)	
Payment Number Sequence Num	Date	Supplier Name	Site	Payment Amount	Cleared Date	Cleared Amount	Status

Payment Number	Sequence Num Date	Supplier Name

Payment Document : IRWD CH	ECK					
348769	22-MAY-14	Alfaro, Alvaro (Alvaro)	60.00			Negotiable
348770	22-MAY-14	(Alvalo) Kelly, Cheryl D (Cheryl)	197.68	29-MAY-14	197.68	Reconciled
348771	22-MAY-14	Compton, Christine A	59.20			Negotiable
348772	22-MAY-14	Smyth, Jeffrey S (Jeff)	28.56			Negotiable
340773	22-MAY-14	Bailey, Johnathan R	160.00	23-MAY-14	160.00	Reconciled
340774	22-MAY-14	Wright, Wayne H (Wayne)	101.52	23-MAY-14	101.52	Reconciled
348775	22-MAY-14	Wesson, William C (Bill)	160.87			Negotiable
348776	22-MAY-14	A & Y ASPHALT CONTRACTORS INC	8,377.00	28-MAY-14	8,377.00	Reconciled
348777		AIRGAS-WEST, INC.	5,336.35	29-MAY-14	5,336.35	Reconciled
348778		ALL AMERICAN ASPHALT	671.89	27-MAY-14	671.89	Reconciled
348779		ALL AMERICAN ASPHALT	684.35	27-MAY-14	684.35	Reconciled
348780		ALPHA TRAFFIC SERVICES, INC.	1,610.00	29-MAY-14	1,610.00	Reconciled
340701		ALSTON & BIRD LLP	99.00	27-MAY-14	99.00	Reconciled
348782		ANTHONY SUFFREDINI	1,200.00		1,200.00	Reconciled
348783	22-MAY-14	APPLIED INDUSTRIAL TECHNOLOGIES - CA LLC	101.37	27-MAY-14	101.37	Reconciled
348784	22-MAY-14	AQUA-METRIC SALES COMPANY	39,789.29			Negotiable
340785	22-MAY-14	ARBOR COMMERCIAL REAL ESTATE	7,180.90			Negotiable
348786	22-MAY-14	ARC	152.38	23-MAY-14	152.38	Reconciled
348787	22-MAY-14	ARC-ZONE.COM, INC	527.01	28-MAY-14	527.81	Reconciled
340708	22-MAY-14	ARCADIS U.S., INC.	69,201.58			Negotiable
348789	22-MAY-14		48.27	28-MAY-14	48.27	Reconciled
348790	22-MAY-14	AT&T	16.36			Negotiable
348791	22-MAY-14	AT&T	50.36	28-MAY-14	50.36	Reconciled
340792	22-MAY-14	AVISTA TECHNOLOGIES, INC	13,987.92	29-MAY-14	13,987.92	Reconciled
348793	22-MAY-14	BATTERIES PLUS AND BATTERIES PLUS BULBS	593.82	27-MAY-14	593.82	Reconciled
348794		BDC SPECIAL WASTE	873.76	27-MAY-14	873.76	Reconciled
348795	22-MAY-14	BILL'S SWEEPING SERVICE INC	460.00	27-MAY-14	460.00	Reconciled
IRWD Ledger		Payment Register	For 01-MAY-14 To			-MAY-2014 15:19
BANK: Bank of America N.A.	Branc	h : Los Angeles	Account: Check	ing AP and PR	Page: 2	22
Bank Account Currency:			Payment Curre	ency: USD (US Dollar)	
Payment Type: All		D	isplay Supplier Addı	ress: No		

Payment Number	Sequence Num Date	Supplier Name	Site	Payment Amount	Date	Cleared Amount	Status
	ent : IRWD CHECK						
348796	22-MAY-14	BIOMACIC INC		838.35	23-MAY-14	838.35	Reconciled
348797	22-MAY-14	BIOMAGIC INC BORCHARD SURVEYING		5,060.00	25-MAI-14	030.33	Negotiable
240700		a minimo, mo.					
348798	22-MAI-14	BOTTOM LINE UTILITY SOLUTIONS, INC.		25,138.37	28-MAY-14	25,138.37	Reconciled
348799	22-MAY-14	BOWIE, ARNESON, WILES & GIANNONE		27,618.33			Negotiable
348800	22-MAY-14			3,296.00	27-MAY-14	3,296.00	Reconciled
348801	22-MAY-14	C WELLS PIPELINE MATERIALS INC		7,056.72			Negotiable
348802	22-MAY-14	CALIFORNIA BARRICADE INC		2,640.00	27-MAY-14	2,640.00	Reconciled
348803	22-MAY-14	CALIFORNIA PACIFIC HOMES		1,895.81			Negotiable
348804	22-MAY-14	CALIFORNIA PACIFIC HOMES		1,182.72			Negotiable
340805	22-MAY-14			609.12	27-MAY-14	609.12	Reconciled
348806	22-MAY-14			126.08	27-MAY-14	126.08	Reconciled
348807	22-MAY-14	CAPTIVE AUDIENCE MARKETING INC.		255.96	28-MAY-14	255,96	Reconciled
348808	22-MAY-14	CARL WARREN & CO		2,988.51	27-MAY-14	2,988.51	Reconciled
348809	22-MAY-14			1,591.39	27-MAY-14	1,591.39	Reconciled
348810	22-MAY-14	CHEM TECH INTERNATIONAL INC		14,770.80			Negotiable
348811	22-MAY-14	CHEN, RUTH		23.88			Negotiable
348812	22-MAY-14	CITY CIRCUIT BREAKERS		702.00	27-MAY-14	702.00	Reconciled
348813	22-MAY-14	CITY OF IRVINE		2,524.00	27-MAY-14	2,524.00	Reconciled
348814	22-MAY-14	CITY OF NEWPORT BEACH		1,244.87	23-MAY-14	1,244.87	Reconciled
348815	22-MAY-14	CITY OF TUSTIN		531,001.89	28-MAY-14	531,001.89	Reconciled

Cleared

348816	22-MAY-14	CIVILSOURCE, INC.	30,534.72			Negotiable
348817	22-MAY-14	CLEAN ENERGY	1,143.56	28-MAY-14	1,143.56	6 Reconciled
348818	22-MAY-14	COMMERCIAL COATING	G 6,900.00			Negotiable
		RESOURCE INC				
348819	22-MAY-14	COMMERCIAL DOOR OF	F 1,135.04			Negotiable
		ORANGE COUNTY,				
		INC.				
348820	22-MAY-14	COMTREND CORP	156.65			Negotiable
348821	22-MAY-14	CONDITION	10,783.62			Negotiable
		MONITORING				
		SERVICES INC				
IRWD Ledger		Payment	Register For 01-MAY-14 To	31-MAY-14	Report Date: 3	30-MAY-2014 15:19
BANK: Bank of America N.A.	Branc	h : Los Angeles	Account: Check	ing AP and PR	Page:	23
Bank Account Currency:	USD (US D	ollar)	Payment Curr	ency: USD (US	S Dollar)	
Payment Type: All			Display Supplier Add	iress: No		

Pavment Number Sequence Nur	Date	Supplier Name	Site Pa	vment Amount	Cleared	Cleared Amount	Status
Payment Document : IRWD CH	IECK						
348822	22-MAY-14	CONEYBEARE INC		14,061.62	29-MAY-14	14,061.62	Reconciled
348823	22-MAY-14	CONSOLIDATED CONTRACTING SERV		2,784.00			Negotiable
348824	22-MAY-14	CONVERSE, SARAH		74.48			Negotiable
348825	22-MAY-14	CORELOGIC INC		6.00	27-MAY-14	6.00	Reconciled
348826	22-MAY-14			1,000.00			Negotiable
348827	22-MAY-14			435.00	23-MAY-14	435.00	Reconciled
348828	22-MAY-14			684.35			Negotiable
348829	22-MAY-14			2,557.50	28-MAY-14	2,557.50	Reconciled
348830	22-MAY-14	CORPORATION		551.26	28-MAY-14	551.26	Reconciled
348831	22-MAY-14			3,886.04	27-MAY-14	3,886.04	Reconciled
348832	22-MAY-14	•		37,502.26		-	Negotiable
348833	22-MAY-14	DATA CLEAN CORPORATION		513.25	28-MAY-14	513.25	Reconciled
348834		DATASITE INC		656.00			Negotiable
348835		DAVISON, JOSEPHINE	E	434.76			Negotiable
348836	22-MAY-14	DEE JASPAR & ASSOCIATES, INC.		1,579.51	27-MAY-14	1,579.51	Reconciled
348837	22-MAY-14	DUONG, JIMMY		35.06			Negotiable
348838	22-MAY-14	EARTH CONSTRUCTION & MINING	N	616.71			Negotiable
348839	22-MAY-14	EI&C ENGINEERING INC		10,500.00			Negotiable
348840	22-MAY-14	EMA INC		2,310.00	27-MAY-14	2,310.00	Reconciled
348841	22-MAY-14	ENVIRON INTERNATIONAL CORP.		1,162.82	27-MAY-14	1,162.82	Reconciled
348842	22-MAY-14	ENVIRONMENTAL RESOURCE ASSOCIATES		6,850.76			Negotiable
348843	22-MAY-14	EVANTEC CORPORATION		9,130.08	28-MAY-14	9,130.08	Reconciled
348844	22-MAY-14			56.68			Negotiable
348845	22-MAY-14	FANG, LING		27.57			Negotiable
348846	22-MAY-14	FARRELL & ASSOCIATES		1,228.62	23-MAY-14	1,228.62	Reconciled
348847	22-MAY-14	FARWEST CORROSION CONTROL CO		797.90	27-MAY-14	797.90	Reconciled
348848	22-MAY-14	FEDEX		307.74	27-MAY-14	307.74	Reconciled
348849	22-MAY-14	FIRST CHOICE SERVICES		229.34	28-MAY-14	229.34	Reconciled
348850	22-MAY-14			13,944.02	28-MAY-14	13,944.02	Reconciled
348851		FISHER SCIENTIFIC COMPANY LLC		2,726.43	27-MAY-14	2,726.43	Reconciled
348852	22-MAY-14	FOULADI, HOUSSEIN		28.32			Negotiable
IRWD Ledger			Register For 0		31-MAY-14	Report Date: 30-	
BANK: Bank of America N.A.	Brand	h : Los Angeles			ing AP and PR		24
Bank Account Currency:	USD (US I	Ollar)	1	Payment Curre	ency: USD (U	S Dollar)	
Payment Type: All			Display S	Supplier Addr	ress: No		,

Payment Number	Sequence Num Date	Supplier Name	Site	Payment Amount	Cleared Date	Cleared Amount	Status
Payment Docum	ent : IRWD CHECK						
348853 348854	22-MAY-14 22-MAY-14	FU, MITZI GP ELECTRIC MOTOR SERVICE		27.08 9,892.20	27-MAY-14	27.08	Reconciled Negotiable
348855	22-MAY-14	GRAINGER		1,847.90	27-MAY-14	1,847.90	Reconciled
348856	22-MAY-14	HAAKER EQUIPMENT COMPANY		360.80	27-MAY-14	360.80	Reconciled
348857	22-MAY-14	HACH COMPANY		2,923.19	27-MAY-14	2,923.19	Reconciled
348858	22-MAY-14	HARDY & HARPER INC		922.80	23-MAY-14	922.80	Reconciled
348859	22-MAY-14	HARMSWORTH ASSOCIATES		2,948.00	28-MAY-14	2,948.00	Reconciled
348860	22-MAY-14	HARWOOD CONSTRUCTION INC.		31,860.00	29-MAY-14	31,860.00	Reconciled
348861	22-MAY-14	HDR ENGINEERING INC		19,753.51			Negotiable
348862	22-MAY-14	HOFMANN FINN DEVELOPMENT		808.15	23-MAY-14	808.15	Reconciled

		COMPANY, INC.				
348863	22-MAY-14	IDEXX	6,068.96			Negotiable
		DISTRIBUTION, INC				-
348864	22-MAY-14	II FUELS INC	11,710.02	28-MAY-14	11,710.02	Reconciled
348865	22-MAY-14	INDUSTRIAL METAL	129.80	28-MAY-14	129.80	Reconciled
		SUPPLY CO				
348866	22-MAY-14	INFOSYS LIMITED	180,000.00			Negotiable
348867	22-MAY-14	INTERINSURANCE	19,295.00			Negotiable
		EXCHANGE OF THE				
		AUTOMOBILE CLUB				
348868	22-MAY-14		1,841.59	27-MAY-14	1,841.59	Reconciled
		INFORMATION				
		MANAGEMENT INC				
348869	22-MAY-14	IRVINE CHAMBER OF	1,440.00	29-MAY-14	1,440.00	Reconciled
		COMMERCE				
348870	22-MAY-14		11,173.89			Negotiable
		DEVELOPMENT				
240021		COMPANY LLC	T			
348871	22-MAY-14		502.65			Negotiable
348872	22-MAY-14		2,233.32	23-MAY-14	2,233.32	Reconciled
348873	22-MAY-14	SUPPLY INC IRWD-PETTY CASH	767.67	27-MAY-14	767,67	De
540075	22-MA1-14	CUSTODIAN	101.01	2/-MAI-14	101.01	Reconciled
348874	22-MAY-14		33.53			Negotiable
348875	22-MAI-14 22-MAY-14		12,404.40	29-MAY-14	12,404.40	Reconciled
540075	22 MAI 14	CHEMICALS INC	12,404.40	29-141-14	12,404.40	Reconcised
348876	22-MAY-14		688.73	27-MAY-14	688.73	Reconciled
348877	22-MAY-14	JOHN G. ALEVIZOS	425.00	28-MAY-14	425.00	Reconciled
		D.O. INC.	120100	20 1411 11	120100	Reconciled
348878	22-MAY-14		1,029.28	28-MAY-14	1,029.28	Reconciled
IRWD Ledger		Payment Regis		31-MAY-14	Report Date: 30-	
BANK: Bank of America N.A.	Branc	h : Los Angeles	Account: Check	ing AP and PR		:5
" Bank Account Currency:	USD (US D	ollar)		ency: USD (US		
Payment Type: All		-	Display Supplier Add			

			Supplier Name		Payment Amount		Cleared Amount	Status
	ent : IRWD CH							
348879		22-MAY-14	KELLEY BLUE BOOK, INC.		98.00	27-MAY-14	98.00	Reconciled
348880		22-MAY-14	KELLY SERVICES INC		1,639.92	27-MAY-14	1,639.92	Reconciled
348881		22-MAY-14	KENNEDY, ELIZABETH		135.05			Negotiable
348882		22-MAY-14	KILEY COMPANY		2,900.00	27-MAY-14	2,900.00	Reconciled
348883			KLONTZ, CHIARRA		31.16			Negotiable
348884		22-MAY-14	KONECRANES INC		4,013.93	27-MAY-14	4,013.93	Reconciled
348885		22-MAY-14	KPRS CONSTRUCTION SERVICES, INC		767.54	28-MAY-14	767.54	Reconciled
348886		22-MAY-14	KS DIRECT LLC		2,419.20	23-MAY-14	2,419.20	Reconciled
348887		22-MAY-14	LA HABRA FENCE COMPANY INC		648.00			Negotiable
348888		22-MAY-14	LAGUNA BEACH COUNTY WATER DISTRICT		4,475.70	29-MAY-14	4,475.70	Reconciled
348889		22-MAY-14	LCS TECHNOLOGIES, INC.		14,750.00	29-MAY-14	14,750.00	Reconciled
348890		22-MAY-14	LEE, CRYSTAL		301.68			Negotiable
348891		22-MAY-14	LEE, DIANE		57,53	28-MAY-14	57.53	Reconciled
348892		22-MAY-14	LEE, PETER		67.34	28-MAY-14	67.34	Reconciled
348893		22-MAY-14	LENNAR HOMES		86.64	27-MAY-14	86.64	Reconciled
348894		22-MAY-14	LGC GEOTECHNICAL, INC.		2,780.00	23-MAY-14	2,780.00	Reconciled
348895		22-MAY-14	LI, ZEHONG		703,33			Negotiable
348896		22-MAY-14	LIU, DANIEL		42.46			Negotiable
348897		22-MAY-14			13.32	29-MAY-14	13.32	Reconciled
348898		22-MAY-14	LU'S LIGHTHOUSE, INC.		1,524.81	27-MAY-14	1,524.81	Reconciled
348899		22-MAY-14	MAG-TROL		108.72	23-MAY-14	108.72	Reconciled
348900			MARVIN GARDENS LLC		2,593.70	22-MAY-14	2,593.70	Reconciled
348901		22-MAY-14	MC MASTER CARR SUPPLY CO		652.28	27-MAY-14	652.28	Reconciled
348902		22-MAY-14	MC MASTER CARR SUPPLY CO		81.18	27-MAY-14	81.18	Reconciled
348903		22-MAY-14	MDT INC		9,088.85			Negotiable
348904		22-MAY-14	MENDEZ, KYLE		37.56			Negotiable
348905			MERCURY INSURANCE		97.20			Negotiable
348906		22-MAY-14	MESA CONTRACTING CORPORATION		648.75	28-MAY-14	648.75	Reconciled
348907			MISCOWATER		1,082.52	29-MAY-14	1,082.52	Reconciled
348908		22-MAY-14	MSC INDUSTRIAL SUPPLY CO		139,00	29-MAY-14	139.00	Reconciled
348909			MUTUAL PROPANE		158.82	27-MAY-14	158.82	Reconciled
348910		22-MAY-14	NATURALWELL, LLC		907.50	23-MAY-14	907.50	Reconciled
348911		22-MAY-14	NEPTUNE TECHNOLOGY GROUP, INC.		79,898.40			Negotiable
IRWD Ledger					01-MAY-14 To		Report Date: 30	
		Brand USD (US I	ch : Los Angeles Dollar)			ing AP and PR ency: USD (US cess: No		26
Payment Number	Sequence Num	Date	Supplier Name	Site	Payment Amount	Cleared Date	Cleared Amount	Status

https://oprap1.irwd.com:4443/OA_CGI/FNDWRR.exe?temp_id=764552539

Payment Document :	IRWD CHECK					
348912	22-MAY-14	NINYO & MOORE	3,807,50	27-MAY-14	3,807.50	Reconciled
348913		NITZ, CASSIE	242.00		242.00	Reconciled
348914		NORTH ORANGE	1,700.00	25 1011 14	242.00	Negotiable
		COUNTY COMMUNITY COLLEGE DISTRICT	1,,,00,00			negociabie
348915	22-MAY-14	NOVELL INC	6,315,50			Negotiable
48916		NURSERY PRODUCTS	19,567.18			Negotiable
		LLC	,			
48917	22-MAY-14	O'HAREN GOVERNMENT	6,500.00			Negotiable
		RELATIONS	-,			
48918	22-MAY-14		788.00	27-MAY-14	788.00	Reconciled
48919	22-MAY-14		16,830.61	2, 1111 11	,00100	Negotiable
48920		OLSON HAGEL	380.00	27-MAY-14	380.00	Reconcile
		FISHBURN, LLP	500100	27 1411 14	500.00	Reconcile
48921	22-MAY-14	ON ASSIGNMENT LAB	1,120.32	27-MAY-14	1,120.32	Reconcile
10001		SUPPORT	1,120.52	27 1011 14	1,120.52	Reconcile
48922	22-MAY-14	ONESOURCE	10,092.89	29-MAY-14	10,092.89	Reconciled
10522	22 1811 14	DISTRIBUTORS LLC	10,052.05	29-141-14	10,052.05	Reconcille
48923	22-MAY-14	ORANGE COUNTY AUTO	395,51	23-MAY-14	395,51	Reconcile
10525	22 IMI 14	PARTS CO	353.31	23-MAI-14	393.31	Reconcise
48924	22-MAY-14	ORANGE COUNTY FIRE	805,80	28-MAY-14	805.80	Reconcile
10,52,4	22 141-14	PROTECTION	803.80	20-MAI-14	805.80	Reconcise
48925	22MIX14	ORANGE COUNTY	2,017.97			Negotiable
40.52.5	22 MAI 14	VECTOR CONTROL	2,017.37			Negociabi
		DISTRICT				
48926	22-MAY-14	PACIFIC HYDROTECH	11,114.70	29-MAY-14	11 114 70	Reconcile
40920	22-1141-14	CORPORATION	11,114.70	29-MAI-14	11,114.70	Reconcile
48927	22-MAY-14	PACIFIC HYDROTECH	211,179.30	29-MAY-14	211,179.30	Reconcile
10.52 /	22-141-14	CORPORATION	211,179.30	29-MAI-14	211,179.30	Reconcise
48928	22 MAY 14	PACIFIC RESOURCE	2,279.80	27-MAY-14	0.070.00	D. 11
46926	22-MAI-14		2,279.80	2/-MAI-14	2,279.80	Reconcile
48929	22-MIN-14	RECOVERY PAUL E BRADLEY INC	2 015 00	00 MAY 14	2 07 5 00	D
48929		PAUL E BRADLET INC PAULUS ENGINEERING	3,915.00		3,915.00	Reconcile
48930	22-MAI-14	INC	145.14	29-MAY-14	145.14	Réconcile
48931	22-MAY-14		200.00	00 100 14		
			280.00		280.00	Reconcile
48932 48933	22-MAY-14		203.12		203.12	Reconcile
48933	22-MAY-14	PERKINELMER HEALTH	1,541.04	27-MAY-14	1,541.04	Reconcile
48934	00 1001	SCIENCES INC	615 50			
48934	22-MAY-14	PINNACLE TOWERS	615.79	27-MAY-14	615.79	Reconcile
10005	00 1000 14	LLC				
48935	22-MAY-14		1,951.17	27-MAY-14	1,951.17	Reconciled
10000	00.1000.000	DISTRIBUTION INC				
48936	22-MAY-14	PRUDENTIAL OVERALL	3,831.82	27-MAY-14	3,831.82	Reconciled
10007	00 100-0	SUPPLY				
48937	22-MAY-14	PTI SAND & GRAVEL	867.38	23-MAY-14	867.38	Reconciled
		INC				
WD Ledger		Payment Register 1				
	ca N.A. Branc		Account: Check			27
Bank Account C	urrency: USD (US D		Payment Curr	ency: USD (U	JS Dollar)	

Payment Type: All

Display Supplier Address: No

Payment Number	Sequence Num	Date	Supplier Name	Site	Payment Amount	Cleared Date	Cleared Amount	Status
Payment Docu	nent : IRWD CHE	ECK						
348938		22-MAY-14	QUAIL MEADOW APARIMENTS		858.02			Negotiable
348939		22-MAY-14	QUALITY ENVIRONMENTAL CONTAINERS		117.34	27-MAY-14	117.34	Reconciled
348940		22-MAY-14	R&B AUTOMATION INC		1,560.00	27-MAY-14	1,560.00	Reconciled
348941		22-MAY-14	ENGINEERING INC		2,556.93	23-MAY-14	2,556.93	Reconciled
348942			RANCHO MARIPOSA APTS		14.13	28-MAY-14	14.13	Reconciled
348943			REAL GREEN INC.		43,512.50	28-MAY-14		Reconciled
348944			RESPONSE ENVELOPE, INC		2,030.54	27-MAY-14	2,030.54	Reconciled
348945			RICAPITO, FRANK		7.02	28-MAY-14	7.02	Reconciled
348946		22-MAY-14	CENTER INC.		704.42	23-MAY-14	704.42	Reconciled
348947			ROBINSON, MARY		15.14			Negotiable
348948			ROWE, CHIYO		10,415.19			Negotiable
348949			RUBIN, DENISE		118.36	29-MAY-14	118.36	Reconciled
348950		22-MAY-14			29.23			Negotiable
348951		22-MAY-14			79.51	27-MAY-14		Reconciled
348952		22-MAY-14	PRINT		1,397.31	28-MAY-14	1,397.31	Reconciled
348953		22-MAY-14	SANTA MARGARITA FORD		124.05	23-MAY-14	124.05	Reconciled
348954		22-MAY-14	SANTA MARGARITA WATER DISTRICT		22,058.23	28-MAY-14	22,058.23	Reconciled
348955		22-MAY-14	SANTA ROSA APARTMENTS		150.20			Negotiable
348956		22-MAY-14			2,409.81			Negotiable
348957		22-MAY-14			1,006.10	23-MAY-14	1,006.10	Reconciled
348958		22-MAY-14	SHERWIN WILLIAMS COMPANY		428.78	27-MAY-14	428.78	Reconciled

348959	22-MAY-14	SHRIKHANDE, RAJEEV	11.43	28-MAY-14	11.43	Reconciled
348960	22-MAY-14	SOUTH COAST AIR	594.70	27-MAY-14	594.70	Reconciled
		QUALITY MANAGEMENT	•			
		DISTRICT				
348961	22-MAY-14	SOUTH COAST WATER	151.68	27-MAY-14	151,68	Reconciled
		co.				
348962	22-MAY-14	SOUTH COAST WATER	20.93	28-MAY-14	20,93	Reconciled
		DISTRICT				
348963	22-MAY-14	SOUTHERN	22,513.97	27-MAY-14	22,513,97	Reconciled
		CALIFORNIA EDISON			,	
		COMPANY				
IRWD Ledger		Pavment	Register For 01-MAY-14 To	31-MAY-14	Report Date: 30-	MAY-2014 15:19
BANK: Bank of America N.A.	Brand	h : Los Angeles	Account: Check		• · · · · ·	28
Bank Account Currency:		ollar)		ency: USD (US		.0
Payment Type: All Display Supplier Address: No						
Fayment Type: All			Display Supplier Add	ress: No		

ayment Number Se	equence Num Date	Supplier Name S	Site Payment Amount	Cleared Date	Cleared Amount	Statu
Payment Document						
348964	22-MAY-14	SPARKLETTS	90.36			Negotiable
348965	22-MAY-14	STANGE, DAN	28.32			Negotiable
348966	22-MAY-14	STANTEC CONSULTING SERVICES INC.	19,666.00			Negotiable
348967	22-MAY-14	STAR BRITE BUILDING MAINTENANCE INC	11,963.75	29-MAY-14	11,963.75	Reconciled
348968	22-MAY-14	STOCHLIA, JILL	25.26			Negotiable
348969	22-MAY-14		39.07	28-MAY-14	39.07	Reconciled
348970	22-MAY-14	,	165.67	20 1011 14	55.07	
348971	22-MAY-14		30.00			Negotiable
348972					4 444 74	Negotiable
	22-MAY-14		4,029.72	23-MAY-14	4,029.72	Reconciled
348973	22-MAY-14		81,034.20			Negotiable
348974	22-MAY-14		10,095.00			Negotiable
348975	22-MAY-14		7,073.37			Negotiable
348976		THE NEW HOME COMPANY	75.00			Negotiable
348977	22-MAY-14	THE NEW HOME COMPANY	108,93			Negotiable
348978	22-MAY-14	TIC-IPG-COMMON	3,149.76	28-MAY-14	3,149.76	Reconciled
348979	22-MAY-14	TIC-OFFICE PROPERTIES	61.74	28-MAY-14	61.74	Reconciled
348980	22-MAY-14	TIC-SPECTRUM OFFICE	170.53	28-MAY-14	170.53	Reconciled
348981	22-MAY-14	TORGE, RUSSELL	27.41			Negotiable
348982	22-MAY-14	TROPICAL PLAZA NURSERY INC	33,927.69	28-MAY-14	33,927.69	Reconciled
348983	22-MAY-14	TRUCPARCO	1,147.48	29-MAY-14	1,147.48	Reconciled
348984	22-MAY-14	TRUGREEN LANDCARE	24,560.00	29-MAY-14	24,560.00	Reconciled
348985	22-MAY-14	ULINE INC	83.59	27-MAY-14	83.59	Reconciled
348986	22-MAY-14	ULTIMATE DETAILING	475.00			Negotiable
348987		UNITED PARCEL SERVICE INC	22,60	27-MAY-14	22.60	Reconciled
348988	22-MAY-14	URS CORPORATION	3,391.50	27-MAY-14	3,391.50	Reconciled
348989	22-MAY-14		63.88	28-MAY-14	63.88	Reconciled
348990		VAN DER GRAAF, EMMA	60.12	28-MAY-14	60.12	Reconciled
348991	22-MAY-14	VAUGHAN'S INDUSTRIAL REPAIR CO INC	7,406.14	29-MAY-14	7,406.14	Reconciled
348992	22-MAY-14	VCS ENVIRONMENTAL	180.00	23-MAY-14	180.00	Reconciled
348993			7,675.15	20 1411 17	100.00	Negotiable
348994	22-MAY-14		55.21	27-MAY-14	55,21	Reconciled
348995	22-MAY-14	WAI, LAURA	8.58	27 1011-14	55.21	
	22-mAI=14			21 101 14		Negotiable
RWD Ledger BANK: Bank of Ame		h : Los Angeles	gister For 01-MAY-14 To Account: Check	ing AP and PR		-MAY-2014 15 29
Payment Ty	t Currency: USD (US E ype: All	UIIAI)	Payment Curr Display Supplier Add	ency: USD (U ress: No	Nollar)	

		Supplier Name	Site	Payment Amount	Cleared Date	Cleared Amount	Status
Payment Docum	ent : IRWD CHECK						
348996	22-MAY-14	WALTERS WHOLESALE ELECTRIC		351.31	28-MAY-14	351.31	Reconciled
348997	22-MAY-14	WATER ENVIRONMENT RESEARCH FOUNDATION		7,776.00			Negotiable
348998	22-MAY-14	WAXIE'S ENTERPRISES, INC		1,089.36	28-MAY-14	1,089.36	Reconciled
348999	22-MAY-14	WEBER WATER RESOURCES CA, LLC		7,722.80	29-MAY-14	7,722.80	Reconciled
349000	22-MAY-14	WESTERN AV		8,224.14			Negotiable
349001	22-MAY-14	WESTERN EXTERMINATOR COMPANY		630.00			Negotiable
349002	22-MAY-14	WILLIAM LYON HOMES		40.20			Negotiable
349003	22-MAY-14	XIANG, CHENG		11.12	27-MAY-14	11.12	Reconciled
349004	22-MAY-14	YAKAR		620.40	28-MAY-14	620.40	Reconciled

https://oprap1.irwd.com:4443/OA_CGI/FNDWRR.exe?temp_id=764552539

Page 18 of 25

349005 349006	22-MAY-14 27-MAY-14	COUNTY OF ORANGE JCI JONES	SANTA ANA CINCINNATI	2,016.00 5,505.50	28-MAY-14	2,016.00	Reconciled Negotiable
549000	27 1011 14	CHEMICALS INC	CINCIMALI	3,303.30			Negociable
349007	28-MAY-14	UNITED STATES POST OFFICE	ILOS ANGELES	1,582.00			Negotiable
349008	29-MAY-14	BANK OF NEW YORK MELLON TRUST COMPANY NA	NEWARK	3,168.00			Negotiable
349009	29-MAY-14	BANK OF NEW YORK MELLON TRUST COMPANY NA	NEWARK	4,117.00			Negotiable
349010	29-MAY-14	Harris, Alex (Alex)		80.00			Negotiable
349011	29-MAY-14	Duarte, Elizabeth (Elizabeth)		31.36			Negotiable
349012	29-MAY-14	Sanchez, Hector A (Hector)		750.00			Negotiable
349013	29-MAY-14	Lewis, Lyndy R		40.32			Negotiable
349014	29-MAY-14	Daniel, Matthew (Matthew)		225.00			Negotiable
349015	29-MAY-14	Weghorst, Paul A (Paul)		58.00			Negotiable
349016	29-MAY-14	Perry, Ricky A (Rick)		726.42			Negotiable
349017	29-MAY-14	Roberts, Thomas (Tom)		284.55			Negotiable
349018	29-MAY-14	ORANGE COUNTY SANITATION DISTRICT	FOUNTAIN VALLEY	1,570.00			Negotiable

DISTRICT Payment Register For 01-MAY-14 To 31-MAY-14 Report Date: 30-MAY-2014 15:19 h: Los Angeles Account: Checking AP and PR Page: 30 ollar) Payment Currency: USD (US Dollar) Display Supplier Address: No DISTRICT IRWD Ledger Payment BANK: Bank of America N.A. Branch : Los Angeles Bank Account Currency: USD (US Dollar) Payment Type: All

Payment Number Sequence Num		Supplier Name	Site	Payment Amount		Cleared Amount	Status
Payment Document : IRWD CH			· ·				
349019	29-MAY-14	Fike, Christopher A (Chris)	HOME	382.00			Negotiable
349020	29-MAY-14	ACCESS PACIFIC		783.66			Negotiable
349021	29-MAY-14			10,778.73			Negotiable
349022		AIRGAS-WEST, INC.		576.08			Negotiable
349023		ALJOR MARINE CANVAS		567.00			Negotiable
349024	29-MAY-14	ANDERSONPENNA PARTNERS, INC		27,992.50			Negotiable
349025	29-MAY-14			5,258.57			Negotiable
349026		AUSTIN HARDWOODS, INC		97.15			Negotiable
349027	29-MAY-14	AUTOZONE PARTS, INC.		52,48			Negotiable
349028	29-MAY-14			8.10			Negotiable
349029	29-MAY-14	BANK OF AMERICA		43.38			Negotiable
349030	29-MAY-14			4,406.42			Negotiable
349031	29-MAY-14	BDC SPECIAL WASTE		102.10			Negotiable
349032		BEHRENS AND ASSOCIATES, INC.		8,294.00			Negotiable
349033	29-MAY-14	BILL'S SWEEPING SERVICE INC		805.00			Negotiable
349034	29-MAY-14	BIOMAGIC INC		3,543.58			Negotiable
349035		BRITHINEE ELECTRIC	•	16,266.11			Negotiable
349036		BUSH & ASSOCIATES		6,144.00			Negotiable
349037	29-MAY-14	C WELLS PIPELINE MATERIALS INC		23,819.19			Negotiable
349038	29-MAY-14	CALIFORNIA BARRICADE INC		8,622.50			Negotiable
349039	29-MAY-14	CALTROL, INC.		5,721.43			Negotiable
349040		CANON FINANCIAL SERVICES, INC		295,92			Negotiable
349041	29-MAY-14	CAPTIVE AUDIENCE MARKETING INC.		149.04			Negotiable
349042	29-MAY-14	CHARLES P CROWLEY COMPANY INC		615.22			Negotiable
349043	29-MAY-14	CITY OF SANTA ANA		52.62			Negotiable
349044		COLONIAL LIFE & ACCIDENT INSURANCE CO.	:	2,989.50			Negotiable
349045	29-MAY-14	COMMERCE ENERGY		23.23			Negotiable
IRWD Ledger			Register For	c 01-MAY-14 To	31-MAY-14	Report Date: 30	-MAY-2014 15:19
BANK: Bank of America N.A. Bank Account Currency: Payment Type: All		h : Los Angeles		Account: Checki	ing AP and PR ency: USD (US	Page:	31
					Cleared		
Payment Number Sequence Num	Date	Supplier Name	Site	Payment Amount	Date	Cleared Amount	Status

Payment Document : IRWD CHECK

D-18

https://oprap1.irwd.com:4443/OA_CGI/FNDWRR.exe?temp_id=764552539

349046	29-MAY-14	COMMERCIAL COATING RESOURCE INC	2,470.00	Negotiable
349047	29-MAY-14	CONEYBEARE INC	5,036.15	Negotiable
349048		COUNTY OF ORANGE	3,612.00	Voided
349049		COX COMMUNICATIONS	3,350.97	Voided
349050	29-MAY-14	D & G SIGNS	70.20	Voided
349051		DAN'S MACHINE	327.28	Voided
		TOOL, INC		
349052		DIRECTV INC	105.98	Voided
349053	29-MAY-14	ENVIRONMENTAL SCIENCE ASSOCIATES	3,547.58	Voided
349054	29-MAY-14	EXECUTIVE LIGHTING & ELECTRIC	1,017.77	Voided
349055	29-MAY-14	FARRELL & ASSOCIATES	81.07	Voided
349056	29-MAY-14		626.46	Voided
349057		FERGUSON	1,918.08	Voided
51500,	L9 1411 14	ENTERPRISES, INC.	1,510.00	Volded
349058	29-MAY-14	FISHER SCIENTIFIC COMPANY LLC	6,227.80	Voided
349059	29-MAY-14	FIVE POINT PARTNERS LLC	104,376.36	Voided
349060	29-MAY-14	FLEET SOLUTIONS	4,291.30	Voided
349061	29-MAV-14		3,000.00	Voided
349062	29-MAY-14	GARDENSOFT GARZA INDUSTRIES,	1,381.97	Voided
		INC		
349063	29-MAY-14	GCI CONSTRUCTION, INC.	108,813.00	Voided
349064	29-MAY-14	GRAINGER	196.93	Voided
349065	29-MAY-14	GRIFFIN DEWATERING CORPORATION	2,024.75	Voided
349066	29-MAY-14	HAAKER EQUIPMENT COMPANY	257.08	Voided
349067	29-MAY-14	HACH COMPANY	4,949.89	Voided
349068		HARTFORD LIFE AND ACCIDENT INSURANCE COMPANY	206.37	Voided
349069	29-MAY-14	HERITAGE FIELDS EL TORO, LLC	266,733.15	Voided
349070	29-MAY-14	HILL BROTHERS CHEMICAL COMPANY	1,563.08	Voided
349071	29-MAY-14	HOME DEPOT USA INC	830.32	Voided
349072		HYDRO-SCAPE	325,52	Voided
0150.2	22 1141-14	PRODUCTS INC	323,32	vorden
IRWD Ledger			ster For 01-MAY-14 To 31-MAY-14 Rep	ort Date: 30-MAY-2014 15:19
BANK: Bank of America N.A	A. Branc			
Bank Account Currence			Payment Currency: USD (US Dol	
Payment Type: All	-1. 00D (03 L	Ollar /	Display Supplier Address: No	.tat)
rayment Type: All			probray orbbitet wooless: No	

ayment Number Seque	nce Num Date	Supplier Name Si	te Payment Amount	Cleared Date Cleared Amount	
Payment Document :					
349073	29-MAY-14	IDENTICARD SYSTEMS WORLDWIDE INC	210.38		Voided
349074	29-MAY-14	IMMERSIV MEDIA	2,150.00		Voided
349075	29-MAY-14	INDUSTRIAL METAL SUPPLY CO	53.56		Voided
349076	29-MAY-14	IRVINE PACIFIC, LP	1,203.01		Voided
349077	29-MAY-14	IRVINÉ PIPE & SUPPLY INC	761.55		Voided
349078		JACOBS PROJECT MANAGEMENT CO.	26,250.00		Voided
349079	29-MAY-14	KAAM GROUP INC	4,266.00		Voided
349080	29-MAY-14	KAZARIANS & ASSOCIATES, INC.	4,493.80		Voided
349081	29-MAY-14	KB HOMES	76.73		Voided
349082	29-MAY-14	KOELLER NEBEKER CARLSON & HALUCK, LLP	162.44		Voideá
349083	29-MAY-14	MC MASTER CARR SUPPLY CO	5,263.20		Voided
349084	29-MAY-14	MR CRANE INC	848.00		Voided
349085	29-MAY-14	NATIONAL READY MIXED CONCRETE CO	532.20		Voided
349086	29-MAY-14	NATURES IMAGE INC	839.64		Voided
349087	29-MAY-14	NCL OF WISCONSIN INC	56.19		Voided
349088		NEWPORT WINDOW MAINTENANCE INC	2,314.00		Voided
349089	29-MAY-14	NMG GEOTECHNICAL INC	55,046.60		Voided
349090	29-MAY-14	OLIN CORPORATION	14,065.13		Voided
349091	29-MAY-14	ON ASSIGNMENT LAB SUPPORT	2,458.48		Voided
349092	29-MAY-14	ORANGE COUNTY AUTO PARTS CO	491.75		Voided
349093	29-MAY-14	ORANGE COUNTY FIRE AUTHORITY	146.00		Voided
349094	29-MAY-14	ORANGE COUNTY TREASURER	66.00		Voided

349095	29-MAY-14	OUTSOURCE	9,472.00	Voided
349096	29-MAY-14	TECHNICAL LLC PARADA PAINTING	7,932.50	Voided
		INC	•	
349097	29-MAY-14	PARKWAY LAWNMOWER SHOP	172.37	Voided
349098	29-MAY-14	PAULUS ENGINEERING	143,235.64	Voided
IRWD Ledger			Register For 01-MAY-14 To 31-MAY-14	Report Date: 30-MAY-2014 15:19
BANK: Bank of America N.A.		h : Los Angeles	Account: Checking AP and P	
Bank Account Currency:	USD (US I	Ollar)	Payment Currency: USD (US Dollar)
Payment Type: All			Display Supplier Address: No	

Payment Number Sequence	ce Num Date	Supplier Name	Site Payment Amount	Date Cleared Amou	
Payment Document : IF					
349099	29-MAY-14	PIVOT INTERIORS	15,569.49		Voided
349100	29-MAY-14	PONTON INDUSTRIES	1,208.47		Voided
349101	29-MAY-14		2,156.60		Voided
349102	29-MAY-14	PRE-PAID LEGAL SERVICES INC	2,142.74		Voided
349103	29-MAY-14	PRIME CONTROLS COMPANY INC	96.43		Voided
349104	29-MAY-14	PRUDENTIAL OVERALL SUPPLY	3,743.93		Voided
349105	29-MAY-14	PTI SAND & GRAVEL	527.76		Voided
349106	29-MAY-14		872,87		Voided
349107	29-MAY-14	RBF CONSULTING	600.00		Voided
349108		REFRIGERATION	498.64		Voided
349109	29-MAY-14	RMC WATER AND ENVIRONMENT	7,818.00		Voided
349110	29-MAY-14	SANTA ANA BLUE PRINT	331.43		Voided
349111	29-MAY-14	SANTA MARGARITA FORD	306.04		Voided
349112	29-MAY-14	SECURTEC DISTRICT PATROL INC	2,200.00		Voided
349113	29-MAY-14	SHAMROCK SUPPLY CO INC	27.78		Voided
349114	29-MAY-14	SOUTH COAST AIR QUALITY MANAGEMENT DISTRICT	356.82		Voided
349115	29-MAY-14	SOUTH COAST ANSWERING SERVICE	470.44		Voided
349116	29-MAY-14	SOUTHERN CALIFORNIA EDISON COMPANY	133,884.92		Voided
349117	29-MAY-14	SOUTHERN CALIFORNIA SECURITY CENTER, INC.	107.76		Voided
349118	29-MAY-14	SOUTHERN COUNTIES LUBRICANTS LLC	2,146.29		Voided
349119	29-MAY-14	SUPPORT PRODUCTS SERVICES	425.58		Voided
349120	29-MAY-14	TAYLOR MORRISON	80.69		Voided
IRWD Ledger			egister For 01-MAY-14 To	31-MAY-14 Report Date:	30-MAY-2014 15:1
BANK: Bank of America	N.A. Branc	h : Los Angeles	Account: Check		34
Bank Account Curr Payment Type: A	ency: USD (US D			ency: USD (US Dollar)	54

Payment Number	Sequence Num Date	Supplier Name	Site	Payment Amount	Cleared Date	Cleared Amount	Status
	nent : IRWD CHECK					••••••••••••••••••••••••••••••••••••••	
349121	29-MAY-14	TESTAMERICA LABORATORIES, INC		349.65			Voided
349122	29-MAY-14	TETRA TECH, INC		38,400.61			Voided
349123	29-MAY-14	THE GAS COMPANY		384.28			Voided
349124	29-MAY-14	THE NEW HOME COMPANY		67.71			Voided
349125	29-MAY-14	TODAY REAL ESTATE		75.30			Voided
349126	29-MAY-14	TROPICAL PLAZA NURSERY INC		5,556.19			Voided
349127	29-MAY-14	TRUCPARCO		722.17			Voided
349128	29-MAY-14	ULTIMATE DETAILING		150.00			Voided
349129	29-MAY-14	ULTRA SCIENTIFIC		95.35			Voided
349130	29-MAY-14	UNITED SITE SERVICES OF CALIFORNIA INC		120.90			Voided
349131	29-MAY-14	UNIVAR USA INC		1,941.85			Voided
349132	29-MAY-14	URBAN WATER INSTITUTE INC		1,500.00			Voided
349133	29-MAY-14	URS CORPORATION		30,990.00			Voided

349134	29-MAY-14	US BANK NAT'L ASSOCIATION NORTH	40,721.52		Voided
349135	29-MAY-14	DAKOTA VAUGHAN'S INDUSTRIAL REPAIR	8,092.27		Voided
349136	29-MAY-14	CO INC VERIZON CALIFORNIA INC	537.60		Voided
349137	29-MAY-14	VERIZON WIRELESS SERVICES LLC	6,359.30		Voided
349138	29-MAY-14	VERTECH INDUSTRIAL SYSTEMS, LLC	20,490.14		Voided
349139	29-MAY-14	WALTERS WHOLESALE	1,850.08		Voided
349140	29-MAY-14	ELECTRIC WASTE MANAGEMENT OF ORANGE COUNTY	903.34		Voided
349141	29-MAY-14	WATERLINE TECHNOLOGIES INC	2,840.00		Voided
349142	29-MAY-14	WAXIE'S ENTERPRISES, INC	420,69		Voided
349143	29-MAY-14	WECK LABORATORIES	3,075.00		Voided
349144	29-MAY-14	COUNTY OF ORANGE	PURCHASE_P 516.00 AY		Negotiable
349145	29-MAY-14	COUNTY OF ORANGE	3,096.00		Negotiable
349146	29-MAY-14	COX COMMUNICATIONS	3,350.97		Negotiable
349147	29-MAY-14	D & G SIGNS	70.20		Negotiable
IRWD Ledger		Payment	Register For 01-MAY-14 To	31-MAY-14 Report Date:	30-MAY-2014 15:19
BANK: Bank of America N.A.	Branc	h : Los Angeles	Account: Check	ing AP and PR Page:	35
Bank Account Currency:	USD (US D	ollar)	Payment Curr	ency: USD (US Dollar)	
Payment Type: All			Display Supplier Add		

ayment Number Sequence I	Num Date	Supplier Name	Site Payment Amount	Cleared Date Cleared Amount	
Payment Document : IRWD					
349148	29-MAY-14	DAN'S MACHINE	327.28		Negotiable
		TOOL, INC			-
349149		DIRECTV INC	105.98		Negotiable
349150	29-MAY-14	ENVIRONMENTAL	3,547.58		Negotiable
349151	29-MAY-14	SCIENCE ASSOCIATES EXECUTIVE LIGHTING & ELECTRIC			Negotiable
349152	29-MAY-14	FARRELL & ASSOCIATES	81.07		Negotiable
349153	29-MAY-14		626.46		Negotiable
349154	29-MAY-14	FERGUSON ENTERPRISES, INC.	1,918.08		Negotiable
349155	29-MAY-14	FISHER SCIENTIFIC COMPANY LLC	6,227.80		Negotiab1e
349156	29-MAY-14	FIVE POINT PARTNERS LLC	104,376.36		Negotiable
349157	29-MAY-14	FLEET SOLUTIONS LLC	4,291.30		Negotiable
349158	29-MAY-14	GARDENSOFT	3,000.00		Negotiable
349159	29-MAY-14	GARZA INDUSTRIES, INC	1,381.97		Negotiable
349160	29-MAY-14	GCI CONSTRUCTION, INC.	108,813.00		Negotiable
49161	29-MAY-14	GRAINGER	196.93		Negotiable
349162		GRIFFIN DEWATERING CORPORATION			Negotiable
349163	29-MAY-14	HAAKER EQUIPMENT COMPANY	257.08		Negotiable
349164		HACH COMPANY	4,949.89		Negotiable
349165	29-MAY-14	HARTFORD LIFE AND ACCIDENT INSURANCE COMPANY	206.37		Negotiable
49166	29-MAY-14	HERITAGE FIELDS EL TORO, LLC	266,733.15		Negotiable ,
349167	29-MAY-14	HILL BROTHERS CHEMICAL COMPANY	1,563.08		Negotiable
49168	29-MAY-14	HOME DEPOT USA INC	830,32		Negotiable
949169		HYDRO-SCAPE PRODUCTS INC	325.52		Negotiable
49170	29-MAY-14	IDENTICARD SYSTEMS WORLDWIDE INC		,	Negotiable
49171	29-MAY-14	IMMERSIV MEDIA	2,150.00		Negotiable
49172		INDUSTRIAL METAL SUPPLY CO	53.56		Negotiable
49173	29-MAY-14		1,150.00		Negotiable
WD Ledger ANK: Bank of America N.1	A. Branc		Register For 01-MAY-14 To Account: Check:	31-MAY-14 Report Date: 30 ing AP and PR Page:	-MAY-2014 15 36
Bank Account Currend Payment Type: All	cy: USD (US D	ollar)	Payment Curre Display Supplier Add:	31-MAY-14 Report Date: 30 ing AP and PR Page: ency: USD (US Dollar) ress: No	
				Cleared	
whent Number Sequence 1	Jum Date	Supplier Name	Site Payment Amount		Statı

Payment Document : IRWD CHECK

4

https://oprap1.irwd.com:4443/OA_CGI/FNDWRR.exe?temp_id=764552539

349174	29-MAY-14	IRVINE PACIFIC, LP	1,203.01	Negotiable
349175	29-MAY-14	IRVINE PIPE &	761.55	Negotiable
		SUPPLY INC		-
349176	29-MAY-14	JACOBS PROJECT	26,250.00	Negotiable
		MANAGEMENT CO.		
349177		KAAM GROUP INC	4,266.00	Negotiable
349178	29-MAY-14	KAZARIANS &	4,493.80	Negotiable
		ASSOCIATES, INC.		
349179	29-MAY-14		76.73	Negotiable
349180	29-MAY-14	KOELLER NEBEKER	162.44	Negotiable
		CARLSON & HALUCK,		
		LLP		
349181	29-MAY-14	MC MASTER CARR	5,263.20	Negotiable
		SUPPLY CO		
349182		MR CRANE INC	848.00	Negotiable
349183	29-MAY-14	NATIONAL READY	532.20	Negotiable
		MIXED CONCRETE CO		
349184	29-MAY-14		839.64	Negotiable
349185	29-MAY-14		56.19	Negotiable
		INC		
349186	29-MAY-14		2,314.00	Negotiable
0.4.04.05		MAINTENANCE INC		
349187	29-MAY-14		55,046.60	Negotiable
		INC		
349188	29-MAY-14		14,065.13	Negotiable
349189	29-MAY-14	ON ASSIGNMENT LAB	2,458.48	Negotiable
349190	20 14114 14	SUPPORT	401 35	
349190	29-MAY-14		491.75	Negotiable
349191	29-MAY-14	PARTS CO ORANGE COUNTY FIRE	146.00	NT
349191	29-MAI-14	AUTHORITY	146.00	Negotiable
349192	29-MAY-14		66,00	Maratish la
545152	29-MAI-14	TREASURER	88.00	Negotiable
349193	29-MAY-14	OUTSOURCE	9,472.00	Negotiable
549195	29-141-14	TECHNICAL LLC	5,472.00	Negotiable
349194	29-MAY-14		7,932.50	Negotiable
5.5151	25 1011 13	INC	17552:50	Negociable
349195	29-MAY-14		172.37	Negotiable
		SHOP	212.57	Negociable
349196	29-MAY-14		143,235.64	Negotiable
		INC		Regotitubie
349197	29-MAY-14	PIVOT INTERIORS	15,569.49	Negotiable
		INC	,	nogociabio
349198	29-MAY-14	PONTON INDUSTRIES	1,208.47	Negotiable
		INC	-,	
IRWD Ledger		Payment Reg	ister For 01-MAY-14 To 31-MAY-14 F	Report Date: 30-MAY-2014 15:19
BANK: Bank of America N.A.	Branc	h : Los Angeles	Account: Checking AP and PR	Page: 37
Bank Account Currency	: USD (US D	ollar)	Payment Currency: USD (US I	
Payment Type: All			Display Supplier Address: No	

	Sequence Num Date				Status
	ent : IRWD CHECK				
349199	29-MAY-14	PRAXAIR DISTRIBUTION INC	2,156.60		Negotiable
349200	29-MAY-14	PRE-PAID LEGAL SERVICES INC	2,142.74		Negotiable
349201	29-MAY-14	PRIME CONTROLS COMPANY INC	96.43		Negotiable
349202	29-MAY-14	PRUDENTIAL OVERALL SUPPLY	3,743.93		Negotiable
349203	29-MAY-14	PTI SAND & GRAVEL	527.76		Negotiable
349204	29-MAY-14	RAM AIR ENGINEERING INC	872.87		Negotiable
349205	29-MAY-14	RBF CONSULTING	600.00		Negotiable
349206	29-MAY-14		498.64		Negotiable
349207	29-MAY-14	RMC WATER AND ENVIRONMENT	7,818.00		Negotiable
349208	29-MAY-14	SANTA ANA BLUE PRINT	331.43		Negotiable
349209	29-MAY-14	SANTA MARGARITA FORD	306.04		Negotiable
349210	29-MAY-14	SECURTEC DISTRICT PATROL INC	2,200.00	,	Negotiable
349211	29-MAY-14	SHAMROCK SUPPLY CO INC	27.78		Negotiable
349212	29-MAY-14	SOUTH COAST AIR QUALITY MANAGEMENT DISTRICT	356.82		Negotiable
349213	29-MAY-14	SOUTH COAST ANSWERING SERVICE	470.44		Negotiable
349214	29-MAY-14	SOUTHERN CALIFORNIA EDISON COMPANY	133,884.92		Negotiable
349215	29-MAY-14	SOUTHERN CALIFORNIA SECURITY CENTER, INC.	107.76		Negotiable
349216	29-MAY-14		2,146.29		Negotiable

https://oprap1.irwd.com:4443/OA_CGI/FNDWRR.exe?temp_id=764552539

349217	29-MAY-14	SUPPORT PRODUCTS	425.58			Negotiable
		SERVICES				
349218	29-MAY-14	TAYLOR MORRISON	80.69			Negotiable
349219	29-MAY-14	TESTAMERICA	349.65			Negotiable
		LABORATORIES, INC				
349220	29-MAY-14	TETRA TECH, INC	38,400.61			Negotiable
349221	29-MAY-14	THE GAS COMPANY	384.28			Negotiable
IRWD Ledger		Payment	Register For 01-MAY-14 To	31-MAY-14	Report Date:	30-MAY-2014 15:19
BANK: Bank of America N.A.	Branc	h : Los Angeles	Account: Check	ing AP and PR	Page:	38
Bank Account Currency:	USD (US I	ollar)	Payment Curr	ency: USD (US	Dollar)	
Payment Type: All			Display Supplier Add	ress: No		

						Cleared		
Payment Number	Sequence Num	Date	Supplier Name	Site	Payment Amount		Cleared Amount	
	ent : IRWD CHI							
349222		29-MAY-14	THE NEW HOME COMPANY		67.71			Negotiable
349223		29-MAY-14	TODAY REAL ESTATE		75.30			Negotiable
349224		29-MAY-14	TROPICAL PLAZA NURSERY INC		5,556.19			Negotiable
349225		29-MAY-14	TRUCPARCO		722.17			Negotiable
349226			ULTIMATE DETAILING	G	150.00			Negotiable
349227			ULTRA SCIENTIFIC		95.35			Negotiable
349228		29-MAY-14	UNITED SITE SERVICES OF CALIFORNIA INC		120.90			Negotiable
349229			UNIVAR USA INC		1,941.85			Negotiable
349230			URBAN WATER INSTITUTE INC		1,500.00			Negotiable
349231			URS CORPORATION		30,990.00			Negotiable
349232		29-MAY-14	US BANK NAT'L ASSOCIATION NORTH DAKOTA		40,721.52			Negotiable
349233		29-MAY-14	VAUGHAN'S INDUSTRIAL REPAIR CO INC		8,092.27			Negotiable
349234		29-MAY-14	VERIZON CALIFORNIA	ł	537.60			Negotiable
349235		29-MAY-14	VERIZON WIRELESS SERVICES LLC		6,359.30			Negotiable
349236		29-MAY-14	VERTECH INDUSTRIAI SYSTEMS, LLC	4	20,490.14			Negotiable
349237		29-MAY-14	WALTERS WHOLESALE ELECTRIC		1,850.08			Negotiable
349238		29-MAY-14	WASTE MANAGEMENT OF ORANGE COUNTY		903.34			Negotiable
349239		29-MAY-14	WATERLINE TECHNOLOGIES INC		2,840.00			Negotiable
349240		29-MAY-14			420.69			Negotiable
349241		29-MAY-14	WECK LABORATORIES		3,075.00			Negotiable
349242		30-MAY-14	INTERNAL REVENUE SERVICE	FRESNO	100.00			Negotiable
349243		30-MAY-14	CLEARINGHOUSE	PHOENIX	548.29			Negotiable
349244		30-MAY-14	PERS LONG TERM CARE	PASADENA	738.95			Negotiable
349245		30-MAY-14	IRWD EMPLOYEE ASSOCIATION	IRVINE	690.00			Negotiable
349246		30-MAY-14	VALLEY CREST COMPANIES	CALABASAS	710.00			Negotiable
IRWD Ledger				Register For	01-MAY-14 To	31-MAY-14	Report Date: 3	0-MAY-2014 15:19
BANK: Bank of	America N.A.	Branc	h : Los Angeles		Account: Checki		Page:	39
	unt Currency: Type: All			Displa	Payment Curre ay Supplier Addr	ency: USD (US ress: No	; Dollar)	

Payment Number Sequence	Num Date	Supplier Name	Site	Payment	Amount	Cleared Date	Cleared Amount	"Status
Payment Document : IRWI	O CHECK							
	Payment Docu	ment Subtotal:		8,589,7	10.44		5,277,918.59	
Payment Document : IRWI) Wire							
10416	08-MAY-14	CALPERS	SACRAMENTO	360,0	76.98			Negotiable
10417	14-MAY-14	RINGCLEAR LLC	SPRINGFIEL D		42.00			Negotiable
10418	14-MAY-14	RINGCLEAR LLC	SPRINGFIEL D		33.60			Negotiable
10419	15-MAY-14	DIMENSION COMPUT SOLUTIONS	-	6,8	50.00			Negotiable
10420	20-MAY-14	YORK INSURANCE SERVICES GROUP I - CA	PAY NC	16,7	94.61			Negotiable
10421	20-MAY-14	YORK INSURANCE SERVICES GROUP I - CA	PAY NC	1,4	97.71			Negotiable
10422	20-MAY-14	YORK INSURANCE	PAY	14,4	54,23			Negotiable

https://oprap1.irwd.com:4443/OA_CGI/FNDWRR.exe?temp_id=764552539

		SERVICES GROUP IN	3				
		- CA					
10423	21-MAY-14	PCL CONSTRUCTION, INC.	TEMPE	340,650.00			Negotiable
10424	21-MAY-14	PCL CONSTRUCTION, INC.	ESR 141511.1	37,850.00			Negotiable
10425	22-MAY-14	J.R. FILANC CONSTRUCTION COMPANY INC.	ESCONDIDO	129,907.32			Negotiable
10426	27-MAY-14	BANK OF NEW YORK MELLON TRUST COMPANY NA	NEWARK	7,523.18			Negotiable
10427	27-MAY-14	SUMITOMO MITSUI BANKING CORPORATION	NEW YORK	1,202.79			Negotiable
10428	27-MAY-14	U.S. BANK NATIONA ASSOCIATION	LST. LOUIS	3,298.63			Negotiable
10429	27-MAY-14	BANK OF AMERICA	SAN FRANCISCO	3,471.20			Negotiable
10430	27-MAY-14	CITIGROUP GLOBAL MARKETS INC.	NEW YORK	871,454.90			Negotiable
10431	27-MAY-14	INTERNAL REVENUE SERVICE	FRESNO	149,750.03			Negotiable
10432	27-MAY-14	FRANCHISE TAX BQARD	SACRAMENTO	41,180.88			Negotiable
IRWD Ledger BANK: Bank of America N.A. Bank Account Currency: Payment Type: All		h : Los Angeles	2	01-MAY-14 To 3 Account: Checkir Payment Currer y Supplier Addre	ng AP and PR ncy: USD (US Do	eport Date: 30-M Page: 40 ollar)	

Payment Number Sequence N		Supplier Name	Site	Payment Amount		Cleared Amount	Status
Payment Document : IRWD	Wire						
10433	27-MAY-14	EMPLOYMENT DEVELOPMENT DEPARTMENT	W SACRAMENTO	10,781.18			Negotiable
10434	27-MAY-14	ORDONEZ, CYNTHIA MARIE	DESERT HOT SPR	500.17			Negotiable
10435	27-MAY-14	CALIFORNIA DEPARTMENT OF CHILD SUPPORT SERVICES	SACRAMENTO	2,376.90			Negotiable
10436	27-MAY-14	EMPLOYEE BENEFIT SPECIALIST, INC	PAY	10,764.80			Negotiable
10437	27-MAY-14	GREAT WEST	DENVER	89,977.82			Negotiable
10438		MERRILL LYNCH CAPITAL SERVICES, INC	CHARLOTTE	160,000.00			Negotiable
10439	28-MAY-14	SUMITOMO MITSUI BANKING CORPORATION	NEW YORK	3,674.96			Negotiable
10440	28-MAY-14	BANK OF NEW YORK MELLON TRUST COMPANY NA	NEWARK	1,927.45			Negotiable
10441	28-MAY-14	CALPERS	SACRAMENTO	82,945.19			Negotiable
10442		BANK OF NEW YORK MELLON TRUST COMPANY NA		6,406.25			Negotiable
10443	28-MAY-14	MERRILL LYNCH CAPITAL SERVICES, INC	CHARLOTTE	190,000.00			Negotiable
10444	28-MAY-14	MUNICIPAL WATER DISTRICT OF ORANG COUNTY	FOUNTAIN EVALLEY	2,863,534.10			Negotiable
10445	28-MAY-14	INTERNAL REVENUE SERVICE	FRESNO	150,528.03			Negotiable
10446	28-MAY-14	FRANCHISE TAX BOARD	SACRAMENTO	41,060.22			Negotiable
10447	28-MAY-14	EMPLOYMENT DEVELOPMENT DEPARTMENT	W SACRAMENTO	10,816.96			Negotiable
10448	28-MAY-14	ORDONEZ, CYNTHIA MARIE	DESERT HOT SPR	500.17			Negotiable
10449	28-MAY-14	CALIFORNIA DEPARTMENT OF CHILD SUPPORT SERVICES	SACRAMENTO	2,376.90			Negotiable
10450	28-MAY-14	EMPLOYEE BENEFIT SPECIALIST, INC	PAY	11,073.13			Negotiable
IRWD Ledger BANK: Bank of America N.A Bank Account Currenc Payment Type: All		Payment h : Los Angeles		01-MAY-14 To Account: Check: Payment Curre ay Supplier Adda	ing AP and PR ency: USD (US	Page:	0-MAY-2014 15:19 41

Payment Number	Sequence Num Date	Supplier Name	Site	Payment Amount	Cleared Date	Cleared Amount	Status
Payment Docum	nent : IRWD Wire						
10451 10452	28-MAY-14 28-MAY-14		DENVER SACRAMENTO	95,566.72 83,298.85			Negotiable Negotiable

D-24

https://oprap1.irwd.com:4443/OA_CGI/FNDWRR.exe?temp_id=764552539

28-MAY-14		LST. LOUIS	8,917.08			Negotiable
28-MAY-14	MERRILL LYNCH CAPITAL SERVICES,	CHARLOTTE	500,000.00			Negotiable
28-MAY-14		NEWARK	8,125.00			Negotiable
29-MAY-14	MELLON TRUST	NEWARK	18,958.33			Negotiable
30-MAY-14	INTERNAL REVENUE	FRESNO	151,286.17			Negotiable
30-MAY-14	FRANCHISE TAX	SACRAMENTO	41,248.74			Negotiable
30-MAY-14	EMPLOYMENT DEVELOPMENT	W SACRAMENTO	10,795.62			Negotiable
30-MAY-14	ORDONEZ, CYNTHIA		500.17			Negotiable
30-MAY-14	YORK INSURANCE SERVICES GROUP IN	PAY	5,480.47			Negotiable
30-MAY-14	CALIFORNIA DEPARTMENT OF CHILD SUPPORT	SACRAMENTO	2,376.90			Negotiable
30-MAY-14	EMPLOYEE BENEFIT	PAY	10,736.54			Negotiable
30-MAY-14		DENVER	89,164,99			Negotiable
30-MAY-14	CALPERS	SACRAMENTO	83,318.15			Negotiable
30-MAY-14	FILANC-BALFOUR	WEST	1,652,708.02			Negotiable
30-MAY-14		CHARLOTTE	340,000.00			Negotiable
ayment Docu	ment Subtotal:		8,727,764.04			
Bank Acco	ount Subtotal :		17,317,474.48		5,277,918.59	
		Register For	01-MAY-14 To Account: Payment Curre	31-MAY-14 ency: ()	Report Date: 30-	MAY-2014 15:19
D .1	Supplier Name	Site	Payment Amount	Cleared Date	Cleared Amount	Status
Date	supprier Name	DICC	rajmene imoune			
Date 	Report Total:	17,317,474.48	5,277,			
	28-MAY-14 28-MAY-14 29-MAY-14 30-MAY-14 30-MAY-14 30-MAY-14 30-MAY-14 30-MAY-14 30-MAY-14 30-MAY-14 30-MAY-14 30-MAY-14 30-MAY-14 30-MAY-14 30-MAY-14 30-MAY-14	ASSOCIATION 28-MAY-14 MERRILL LYNCH CAPITAL SERVICES, INC 28-MAY-14 BANK OF NEW YORK MELLON TRUST COMPANY NA 29-MAY-14 EANK OF NEW YORK MELLON TRUST COMPANY NA 30-MAY-14 FRANCHISE TAX BOARD 30-MAY-14 FRANCHISE TAX BOARD 30-MAY-14 FRANCHISE TAX BOARD 30-MAY-14 FRANCHISE TAX BOARD 30-MAY-14 FRANCHISE TAX BOARD 30-MAY-14 ORDONEZ, CYNTHIA MARIE 30-MAY-14 ORDONEZ, CYNTHIA MARIE 30-MAY-14 ORDONEZ, CYNTHIA MARIE 30-MAY-14 ORDONEZ, CYNTHIA DEPERTMENT OF CHILD SUPPORT SERVICES 30-MAY-14 CALIFORNIA DEPERTMENT OF CHILD SUPPORT SERVICES 30-MAY-14 CALPERS 30-MAY-14 CALPERS 30-MAY-14 MERRILL LYNCH CAPITAL SERVICES, INC ayment Document Subtotal: Bank Account Subtotal : Payment Branch :	28-MAY-14 MERRILL LYNCH CHARLOTTE CAPITAL SERVICES, INC 28-MAY-14 BANK OF NEW YORK NEWARK MELLON TRUST COMPANY NA 29-MAY-14 BANK OF NEW YORK NEWARK MELLON TRUST COMPANY NA 30-MAY-14 INTERNAL REVENUE FRESNO SERVICE 30-MAY-14 FRANCHISE TAX SACRAMENTO BOARD 30-MAY-14 FRANCHISE TAX SACRAMENTO DEVELOPMENT W DEVELOPMENT SACRAMENTO DEPARTMENT 30-MAY-14 YORK INSURANCE PAY SERVICES GROUP INC - CA 30-MAY-14 CALIFORNIA SACRAMENTO DEPARTMENT OF CHILD SUPPORT SERVICES 30-MAY-14 FLANCHISE T SERVICES 30-MAY-14 CALIFORNIA SACRAMENTO DEPARTMENT OF CHILD SUPPORT SERVICES 30-MAY-14 FILANC-BALFOUR WEST SACRAMENTO 30-MAY-14 FILANC-BALFOUR WEST BEATTY JV COVINA 30-MAY-14 FILANC-BALFOUR WEST INC Bank Account Subtotal : Fayment Register For Branch : ()	ASSOCIATION CARLANCE CHARLOTTE 500,000.00 28-MAY-14 MERRILL LYNCH CHARLOTTE 500,000.00 28-MAY-14 BANK OF NEW YORK NEWARK 8,125.00 MELLON TRUST COMPANY NA 29-MAY-14 BANK OF NEW YORK NEWARK 18,958.33 MELLON TRUST COMPANY NA 29-MAY-14 INTERNAL REVENUE FRESNO 151,286.17 30-MAY-14 INTERNAL REVENUE FRESNO 151,286.17 30-MAY-14 FRANCHISE TAX SACRAMENTO 41,248.74 30-MAY-14 FRANCHISE TAX SACRAMENTO 10,795.62 DEVELOPMENT SACRAMENTO 10,795.62 00.17 MARIE SPR 30-MAY-14 ORDONEZ, CYNTHIA DESERT HOT 500.17 MARIE SPR 30-MAY-14 ORDONEZ, CYNTHIA DESERT HOT 500.17 MARIE SPR 30-MAY-14 ORDONEZ, CYNTHIA DESERT HOT 50.17 MARIE SPR 30-MAY-14 GREATMENT OF CALIFORNIA SACRAMENTO 2,376.90 DE	ASSOCIATION 28-MAY-14 MERRILL LYNCH CHARLOTTE 500,000.00 CAPITAL SERVICES, INC 28-MAY-14 EANK OF NEW YORK NEWARK 8,125.00 MELLON TRUST COMPANY NA 29-MAY-14 EANK OF NEW YORK NEWARK 18,958.33 MELLON TRUST COMPANY NA 30-MAY-14 INTERNAL REVENUE FRESNO 151,286.17 SERVICE 30-MAY-14 FRANCHISE TAX SACRAMENTO 41,248.74 BOARD 30-MAY-14 FRANCHISE TAX SACRAMENTO 41,248.74 BOARD 30-MAY-14 FRANCHISE TAX SACRAMENTO 41,248.74 BOARD 30-MAY-14 FRANCHISE TAX SACRAMENTO 500.17 MARIE SER 30-MAY-14 CRUPPORT SACRAMENTO 500.17 MARIE SER 30-MAY-14 ORDONEZ, CYNTHIA DESERT HOT 500.17 MARIE SER 30-MAY-14 ORDONEZ, CYNTHIA DESERT HOT 500.17 MARIE SER 30-MAY-14 CALIFORNIA SACRAMENTO 2,376.90 DEFPARTMENT OF CHILD SUPPORT SERVICES 30-MAY-14 GREAT WEST DENVER 89,164.99 30-MAY-14 FILANC-BALFOUR WEST 1,652,708.02 BEATTY JV COVINA 30-MAY-14 HILANC-BALFOUR WEST 1,652,708.02 BEATTY JV COVINA 30-MAY-14 HILANC-BALFOUR WEST 1,652,708.02 BEATTY JV COVINA 30-MAY-14 FILANC-BALFOUR WEST 1,052,708.02 BEATTY JV COVINA 30-MAY-14 FILANCHIST () DIATY JY () DIATTI JY JY () DIATTINA JY () DIATTINA JY () DIATTINA	ASSOCIATION 28-MAY-14 MERRILL INCH CAPITAL SERVICES, INC 28-MAY-14 BANK OF NEW YORK NEWARK 8,125.00 MELLON TRUST COMPANY NA 29-MAY-14 BANK OF NEW YORK NEWARK 18,958.33 MELLON TRUST COMPANY NA 30-MAY-14 BANK OF NEW YORK NEWARK 18,958.33 MELLON TRUST COMPANY NA 30-MAY-14 BANK OF NEW YORK NEWARK 18,958.33 MALLON TRUST COMPANY NA 30-MAY-14 BANK OF NEW YORK NEWARK 18,958.33 MALLON TRUST COMPANY NA 30-MAY-14 BANK OF NEW YORK NEWARK 18,958.33 MALLON TRUST COMPANY NA 30-MAY-14 BANK OF NEW YORK NEWARK 10,956.2 DEVELORMENT W 10,795.62 DEVELORMENT SACRAMENTO 41,248.74 BOARD DEVELORMENT W 10,795.62 DEVELORMENT SACRAMENTO 2,376.90 DEVELORMENT OF CHILD SUPPORT SERVICES GROUP INC - CA 30-MAY-14 CALFORNIA SACRAMENTO 2,376.90 DEPARTMENT OF CHILD SUPPORT SERVICES GROUP INC - CA 30-MAY-14 CALFORNIA SACRAMENTO 2,376.90 DEPARTMENT OF CHILD SUPPORT SERVICES BENEFIT PAY 10,736.54 SFECIALIST, INC 30-MAY-14 CALFERS SACRAMENTO 83,318.15 30-MAY-14 CALFERS SACRAMENTO 83,318.15 SACRAMENTO 84,318 SACRAMENTO 83,318.15 SACRAMENTO 84,318 SACRAMENTO 84,318 SACRAMENTO 84,318 SACRAMENTO 84,318 SACRAMENTO 84,318 SACRAM

*** End of Report ***

D-25

https://oprap1.irwd.com:4443/OA_CGI/FNDWRR.exe?temp_id=764552539

IRWD Ledger					
			Void Payme	ent Register	Report Date: 30-MAY-2014 15:19 Page: 1
Inclu		unt Payments: Yes ayee Address: No		Period From: 01-MAY-14	To: 31-MAY-14 Date: Void Date
Bank: Bank of J		-		Descurto Choo	
			os Angeles		king AP and PR
Bank Account C	urrency: US	D	Payment	: Currency: USD (US Dollar)	
Payment Number	Date	Payee Name	Site	Address	Payment Amount Void Date
Payment D	ocument: IR	WD CHECK			
345551	16-JAN-14	TODAY REAL ESTATE	TUSTIN		31.12 12-MAY-14
345615	23-JAN-14	CUEN MINC	TDVTNE		17.94 12-MAY-14
345709		PENG, ZHEN JIANG	LOS ANGELES HIGHLAND IRVINE		31.96 12-MAY-14
346255 347461	13-FEB-14 02-NPR-14	PUREWALL, HARJOT BLAKE, DARLA	HIGHLAND		23.15 12-MAY-14 17.45 05-MAY-14
347580		PONTON INDUSTRIES INC	YORBA LINDA		6,906.95 05-MAI-14
347787		PONTON INDUSTRIES INC RINGCLEAR LLC	BOXFORD		55.08 30-MAY-14
347923		INDUSTRIAL SURPLUS AND SAL	V PAI		1,150.00 29-MAY-14
347994		RUSSOM, LAURA			11.59 13-MAY-14
348462 349048		BLUE, JOHN COUNTY OF ORANGE	COSTA MESA PURCHASE PAY		25.40 19-MAY-14 3,612.00 29-MAY-14
349049		COX COMMUNICATIONS	PAY		3,350.97 29-MAI-14
349050	29-MAY-14	D & G SIGNS	ORANGE		70.20 29-MAY-14
349051		DAN'S MACHINE TOOL, INC	PAY		327.28 29-MAY-14
349052		DIRECTV INC	LOS ANGELES		105.98 29-MAY-14
349053 349054		ENVIRONMENTAL SCIENCE ASSO EXECUTIVE LIGHTING & ELECT			3,547.58 29-MAY-14
349055		FARRELL & ASSOCIATES	PAY		1,017.77 29-MAY-14 81.07 29-MAY-14
349056	29-MAY-14		PAY		626.46 29-MAY-14
349057	29-MAY-14	FERGUSON ENTERPRISES, INC.	LOS ANGELES		1,918.08 29-MAY-14
349058		FISHER SCIENTIFIC COMPANY			6,227.80 29-MAY-14
349059		FIVE POINT PARTNERS LLC	ATLANTA		104,376.36 29-MAY-14
349060 349061		FLEET SOLUTIONS LLC GARDENSOFT	RENO PURCHASE PAY		4,291.30 29-MAY-14 3,000.00 29-MAY-14
349062		GARZA INDUSTRIES, INC	PURCHASE PAY		1,381.97 29-MAY-14
349063		GCI CONSTRUCTION, INC.	SAN CLEMENTE		108,813.00 29-MAY-14
349064		GRAINGER	PAY		196.93 29-MAY-14
349065		GRIFFIN DEWATERING CORPORA			2,024.75 29-MAY-14
349066 349067		HAAKER EQUIPMENT COMPANY HACH COMPANY	PAY CHICAGO		257.08 29-MAY-14
349068		HARTFORD LIFE AND ACCIDENT			4,949.89 29-MAY-14 206.37 29-MAY-14
349069		HERITAGE FIELDS EL TORO, L			266,733.15 29-MAY-14
349070		HILL BROTHERS CHEMICAL COM			1,563.08 29-MAY-14
349071		HOME DEPOT USA INC	COLUMBUS		830.32 29-MAY-14
349072		HYDRO-SCAPE PRODUCTS INC	LOS ANGELES 1		325.52 29-MAY-14
349073		IDENTICARD SYSTEMS WORLDWI	D PAY		210.38 29-MAY-14
		TMMERSIV MEDIA	DIRCHASE		2150.00.20 - MAV - 14
		IMMERSIV MEDIA INDUSTRIAL METAL SUPPLY CO	PURCHASE PAY		2,150.00 29-MAY-14 53.56 29-MAY-14
		IMMERSIV MEDIA INDUSTRIAL METAL SUPPLY CO	PAY		53.56 29-MAY-14 Report Date: 30-MAY-2014 15:19
349075 IRWD Ledger	29-MAY-14	INDUSTRIAL METAL SUPPLY CO	PAY	ent Register Pariod From: 01-May-14	53.56 29-MAY-14 Report Date: 30-MAY-2014 15:19 Page: 2
349075 IRWD Ledger	29-MAY-14 de Zero Amo		PAY	ent Register Period From: 01-MAY-14	53.56 29-MAY-14 Report Date: 30-MAY-2014 15:19
IRWD Ledger	29-MAY-14 de Zero Amo Display P	INDUSTRIAL METAL SUPPLY CO unt Payments: Yes ayee Address: No	PAY	Period From: 01-MAY-14	53.56 29-MAY-14 Report Date: 30-MAY-2014 15:19 Page: 2 To: 31-MAY-14
349075 IRWD Ledger Includ Bank: Bank of J	29-MAY-14 de Zero Amo Display P America N.A	INDUSTRIAL METAL SUPPLY CO unt Payments: Yes ayee Address: No . Branch: L	PAY Void Payme os Angeles	Period From: 01-MAY-14	53.56 29-MAY-14 Report Date: 30-MAY-2014 15:15 Page: 2 To: 31-MAY-14 Date: Void Date
349075 IRWD Ledger Includ Bank: Bank of J	29-MAY-14 de Zero Amo Display P America N.A	INDUSTRIAL METAL SUPPLY CO unt Payments: Yes ayee Address: No . Branch: L	PAY Void Payme os Angeles	Period From: 01-MAY-14 Account: Chec	53.56 29-MAY-14 Report Date: 30-MAY-2014 15:15 Page: 2 To: 31-MAY-14 Date: Void Date
349075 IRWD Ledger Inclu Bank: Bank of J Bank Account C	29-MAY-14 de Zero Amo Display P America N.A urrency: US	INDUSTRIAL METAL SUPPLY CO unt Payments: Yes ayee Address: No . Branch: L	PAY Void Payme os Angeles	Period From: 01-MAY-14 Account: Chec	53.56 29-MAY-14 Report Date: 30-MAY-2014 15:15 Page: 2 To: 31-MAY-14 Date: Void Date
349075 IRWD Ledger Includ Bank: Bank of J Bank Account Co Payment Number	29-MAY-14 de Zero Amo Display P America N.A urrency: US	INDUSTRIAL METAL SUPPLY CO unt Payments: Yes ayee Address: No . Branch: L D Payee Name	PAY Void Payme os Angeles Payment	Period From: 01-MAY-14 Account: Chec Currency: USD (US Dollar)	53.56 29-MAY-14 Report Date: 30-MAY-2014 15:15 Page: 2 To: 31-MAY-14 Date: Void Date king AP and PR
349075 IRWD Ledger Inclus Bank: Bank of J Bank Account C Payment Number	29-MAY-14 de Zero Amo Display P America N.A urrency: US Date	INDUSTRIAL METAL SUPPLY CO unt Payments: Yes ayee Address: No . Branch: L D Payee Name	PAY Void Payme os Angeles Payment	Period From: 01-MAY-14 Account: Chec Currency: USD (US Dollar)	53.56 29-MAY-14 Report Date: 30-MAY-2014 15:15 Page: 2 To: 31-MAY-14 Date: Void Date king AP and PR
349075 IRWD Ledger Includ Bank: Bank of J Bank Account C Payment Number Payment Do 349076	29-MAY-14 de Zero Amo Display P America N.A urrency: US Date ocument: IR 29-MAY-14	INDUSTRIAL METAL SUPPLY CO unt Payments: Yes ayee Address: No . Branch: L D Payee Name 	PAY Void Payme os Angeles Payment Site NEWPORT BEACH	Period From: 01-MAY-14 Account: Chec Currency: USD (US Dollar)	53.56 29-MAY-14 Report Date: 30-MAY-2014 15:15 Page: 2 To: 31-MAY-14 Date: Void Date king AP and PR
349075 IRWD Ledger Includ Bank: Bank of J Bank Account Cr Payment Number Payment Do 349076 349076	29-MAY-14 de Zero Amo Display P America N.A urrency: US Date ocument: IR 29-MAY-14 29-MAY-14	INDUSTRIAL METAL SUPPLY CO unt Payments: Yes ayee Address: No . Branch: L D Payee Name 	PAY Void Payme os Angeles Payment Site NEWPORT BEACH PAY	Period From: 01-MAY-14 Account: Chec Currency: USD (US Dollar)	53.56 29-MAY-14 Report Date: 30-MAY-2014 15:15 Page: 2 To: 31-MAY-14 Date: Void Date king AP and PR Payment Amount Void Date 1,203.01 29-MAY-14 761.55 29-MAY-14
349075 IRWD Ledger Inclus Bank: Bank of J Bank Account C Payment Number Payment Da 349076 349077 349078	29-MAY-14 de Zero Amo Display P America N.A urrency: US Date 	INDUSTRIAL METAL SUPPLY CO unt Payments: Yes ayee Address: No . Branch: L D Payee Name 	PAY Void Payme os Angeles Payment Site 	Period From: 01-MAY-14 Account: Chec Currency: USD (US Dollar)	53.56 29-MAY-14 Report Date: 30-MAY-2014 15:15 Page: 2 To: 31-MAY-14 Date: Void Date king AP and PR Payment Amount Void Date 1,203.01 29-MAY-14 761.55 29-MAY-14 26,250.00 29-MAY-14
349075 IRWD Ledger Inclu Bank: Bank of J Bank Account C Payment Number Payment Do 349076 349077 349078 349079	29-MAY-14 de Zero Amo Display P America N.A urrency: US Date 	INDUSTRIAL METAL SUPPLY CO unt Payments: Yes ayee Address: No . Branch: L D Payee Name 	PAY Void Payme os Angeles Payment Site NEWPORT BEACH PAY C IRVINE PURCHASE	Period From: 01-MAY-14 Account: Chec Currency: USD (US Dollar)	53.56 29-MAY-14 Report Date: 30-MAY-2014 15:15 Page: 2 TO: 31-MAY-14 Date: Void Date king AP and PR Payment Amount Void Date 1,203.01 29-MAY-14 761.55 29-MAY-14 26,250.00 29-MAY-14
349075 IRWD Ledger Includ Bank: Bank of J Bank Account Cr Payment Number 	29-MAY-14 de Zero Amo Display P America N.A urrency: US Date 	INDUSTRIAL METAL SUPPLY CO unt Payments: Yes ayee Address: No . Branch: L D Payee Name 	PAY Void Payme os Angeles Payment Site Site NEWPORT BEACH PAY C IRVINE PURCHASE C PAY	Period From: 01-MAY-14 Account: Chec Currency: USD (US Dollar)	53.56 29-MAY-14 Report Date: 30-MAY-2014 15:15 Page: 2 To: 31-MAY-14 Date: Void Date king AP and PR 1,203.01 29-MAY-14 761.55 29-MAY-14 26,250.00 29-MAY-14 4,266.00 29-MAY-14 29-MAY-14
349075 IRWD Ledger Inclus Bank: Bank of J Bank Account C Payment Number Payment Da 349076 349077 349078 349079 349080	29-MAY-14 de Zero Amo Display P America N.A urrency: US Date 	INDUSTRIAL METAL SUPPLY CO unt Payments: Yes ayee Address: No . Branch: L D Payee Name 	PAY Void Payme os Angeles Payment Site 	Period From: 01-MAY-14 Account: Chec Currency: USD (US Dollar)	53.56 29-MAY-14 Report Date: 30-MAY-2014 15:19 Page: 2 To: 31-MAY-14 Date: Void Date king AP and PR 1,203.01 29-MAY-14 761.55 29-MAY-14 26,250.00 29-MAY-14 4,266.00 29-MAY-14 4,93.80 29-MAY-14
349075 IRWD Ledger Inclue Bank: Bank of J Bank Account Cr Payment Number Payment Dr 349076 349077 349077 349077 349079 349080 349080 349081 349082 349083	29-MAY-14 de Zero Amo Display P America N.A urrency: US Date 	INDUSTRIAL METAL SUPPLY CO unt Payments: Yes ayee Address: No . Branch: L D Payee Name 	PAY Void Payme os Angeles Payment Site Site NEWPORT BEACH PAY C IRVINE PURCHASE C PAY WILDOMAR H IRVINE PAY	Period From: 01-MAY-14 Account: Chec Currency: USD (US Dollar)	53.56 29-MAY-14 Report Date: 30-MAY-2014 15:15 Page: 2 To: 31-MAY-14 Date: Void Date king AP and PR 1,203.01 29-MAY-14 761.55 29-MAY-14 26,250.00 29-MAY-14 4,266.00 29-MAY-14 29-MAY-14
349075 IRWD Ledger Inclus Bank: Bank of J Bank Account C Payment Number Payment Da 349076 349077 349078 349078 349078 349078 349080 349081 349082 349083 349084	29-MAY-14 de Zero Amo Display P America N.A urrency: US Date 	INDUSTRIAL METAL SUPPLY CO unt Payments: Yes ayee Address: No . Branch: L D Payee Name 	PAY Void Paymen os Angeles Payment Site Site NEWPORT BEACH PAY C IRVINE PURCHASE C PAY WILDOMAR H IRVINE PAY ORANGE 1	Period From: 01-MAY-14 Account: Chec Currency: USD (US Dollar)	53.56 29-MAY-14 Report Date: 30-MAY-2014 15:15 Page: 2 To: 31-MAY-14 Date: Void Date king AP and PR 1,203.01 29-MAY-14 761.55 29-MAY-14 26,250.00 29-MAY-14 4,266.00 29-MAY-14 4,266.00 29-MAY-14 162.44 29-MAY-14 162.44 29-MAY-14 5,263.20 29-MAY-14 648.00 29-MAY-14
349075 IRWD Ledger Inclus Bank: Bank of J Bank Account C: Payment Number Payment Do 349076 349077 349077 349078 349079 349080 349081 349082 349083 349084 349085	29-MAY-14 de Zero Amo Display P America N.A urrency: US Date 	INDUSTRIAL METAL SUPPLY CO unt Payments: Yes ayee Address: No . Branch: L D Payee Name 	PAY Void Payme os Angeles Payment Site Site NEWPORT BEACH PAY C IRVINE PURCHASE C PAY WILDOMAR H IRVINE PAY ORANGE 1 E ENCINO 1	Period From: 01-MAY-14 Account: Chec Currency: USD (US Dollar)	53.56 29-MAY-14 Report Date: 30-MAY-2014 15:19 Page: 2 To: 31-MAY-14 Date: Void Date king AP and PR Payment Amount Void Date 1,203.01 29-MAY-14 761.55 29-MAY-14 26,250.00 29-MAY-14 4,266.00 29-MAY-14 76.73 29-MAY-14 162.44 29-MAY-14 5,263.20 29-MAY-14 632.20 29-MAY-14
349075 IRWD Ledger Inclue Bank: Bank of J Bank Account Cr Payment Number 	29-MAY-14 de Zero Amo Display P America N.A urrency: US Date 	INDUSTRIAL METAL SUPPLY CO unt Payments: Yes ayee Address: No . Branch: L D Payee Name 	PAY Void Payme os Angeles Payment Site Site NEWPORT BEACH PAY C IRVINE PURCHASE C PAY WILDOMAR H IRVINE PAY ORANGE 1 E ENCINO 1	Period From: 01-MAY-14 Account: Chec Currency: USD (US Dollar)	53.56 29-MAY-14 Report Date: 30-MAY-2014 15:15 Page: 2 To: 31-MAY-14 Date: Void Date king AP and PR 1,203.01 29-MAY-14 761.55 29-MAY-14 26,250.00 29-MAY-14 4,266.00 29-MAY-14 76.73 29-MAY-14 162.44 29-MAY-14 5,263.20 29-MAY-14 648.00 29-MAY-14 839.64 29-MAY-14
349075 IRWD Ledger Inclus Bank: Bank of J Bank Account C: Payment Number Payment Da 349076 349076 349077 349078 349078 349078 349080 349081 349082 349083 349084 349085 349085 349085	29-MAY-14 de Zero Amo Display P America N.A urrency: US Date 	INDUSTRIAL METAL SUPPLY CO unt Payments: Yes ayee Address: No . Branch: L D Payee Name 	PAY Void Payme os Angeles Payment Site Site NEWPORT BEACH PAY C IRVINE PURCHASE C PAY WILDOMAR H IRVINE PAY ORANGE 1 E ENCINO 1 LAKE FOREST PAY	Period From: 01-MAY-14 Account: Chec Currency: USD (US Dollar)	53.56 29-MAY-14 Report Date: 30-MAY-2014 15:15 Page: 2 To: 31-MAY-14 Date: Void Date king AP and PR Payment Amount Void Date 1,203.01 29-MAY-14 761.55 29-MAY-14 26,250.00 29-MAY-14 4,266.00 29-MAY-14 4,266.00 29-MAY-14 162.44 29-MAY-14 162.44 29-MAY-14 532.20 29-MAY-14 848.00 29-MAY-14 532.20 29-MAY-14 639.64 29-MAY-14 839.64 29-MAY-14
349075 IRWD Ledger Inclus Bank: Bank of J Bank Account C: Payment Number Payment Do 349076 349077 349077 349078 349079 349080 349081 349083 349083 349084 349085 349086 349085 349086 349087 349088	29-MAY-14 de Zero Amo Display P America N.A urrency: US Date ocument: IR 29-MAY-14 29-MAY-14 29-MAY-14 29-MAY-14 29-MAY-14 29-MAY-14 29-MAY-14 29-MAY-14 29-MAY-14 29-MAY-14 29-MAY-14 29-MAY-14 29-MAY-14 29-MAY-14 29-MAY-14 29-MAY-14	INDUSTRIAL METAL SUPPLY CO unt Payments: Yes ayee Address: No . Branch: L D Payee Name 	PAY Void Payme os Angeles Payment Site Site NEWPORT BEACH PAY C IRVINE PURCHASE C PAY WILDOMAR H IRVINE PAY ORANGE 1 E ENCINO 1 LAKE FOREST PAY PAY	Period From: 01-MAY-14 Account: Chec Currency: USD (US Dollar)	53.56 29-MAY-14 Report Date: 30-MAY-2014 15:15 Page: 2 To: 31-MAY-14 Date: Void Date king AP and PR 1,203.01 29-MAY-14 761.55 29-MAY-14 26,250.00 29-MAY-14 4,266.00 29-MAY-14 76.73 29-MAY-14 162.44 29-MAY-14 5,263.20 29-MAY-14 648.00 29-MAY-14 839.64 29-MAY-14
349075 IRWD Ledger Inclus Bank: Bank of J Bank Account C: Payment Number Payment Da 349076 349077 349078 349078 349078 349078 349080 349081 349084 349085 349084 349085 349086 349088 349089 349080	29-MAY-14 de Zero Amo Display P America N.A urrency: US Date 	INDUSTRIAL METAL SUPPLY CO unt Payments: Yes ayee Address: No . Branch: L D Payee Name 	PAY Void Paymen os Angeles Payment Site Site NEWPORT BEACH PAY C IRVINE PURCHASE C PAY WILDOMAR H IRVINE PAY ORANGE 1 E ENCINO 1 LAKE FOREST PAY IRVINE ATLANTA	Period From: 01-MAY-14 Account: Chec Currency: USD (US Dollar)	53.56 29-MAY-14 Report Date: 30-MAY-2014 15:15 Page: 2 To: 31-MAY-14 Date: Void Date king AP and PR 1,203.01 29-MAY-14 761.55 29-MAY-14 761.55 29-MAY-14 26,250.00 29-MAY-14 4,266.00 29-MAY-14 4,266.00 29-MAY-14 162.44 29-MAY-14 162.42 29-MAY-14 162.42 29-MAY-14 5,263.20 29-MAY-14 5,263.20 29-MAY-14 648.00 29-MAY-14 533.64 29-MAY-14 533.64 29-MAY-14 2,314.00 29-MAY-14 14,065.13 29-MAY-14 14,065.13 29-MAY-14
349075 IRWD Ledger Inclus Bank: Bank of J Bank Account Cr Payment Number Payment Do 349076 349077 349076 349077 349080 349083 349083 349084 349085 349086 349085 349086 349089 349089 349090	29-MAY-14 de Zero Amo Display P America N.A urrency: US Date 	INDUSTRIAL METAL SUPPLY CO unt Payments: Yes ayee Address: No . Branch: L D Payee Name 	PAY Void Paymen void Payment Payment Site NEWPORT BEACH PAY C IRVINE PURCHASE C PAY WILDOMAR H IRVINE PAY ORANGE 1 E ENCINO 1 LAKE FOREST PAY PAY IRVINE PAY LAKE ARES	Period From: 01-MAY-14 Account: Chec Currency: USD (US Dollar)	53.56 29-MAY-14 Report Date: 30-MAY-2014 15:15 Page: 2 To: 31-MAY-14 Date: Void Date king AP and PR Payment Amount Void Date 1,203.01 29-MAY-14 761.55 29-MAY-14 26,250.00 29-MAY-14 4,266.00 29-MAY-14 4,266.00 29-MAY-14 162.44 29-MAY-14 162.44 29-MAY-14 162.44 29-MAY-14 5,263.20 29-MAY-14 6,32.20 29-MAY-14 5,263.20 29-MAY-14 5,263.20 29-MAY-14 5,263.20 29-MAY-14 5,263.20 29-MAY-14 5,263.20 29-MAY-14 5,263.20 29-MAY-14 5,263.20 29-MAY-14 5,263.20 29-MAY-14 12,314.00 29-MAY-14 2,314.00 29-MAY-14 14,065.13 29-MAY-14
349075 IRWD Ledger Inclue Bank: Bank of J Bank Account Cr Payment Number 	29-MAY-14 de Zero Amo Display P America N.A urrency: US Date ocument: IR 29-MAY-14	INDUSTRIAL METAL SUPPLY CO unt Payments: Yes ayee Address: No . Branch: L D Payee Name 	PAY Void Payme os Angeles Payment Site Site NEWPORT BEACH PAY C IRVINE PURCHASE C PAY WILDOMAR H IRVINE PAY ORANGE 1 E ENCINO 1 LAKE FOREST PAY PAY PAY IRVINE ATLANTA LOS ANGELES O PAY	Period From: 01-MAY-14 Account: Chec Currency: USD (US Dollar)	53.56 29-MAY-14 Report Date: 30-MAY-2014 15:15 Page: 2 To: 31-MAY-14 Date: Void Date king AP and PR Payment Amount Void Date 1,203.01 29-MAY-14 761.55 29-MAY-14 26,250.00 29-MAY-14 4,266.00 29-MAY-14 4,266.00 29-MAY-14 162.44 29-MAY-14 5,263.20 29-MAY-14 4849.00 29-MAY-14 532.20 29-MAY-14 56.19 29-MAY-14 55,046.60 29-MAY-14 14,065.13 29-MAY-14 14,065.13 29-MAY-14 491.75 29-MAY-14 2,458.48 29-MAY-14 2,458.48 29-MAY-14 2,458.48 29-MAY-14 2,458.48 29-MAY-14 329-MAY-14 2,458.48 29-MAY-14 491.75 29-MAY-14
349075 IRWD Ledger Inclus Bank: Bank of J Bank Account Cr Payment Number Payment Da 349076 349077 349078 349078 349078 349078 349078 349080 349081 349084 349085 349084 349085 349084 349085 349084 349085 349084 349085 349084 349085 349084 349085 349084 349085 349084 349085 349084 349085 340	29-MAY-14 de Zero Amo Display P America N.A urrency: US Date 	INDUSTRIAL METAL SUPPLY CO unt Payments: Yes ayee Address: No . Branch: L D Payee Name 	PAY Void Paymen void Payment Payment Site Site NEWPORT BEACH PAY C IRVINE PURCHASE C PAY WILDOMAR H IRVINE PAY ORANGE 1 E ENCINO 1 LAKE FOREST PAY NAY NEWPORT BEACH PAY NEWPORT BEACH PAY WILDOMAR H IRVINE ATLANTA LOS ANGELES O PAY T IRVINE 2 ORANGE 2	Period From: 01-MAY-14 Account: Chec Currency: USD (US Dollar)	53.56 29-MAY-14 Report Date: 30-MAY-2014 15:15 Page: 2 To: 31-MAY-14 Date: Void Date king AP and PR Payment Amount Void Date 1,203.01 29-MAY-14 761.55 29-MAY-14 26,250.00 29-MAY-14 4,266.00 29-MAY-14 4,266.00 29-MAY-14 4,493.80 29-MAY-14 162.44 29-MAY-14 5,263.20 29-MAY-14 5,263.20 29-MAY-14 648.00 29-MAY-14 533.64 29-MAY-14 530.66 29-MAY-14 4,314.00 29-MAY-14 14,065.13 29-MAY-14 14,065.13 29-MAY-14 2458.48 29-MAY-14 146.00 29-MAY-14 16.00 29-MAY-14
349075 IRWD Ledger Inclue Bank: Bank of J Bank Account Cr Payment Number Payment Number Payment Do 349076 349076 349077 349077 349078 349080 349081 349082 349085 340	29-MAY-14 de Zero Amo Display P America N.A urrency: US Date 	INDUSTRIAL METAL SUPPLY CO unt Payments: Yes ayee Address: No . Branch: L D Payee Name 	PAY Void Paymen void Payment Payment Site Site NEWPORT BEACH PAY C IRVINE PURCHASE C PAY WILDOMAR H IRVINE PAY ORANGE 1 E ENCINO 1 LAKE FOREST PAY NAY NEWPORT BEACH PAY NEWPORT BEACH PAY WILDOMAR H IRVINE ATLANTA LOS ANGELES O PAY T IRVINE 2 ORANGE 2	Period From: 01-MAY-14 Account: Chec Currency: USD (US Dollar)	53.56 29-MAY-14 Report Date: 30-MAY-2014 15:15 Page: 2 To: 31-MAY-14 Date: Void Date king AP and PR Payment Amount Void Date 1,203.01 29-MAY-14 761.55 29-MAY-14 26,250.00 29-MAY-14 4,266.00 29-MAY-14 4,493.80 29-MAY-14 76.73 29-MAY-14 162.44 29-MAY-14 5,263.20 29-MAY-14 5,263.20 29-MAY-14 648.00 29-MAY-14 55,046.60 29-MAY-14 4,491.75 29-MAY-14 14,065.13 29-MAY-14 491.75 29-MAY-14 66.00 29-MAY-14 146.00 29-MAY-14
349075 IRWD Ledger Inclue Bank: Bank of J Bank Account Cr Payment Number 	29-MAY-14 de Zero Amo Display P America N.A urrency: US Date 	INDUSTRIAL METAL SUPPLY CO unt Payments: Yes ayee Address: No . Branch: L D Payee Name 	PAY Void Paymen void Payment Payment Site Site NEWPORT BEACH PAY C IRVINE PURCHASE C PAY WILDOMAR H IRVINE PAY ORANGE 1 E ENCINO 1 LAKE FOREST PAY NAY NEWPORT BEACH PAY NEWPORT BEACH PAY WILDOMAR H IRVINE ATLANTA LOS ANGELES O PAY T IRVINE 2 ORANGE 2	Period From: 01-MAY-14 Account: Chec Currency: USD (US Dollar)	53.56 29-MAY-14 Report Date: 30-MAY-2014 15:15 Page: 2 To: 31-MAY-14 Date: Void Date king AP and PR Payment Amount Void Date 1,203.01 29-MAY-14 761.55 29-MAY-14 26,250.00 29-MAY-14 4,266.00 29-MAY-14 4,266.00 29-MAY-14 4,493.80 29-MAY-14 162.44 29-MAY-14 5,263.20 29-MAY-14 5,263.20 29-MAY-14 648.00 29-MAY-14 533.64 29-MAY-14 530.66 29-MAY-14 4,314.00 29-MAY-14 14,065.13 29-MAY-14 14,065.13 29-MAY-14 2458.48 29-MAY-14 146.00 29-MAY-14 16.00 29-MAY-14
349075 IRWD Ledger Inclue Bank: Bank of J Bank Account Cr Payment Number Payment Number Payment Do 349076 349076 349077 349077 349078 349080 349081 349082 349085 349085 349085 349085 349085 349085 349088 349089 349090 349090 349091 349092 349093 349092 349093 349094 349095 349095 349096 349097	29-MAY-14 de Zero Amo Display P America N.A urrency: US Date 	INDUSTRIAL METAL SUPPLY CO unt Payments: Yes ayee Address: No . Branch: L D Payee Name 	PAY Void Paymen void Payment Payment Site Site NEWPORT BEACH PAY C IRVINE PURCHASE C PAY WILDOMAR H IRVINE PAY ORANGE 1 E ENCINO 1 LAKE FOREST PAY NAY NEWPORT BEACH PAY NEWPORT BEACH PAY WILDOMAR H IRVINE ATLANTA LOS ANGELES O PAY T IRVINE 2 ORANGE 2	Period From: 01-MAY-14 Account: Chec Currency: USD (US Dollar)	53.56 29-MAY-14 Report Date: 30-MAY-2014 15:15 Page: 2 To: 31-MAY-14 Date: Void Date king AP and PR Payment Amount Void Date 1,203.01 29-MAY-14 761.55 29-MAY-14 26,250.00 29-MAY-14 4,266.00 29-MAY-14 4,266.00 29-MAY-14 162.44 29-MAY-14 5,263.20 29-MAY-14 4,265.02 29-MAY-14 56.19 29-MAY-14 55,046.60 29-MAY-14 14,055.13 29-MAY-14 14,055.13 29-MAY-14 14,055.13 29-MAY-14 14,055.13 29-MAY-14 14,056.00 29-MAY-14 14,056.00 29-MAY-14 14,056.00 29-MAY-14 14,056.00 29-MAY-14 14,056.00 29-MAY-14 14,057.13 29-MAY-14 146.000 29-MAY-14 146.000 29-MAY-14 146.000 29-MAY-14 140.000 29-MAY-14 140.0000 29-MAY-14 140.0000 29-MAY-14 140.0000 29-MAY-14 140.0000 29-MAY-14 140.00000 29-MAY-14 140.0000 29-MAY-14 140.00000 29-MAY-14 140.00000000000000000000000000000000000
349075 IRWD Ledger Inclue Bank: Bank of J Bank Account Cr Payment Number 	29-MAY-14 de Zero Amo Display P America N.A urrency: US Date 	INDUSTRIAL METAL SUPPLY CO unt Payments: Yes ayee Address: No . Branch: L D Payee Name 	PAY Void Paymen void Payment Payment Site Site NEWPORT BEACH PAY C IRVINE PURCHASE C PAY WILDOMAR H IRVINE PAY ORANGE 1 E ENCINO 1 LAKE FOREST PAY NAY NEWPORT BEACH PAY NEWPORT BEACH PAY WILDOMAR H IRVINE ATLANTA LOS ANGELES O PAY T IRVINE 2 ORANGE 2	Period From: 01-MAY-14 Account: Chec Currency: USD (US Dollar)	53.56 29-MAY-14 Report Date: 30-MAY-2014 15:15 Page: 2 To: 31-MAY-14 Date: Void Date king AP and PR Payment Amount Void Date 1,203.01 29-MAY-14 761.55 29-MAY-14 26,250.00 29-MAY-14 4,266.00 29-MAY-14 4,266.00 29-MAY-14 162.44 29-MAY-14 5,263.20 29-MAY-14 4,2314.00 29-MAY-14 55.046.60 29-MAY-14 4,314.00 29-MAY-14 2,314.00 29-MAY-14 14,055.13 29-MAY-14 14,065.13 29-MAY-14 14,25.00 29-MAY-14 14,200 29-MAY-14 14,200 29-MAY-14 14,200 29-MAY-14 14,200 29-MAY-14 14,200 29-MAY-14 14,200 29-MAY-14 14,200 29-MAY-14 14,225.00 29-MAY-14 14,225.00 29-MAY-14 14,225.00 29-MAY-14 14,225.00 29-MAY-14 14,225.00 29-MAY-14 14,225.00 29-MAY-14 14,225.00 29-MAY-14 14,225.64 29-MAY-14 14,225.64 29-MAY-14
349075 IRWD Ledger Inclus Bank: Bank of J Bank Account C: Payment Number Payment Du 349076 349077 349077 349078 349079 349079 349080 349081 349082 349084 349085 349084 349085 349086 349087 349089 349090 349091 349092 349093 349094 349095 349095 349096 349097	29-MAY-14 de Zero Amo Display P America N.A urrency: US Date 	INDUSTRIAL METAL SUPPLY CO unt Payments: Yes ayee Address: No . Branch: L D Payee Name 	PAY Void Paymen void Payment Payment Site Site NEWPORT BEACH PAY C IRVINE PURCHASE C PAY WILDOMAR H IRVINE PAY ORANGE 1 E ENCINO 1 LAKE FOREST PAY NAY NEWPORT BEACH PAY NEWPORT BEACH PAY WILDOMAR H IRVINE ATLANTA LOS ANGELES O PAY T IRVINE 2 ORANGE 2	Period From: 01-MAY-14 Account: Chec Currency: USD (US Dollar)	53.56 29-MAY-14 Report Date: 30-MAY-2014 15:15 Page: 2 To: 31-MAY-14 Date: Void Date king AP and PR Payment Amount Void Date 1,203.01 29-MAY-14 761.55 29-MAY-14 26,250.00 29-MAY-14 4,266.00 29-MAY-14 4,266.00 29-MAY-14 4,263.00 29-MAY-14 162.44 29-MAY-14 5,263.20 29-MAY-14 5,263.20 29-MAY-14 5,263.20 29-MAY-14 4,393.64 29-MAY-14 5,314.00 29-MAY-14 14,065.13 29-MAY-14 14,065.13 29-MAY-14 14,065.13 29-MAY-14 14,460.00 29-MAY-14 14,660.00 29-MAY-14 14,660.00 29-MAY-14 14,660.00 29-MAY-14 14,065.13 29-MAY-14 14,055.14 29-MAY-14 15,569.49 29-MAY-14
349075 IRWD Ledger Inclus Bank: Bank of J Bank Account Cr Payment Number Payment Number Payment Do 349076 349076 349077 349076 349078 349080 349080 349081 349082 349083 349084 349085 349085 349085 349085 349085 349085 349085 349085 349085 349085 349091 349092 349092 349093 349095 349095 349095 349096 349097 349098	29-MAY-14 de Zero Amo Display P America N.A urrency: US Date 	INDUSTRIAL METAL SUPPLY CO unt Payments: Yes ayee Address: No . Branch: L D Payee Name 	PAY Void Paymen void Payment Payment Site Site NEWPORT BEACH PAY C IRVINE PURCHASE C PAY WILDOMAR H IRVINE PAY ORANGE 1 E ENCINO 1 LAKE FOREST PAY NAY NEWPORT BEACH PAY NEWPORT BEACH PAY WILDOMAR H IRVINE ATLANTA LOS ANGELES O PAY T IRVINE 2 ORANGE 2	Period From: 01-MAY-14 Account: Chec Currency: USD (US Dollar)	53.56 29-MAY-14 Report Date: 30-MAY-2014 15:15 Page: 2 To: 31-MAY-14 Date: Void Date king AP and PR Payment Amount Void Date 1,203.01 29-MAY-14 761.55 29-MAY-14 26,250.00 29-MAY-14 4,266.00 29-MAY-14 4,493.80 29-MAY-14 76.73 29-MAY-14 162.44 29-MAY-14 5,263.20 29-MAY-14 5,263.20 29-MAY-14 848.00 29-MAY-14 5,263.20 29-MAY-14 5,263.20 29-MAY-14 848.00 29-MAY-14 55,046.60 29-MAY-14 55,046.60 29-MAY-14 4,491.75 29-MAY-14 14,065.13 29-MAY-14 14,065.13 29-MAY-14 14,065.02 29-MAY-14 14,065.02 29-MAY-14 14,052-MAY-14 143,235.64 29-MAY-14 172.37 29-MAY-14 143,235.64 29-MAY-14 1,206.47 29-MAY-14 1,206.47 29-MAY-14
349075 IRWD Ledger Includ Bank: Bank of J Bank Account Cr Payment Number Payment Du 349076 349076 349076 349077 349078 349078 349078 349080 349081 349082 349083 349084 349085 349084 349085 349088 349090 349091 349092 349094 349095 349095 349096 349097	29-MAY-14 de Zero Amo Display P America N.A urrency: US Date 	INDUSTRIAL METAL SUPPLY CO unt Payments: Yes ayee Address: No . Branch: L D Payee Name 	PAY Void Payme Payment Site Site Site Payment Site Pay PAY PAY VORASE C PAY WILDOMAR H IRVINE PAY ORANGE 1 E ENCINO 1 LAKE FOREST PAY PAY PAY IRVINE ATLANTA LOS ANGELES O PAY T IRVINE 2 SANTA ANA 2 NEWPORT BEACH POMY IRVINE PAY ATLANTA LOS ANGELES O PAY T IRVINE 2 SANTA ANA 2 NEWPORT BEACH POMY IRVINE PAY LA MIRADA YORBA LINDA PAY	Period From: 01-MAY-14 Account: Chec Currency: USD (US Dollar)	53.56 29-MAY-14 Report Date: 30-MAY-2014 15:15 Page: 2 To: 31-MAY-14 Date: Void Date king AP and PR Payment Amount Void Date 1,203.01 29-MAY-14 761.55 29-MAY-14 26,250.00 29-MAY-14 4,266.00 29-MAY-14 4,266.00 29-MAY-14 4,263.00 29-MAY-14 162.44 29-MAY-14 5,263.20 29-MAY-14 5,263.20 29-MAY-14 5,263.20 29-MAY-14 4,393.64 29-MAY-14 5,314.00 29-MAY-14 14,065.13 29-MAY-14 14,065.13 29-MAY-14 14,065.13 29-MAY-14 14,460.00 29-MAY-14 14,660.00 29-MAY-14 14,660.00 29-MAY-14 14,660.00 29-MAY-14 14,065.13 29-MAY-14 14,055.14 29-MAY-14 15,569.49 29-MAY-14

https://oprap1.irwd.com:4443/OA_CGI/FNDWRR.exe?temp_id=2549446969

349103 349104 349105 349106 349107 349108 349109 349110 349110 349111 349112 349113 IRWD Ledger Includ	29-MAY-14 29-MAY-14 29-MAY-14 29-MAY-14 29-MAY-14 29-MAY-14 29-MAY-14 29-MAY-14 29-MAY-14 29-MAY-14 29-MAY-14	PRIME CONTROLS COMPANY INC PRUDENTIAL OVERALL SUPPLY FTI SAND & GRAVEL INC RAM AIR ENGINEERING INC RBF CONSULTING REFRIGERATION SUPPLIES RMC WATER AND ENVIRONMENT SANTA MARGARITA FORD SECURTEC DISTRICT PATROL IN SHAMROCK SUPPLY CO INC unt Payments: Yes ayee Address: No	SANTA ANA CORONA LAKE FOREST PASADENA PAY WALNUT CREEK IRVINE RSM PAY ANAHEIM	nt Register Period From: 01-MAY-14	3,743.93 527.76 872.87 600.00 498.64 7,818.00 331.43 306.04 2,200.00 27.78 Report Date: 30-MA Page:	29-MAY-14 29-MAY-14 29-MAY-14 29-MAY-14 2-2014 15:19 3 -14				
Bank, Bank of N		-		Accounts of						
Ballk; Ballk OL M	Bank: Bank of America N.A. Branch: Los Angeles Account: Checking AP and PR									
Bank Account Cu	rrency: US	D	Payment	Currency: USD (US Dollar)						
	-		-	1						
Payment Number	Date	Payee Name	Site	Address	Payment Amount	Void Date				
Payment Do	cument: IR	WD CHECK								
349114	29-MAY-14	SOUTH COAST AIR QUALITY MAN	PAY		356,82	29-MAY-14				
349115		SOUTH COAST ANSWERING SERVI				29-MAY-14				
349116	29-MAY-14	SOUTHERN CALIFORNIA EDISON	ROSEMEAD		133,884.92	29-MAY-14				
349117		SOUTHERN CALIFORNIA SECURIT			107.76	29-MAY-14				
349118		SOUTHERN COUNTIES LUBRICANT			2,146.29					
349119		SUPPORT PRODUCTS SERVICES				29-MAY-14				
349120						29-MAY-14				
349121	29-MAY-14	TESTAMERICA LABORATORIES, I	DALLAS 3			29-MAY-14				
349122	29-MAY-14	TETRA TECH, INC	DENVER 2		38,400.61					
349123 349124	29-MAI-14	TETRA TECH, INC THE GAS COMPANY THE NEW HOME COMPANY TODAY REAL ESTATE	MONTERET PARK 1			29-MAY-14				
349124 349125	29-MAI-14	THE NEW HOME COMPANY	THETTN			29-MAY-14 29-MAY-14				
349126	29-MAY-14	TROPICAL PLAZA NURSERY INC	PAY			29-MAI-14 29-MAY-14				
349127	29-MAY-14	TRUCPARCO	ANAHETM			29-MAY-14				
349128	29-MAY-14	TRUCPARCO ULTIMATE DETAILING ULTRA SCIENTIFIC	PURCHASE			29-MAY-14				
349129	29-MAY-14	ULTRA SCIENTIFIC	NORTH KINGSTON			29-MAY-14				
349130	29-MAY-14	UNITED SITE SERVICES OF CAL	PHOENIX			29-MAY-14				
349131	29-MAY-14	UNIVAR USA INC	PAY		1,941.85	29-MAY-14				
349132		URBAN WATER INSTITUTE INC	LAKE FOREST		1,500.00	29-MAY-14				
349133		URS CORPORATION	PAY		30,990.00					
349134		US BANK NAT'L ASSOCIATION N			40,721.52					
349135		VAUGHAN'S INDUSTRIAL REPAIR			8,092.27					
349136		VERIZON CALIFORNIA INC	PAY			29-MAY-14				
349137 349138		VERIZON WIRELESS SERVICES L VERTECH INDUSTRIAL SYSTEMS,			6,359.30					
349138 349139					20,490.14	29-MAY-14				
349139		WALTERS WHOLESALE ELECTRIC WASTE MANAGEMENT OF ORANGE			1,850.08	29-MAY-14 29-MAY-14				
349141		WATERLINE TECHNOLOGIES INC			2,840.00					
349142		WAXIE'S ENTERPRISES, INC	LOS ANGELES			29-MAY-14				
349143		WECK LABORATORIES INC	PAY		3,075.00					
		-			-,					
				Payment Document Subtota	1 1,151,889.35					

	Payment Document Subtotal	1,151,889.35
	Bank Account Subtotal	1,151,889.35
IRWD Ledger		Report Date: 30-MAY-2014 15:19
	Void Payment Register	Page: 4
Include Zero Amount Payments: Yes	Period From: 01-MAY-14	To: 31-MAY-14
Display Payee Address: No		Date: Void Date
Report Count: 106	Report Total	1,151,889.35 Total Voids

*** End of Report ***

17,317,474.48 Total Disbursements <1,151,889.35> Total Voids 16,165,585.13

D-27

https://oprap1.irwd.com:4443/OA_CGI/FNDWRR.exe?temp_id=2549446969

Exhibit "E"

IRWD Gov Code 53065.5 Disclosure Report

Payment or Reimbursements for Individual charges of \$100 or more per transaction for services or product received. 01-MAY-2014 to 31-MAY-2014

.

.

NAME	CHECK	CHECK DATE	TRANSACTION	ITEM DESCRIPTION	EXPENSE JUSTIFICATION
Bailey, Johnathan R	348773	22-May-14	160.00	Membership/Certification	Collection System Grade II Certificate Test Fee
Bonkowski, Leslie	348442	8-May-14	155.39	Other(Misc)	Meeting supplies
Burton, Kevin	348441	8-May-14	115.00	Membership/Certification	Certificate renewal - Mechanical Engineer
Collazo, Carlos	348594	15-May-14	120.00	Membership/Certification	CA Dept of Public Health Water Distribution Operator Grade III Renewal
Daniel, Matthew	349014	29-May-14	148.00	Membership/Certification	CWEA membership renewal fee
Figueroa, Jorge	348234	1-May-14	406.08	Other(Misc)	Annual Tool Expense Reimbursement FY 13-14
Figueroa, Jorge	348234	1-May-14	149.39	Other(Misc)	Annual Tool Expense Reimbursement FY 13-14
Fike, Christopher	349019	29-May-14	300.00	Membership/Certification	Grade III Wastewater Treatment Plant Operator Certification renewal
Garza, Gaspar	348437	8-May-14	340.00	Membership/Certification	Grade V Wastewater Treatment Plant Operator Certification renewal
Lin, Eileen	348435	8-May-14	1,295.00	Other(Misc)	CalCPA Annual Seminar/Training Courses
Malloy, Steven	348447	8-May-14	199.00	Airfare	Attended CWEA Annual Conf., San Jose, CA 4/30/2013 - 5/1/2014
Matheis, Mary Aileen	348445	8-May-14	206.00	Lodging	Attended ACWA Legislative Symposium, Sacramento, CA 3/4/2014
Moeder, Jacob	348439	8-May-14	115.00	Membership/Certification	Certificate renewal - Professional Engineer
Perry, Rick	349016	29-May-14	671.39	Other(Misc)	Annual Tool Expense Reimburesment FY 13-14
Pfister, Ken	348599	15-May-14	242.60	Auto Rental	Attended SWOA Annual Symposium, Santa Rosa, CA 5/5/2014 - 5/7/2014
Reed, Shannon	348446	8-May-14	152.88	Mileage	Attended CAPIO Annual Conf., Santa Barbara, CA 4/10/2014 - 4/11/2014
Sanchez, Hector	348438	8-May-14	200.00	Other(Misc)	Safety shoes reimbursement
Sanchez, Hector	349012	29-May-14	204.95	Other(Misc)	Annual Tool Expense Reimbursement FY 13-14
Sanchez, Hector	349012	29-May-14	119.64	Other(Misc)	Annual Tool Expense Reimbursement FY 13-14
Sanchez, Hector	349012	29-May-14	170.30	Other(Misc)	Annual Tool Expense Reimbursement FY 13-14
Schreck, Jeff	348233	1-May-14	181.44	Other(Misc)	Safety shoes reimbursement
Total Amount:			\$ 5,652.06		

e ane esta assurate la L

June 23, 2014 Prepared by: R. Lee Submitted by: P. Sheilds Approved by: Paul Cook

CONSENT CALENDAR

APPROVAL OF IRWD'S SHARE OF SOCWA'S FISCAL YEAR 2014-15 OPERATING BUDGET

SUMMARY:

Staff has been provided IRWD's share of the South Orange County Wastewater Authority (SOCWA) Fiscal Year (FY) 2014-2015 Operating Budget which reflects a decrease of \$8,206 from the FY 2013-14 Operating Budget. Staff recommends that the Board approve IRWD's share of the SOCWA Operations and Maintenance (O&M) budget in the amount of \$255,208.

BACKGROUND:

IRWD is a member agency of SOCWA for the Los Alisos Water Recycling Plant (LAWRP) effluent disposal capacity within SOCWA's Aliso Creek Ocean Outfall. IRWD is responsible to fund a portion of SOCWA's General Fund; Project Committee 2 Water Reclamation Permitting; Pretreatment Program; and Project Committee 21 and 24 Capital Replacement, Operation, and Maintenance expenses. These expenses are allocated based on capacity ownership and a percentage of agencies' effluent flows.

The SOCWA Operations and Maintenance (O & M) budget is subject to the approval of each member agencies' governing body. IRWD's portion of SOCWA's O&M budget for FY 2014-15 is \$255,208 as shown in Exhibit "A". This reflects a decrease of \$8,206 from FY 2013-14 O&M budget.

FISCAL IMPACTS:

Sufficient funds are included in IRWD's approved FY 2014-15Operating Budget for these costs. The IRWD portion of the SOCWA capital budget is managed through IRWD's capital program budget, and SOCWA is not planning to perform any capital related projects that pertains to IRWD's portion of the system; therefore, no capital funding is allocated for FY 2014-15.

ENVIRONMENTAL COMPLIANCE:

Not applicable.

COMMITTEE STATUS:

This item was reviewed by the Engineering and Operations Committee on June 17, 2014.

Consent Calendar: Approval of IRWD's Share of SOCWA's FY 2014-15 Operating Budget June 23, 2014 Page 2

<u>RECOMMENDATION</u>:

THAT THE BOARD APPROVE IRWD'S SHARE OF SOCWA'S OPERATIONS AND MAINTENANCE FISCAL YEAR 2014-15 BUDGET IN THE AMOUNT OF \$255,208.

LIST OF EXHIBITS:

Exhibit "A" - SOCWA's Summary of Member Agency Allocations for FY 2014-15

EXHIBIT "A"

South Orange County Wastewater Authority Summary of Member Agency Allocations - TOTALS

	PROJECT COMMITTEES	CLB	csc	CSIC	EBSD	ETWD	IRWD	MNWO	SCWD	SMWD	тсюр	Totals
PC 2 PC 3A PC 15 PC 17	Treatment Plant - JBL Treatment Plant - 3A Treatment Plant CTP Treatment Plant - RTP	2,165,932 717,512		4,912,165	121,799 28,729	1,003,698		3,415,368 4,606,920 858,010 10,911,326 149,880	3,939,791 2,299,804 498,980 133,800	3,555,611 1,215,970 383,887	1.2.2.2	15,822,935 5,822,890 5,445,545 13,160,249 1,014,170
PC 5 PC 24 PC 2(50) PC 21 PC 23 GF PT	Ocean Outfall - San Juan Creek Ocean Outfall - Aliso Creek Water Reclamation Permitting Effluent Transmission Main North Coast Interceptor General Fund Pretreatment Program	106,896 298,389 28,015 15,830	165,214 26,649 15,252	181,389 14,060 30,737 26,355	4,188 11,111 26,719 1,372	174,335 13,760 34,231 30,064 13,170	158,923 16,290 34,231 29,703 16,061	190,423 65,150 24,338 35,580 53,420	44,285 19,450 31,714 42,432	45,540 30,806 57,583	18,430 3,013	679,05(192,68(92,80(309,50) 273,00(241,47)
	TOTALS	3,332,574	207,115	5,164,706	193,918	1,269,258	255,208	20,310,415	7,010,256	5,289,397	21,443	43,054,2

FY 2013-14												
919-19-	PROJECT COMMITTEES	CLB	csc	CSIC	EBSD	ETWD	IRWD	MNWD	SCWD	SMWD	TCWD	Totals
				2 4 70 707		_		1,368,676	1,705,040	1,718,647	1.0	6,963,070
PC 2	Treatment Plant - JBL	÷ .	· · ·	2,170,707		2		2,152,883		273,547		2,426,430
PC 3A	Treatment Plant - 3A		-	.7	156,558			1.166,236	2,322,978		2	6,142,780
PC 15	Treatment Plant CTP	2,497,008	-			677.950		6.192.369	350,841		× 1	7,757,540
PC 17	Treatment Plant - RTP	515,998	1		20,482	677,850	~	113,910	109,240	285,230	× 1	778,120
PC S	Ocean Outfall - San Juan Creek	×	126,670	143,070			170 280	243,587	56,056		12	737,200
PC 24	Ocean Outfall - Aliso Creek	95,915			4,690	166,072	170,880	70,610	21,589	48,922	21.390	219,950
PC 2(SO)	Water Reclamation Permitting	-	•	18,420	~	14,657	24,362			40,522	21,550	67,650
PC 21	Effluent Transmission Main		2.1	-	~	23,916	23,916	19,818			72	416,000
PC 23	North Coast Interceptor	401,066			14,934	295			24.545	10 796	3.010	272,750
GF	General Fund	28,035	26,505	30,865	26,675	30,136	29,656	35,466	31,616	30,786		229,000
PT	Pretreatment Program	14,700	14,600	25,800	1,300	12,400	14,600	51,600	39,200	54,800		229,000
a transfer to	TOTALS	3,552,722	167,775	2,388,862	224,639	925,031	263,414	11,415,155	4,636,560	2,411,932	24,400	26,010,490

	PROJECT COMMITTEES	CLB	CSC	CSIC	EBSD	ETWD	IRWD	MNWD	SCWD	SMWD	TCWD	Totals
000	Freatment Plant - IBI.			2,741,458		*	1	2,046,692	2,234,751	1,936,954	- 12 A	8,859,865
PC 2			2	2,741,135		× 1		2,454,037		942,423		3,396,46
PC 3A	Treatment Plant - 3A	(331,076)	2	2.1	(34,759)	2 1	140	(308,226)	(23,174)			(697,23
°C 15	Treatment Plant - CTP	201,514			8,247	325,848	200	4,718,957	148,139	5		5,402,70
PC 17	Treatment Plant - RTP Ocean Outfall - San Juan Creek	201,514	38,544	38,319	5.1		1	35,970	24,560	98,657	75	236,05
		10,981	30,511		(502)	8,263	(11,957)	(53,164)	(11,771)		2.1	(58,15
C 24	Ocean Outfall - Aliso Creek	10,561		(4,360)	,	(897)	(8.072)	(5,460)	(2,139)	(3,382)	(2,960)	(27,27
PC 2(SO)	Water Reclamation Permitting		28	(1,500)		10,315	10,315	4,520	21	× 1		25,15
PC 21	Effluent Transmission Main		00 (*		(3,823)		2.1		÷1	34	8. J	(106,50
PC 23	North Coast Interceptor	(102,677)	144	(128)	44	(72)	47	114	98	20	3	25
GF	General Fund	(20)		555	72	770	1,461	1,820	3,232	2,783	30 D)	12,47
Tq	Pretreatment Program	1,130	652	555	12	,,0	2,401	1,02.0	,			
	TOTALS	(220,148)	39,340	2,775,844	(30,721)	344,227	(8,205)	8,895,260	2,373,696	2,877,465	(Z,957)	17,043,80

June 23, 2014 Prepared by: H. Cho/M. Cortez Submitted by: K. Burton^{KLB} Approved by: Paul Cook

CONSENT CALENDAR

SYPHON RESERVOIR INTERIM FACILITIES BUDGET INCREASE, EXPENDITURE AUTHORIZATION, AND VARIANCE

SUMMARY:

The Syphon Reservoir Interim Facilities Project is currently under construction. The improvements include a filtration system, chlorination system, and pipeline modifications to connect the Syphon Reservoir to the Zone A recycled water system. Additional budget and Expenditure Authorization are required due to additional design and construction costs for the District's cost-sharing of the recently installed 8-inch sewer across Portola Parkway, electrical modifications, canopy construction, and SCADA integration. Staff recommends that the Board:

- Authorize a budget increase for Project 30374 in the amount of \$189,100 from \$2,732,300 to \$2,921,400;
- Approve an Expenditure Authorization for Project 30374 in the amount of \$189,100; and
- Authorize the General Manager to execute Variance No. 5 in the amount of \$10,500 to URS Corporation, Inc. for the Syphon Reservoir Interim Facilities, Project 30374.

BACKGROUND:

IRWD purchased Syphon Reservoir from The Irvine Company in 2010 to provide additional recycled water storage. While the long-term storage capacity of the reservoir is being determined, this project will construct chlorination facilities, strainers and pipeline improvements to connect Syphon Reservoir to the Zone A recycled water system. Construction is on-going, and completion is currently on schedule for July 31, 2014. A budget increase and an Expenditure Authorization are required due to additional design and construction costs as described below.

Additional Costs:

Additional construction work includes electrical modifications required to include high pressure alarms to the strainer backwash pump and chemical pumps, a flow switch alarm to the safety shower, and construction of a small canopy over the air compressor. The costs for these modifications are approximately \$30,000 and will be processed as change orders under the General Manager's authorization.

IRWD and Crean entered into a Reimbursement Agreement for the cost-sharing of the 8-inch sewer that crosses Portola Parkway serving both IRWD and Crean. This sewer will carry backwash from IRWD's strainers. IRWD's share of the cost is approximately \$75,000.

URS Corporation, Inc. completed additional design work for the electrical modifications mentioned above and an access road realignment. The road was re-designed to provide a safer transition to the existing road that runs along the Highline Canal to the southeast of the reservoir.

hc Syphon Reservoir Interim Facilities CCO

URS also designed a staff-requested canopy to protect the air compressor. URS submitted Variance No. 5 in the amount of \$10,500 for this work. Staff reviewed the variance and found the work effort and cost fair and reasonable; Variance No. 5 is attached as Exhibit "A".

Lastly, additional consultant and staff time to complete construction is required. This work includes SCADA integration to be completed by IRWD's consultant, Vertech, at a fee \$49,900, and staff's construction administration time, which is approximately \$25,000.

FISCAL IMPACTS:

Project 30374 (3729) is included in the FY 2013-14 Capital Budget. Staff requests a Budget increase and an Expenditure Authorization as shown in the table below and in Exhibit "B".

Project	Current	Addition	Total	Existing	This EA	Total EA
No.	Budget	<reduction></reduction>	Budget	EA	Request	Request
30374 (3729)	\$2,732,300	\$189,100	\$2,921,400	\$2,732,300	\$189,100	\$2,921,400

ENVIRONMENTAL COMPLIANCE:

This project is subject to the California Environmental Quality Act (CEQA) and in conformance of California Code of Regulations Title 14, Chapter 3, Article 6, a Notice of Intent to adopt a Mitigated Negative Declaration was filed with the County of Orange on December 15, 2012. Pursuant to State Guideline §15073, the IS/MND was made available for public review for a period of 30 days beginning December 15, 2012 and concluded January 14, 2013. The Mitigated Negative Declaration was adopted by the Irvine Ranch Water District Board of Directors on January 28, 2013.

COMMITTEE STATUS:

This item was reviewed by the Engineering and Operations Committee on June 17, 2014.

RECOMMENDATION:

THAT THE BOARD AUTHORIZE A BUDGET INCREASE FOR PROJECT 30374 (3729) IN THE AMOUNT OF \$189,100 FROM \$2,732,300 TO \$2,921,400; APPROVE AN EXPENDITURE AUTHORIZATION FOR PROJECT 30374 (3729) IN THE AMOUNT OF \$189,100; AND AUTHORIZE THE GENERAL MANAGER TO EXECUTE VARIANCE NO. 5 IN THE AMOUNT OF \$10,500 WITH URS CORPORATION, INC. FOR THE SYPHON RESERVOIR INTERIM FACILITIES, PROJECT 30374 (3729).

LIST OF EXHIBITS:

Exhibit "A" – Variance No. 5 (URS Corporation) Exhibit "B" – Expenditure Authorization

EXHIBIT "A"



May 27, 2014

Mr. Harry Cho, P.E. Irvine Ranch Water District 3512 Michelson Dr. Irvine, CA 92612-1799

Subject: Variance No. 5 for additional Construction Phase Services

Reference: Construction Phase Services for Syphon Reservoir Interim Facilities (Project 30374)

Dear Harry:

This letter presents the scope and costs for Variance No. 5 for the referenced project.

I. Additional Services

Additional services provided during the construction phase include:

- Provide engineering services for relocation/re-grading of the site and access road along the Crean Sports Complex property line, additional coordination with SCE, revisions to the power supply plan, and design of a metal canopy for the outdoor air compressor equipment.
- Provide engineering services and permit fees for resubmittal of the Fire Master Plan to OCFA. The Fire Master Plan will need to be revised and resubmitted to OCFA to account for relocation and re-grading of the site access road through the Crean Sports Complex.

II. Budget

The total fee for construction phase services is \$10,500. A breakdown of labor hours and costs is attached (see Table 1). Should you have any questions or need additional information, please feel free to call Bryan Paine at 714.433.7652.

Sincerely, URS Corporation

As your C

Bryan Paine, P.E. Project Engineer

Enclosures

URS Corporation 2020 East First Street, Suite 400 Santa Ana, CA 92705 Tel: 714.835.6886 Fax: 714.433.7701

Joseph Long Project Manager

1

A-1

Table 1 - Estimated Labor Hours and Fees Irvine Ranch Water District Syphon Reservoir interim Facilities Project Variance No. 5 May 27, 2014

Task No.	Task Description	Project Manager \$185	Principal Engineer- GIA/GC \$170	Project Engineer \$130	Staff Engineer	Senior GAD Technician		TOTAL HOURS	TOTAL LABOR	Electrical Subconsultant Moraes/Pham	Direct Costs / Materials ¹	TOTAL.
TASK 3	: Construction Phase Services											
1.	Project Meetings											
2.	Contractor's RFI (10 Additional RFIs)											
3.	Minor Plan Revisions	8	4	24	4	30	6	76	\$8,210	\$2,000	\$290	\$10,500
4.	Site Visits									I		
5.	Shop Drawing Reviews (10 Additional Reviews)											
6.	Prepare Record Drawings											
7.	Prepare Plans for 550 LF of 4" Potable Water Pipeline		L									
8.	Prepare Plans for 800 LF of 8" Gravity Sewer Pipeline											
	toral classes								1.510	62.000	100	\$00.50C

Footnotes:

1. Direct costs include \$205.00 permit fee for Fire Master Plan resubmittal to OCFA and mileage to/from OCFA.

IRVINE RANCH WATER DISTRICT PROFESSIONAL SERVICES VARIANCE

Project Title: Syphon Reservoir Interim Facilities

Project No.: PR 30374	Date: May 27, 2014
110jeet 110 <u>1 K 50574</u>	
Purchase Order No.: 508179	Variance No.: Five
1 dichase Order 110 <u>500175</u>	

Originator: [] IRWD [X] ENGINEER/CONSULTANT [] Other (Explain)____

Description of Variance (attach any back-up material):

Design services for relocation/re-grading of the site and access road along the Crean Sports Complex property line, additional coordination with SCE, revisions to the power supply plan, design of a metal canopy for the outdoor air compressor equipment, revisions to the Fire Master Plan and resubmittal to Orange County Fire Authority.

Engineering & Management Cost Impact:

Classification	Manhours	Billing Rate	Labor \$	Direct Costs	Subcon. \$	Total \$
Project Manager	8	\$185	\$1,480	\$0	\$0	\$1,480
Principal Engineer	4	\$170	\$680	\$0	\$0	\$680
Project Engineer	24	\$130	\$3,120	\$290	\$2,000	\$5,410
Staff Engineer	4	\$80	\$320	\$0	\$0	\$320
Senior CAD Technician	30	\$75	\$2,250	\$0	\$0	\$2,250
Admin./Reprographics Technician	6	\$60	\$360	\$0	\$0	\$360
					Total \$ =	\$10,500

Schedule Impact:

Task	Task	Original	Schedule	New
No.	Description	Schedule	Variance	Schedule
3	Construction Phase Services	June 2013	+ 12 Month	June 2014

Required Approval Determination:

Total Original Contract	\$ <u>170,000</u>	[] General Manager: Single Variance less than or equal to \$30,000.
Previous Variances \$ <u>99,410</u> This Variance \$ <u>10,500</u> Total Sum of Variances New Contract Amount Percentage of Total Variances to Original Contract	\$ <u>109,910</u> \$ <u>279,910</u> 64.7_%	 [] Committee: Single Variance greater than \$30,000, and less than or equal to \$60,000. [] Board: Single Variance greater than \$60,000. [X] Board: Cumulative total of Variances greater than \$60,000, or 30% of the original contract, whichever is higher.
Project Engineer/Manager Engineer's/Consultant's Management	ny Name <u>5/27/14</u> Date <u>5/27/14</u> Date	IRVINE RANCH WATER DISTRICT W Ren 1 Bula 6/16/14 Department Director Date General Manager/Comm./Board Date
IRVINE RANCH WATER I	DISTRICT	

Professional Services Agreement Variance Form - Exhibit C (Varia

A-3

Rev. 07/11

PROFESSIONAL SERVICES VARIANCE REGISTER

Project Title: <u>Syphon Reservoir Interim Facilities</u>

Project No.	: <u>PR 30374</u> Project Manager:	Harry Cho		
Variance		Dat	es	Variance
No.	Description	Initiated	Approved	Amount
One	Reimbursement of OCFA permit fees and extra external reproduction costs. Additional labor for design of reservoir aeration system, labor for revising plans and Project Manual to account for rough grading delays at Crean Sports Complex site, labor for combining Project Manuals for Syphon Reservoir Pipeline Project and Syphon Reservoir Interim Facilities Project into one document, and labor for preparing the OCFA Fire Master Plan.	1/7/2013	1/25/2013	\$24,460
Two	Construction plan revisions for removal of the strainer backwash lift station, addition of a buried backwash-holding tank, relocation of proposed utilities due to unforeseen buried obstructions, relocation of proposed facilities due to redesign of the Crean Sports Complex (by others), review of 50 additional shop drawings, and additional coordination with SCE.	4/29/2013	5/2/2013	\$25,000
Three	Prepare revisions to the construction plans to account for design changes by others related to the proposed Crean Sports Complex. Design impacts include relocation of the access road, relocation of the proposed 4-inch domestic water, relocation of the SCE conduit, meter, and transformer and relocation of the proposed storm drain system. Provide additional coordination with IRWD, Hunsaker, and SCE during the construction phase. Provide twenty (20) additional shop drawing reviews.	8/23/2013	8/28/2013	\$10,000
Four	Design of 800 LF of 8-inch gravity sewer, 550 LF of 4-inch potable water, 50 LF of 4-inch drain, plan revisions to the site access road, site gate/fencing, compressed air piping, site grading, mechanical piping, and disinfection facilities. Revise and resubmit the Fire Master Plan. Provide ten (10) additional shop drawing reviews. Respond to ten (10) additional contractor's requests for information (RFI).	2/11/2014	3/19/2014	\$39,950

Variance		Dat	tes	Variance
No.	Description	Initiated	Approved	Amount
Five	Design services for relocation/re-grading of the site and access road along the Crean Sports Complex property line, additional coordination with SCE, revisions to the power supply plan, design of a metal canopy for the outdoor air compressor equipment, revisions to the Fire Master Plan and resubmittal to Orange County Fire Authority.	5/27/2014		\$10,500



IRVINE RANCH WATER DIST

Expenditure Authorization

SYPHON RESERVOIR INTERIM IMPROVEMENTS

Project Name:SYPHON RESERVOIR IEPMS Project No:30374EA No:6Oracle Project No:3729Project Manager:CORTEZ, MALCOLMProject Engineer:CHO, HARRYRequest Date:June 10, 2014

Summary of Direct Cost Authorizations

Previously Approved EA Requests:	\$2,732,300	
This Request:	\$189,100	
Total EA Requests:	\$2,921,400	
Previously Approved Budget:	\$2,732,300	
Budget Adjustment Requested this EA:	\$189,100	
Updated Budget:	\$2,921,400	
Budget Remaining After This EA	\$0	

ID Split: Regional Reclaimed Water Split with LAWD (11/08) Improvement District (ID) Allocations

<u>ID No.</u>	Allocation %	Source of Funds
211	2.1	CAPITAL FUND
212	13.2	BONDS YET TO BE SOLD**
213	4.8	BONDS YET TO BE SOLD**
215	.7	CAPITAL FUND
221	13.2	BONDS YET TO BE SOLD**
230	9.6	BONDS YET TO BE SOLD**
235	7.9	PREVIOUSLY SOLD BONDS
240	7.7	BONDS YET TO BE SOLD**
250	31.7	BONDS YET TO BE SOLD**
261	9.1	BONDS YET TO BE SOLD**
Total	100.0%	

Comments:

Phase	This EA Request	Previous EA Requests	EA Requests to Date	This Budget Request	Previous Budget	Updated Budget	Start	Finish
ENGINEERING DESIGN - IRWD	0	45,000	45,000	0	45,000	45,000	5/12	1/13
ENGINEERING DESIGN - OUTSIDE	0	250,000	250,000	0	250,000	250,000	5/12	1/13
DESIGN STAFF FIELD SUPPORT	0	5,000	5,000	0	5,000	5,000	5/12	1/13
ENGINEERING - CA&I IRWD	35,000	80,000	115,000	35,000	80,000	115,000	2/13	4/14
ENGINEERING - CA&I OUTSIDE	25,000	130,000	155,000	25,000	130,000	155,000	2/13	4/14
CONSTRUCTION FIELD SUPPORT	0	5,000	5,000	0	5,000	5,000	2/13	4/14
CONSTRUCTION	120,000	2,020,000	2,140,000	120,000	2,020,000	2,140,000	2/13	4/14
LEGAL	0	2,000	2,000	0	2,000	2,000	5/12	4/14
ENGINEERING ENVIRONMENTAL-OUTS	0	65,000	65,000	0	65,000	65,000	5/12	4/14
Contingency - 5.00% Subtotal	\$9,100	\$130,300	\$139,400	\$9,100	\$130,300	\$139,400		
	\$189,100	\$2,732,300	\$2,921,400	\$189,100	\$2,732,300	\$2,921,400		
Estimated G/A - 170.00% of direct labor*	\$59,500	\$229,500	\$289,000	\$59,500	\$229,500	\$289,000		
Total	\$248,600	\$2,961,800	\$3,210,400	\$248,600	\$2,961,800	\$3,210,400		
Direct Labor	\$35,000	\$135,000	\$170,000	\$35,000	\$135,000	\$170,000]	

*EA includes estimated G&A. Actual G&A will be applied based on the current ratio of direct labor to general and administrative costs.

EA Originator: 6/10/14 **Department Director:** Finance:

Board/General Manager:

** IRWD hereby declares that it reasonably expects those expenditures marked with two asterisks to be reimbursed with proceeds of future debt to be incurred by IRWD in a maximum principal amount of \$3,275,000. The above-captioned project is further described in the attached staff report and additional documents, if any, which are hereby incorporated by reference. This declaration of official intent to reimburse costs of the above-captioned project is made under Treasury Regulation Section 1.150-2.

June 23, 2014 Prepared by: J. Smyth/M. Cortez Submitted by: K. Burton Approved by: Paul Cook

CONSENT CALENDAR

SAN JOAQUIN RESERVOIR ACTUATOR REPAIR/REPLACEMENT EXPENDITURE AUTHORIZATION

SUMMARY:

The San Joaquin Reservoir Actuator Repair/Replacement Project will repair/replace two valves/actuators on the inlet/outlet pipeline of the San Joaquin Reservoir. Staff recommends that the Board approve an Expenditure Authorization in the amount of \$155,700 for the San Joaquin Reservoir Actuator Repair/Replacement, Project 30455.

BACKGROUND:

There are five valves with hydraulic actuators on the 60-inch inlet/outlet pipeline of the San Joaquin Reservoir. The valves are required for normal and emergency operation of the reservoir; hydraulic actuators are used to open and close the valves. The 24-inch valve and actuator at elevation 360 feet is inoperable. This project will utilize divers to investigate the 24-inch valve and actuator. If it cannot be repaired in-place, it will be removed from the reservoir, repaired and reinstalled. The 48-inch valve actuator at elevation 380 feet has an actuator piston and hydraulic fluid issue and needs to be replaced. Divers will remove the existing actuator and replace it with a new actuator that was pre-purchased due to a long delivery time. The existing actuator will be repaired and ultimately used to replace the leaking actuator on the 48-inch valve at elevation 450 feet. Staff will perform this replacement when the valve is exposed above the water level.

Construction Award:

The project was advertised on May 12, 2014 to a select list of three contractors: Divecorr, Inland Potable Services, Inc. and WV Construction Company. Divecorr notified staff that it would not submit a bid; the other two contractors attended the pre-bid meeting on May 14, 2014 and submitted bids on June 5, 2014. Inland Potable Services, Inc. is the apparent low bidder with a bid amount of \$68,265. A Bid Summary is attached as Exhibit "A". The contract with Inland Potable Services, Inc. is within the approval limits of the General Manager.

FISCAL IMPACTS:

The San Joaquin Reservoir Actuator Repair/Replacement Project is included in the FY 2014-15 Capital Budget. Staff requests approval of an Expenditure Authorization as shown in the table below and in Exhibit "B".

Project No.	Current	Addition	Total	Existing	This EA	Total EA
	Budget	<reduction></reduction>	Budget	EA	Request	Request
30455 (5153)	\$254,700	\$-0-	\$254,700	\$-0-	\$155,700	\$155,700

js San Joaquin Reservoir Actuator Repair.docx

Consent Calendar: San Joaquin Reservoir Actuator Repair/Replacement Expenditure Authorization June 23, 2014 Page 2

ENVIRONMENTAL COMPLIANCE:

This project is exempt from the California Environmental Quality Act (CEQA) and in conformance with California Code of Regulations Title 14, Chapter 3, Sections 15301 and 15302. Section 15301 provides exemption for minor alterations of existing structures, facilities, mechanical equipment, or topographical features, involving negligible or no expansion of use beyond that existing at the time of the lead agency's determination. Section 15302 provides exemption for replacement or reconstruction of existing structures and facilities where the new structure will be located on the same site as the structure replaced and will have substantially the same purpose and capacity as the structure replaced. A Notice of Exemption was filed with the County of Orange on June 3, 2014.

COMMITTEE STATUS:

This item was reviewed by the Engineering and Operations Committee on June 17, 2014.

RECOMMENDATION:

THAT THE BOARD APPROVE AN EXPENDITURE AUTHORIZATION IN THE AMOUNT OF \$155,700 FOR THE SAN JOAQUIN RESERVOIR ACTUATOR REPAIR/REPLACEMENT, PROJECT 30455 (5153).

LIST OF EXHIBITS:

Exhibit "A" – Bid Summary Exhibit "B" – Expenditure Authorization

EXHIBIT "A"

Entered By: K.N. Ryan

Irvine Ranch Water District Bid Summary For San Joaquin Reservoir Actuator Repair/Replacement Project PR 30455 (5153)

		•		1	L I		2
				Inland Potable/Ma	rine Services, INC	WV Const	ruction Company
				Centenr	nial, CO	Ja	mul, CA
Item	Description			Unit	Total	Unit	Total
No.	A	Qty	Unit	Price	Amount	Price	Amount
1	Mobilization and Demobilization	1	LS	\$5,115.00	\$5,115.00	\$7,500.00	\$7,500.00
	EL360 Valve Actuator Investigation/Repair						
	Special Provisions Section 00200 Task 1.1 to						
2	Task 1.4. Includes time, material, and equipment	1	LS	\$4,450.00	\$4,450.00	\$8,400.00	\$8,400.00
3	Task 1.5 EL 360 Valve/Actuator Removal	1	LS	\$9,085.00	\$9,085.00	\$17,800.00	\$17,800.00
4	Task 2: EL380 Actuator Removal/Installation	1	LS	\$17,800.00	\$17,800.00	\$16,800.00	\$16,800.00
	SUBTOTAL, Base Bid Items				\$36,450.00		\$50,500.00
	Alternative Bid Items						
Item							
<u>No.</u>							
	Mobilization and Demobilization		LS	\$5,115.00	\$5,115.00	\$7,500.00	
A-2	EL360 Valve/Actuator Installation	1	LS	\$26,700.00	\$26,700.00	\$33,600.00	\$33,600.00
	SUBTOTAL, Alternative Bid Items				\$31,815.00		\$41,100.00
	SUBTOTAL, Base Bid and Alternative Bid Items				\$68,265.00		\$91,600.00
	Adjustment (+ or -)				s -		s -
	TOTAL AMOUNT OF BID				\$68,265.00		\$91,600.00
				Item Deliv	ery Dates:	Item De	elivery Dates:
				None	Stated	No	ne Stated
\vdash	·						
				Manufa	cturers:	Man	ufacturers:
				None	Stated	No	ne Stated
						····	
				Subcont	ractors:	Sube	ontractors:
				None	Stated	Great Pac	cific Equipment
			-				
┝							
L							

I

IRVINE RANCH WATER DISTRICT

Expenditure Authorization

SJR ACTUATOR REPAIR/REPLACEMENT **Project Name:** EPMS Project No: 30455 EA No: 1 Oracle Project No: 5153 **Project Manager:** CORTEZ, MALCOLM **Project Engineer:** SMYTH, JEFFREY June 9, 2014 **Request Date:**

Summary of Direct Cost Authorizations

Previously Approved EA Requests:	\$0
This Request:	\$155,700
Total EA Requests:	\$155,700
Previously Approved Budget:	\$0
Budget Adjustment Requested this EA:	\$254,700
Updated Budget:	\$254,700
Budget Remaining After This EA	\$99,000

Comments:

ID Split: Miscellaneous Improvement District (ID) Allocations

<u>ID No.</u>	Allocation %	Source of Funds	
210	100.0	REPLACEMENT FUND**	
Total	100.0%		

Phase	This EA Request	Previous EA Requests	EA Requests to Date	This Budget Request	Previous Budget	Updated Budget	Start Finisl
ENGINEERING - PLANNING IRWD	0	0	0	10,000	0	10,000	2/14 6/15
ENGINEERING - CA&I IRWD	10,000	0	10,000	10,000	0	10,000	7/15 12/15
CONSTRUCTION FIELD SUPPORT	10,000	0	10,000	10,000	0	10,000	7/15 12/15
CONSTRUCTION	120,000	0	120,000	200,000	0	200,000	7/15 12/15
LEGAL	1,500	0	1,500	1,500	0	1,500	7/15 12/15
Contingency - 10.00% Subtotal	\$14,200	\$0	\$14,200	\$23,200	\$0	\$23,200	
	\$155,700	\$0	\$155,700	\$254,700	\$0	\$254,700	
Estimated G/A - 185.00% of direct labor*	\$37,000	\$0	\$37,000	\$55,500	\$0	\$55,500	
Total	\$192.700	\$0	\$192,700	\$310,200	\$0	\$310,200	
Direct Labor	\$20,000	\$0	\$20,000	\$30,000	\$0	\$30,000]

*EA includes estimated G&A. Actual G&A will be applied based on the current ratio of direct labor to general and administrative costs.

EA Originator: . . **Department Director:**

Board/General Manager:

Finance:

** IRWD hereby declares that it reasonably expects those expenditures marked with two asterisks to be reimbursed with proceeds of future debt to be incurred by IRWD in a maximum principal amount of \$317,000. The above-captioned project is further described in the attached staff report and additional documents, if any, which are hereby incorporated by reference. This declaration of official intent to reimburse costs of the above-captioned project is made under Treasury Regulation Section 1.150-2.

EXHIBIT "B"

D8 June 23, 2014 Prepared by: S. Malloy Submitted by: K. Burton Approved by: Paul Cook

CONSENT CALENDAR

MICHELSON WATER RECYCLING PLANT PHASE 2 EXPANSION VARIANCE

SUMMARY:

The Michelson Water Recycling Plant (MWRP) Phase 2 Expansion is being completed by J. R. Filanc Construction Company. Additional effort is needed by the SCADA consultant to complete remaining tasks associated with the start-up of the Phase 2 Expansion. Staff recommends that the Board authorize the General Manager to execute Variance No. 9 in the amount of \$52,390 with Delta Systems Engineering for supplemental services associated with start-up and commissioning activities.

BACKGROUND:

Construction of the MWRP Phase 2 Expansion was awarded to Filanc in July 2009 in the amount of \$87,479,450. This project will expand the recycled water production capacity of MWRP to 28 million gallons per day.

Variance No. 9:

Delta has been providing SCADA programming and start-up services since the start of the project. Staff requested Delta to perform additional programming tasks to allow better operational control of the new treatment processes. These tasks were outside of Delta's existing scope of work. To address the extended construction schedule and to support the start-up and commissioning activities, staff requested that Delta submit Variance No. 8 to provide a part-time senior SCADA programmer until June 1, 2014. Variance No. 8 has been expended.

Variance No. 9 includes:

- Support hours to May 31, 2014 Variance No. 8 assumed that Delta would provide a senior integrator at 60% of the time; however, the senior integrator was required to be at MWRP 80% of the time;
- Support hours from June 1 to June 27, 2014 IRWD's start-up team requires that Delta's senior integrator be available 80% of his time during this period to perform SCADA programming;
- SCADA support for IRWD's automation staff in the installation of the terminal servers;
- Support and troubleshoot SCADA system performance and optimization issues; and
- Groundwater Well SCADA enhancements operations staff requested enhancements to the Human Machine Interface (HMI) Screens for Groundwater Wells 2 through 10, to include the addition of Well 6 to the HMI Screen, and the addition of a Navigation Screen for all well sites.

Consent Calendar: Michelson Water Recycling Plant Phase 2 Expansion Variance June 23, 2014 Page 2

Variance No. 9, in the amount of \$52,390 is attached as Exhibit "A" and describes the services in more detail.

FISCAL IMPACTS:

The MWRP Phase 2 Expansion, Projects 20214 (1599) and Project 30214 (1706), are included in the FY 2013-14 Capital Budget. The existing budgets and Expenditure Authorizations are sufficient to fund the variance.

ENVIRONMENTAL COMPLIANCE:

The Michelson Water Recycling Plant Phase 2 Expansion and Flood Protection Improvements, Projects 20214 (1599) and 30214 (1150), are subject to the California Environmental Quality Act (CEQA) and in conformance with the California Code of Regulations Title 14, Chapter 3, Article 7, an Environmental Impact Report, SCH # 2005051174, was certified by the lead agency on February 27, 2006.

COMMITTEE STATUS:

This item was reviewed by the Engineering and Operations Committee on June 17, 2014.

RECOMMENDATION:

THAT THE BOARD AUTHORIZE THE GENERAL MANAGER TO EXECUTE VARIANCE NO. 9 IN THE AMOUNT OF \$52,390 WITH DELTA SYSTEMS ENGINEERING FOR SUPPLEMENTAL SERVICES ASSOCIATED WITH THE REMAINING START-UP AND COMMISSIONING ACTIVITIES FOR THE MICHELSON WATER RECYCLING PLANT PHASE 2 EXPANSION, PROJECTS 20214 (1599) AND 30214 (1706).

LIST OF EXHIBITS:

Exhibit "A" - Variance No. 9 with Delta Systems Engineering

EXHIBIT "A"

IRVINE KANCH WALEN DISTRICT PROFESSIONAL SERVICES VARIANCE

Project Title: IRWD	-Michelson Water Plant Phase 2 Control S	ystem Integrati	on
Project No.: 20214_		Date:6/2/14	
Purchase Order No .:		Variance No.:	9

Originator: [] IRWD [X] ENGINEER/CONSULTANT [] Other (Explain)_

Description of Variance (attach any back-up material):

Provide additional programming and HMI software development for various tasks, and provide professional staff to support on-going testing and commissioning for the MWRP Phase II Plant Expansion Project.

Engineering & Management Cost Impact:

Classification	Manhours	Billing Rate	Labor \$	Direct Costs	Subcon. \$	Total \$
Project Manager	20	180.00	3,600			3,600
Senior Integrator 5	80	163.00	13,040			13,040
Senior Integrator 3	200	134.00	26,800			26,800
Staff Integrator 9	56	125.00	7,000			7,000
Admin	30	65.00	1,950			1,950
					Total \$ =	52,390

Schedule Impact:

Task No.	Task Description	Original Schedule	Schedule Variance	New Schedule
1	Variance 8 Support hours over budget up to May 31, 2014	June 1, 2014	4 weeks	June 27, 2014
2	Part Time Staff Support Onsite at 80% June 1 - June 27, 2014	None	4 weeks	June 27, 2014
3	SCADA support Automation Staff in the installation of the terminal servers	None	3 weeks	June 27, 2014
4	Support SCADA system performance and optimization Issues	None	3 weeks	June 27, 2014
5	Groundwater Well SCADA Enhancements	None	3 weeks	June 27, 2014
6	Project Management	June 1, 2014	4 weeks	June 27, 2014

Required Approval Determination:

Total Original Contract	\$1,131,041.13	[] General Manager: Single Variance less than or equal to \$30,000.
Previous Variances \$634,373.00 This Variance \$52,390.00		 [] Committee: Single Variance greater than \$30,000, and less than or equal to \$60,000.
Total Sum of Variances New Contract Amount	\$686,763.00 \$1,817,804.13	[] Board: Single Variance greater than \$60,000.
Percentage of Total Variances to Original Contract	60.72%	[X] Board: Cumulative total of Variances greater than \$60,000, or 30% of the original contract, whichever is higher.

ENGINEER/CONSULTANT: Delta Systems Engineering_ Company Name

ineer/Manager Engineer's/Consultant's Management

<u>6/4</u> Date 4/14 14/1 <u>6</u> Date

Date General Manager/Comm./Board

Department Director

IRVINE BANCH WATER DISTRICT

Date

6/5/14

Date

2014.01.2254 IRWD Michelson WRP PhII Variance 9 For

IRVINE RANCH WATER DISTRICT

PROFESSIONAL SERVICES VARIANCE REGISTER

Project Title:	IRWD-Michelson Water Rec	lamation Plant_			
]	Phase 2 Control System Integ	ration			an a
Project No.:	20214 Project	Manager: Ste	eve Malloy		
Variance		Dat	tes	I	Variance
No.	Description	Initiated	Approved		Amount
110.	Project CR#091;	12/29/10	8/26/11	98,389	
1	Programming-out of scope & extra effort Tasks	12/27/10			
2	Project Coord & QA/QC Control- Extended Contract terms	10/18/12	11/29/12	50,000	
	QA/QC HMI Conversion of 3 rd party PLC's	10/18/12		20,000	
3	PLC-200 Updates	2/5/13	3/22/13	29,084	
4	Wonderware Upgrade to Ver. 2012	4/16/13	4/17/13	26,928	
5	PLCs 9, 300 & 700 changes	4/16/13	4/22/13	29,898	
6	Emergency generators, Turblex Aeration Blowers, ChemPump DFB programming	5/22/13	7/26/13	24,089	
7	Professional staff to support on-going integration	6/27/13	10/7/13	247,073	
8	Additional PLC and HMI software development for various tasks, and on-going testing.	1/30/14	3/25/14	108,912	
9	Additional PLC and HMI software development for various tasks, and on-going testing.	6/2/14		52,390	



June 2, 2014

Mr. Steve Malloy, PE Irvine Ranch Water District P.O. Box 57000 Irvine, CA 92619-7000

Re: IRWD Michelson WRP Phase II Variance 9

IRWD Project No.: 20214 DeltaSE Project No.: 1551.01 Proposal No.: 2014.05.2360

Dear Steve,

We are submitting the follow proposal for additional programming services requested by IRWD for the Michelson WRP Phase II project. The changes are described below.

Item 1 - Variance 8 Support hours over budget up to May 31, 2014:

Per the District's request, we have provided additional programming time in excess of the budget approved in Variance 8 for a full time Senior Integrator on site.

Item 2 - Part Time Staff Support Onsite at 80% June 1 - June 27, 2014;

Per the District's request, we will provide a Senior Integrator for additional onsite support for approximately 4 days a week through June 27, 2014.

Item 3 - SCADA support Automation Staff in the installation of the terminal servers:

We provided additional programming staff required to provide assistance to District and operators with setting up terminal servers for operator-use plant-wide.

Item 4 - Support SCADA system performance and optimization issues:

Provided a Senior Integrator onsite to troubleshoot and assist with solving SCADA performance and system optimization issues.

Item 5 – Groundwater Well SCADA Enhancements:

Page 1 of 3

The District has requested enhancements to Human Machine Interface (HMI) Screens for Groundwater Wells 2 through 10 to include addition of Well 6 to the HMI Screen, and addition of a Navigation Screen for all well sites.

For each of the aforementioned tasks, we will provide project management support, PLC and HMI programming, testing to be witnessed by the District, update the documentation, and training. Additional labor hours required beyond those included in this estimate must be authorized by the District before we proceed.

Based on the work described in this variance, the estimated cost for completion of these tasks is listed in the fee matrix below:

#	Tasks	Senior Project Manager	Senior Integrator 5	Senior Integrator 3	Integrator 9	Admin	Total Hrs.
1	Variance 8 Support hours over budget up to May 31, 2014			80.0		·	80.0
2	Part Time Staff Support Onsite at 80% June 1 - June 27, 2014			120.0		10.0	130.0
3	SCADA support Automation Staff in the installation of the terminal servers				20.0	2.0	22.0
4	Support SCADA system performance and optimization Issues		80.0			8.0	8.0
5	Groundwater Well SCADA Enhancements				36.0	8.0	44.0
6	Project Management	20.0				2.0	2.0
	Totals Hours For This Time Extension	20.0	80.0	200.0	56.0	30.0	286.0
	Std Hourly Rates:	\$180.00	\$163.00	\$134.00	\$125.00	\$65.00	
L	Total Fees:	\$3,600	\$13,040	\$26,800	\$7,000	\$1,950	\$52,390

Please contact me directly if you have any questions.

Sincerely,

Brian Alebroning

Brian Downing, PE President, CEO

2 attachments

June 23, 2014 Prepared by: E. Akiyoshi/M. Hoolihan Submitted by: K. Burton^{KLB} Approved by: Paul Cook

CONSENT CALENDAR

FISCAL YEAR 2014-15 EXPENDITURE AUTHORIZATIONS

SUMMARY:

Staff recommends that the Board approve Expenditure Authorizations (EAs) for the annual Engineering Planning Study Reserves, Orange County Sanitation District (OCSD) Solids Handling, Raise Manholes to Grade, and Great Park Coordination and Sub-Area Master Plan (SAMP) Update in the amount of \$2,124,600.

BACKGROUND:

The annual projects listed below are included in the FY 2014-15 Capital Budget. Staff requests approval of the attached EAs (as provided in Exhibit "A") for these projects:

EPMS Project No.	Oracle Project No.	FY 2014-15 Project Title	Total Budget	EA Request
11056	1790	Engineering Planning Study Reserve (Water)	\$198,000	\$198,000
21056	1366	Engineering Planning Study Reserve (Sewer)	\$171,600	\$171,600
31056	1593	Engineering Planning Study Reserve (Recycled)	\$176,000	\$176,000
20812	1410	OCSD Solids Handling FY 2014-15	\$1,391,000	\$1,391,000
20947	5299	Raise Manholes to Grade FY 2014-15	\$110,000	\$110,000
11469	1520	Great Park Coordination and SAMP Update	\$99,000	\$39,000
21469	1167	Great Park Coordination and SAMP Update	\$99,000	\$39,000
		Totals	\$2,244,600	\$2,124,600

Summarized below are detailed project descriptions:

- Engineering Planning Study Reserves are for general planning studies. For the FY 2014-15 the annual "Water Supply Assessment" and "MWDOC/OCWD Capital Facility Coordination" projects are also combined with the Engineering Planning Reserve projects;
- OCSD Capital Outlay Revolving Fund (CORF) and Equity Adjustment: These EAs are typically presented to the Board with this item. However, IRWD and OCSD are currently completing the 5-Year flow monitoring study for the Irvine Business Complex sewer collection system. This study could affect the projected CORF and Equity Adjustment. Staff anticipates bringing a separate item to the Board of Directors in the FY 2014-15;

Consent Calendar: Fiscal Year 2014-15 Expenditure Authorizations June 23, 2014 Page 2

- OCSD Solids Handling accounts for IRWD leasing solids handling capacity at OCSD;
- Raise Manholes to Grade FY 2014-15 allocates funds to raise manholes to grade during various City street rehabilitation projects that are constructed throughout the year; and
- Great Park Coordination and SAMP Update: These projects provide for the ongoing coordination of capital facilities and development in the Great Park and Great Park Neighborhoods development. Staff anticipates initiating a major SAMP Update for this area in early FY 2014-15.

There are other annual projects included in the FY 2014-15 Capital Budget where the EAs are within the General Manager's authority. These include projects that allocate budget for GIS support applications, and hydraulic modeling.

FISCAL IMPACTS:

Projects 11056 (1790), 21056 (1366), 31056 (1593), 20812 (1410), 20947 (5299), 11469 (1520), and 21469 (1167) are included in the FY 2014-15 Capital Budget for the total budgeted amount of \$2,244,600.

ENVIRONMENTAL COMPLIANCE:

Projects 11056, 21056, 31056, 11469, and 21469 are exempt as each is considered a planning study, and a ministerial decision under Sections 2150 and 21080 of the Public Resources Code, respectively. IRWD is not the lead agency for project 20812 (OCSD Solids Handling).

The Raise Manhole to Grade Project 20947 is exempt from CEQA as authorized under the California Code of Regulations, Title 14, Chapter 3, Section 15302 C, which provides exemption for projects that involve replacement or reconstruction of existing structures and facilities where the new structure will be located on the same site as the structure replaced and will have substantially the same purpose and capacity as the structure replaced.

COMMITTEE STATUS:

This item was reviewed by the Engineering and Operations Committee on June 17, 2014.

Consent Calendar: Fiscal Year 2014-15 Expenditure Authorizations June 23, 2014 Page 3

RECOMMENDATION:

THAT THE BOARD APPROVE EXPENDITURE AUTHORIZATIONS FOR FY 2014-15 IN THE AMOUNT OF \$198,000 FOR ENGINEERING PLANNING STUDY RESERVE (WATER), PROJECT 11056 (1790); \$171,600 FOR ENGINEERING PLANNING STUDY RESERVE (SEWER), PROJECT 21056 (1366); \$176,000 FOR ENGINEERING PLANNING STUDY RESERVE (RECYCLED), PROJECT 31056 (1593); \$1,391,000 FOR OCSD SOLIDS HANDLING, PROJECT 20812 (1410); \$110,000 FOR RAISE MANHOLES TO GRADE 14/15, PROJECT 20947 (5299); \$39,000 FOR GREAT PARK COORDINATION AND SUB-AREA MASTER PLAN UPDATE, PROJECT 11469 (1520); AND \$39,000 FOR GREAT PARK COORDINATION AND SAMP UPDATE, PROJECT 21469 (1167).

LIST OF EXHIBITS:

Exhibit "A" - Expenditure Authorizations

IRVINE RANCH WATER DISTRICT

Expenditure Authorization

Project Name:ENG PLANNING STUDY RESERVE 14/15 DWEPMS Project No:11056EA No:Oracle Project No:1790Project Manager:HOOLIHAN, MICHAELProject Engineer:AKIYOSHI, ERICRequest Date:June 10, 2014

Summary of Direct Cost Authorizations

Previously Approved EA Requests:	\$0
This Request:	\$198,000
Total EA Requests:	\$198,000
Previously Approved Budget:	\$198,000
Budget Adjustment Requested this EA:	\$0
Updated Budget:	\$198,000
Budget Remaining After This EA	\$0

Comments:

ID Split:	Regional DW w/LAWD w/ Enhance (11/08)
	Improvement District (ID) Allocations

<u>ID No.</u>	Allocation %	Source of Funds
112	1.0	BONDS YET TO BE SOLD**
113	1.2	BONDS YET TO BE SOLD**
115	1.7	CAPITAL FUND
121	3.5	BONDS YET TO BE SOLD**
130	2.7	BONDS YET TO BE SOLD**
135	4.4	PREVIOUSLY SOLD BONDS
140	.9	BONDS YET TO BE SOLD**
150	7.1	BONDS YET TO BE SOLD**
153	.8	BONDS YET TO BE SOLD**
154	.3	BONDS YET TO BE SOLD**
161	1.8	BONDS YET TO BE SOLD**
182	.7	BONDS YET TO BE SOLD**
184	.6	BONDS YET TO BE SOLD**
186	.2	BONDS YET TO BE SOLD**
188	.2	BONDS YET TO BE SOLD**
199	72.9	CAPITAL FUND ENHANCEMENT**
Total	100.0%	

Phase	This EA Request	Previous EA Requests	EA Requests to Date	This Budget Request	Previous Budget	Updated Budget	Start Finish
ENGINEERING - PLANNING IRWD	80,000	0	80,000	0	80,000	80,000	7/14 6/15
ENGINEERING - PLANNING OUTSIDE	100,000	0	100,000	0	100,000	100,000	7/14 6/15
Contingency - 10.00% Subtotal	\$18,000	\$0	\$18,000	\$0	\$18,000	\$18,000	· · ·
Subtotal (Direct Costs)	\$198,000	\$0	\$198,000	\$0	\$198,000	\$198,000	
Estimated G/A - 185.00% of direct labor	* \$148,000	\$0	\$148,000	\$0	\$148,000	\$148,000	
Total	\$346,000	\$0	\$346,000	\$0	\$346,000	\$346,000	
Direct Labor	\$80,000	\$0	\$80,000	\$0	\$80,000	\$80,000	

*EA includes estimated G&A. Actual G&A will be applied based on the current ratio of direct labor to general and administrative costs.

EA Originator: 6-10-14 **Department Director:** Finance:

Board/General Manager:

** IRWD hereby declares that it reasonably expects those expenditures marked with two asterisks to be reimbursed with proceeds of future debt to be incurred by IRWD in a maximum principal amount of \$353.000. The above-captioned project is further described in the attached staff report and additional documents, if any, which are hereby incorporate project is made under Treasury Regulation Section 1.150-2 A-1

IRVINE RANCH WATER DISTRICT

Expenditure Authorization

ENG PLANNING STUDY RESERVE 14/15 SEWER **Project Name:** ID

EPMS Project No: 21056 EA No: 1 **Oracle Project No:** 1366 **Project Manager:** HOOLIHAN, MICHAEL AKIYOSHI, ERIC **Project Engineer: Request Date:** June 10, 2014

Summary of Direct Cost Authorizations

Previously Approved EA Requests:	\$0
This Request:	\$171,600
Total EA Requests:	\$171,600
Previously Approved Budget:	\$171,600
Budget Adjustment Requested this EA:	\$0
Updated Budget:	\$171,600
Budget Remaining After This EA	\$0

Comments:

Split:	Regional Sewer w/LAWD w/ Enhance (11/08)
	Improvement District (ID) Allocations

<u>ID No.</u>	Allocation %	Source of Funds
211	2.2	CAPITAL FUND
212	.9	BONDS YET TO BE SOLD**
213	1.3	BONDS YET TO BE SOLD**
215	2.1	CAPITAL FUND
221	4.4	BONDS YET TO BE SOLD**
230	2.9	BONDS YET TO BE SOLD**
235	3.8	PREVIOUSLY SOLD BONDS
240	.8	BONDS YET TO BE SOLD**
250	6.8	BONDS YET TO BE SOLD**
253	.3	BONDS YET TO BE SOLD**
261	1.8	BONDS YET TO BE SOLD**
282	.5	BONDS YET TO BE SOLD**
284	.5	BONDS YET TO BE SOLD**
286	.1	BONDS YET TO BE SOLD**
288	.1	BONDS YET TO BE SOLD**
299	71.5	CAPITAL FUND ENHANCEMENT**
Total	100.0%	

100.0%

Phase	This EA Request	Previous EA Requests	EA Requests to Date	This Budget Request	Previous Budget	Updated Budget	Start Finish
ENGINEERING - PLANNING IRWD	76,000	0	76,000	0	76,000	76,000	7/14 6/15
ENGINEERING - PLANNING OUTSIDE	80,000	0	80,000	0	80,000	80,000	7/14 6/15
Contingency - 10.00% Subtotal	\$15,600	\$0	\$15,600	\$0	\$15,600	\$15,600	
Subtotal (Direct Costs)	\$171,600	\$0	\$171,600	\$0	\$171,600	\$171,600	
Estimated G/A - 185.00% of direct labor*	\$140,600	\$0	\$140,600	\$0	\$140,600	\$140,600	
Total	\$312,200	\$0	\$312,200	\$0	\$312,200	\$312,200	
Direct Labor	\$76,000	\$0	\$76,000	\$0	\$76,000	\$76,000]

*EA includes estimated G&A. Actual G&A will be applied based on the current ratio of direct labor to general and administrative costs.

EA Originator: 6/10 **Department Director:**

Board/General Manager:

Finance:

incurred by IRWD in a maximum principal amount of \$31 additional documents, if any, which are hereby incorporat project is made under Treasury Regulation Section 1.150-

A-2

** IRWD hereby declares that it reasonably expects those expenditures marked with two asterisks to be reimbursed with proceeds of future debt to be ' is further described in the attached staff report and 'official intent to reimburse costs of the above-captioned

IRVINE RANCH WATER DISTRICT Expenditure Authorization

Project Name: ENG PLANNING STUDY RESERVE 14/15 RW

EPMS Project No:31056EA No:1Oracle Project No:1593Project Manager:HOOLIHAN, MICHAELProject Engineer:AKIYOSHI, ERICRequest Date:June 10, 2014

Summary of Direct Cost Authorizations

· · · · · · · · · · · · · · · · · · ·	
Previously Approved EA Requests:	\$0
This Request:	\$176,000
Total EA Requests:	\$176,000
Previously Approved Budget:	\$176,000
Budget Adjustment Requested this EA:	\$0
Updated Budget:	\$176,000
Budget Remaining After This EA	\$0

ID Split: Regional RW w/LAWD w/ Enhance (11/08) Improvement District (ID) Allocations

<u>ID No.</u>	Allocation %	Source of Funds
211	.7	CAPITAL FUND
212	4.3	BONDS YET TO BE SOLD**
213	1.6	BONDS YET TO BE SOLD**
215	.2	CAPITAL FUND
221	4.3	BONDS YET TO BE SOLD**
230	3.2	BONDS YET TO BE SOLD**
235	2.6	PREVIOUSLY SOLD BONDS
240	2.5	BONDS YET TO BE SOLD**
250	10.3	BONDS YET TO BE SOLD**
261	3.0	BONDS YET TO BE SOLD**
299	67.3	CAPITAL FUND ENHANCEMENT**
Total	100.0%	

Comments:

Phase	This EA Request	Previous EA Requests	EA Requests to Date	This Budget Request	Previous Budget	Updated Budget	Start Finis
ENGINEERING - PLANNING IRWD	60,000	0	60,000	0	60,000	60,000	7/14 6/15
ENGINEERING - PLANNING OUTSIDE	100,000	0	100,000	0	100,000	100,000	7/14 6/15
Contingency - 10.00% Subtotal	\$16,000	\$0	\$16,000	\$0	\$16,000	\$16,000	
Subtotal (Direct Costs)	\$176,000	\$0	\$176,000	\$0	\$176,000	\$176,000	
Estimated G/A - 185.00% of direct labor*	\$111,000	\$0	\$111,000	\$0	\$111,000	\$111,000	
Total	\$287,000	\$0	\$287,000	\$0	\$287,000	\$287,000	
Direct Labor	\$60,000	\$0	\$60,000	\$0	\$60,000	\$60,000]

*EA includes estimated G&A. Actual G&A will be applied based on the current ratio of direct labor to general and administrative costs.

EA Originator: 6-10-14 6/10/14 **Department Director:** Finance:

Board/General Manager:

** IRWD hereby declares that it reasonably expects those expenditures marked with two asterisks to be reimbursed with proceeds of future debt to be incurred by IRWD in a maximum principal amount of \$203,000 The above-captioned project is further described in the attached staff report and additional documents, if any, which are hereby incor project is made under Treasury Regulation Section 1

IRVINE RANCH WATER DISTRICT

Expenditure Authorization

OCSD SOLIDS HANDLING 14/15					
20812 EA No: 1					
1410					
HOOLIHAN, MICHAEL					
AKIYOSHI, ERIC					
June 4, 2014					

Summary of Direct Cost Authorizations

Previously Approved EA Requests:	\$0
This Request:	\$1,391,000
Total EA Requests:	\$1,391,000
Previously Approved Budget:	\$0
Budget Adjustment Requested this EA:	\$1,391,000
Updated Budget:	\$1,391,000
Budget Remaining After This EA	\$0

ID Split:	Miscellaneous				
	Improvement District (ID) Allocations				

mprovement District (ID) Anocations						
<u>ID No.</u>	Allocation %	Source of Funds				
210	49.9	REPLACEMENT FUND**				
211	2.2	CAPITAL FUND				
212	1.1	BONDS YET TO BE SOLD**				
213	3.3	BONDS YET TO BE SOLD**				
221	10.5	BONDS YET TO BE SOLD**				
230	7.1	BONDS YET TO BE SOLD**				
250	18.7	BONDS YET TO BE SOLD**				
261	4.4	BONDS YET TO BE SOLD**				
282	1.1	BONDS YET TO BE SOLD**				
284	1.7	BONDS YET TO BE SOLD**				
Total	100.0%					

Comments: Costs based on April 2009 Carollo study, "OCSD Billing of IRWD Biosolids." Splits are same as CORF splits

Phase	This EA Request	Previous EA Requests	EA Requests to Date	This Budget Request	Previous Budget	Updated Budget	Start Finish
CONSTRUCTION	1,391,000	0	1,391,000	1,391,000	0	1,391,000	7/14 6/15
Contingency - % Subtotal	\$0	\$0	\$0	\$0	\$0	\$0	
Subtotal (Direct Costs)	\$1,391,000	\$0	\$1,391,000	\$1,391,000	\$0	\$1,391,000	
Estimated G/A - 185.00% of direct labor*	\$0	\$0	\$0	\$0	\$0	\$0	
Total	\$1,391,000	\$0	\$1,391,000	\$1,391,000	\$0	\$1,391,000	
Direct Labor	\$0	\$0	\$0	\$0	\$0	\$0]

*EA includes estimated G&A. Actual G&A will be applied based on the current ratio of direct labor to general and administrative costs.

EA Originator:

Department Director:

Finance:

Board/General Manager:

incurred by IRWD in a maximum principal amount of \$additional documents, if any, which are hereby incorpor project is made under Treasury Regulation Section 1.15

** IRWD hereby declares that it reasonably expects those expenditures marked with two asterisks to be reimbursed with proceeds of future debt to be oject is further described in the attached staff report and of official intent to reimburse costs of the above-captioned

A-4

Expenditure Authorization

RAISE MANHOLES TO GRADE 14/15 UNDER RA **Project Name:**

EPMS Project No:	20947	EA No:	1
Oracle Project No:	5299		
Project Manager:	CORTEZ	, MALCO	LM
Project Engineer:	LEW, KE	LLY	
Request Date:	June 4, 20)14	

ID Split	: Miscellaneo	PUS	
I		t District (ID) Allocations	
<u>ID No.</u>	Allocation %	Source of Funds	
210	100.0	REPLACEMENT FUND**	
Total	100.0%		

Summary of Direct Cost Authorizations

Previously Approved EA Requests:	\$0
This Request:	\$110,000
Total EA Requests:	\$110,000
Previously Approved Budget:	\$0
Budget Adjustment Requested this EA:	\$110,000
Updated Budget:	\$110,000
Budget Remaining After This EA	\$0

Comments:

Phase	This EA Request	Previous EA Requests	EA Requests to Date	This Budget Request	Previous Budget	Updated Budget	Start Finish
CONSTRUCTION	100,000	0	100,000	100,000	0	100,000	7/14 6/15
Contingency - 10.00% Subtotal	\$10,000	\$0	\$10,000	\$10,000	\$0	\$10,000	
Subtotal (Direct Costs)	\$110,000	\$0	\$110,000	\$110,000	\$0	\$110,000	
Estimated G/A - 185.00% of direct labor*	\$0	\$0	\$0	\$0	\$0	\$0	
Total	\$110,000	\$0	\$110,000	\$110,000	\$0	\$110,000	
Direct Labor	\$0	\$0	\$0	\$0	\$0	\$0]

*EA includes estimated G&A. Actual G&A will be applied based on the current ratio of direct labor to general and administrative costs.

EA Originator:

Department Director:

Finance:

Board/General Manager:

** IRWD hereby declares that it reasonably expects those expenditures marked with two asterisks to be reimbursed with proceeds of future debt to be incurred by IRWD in a maximum principal amount of \$11? additional documents, if any, which are hereby incorporate project is made under Treasury Regulation Section 1.150-2.



is further described in the attached staff report and

6/10/14

GIR

official intent to reimburse costs of the above-captioned

Expenditure Authorization

Project Name: GREAT PARK COORDINATION AND SAMP UPDATE

11469 **EPMS Project No: EA No:** 2 **Oracle Project No:** 1520 **Project Manager:** HOOLIHAN, MICHAEL **Project Engineer:** AKIYOSHI, ERIC **Request Date:** June 5, 2014

ID Split	t: Miscellaneo	us
	Improvemen	t District (ID) Allocations
<u>ID No.</u>	Allocation %	Source of Funds
112	100.0	BONDS YET TO BE SOLD**
Total	100.0%	

Summary of Direct Cost Authorizations

Previously Approved EA Requests:	\$60,000	
This Request:	\$39,000	
Total EA Requests:	\$99,000	
Previously Approved Budget:	\$99,000	
Budget Adjustment Requested this EA:	\$0	
Updated Budget:	\$99,000	
Budget Remaining After This EA	\$0	

Comments:

Phase	This EA Request	Previous EA Requests	EA Requests to Date	This Budget Request	Previous Budget	Updated Budget	Start Finish
ENGINEERING - PLANNING IRWD	11,500	18,500	30,000	0	30,000	30,000	7/13 7/15
ENGINEERING - PLANNING OUTSIDE	24,000	36,000	60,000	0	60,000	60,000	7/13 7/15
Contingency - 10.00% Subtotal	\$3,500	\$5,500	\$9,000	\$0	\$9,000	\$9,000	
Subtotal (Direct Costs)	\$39,000	\$60,000	\$99,000	\$0	\$99,000	\$99,000	
Estimated G/A - 185.00% of direct labor*	\$24,000	\$31,500	\$55,500	\$4,500	\$51,000	\$55,500	
Total	\$63,000	\$91,500	\$154,500	\$4,500	\$150,000	\$154,500	
Direct Labor	\$11,500	\$18,500	\$30,000	\$0	\$30,000	\$30,000]

*EA includes estimated G&A. Actual G&A will be applied based on the current ratio of direct labor to general and administrative costs.

EA Originator:	Ein Alizhe	6-5-14
Department Director:	Paris La Burton	6/16/14
Finance	And In	G12114

Board/General Manager:

** IRWD hereby declares that it reasonably expects those expenditures marked with two asterisks to be reimbursed with proceeds of future debt to be incurred by IRWD in a maximum principal amount of \$158,000. The above-continued project is further described in the attached staff report and additional documents, if any, which are hereby inc ation of official intent to reimburse costs of the above-captioned **A-6** project is made under Treasury Regulation Section



Expenditure Authorization

GREAT PARK COORDINATION AND SAMP UPDATE Project Name:

EPMS Project No:	21469	EA No:	2	
Oracle Project No:	1167			
Project Manager:	HOOLI	HAN, MIC	HAEL	
Project Engineer:	AKIYO	SHI, ERIC		
Request Date:	June 5, 2	2014		

UPDATE			
ID Split	: Miscellane	ous	
	Improveme	nt District (ID) Allocations	
<u>ID No.</u>	Allocation %	Source of Funds	
212	100.0	BONDS YET TO BE SOLD**	
Total	100.0%		

Summary of Direct Cost Authorizations

Previously Approved EA Requests:	\$60,000
This Request:	\$39,000
Total EA Requests:	\$99,000
Previously Approved Budget:	\$99,000
Budget Adjustment Requested this EA:	\$0
Updated Budget:	\$99,000
Budget Remaining After This EA	\$0

Comments:

Phase	This EA Request	Previous EA Requests	EA Requests to Date	This Budget Request	Previous Budget	Updated Budget	Start	Finish
ENGINEERING - PLANNING IRWD	11,500	18,500	30,000	0	30,000	30,000	7/13	7/15
ENGINEERING - PLANNING OUTSIDE	24,000	36,000	60,000	0	60,000	60,000	7/13	7/15
Contingency - 10.00% Subtotal	\$3,500	\$5,500	\$9,000	\$0	\$9,000	\$9,000		
Subtotal (Direct Costs)	\$39,000	\$60,000	\$99,000	\$0	\$99,000	\$99,000		
Estimated G/A - 185.00% of direct labor*	\$24,000	\$31,500	\$55,500	\$4,500	\$51,000	\$55,500		
Total	\$63,000	\$91,500	\$154,500	\$4,500	\$150,000	\$154,500		
Direct Labor	\$11,500	\$18,500	\$30,000	\$0	\$30,000	\$30,000]	

*EA includes estimated G&A. Actual G&A will be applied based on the current ratio of direct labor to general and administrative costs.

EA Originator:	En Chal.	6-5-14
Department Director:	Jain 7 But	6/10/14
Finance:	- alat	6/12/14

Board/General Manager:

** IRWD hereby declares that it reasonably expects those expenditures marked with two asterisks to be reimbursed with proceeds of future debt to be incurred by IRWD in a maximum principal amount of \$15" t is further described in the attached staff report and f official intent to reimburse costs of the above-captioned additional documents, if any, which are hereby incorporat project is made under Treasury Regulation Section 1.150-.



June 23, 2014 Prepared by: T. Roberts, K. Drake, R. Lee Submitted by: P. Sheilds Approved by: Paul Cook

CONSENT CALENDAR

FISCAL YEAR 2014-15 OPERATIONS EXPENDITURE AUTHORIZATIONS

SUMMARY:

Staff recommends that the Board approve Expenditure Authorizations (EAs) for the annual Operations projects in the total amount of \$5,160,200 as approved in the Fiscal Year (FY) 2014-15 Capital Budget:

BACKGROUND:

The annual projects listed below are included in the FY 2014-15 Capital Budget. Staff requests approval of the attached EAs (as provided in Exhibit "A") for these projects:

EPMS Project No.	Oracle Project No.	FY 2014-15 Project Title	Total Budget	EA Request
10392	1409	DATS and Well 77 lease payments	\$445,000	\$445,000
11652	3770	Residential 5/8" by 3/4" and 3/4" Meter Replacements	\$336,600	\$336,600
11646	5149	Domestic Service Line, Valve and Main Replacements	\$916,900	\$916,900
11648	3768	Domestic General System Modifications	\$190,300	\$190,300
11649	3769	Domestic CSR Meter Replacements	\$203,500	\$203,500
11653	5492	Domestic 1" and 2" Meter Replacements Domestic Mechanical and Electrical System	\$130,200	\$130,200
11703	4422	Replacement	\$660,000	\$660,000
20914	4438	MWRP System Replacement	\$332,200	\$332,200
20959	5482	Sewer General System Modifications	\$330,000	\$330,000
21010	4420	LAWRP System Replacement	\$132,000	\$132,000
21646	5490	Sewer Lateral and Main Replacements	\$218,900	\$218,900
21703	4432	Sewer Mechanical and Electrical System Replacement	\$400,000	\$400,000
31646	3781	Recycled Service Line, Valve and Main Replacements	\$342,100	\$342,100
31648	5485	Recycled General System Modifications	\$82,500	\$82,500
31703	4429	Recycled Mechanical and Electrical System Replacement	\$440,000	\$440,000
		Totals	\$5,160,200	\$5,160,200

DATS and Well 77 Lease (10392):

The project provides funding for the DATS lease payment to the City of Santa Ana and the Well 77 lease payment to the Irvine Unified School District. The project has no funding authorization restrictions because the purpose is clearly defined, and the specified lease agreement payments minimize staff discretion.

Consent Calendar: Fiscal Year 2014-15 Operations Expenditure Authorizations June 23, 2014 Page 2

Residential 5/8" by 3/4" and 3/4" Meter Replacements (11652):

The project consists of replacing existing residential meters on a 17-year cycle. Replacement of the older meters that begin to under-register water usage results in increased revenue and reduces the number of meters replaced through the Customer Service Request System. Approximately 2,700 meters are planned for replacement.

Service Line, Valve and Main Replacements (11646):

The project consists of replacing damaged or broken water service lines, valves and mains in the domestic water system. An average of 200 service lines and 100 valves are replaced annually.

General System Modifications (11648):

This project consists of performing unforeseen domestic water distribution system modifications and upgrades.

Meter Replacements Requested through Customer Service (11649):

The project consists of replacing damaged or broken meters that are flagged through the Customer Service Request System. The meters typically require replacement due to mechanical failure or difficulties reading as a result of a scratched or cloudy register glass.

1-inch and 2-inch Meter Replacements (11653):

The project consists of replacing 1-inch meters on an 17-year cycle and 1¹/₂-inch and 2-inch meters on a 17-year cycle. Replacement of the older meters that begin to under register water usage results in increased revenue and reduces the number of meters replaced through the Customer Service Request System.

Mechanical and Electrical System Replacement (11703):

The Mechanical and Electrical Services Departments will modify, replace and/or repair inefficient and ineffective equipment and process systems District wide. The domestic water system replacement project is dedicated to system maintenance and reliability.

Michelson Water Recycling Plant (MWRP) System Replacement (20914):

The Mechanical and Electrical Services Departments will modify, replace and/or repair inefficient and ineffective equipment and process systems at the MWRP. The MWRP System Replacement Project is dedicated to system maintenance and reliability. Consent Calendar: Fiscal Year 2014-15 Operations Expenditure Authorizations June 23, 2014 Page 3

Sewer General System Modifications (20959):

This project consists of performing unforeseen system modifications within the collections system, including repair and rehabilitation of severely deteriorated manhole structures.

LAWRP General System Modifications (21010):

This project consists of performing unforeseen system modifications within the Los Alisos Water Recycling Plant.

Sewer Lateral and Main Replacements (21646):

The project consists of replacing damaged or broken sewer laterals and mains in the collection system.

Mechanical and Electrical System Replacement (21703):

The Mechanical and Electrical Services Departments will modify, replace and/or repair inefficient and ineffective equipment and process systems District wide. The sewer system replacement project is dedicated to system maintenance and reliability.

Service Line, Valve and Main Replacements (31646):

The project consists of replacing damaged or broken water service lines, valves and mains in the recycled water system. An average of 200 service lines and 100 valves are replaced annually.

General System Modifications (31648):

This project consists of performing unforeseen recycled water distribution system modifications and upgrades.

Mechanical and Electrical System Replacement (31703):

The Mechanical and Electrical Services Departments will modify, replace and/or repair inefficient and ineffective equipment and process systems District wide. The recycled water system replacement project is dedicated to system maintenance and reliability.

FISCAL IMPACTS:

Projects 10392 (1409), 11652 (3770), 11646 (5149), 11648 (3768), 11649 (3769), 11653 (5492), 11703 (4422), 20914 (4438), 20959 (5482), 21010 (4420), 21646 (5490), 21703 (4432), 31646 (3781), 31648 (5485) and 31703 (4429) are included in the FY 2014-15 Capital Budget for the total budgeted amount of \$5,160,200.

Consent Calendar: Fiscal Year 2014-15 Operations Expenditure Authorizations June 23, 2014 Page 4

ENVIRONMENTAL COMPLIANCE:

Project 10392 (1409) consists of ministerial activities that are statutorily exempt from the California Environmental Quality Act (CEQA) as authorized under the California Code of Regulations, Title 14, Chapter 3, Section 15268. The remaining activities consist of minor repairs and rehabilitation that are categorically exempt from CEQA as authorized under Sections 15301 and 15302.

COMMITTEE STATUS:

This item was reviewed by the Engineering and Operations Committee on June 17, 2014.

RECOMMENDATION:

THAT THE BOARD APPROVE EXPENDITURE AUTHORIZATIONS FOR PROJECTS 10392 (1409) \$445,000; 11652 (3770) \$336,600; 11646 (5149) \$916,900; 11648 (3768) \$190,300; 11649 (3769) \$203,500; 11653 (5492) \$130,200; 11703 (4422) \$660,000; 20914 (4438) \$332,200; 20959 (5482) \$330,000; 21010 (4420) \$132,000; 21646 (5490) \$218,900; 21703 (4432) \$400,000; 31646 (3781) \$342,100; 31648 (5485) \$82,500; AND 31703 (4429) \$440,000 INCLUDED IN THE FY 2014-15 CAPITAL BUDGET FOR THE TOTAL BUDGETED AMOUNT OF \$5,160,200.

LIST OF EXHIBITS:

Exhibit "A" – Expenditure Authorizations

Expenditure Authorization

Project Name:DATS & WELL 77 LEASE PAYMENT 14/15EPMS Project No:10392EA No:1Oracle Project No:1409Project Manager:SHEILDS, PATRICKProject Engineer:ROBERTS, THOMASRequest Date:June 5, 2014

Summary of Direct Cost Authorizations

Previously Approved EA Requests:	\$0	
This Request:	\$445,000	
Total EA Requests:	\$445,000	
Previously Approved Budget:	\$445,000	
Budget Adjustment Requested this EA:	\$0	
Updated Budget:	\$445,000	
Budget Remaining After This EA	\$0	

ID Split: Regional Potable Water Splits (11/08) Improvement District (ID) Allocations

ID No.	Allocation %	Source of Funds
112	4.3	BONDS YET TO BE SOLD**
113	5.2	BONDS YET TO BE SOLD**
115	7.3	CAPITAL FUND
121	15.3	BONDS YET TO BE SOLD**
130	11.8	BONDS YET TO BE SOLD**
140	4.2	BONDS YET TO BE SOLD**
150	31.2	BONDS YET TO BE SOLD**
153	3.4	BONDS YET TO BE SOLD**
154	1.5	BONDS YET TO BE SOLD**
161	8.0	BONDS YET TO BE SOLD**
182	3.0	BONDS YET TO BE SOLD**
184	2.8	BONDS YET TO BE SOLD**
186	1.0	BONDS YET TO BE SOLD**
188	1.0	BONDS YET TO BE SOLD**
Total	100.0%	

Comments:

Phase	This EA Request	Previous EA Requests	EA Requests to Date	This Budget Request	Previous Budget	Updated Budget	Start Finish
LAND	445,000	0	445,000	0	445,000	445,000	6/14 6/15
Contingency - % Subtotal	\$0	\$0	\$0	\$0	\$0	\$0	
Subtotal (Direct Costs)	\$445,000	\$0	\$445,000	\$0	\$445,000	\$445,000	
Estimated G/A - 185.00% of direct labor*	\$0	\$0	\$0	\$0	\$0	\$0	
Total	\$445,000	\$0	\$445.000	\$0	\$445.000	\$445.000	
Direct Labor	\$ 0	\$0	\$0	\$0	\$0	\$0	

*EA includes estimated G&A. Actual G&A will be applied based on the current ratio of direct labor to general and administrative costs.

EA Originator:

Department Director:

Finance:

Board/General Manager:

** IRWD hereby declares that it reasonably expects those expenditures marked with two asterisks to be reimbursed with proceeds of future debt to be incurred by IRWD in a maximum principal amount of \$454,000. The above-captioned project is further described in the attached staff report and additional documents, if any, which are hereby incorporated by reference. This declaration of official intent to reimburse costs of the above-captioned project is made under Treasury Regulation Section 1.150-2.

Expenditure Authorization

Project Name: RESIDENTIAL METER REPLACEMENT-DW 14/15

EPMS Project No: Oracle Project No:		ID Spli		as t District (ID) Allocations	
Project Manager:		<u>ID No.</u>	Allocation %	Source of Funds	
	MOORE, RORY June 12, 2014	101 Total	100.0 100.0%	REPLACEMENT FUND**	

Summary of Direct Cost Authorizations

Previously Approved EA Requests:	\$0
This Request:	\$336,600
Total EA Requests:	\$336,600
Previously Approved Budget:	\$336,600
Budget Adjustment Requested this EA:	\$0
Updated Budget:	\$336,600
Budget Remaining After This EA	\$0

Comments:

Phase	This EA Request	Previous EA Requests	EA Requests to Date	This Budget Request	Previous Budget	Updated Budget	Start Finis
CONSTRUCTION FIELD SUPPORT	6,000	0	6,000	0	6,000	6,000	7/14 6/15
CONSTRUCTION	300,000	0	300,000	0	300,000	300,000	7/14 6/15
Contingency - 10.00% Subtotal	\$30,600	\$0	\$30,600	\$0	\$30,600	\$30,600	
Subtotal (Direct Costs)	\$336,600	\$0	\$336,600	\$0	\$336,600	\$336,600	
Estimated G/A - 185.00% of direct labor*	\$11,100	\$0	\$11,100	\$0	\$11,100	\$11,100	
Total	\$347.700	\$0	\$347,700	\$0	\$347.70 0	\$347,700	
Direct Labor	\$6,000	\$0	\$6,000	\$0	\$6,000	\$6,000]

*EA includes estimated G&A. Actual G&A will be applied based on the current ratio of direct labor to general and administrative costs.

EA Originator: Department Director: Finance:

Board/General Manager:

** IRWD hereby declares that it reasonably expects those expenditures marked with two asterisks to he reimbursed with proceeds of future debt to be incurred by IRWD in a maximum principal amount of \$355,000. The above-captioned project is further described in the attached staff report and additional documents, if any, which are hereby incorporated by reference. This declaration of official intent to reimburse costs of the above-captioned project is made under Treasury Regulation Section 1.150-2.

A-2

Expenditure Authorization

SERVICE LINE, VALVE & MAIN REPLACEMENT-DW 14/15 Project Name

Troject Mame.	ODICTION DITTE, THETE		N 6 1 11
EPMS Project No:	11646 EA No: 1	ID Split	
Oracle Project No:	5149		Improvement D
•	ROBERTS, TOM	<u>ID No.</u>	Allocation %
Project Engineer:	MOORE, RORY	101	100.0 F
Request Date:	June 5, 2014	Total	100.0%

Improvement District (ID) Allocations				
ID No.	Allocation %	Source of Funds		
101	100.0	REPLACEMENT FUND**		
Total	100.0%			

Summary of Direct Cost Authorizations

Previously Approved EA Requests:	\$0
This Request:	\$916,900
Total EA Requests:	\$916,900
Previously Approved Budget:	\$0
Budget Adjustment Requested this EA:	\$916,900
Updated Budget:	\$916,900
Budget Remaining After This EA	\$0

Comments:

Phase	This EA Request	Previous EA Requests	EA Requests to Date	This Budget Request	Previous Budget	Updated Budget	Start Finis
CONSTRUCTION FIELD SUPPORT	10,000	0	10,000	10,000	0	10,000	7/14 6/15
CONSTRUCTION	823,500	0	823,500	823,500	0	823,500	7/14 6/15
Contingency - 10.00% Subtotal	\$83,400	\$0	\$83,400	\$83,400	\$0	\$83,400	
Subtotal (Direct Costs)	\$916,900	\$0	\$916,900	\$916,900	\$0	\$916,900	
Estimated G/A - 185.00% of direct labor*	\$18,500	\$0	\$18,500	\$18,500	\$0	\$18,500	
Total	\$935,400	\$0	\$935,400	\$935,400	\$0	\$935,400	_
Direct Labor	\$10,000	\$0	\$10,000	\$ 1 0,000	\$0	\$10,000]

applied based on the current ratio of direct labor to general and administrative costs. Actual G&A will b *EA includes estimated G&A.

Department Director:

Board/General Manager:

EA Originator:

Finance:

** IRWD hereby declares that it reasonably expects those expenditures marked with two asterisks to be reimbursed with proceeds of future debt to be incurred by IRWD in a maximum principal amount of \$955,000. The above-captioned project is further described in the attached staff report and additional documents, if any, which are hereby incorporated by reference. This declaration of official intent to reimburse costs of the above-captioned project is made under Treasury Regulation Section 1.150-2. A - 3

Expenditure Authorization

Project Name:	GEN SYS MODS-DW 14/15			
EPMS Project No:	11648 EA No: 1			
Oracle Project No:	3768			
Project Manager:	ROBERTS, TOM			
Project Engineer:	MOORE, RORY			
Request Date:	June 9, 2014			

Summary of Direct Cost Authorizations

Previously Approved EA Requests:	\$0
This Request:	\$190,300
Total EA Requests:	\$190,300
Previously Approved Budget:	\$0
Budget Adjustment Requested this EA:	\$190,300
Updated Budget:	\$190,300
Budget Remaining After This EA	\$0

Comments:

Regional DW w/LAWD w/ Enhance (11/08) ID Split: **Improvement District (ID) Allocations**

ID No.	Allocation %	Source of Funds
112	1.0	BONDS YET TO BE SOLD**
113	1.2	BONDS YET TO BE SOLD**
115	1.7	CAPITAL FUND
121	3.5	BONDS YET TO BE SOLD**
130	2.7	BONDS YET TO BE SOLD**
135	4.4	PREVIOUSLY SOLD BONDS
140	.9	BONDS YET TO BE SOLD**
150	7.1	BONDS YET TO BE SOLD**
153	.8	BONDS YET TO BE SOLD**
154	.3	BONDS YET TO BE SOLD**
161	1.8	BONDS YET TO BE SOLD**
182	.7	BONDS YET TO BE SOLD**
184	.6	BONDS YET TO BE SOLD**
186	.2	BONDS YET TO BE SOLD**
188	.2	BONDS YET TO BE SOLD**
199	72.9	CAPITAL FUND ENHANCEMENT**
Total	100.0%	

Total 100.0%

Phase	This EA Request	Previous EA Requests	EA Requests to Date	This Budget Request	Previous Budget	Updated Budget	Start Finish
ENGINEERING DESIGN - OUTSIDE	1,000	0	1,000	1,000	0	1,000	7/14 6/15
DESIGN STAFF FIELD SUPPORT	1,000	0	1,000	1,000	0	1,000	7/14 6/15
ENGINEERING - CA&I IRWD	1,000	0	1,000	1,000	0	1,000	7/14 6/15
CONSTRUCTION FIELD SUPPORT	20,000	0	20,000	20,000	0	20,000	7/14 6/15
CONSTRUCTION	150,000	0	150,000	150,000	0	150,000	7/14 6/15
Contingency - 10.00% Subtotal	\$17,300	\$0	\$17,300	\$17,300	\$0	\$17,300	
Subtotal (Direct Costs)	\$190,300	\$0	\$190,300	\$190,300	\$0	\$190,300	
Estimated G/A - 185.00% of direct labor*	\$40,800	\$0	\$40,800	\$40,800	\$0	\$40,800	
Total	\$231.100	\$0	\$231.100	\$231.10 0	\$0	\$231,100	
Direct Labor	\$22,000	\$0	\$22,000	\$22,000	\$0	\$22,000]

*EA includes estimated G&A. Actual G&A will be spplight based on the current ratio of direct labor to general and administrative costs.

Department Director:

Board/General Manager:

EA Originator:

Finance:

** IRWD hereby declares that it reasonably expects those expenditures marked with two asterisks to be reimbursed with proceeds of future debt to be incurred by IRWD in a maximum principal amount of \$236,000. The above-captioned project is further described in the attached staff report and additional documents, if any, which are hereby incorporated by reference. This declaration of official intent to reimburse costs of the above-captioned project is made under Treasury Regulation Section 1.150-2. A - 4

Expenditure Authorization

Project Name:	CSR METER REPLACEMENT-DW 14/15
EPMS Project No:	11649 EA No: 1
Oracle Project No:	3769
Project Manager:	ROBERTS, TOM
Project Engineer:	MOORE, RORY
Request Date:	June 5, 2014

Summary of Direct Cost Authorizations

Previously Approved EA Requests:	\$0
This Request:	\$203,500
Total EA Requests:	\$203,500
Previously Approved Budget:	\$0
Budget Adjustment Requested this EA:	\$203,500
Updated Budget:	\$203,500
Budget Remaining After This EA	\$0

Comments:

Miscellaneous **ID Split:**

Improvement District (ID) Allocations						
ID No.	Allocation %	Source of Funds				
101	100.0	REPLACEMENT FUND**				
Total	100.0%					

Phase	This EA Request	Previous EA Requests	EA Requests to Date	This Budget Request	Previous Budget	Updated Budget	Start Finish
CONSTRUCTION FIELD SUPPORT	5,000	0	5,000	5,000	o	5,000	7/14 6/15
CONSTRUCTION	180,000	0	180,000	180,000	0	180,000	7/14 6/15
Contingency - 10.00% Subtotal	\$18,500	\$0	\$18,500	\$18,500	\$0	\$18,500	
Subtotal (Direct Costs)	\$203,500	\$0	\$203,500	\$203,500	\$0	\$203,500	
Estimated G/A - 185.00% of direct labor*	\$9,300	\$0	\$9,300	\$9,300	\$0	\$9,300	
Total	\$212,800	\$0	\$212,800	\$212.800	\$0	\$212,8 0 0	_
Direct Labor	\$5,000	\$0	\$5,000	\$5,000	\$0	\$5,000]

*EA includes estimated G&A. Actual G&A will be applied based on the current ratio of direct labor to general and administrative costs.

EA Originator: Department Director: Finance:

Board/General Manager:

** IRWD hereby declares that it reasonably expects those expenditures marked with two asterisks to be reimbursed with proceeds of future debt to be incurred by IRWD in a maximum principal amount of \$218,000. The above-captioned project is further described in the attached staff report and additional documents, if any, which are hereby incorporated by reference. This declaration of official intent to reimburse costs of the above-captioned project is made under Treasury Regulation Section 1.150-2.

A - 5

Expenditure Authorization

1" TO 2" METER REPLACEMENT-DW 14/15 **Project Name:** EPMS Project No: 11653 EA No: 1 Oracle Project No: 5492 **ROBERTS**, TOM **Project Manager:** MOORE, RORY **Project Engineer:** June 5, 2014 **Request Date:**

ID Split		us t District (ID) Allocations
ID No.	Allocation %	Source of Funds
101	100.0	REPLACEMENT FUND**
Total	100.0%	

Summary of Direct Cost Authorizations

Previously Approved EA Requests:	\$0
This Request:	\$130,200
Total EA Requests:	\$130,200
Previously Approved Budget:	\$0
Budget Adjustment Requested this EA:	\$130,200
Updated Budget:	\$130,200
Budget Remaining After This EA	\$0

Comments:

Phase	This EA Request	Previous EA Requests	EA Requests to Date	This Budget Request	Previous Budget	Updated Budget	Start Finish
CONSTRUCTION FIELD SUPPORT	13,400	0	13,400	13,400	0	13,400	7/14 6/15
CONSTRUCTION	105,000	0	105,000	105,000	0	105,000	7/14 6/15
Contingency - 10.00% Subtotal	\$11,800	\$0	\$11,800	\$11,800	\$0	\$11,800	
Subtotal (Direct Costs)	\$130,200	\$0	\$130,200	\$130,200	\$0	\$130,200	
Estimated G/A - 185.00% of direct labor*	\$24,800	\$0	\$24,800	\$24,800	\$0	\$24,800	
Total	\$155,000	\$0	\$155,000	\$155.000	\$0	\$155,000	
Direct Labor	\$13,400	\$0	\$13,400	\$13,400	\$0	\$13,400]

applied based on the current ratio of direct labor to general and administrative costs. Actual G&A will b *EA includes estimated G&A.

EA Originator: Department Director:

Board/General Manager:

Finance:

** IRWD hereby declares that it reasonably expects those expenditures marked with two asterisks to be reimbursed with proceeds of future debt to be incurred by IRWD in a maximum principal amount of \$159,000. The above-captioned project is further described in the attached staff report and additional documents, if any, which are hereby incorporated by reference. This declaration of official intent to reimburse costs of the above-captioned project is made under Treasury Regulation Section 1.150-2. A - 6

Expenditure Authorization

MECH & ELEC SYS REPLACEMENT - DW 14/15 **Project Name:**

EPMS Project No:	11703 EA No: 1	ID Split: Miscellaneous
Oracle Project No:		Improvement District (ID) Allocations ID No. Allocation % Source of Funds
Project Manager: Project Engineer: Request Date:	DRAKE, KENNETH FIKE, CHRISTOPHER June 9, 2014	101 100.0 REPLACEMENT FUND** Total 100.0%

Summary of Direct Cost Authorizations

Previously Approved EA Requests:	\$0
This Request:	\$660,000
Total EA Requests:	\$660,000
Previously Approved Budget:	\$0
Budget Adjustment Requested this EA:	\$660,000
– Updated Budget:	\$660,000
Budget Remaining After This EA	\$0

Comments:

Phase	This EA Request	Previous EA Requests	EA Requests to Date	This Budget Request	Previous Budget	Updated Budget	Start Finish
CONSTRUCTION	600,000	0	600,000	600,000	0	600,000	7/14 6/15
Contingency - 10.00% Subtotal	\$60,000	\$0	\$60,000	\$60,000	\$0.	\$60,000	
Subtotal (Direct Costs)	\$660.000	\$0	\$660,000	\$660,000	\$0	\$660,000	
Estimated G/A - 185.00% of direct labor*	\$0	\$0	\$0	\$0	\$0	\$0	
Total	\$660,000	\$0	\$660,000	\$660,000	\$0	\$660,000	_
Direct Labor	\$0	\$0	\$0	\$0	\$0	\$0	

*EA includes estimated G&A. Actual G&A will be applied pased on the current ratio of direct labor to general and administrative costs.

EA Originator:	Kennett Inde	6-9-14
Department Director:	Patint Shelds	6/9/14.
Finance:		

Board/General Manager:

** IRWD hereby declares that it reasonably expects those expenditures marked with two asterisks to be reimbursed with proceeds of future debt to be incurred by IRWD in a maximum principal amount of \$674,000. The above-captioned project is further described in the attached staff report and additional documents, if any, which are hereby incorporated by reference. This declaration of official intent to reimburse costs of the above-captioned project is made under Treasury Regulation Section 1.150-2. A - 7project is made under Treasury Regulation Section 1.150-2.

Expenditure Authorization

Project Name:	MWRP SYS REPLACEMENTS 14/15
EPMS Project No:	20914 EA No: 1
Oracle Project No:	4438
Project Manager:	DRAKE, KENNETH
Project Engineer:	FIKE, CHRISTOPHER
Request Date:	June 9, 2014

Summary of Direct Cost Authorizations

Previously Approved EA Requests:	\$0
This Request:	\$332,200
Total EA Requests:	\$332,200
Previously Approved Budget:	\$0
Budget Adjustment Requested this EA:	\$332,200
Updated Budget:	\$332,200
Budget Remaining After This EA	\$0

Comments:

ID Split			
ID No.	<u>Allocation %</u>	t District (ID) Allocations Source of Funds	
210	100.0	REPLACEMENT FUND**	
Total	100.0%		

Phase	This EA Request	Previous EA Requests	EA Requests to Date	This Budget Request	Previous Budget	Updated Budget	Start Finis
ENGINEERING DESIGN - IRWD	2,000	0	2,000	2,000	0	2,000	7/14 6/15
CONSTRUCTION	300,000	0	300,000	300,000	0	300,000	7/14 6/15
Contingency - 10.00% Subtotal	\$30,200	\$0	\$30,200	\$30,200	\$0	\$30,200	
Subtotal (Direct Costs)	\$332,200	\$0	\$332,200	\$332,200	\$0	\$332,200	
Estimated G/A - 185.00% of direct labor*	\$3,700	\$0	\$3,700	\$3,700	\$0	\$3,700	
Total	\$335,900	\$0	\$335,900	\$335,900	\$0	\$335,900	_
Direct Labor	\$2,000	\$0	\$2,000	\$2,000	\$0	\$2,000]

*EA includes estimated G&A. Actual G&A will be applied based on the current ratio of direct labor to general and administrative costs.

Finance:	1	
Department Director:	Patrick Shiels	6/2/14
EA Originator:	Cento Vintz	6-9-14

Board/General Manager:

** IRWD hereby declares that it reasonably expects those expenditures marked with two asterisks to be reimbursed with proceeds of future debt to he incurred by IRWD in a maximum principal amount of \$343,000. The above-captioned project is further described in the attached staff report and additional documents, if any, which are hereby incorporated by reference. This declaration of official intent to reimburse costs of the above-captioned project is made under Treasury Regulation Section 1.150-2. A - 8

Expenditure Authorization

Project Name:	SEWER GEN SYS MODS 14/15
EPMS Project No:	20959 EA No: 1
Oracle Project No:	5482
Project Manager:	LEE, RANDY
Project Engineer:	SPRINGMAN, GREGORY
Request Date:	June 5, 2014

Summary of Direct Cost Authorizations

Previously Approved EA Requests:	\$0
This Request:	\$330,000
Total EA Requests:	\$330,000
Previously Approved Budget:	\$0
Budget Adjustment Requested this EA:	\$330,000
Updated Budget:	\$330,000
Budget Remaining After This EA	\$0

ID Split: Miscellaneous Improvement District (ID) Allocations

<u>ID No.</u>	Allocation %	Source of Funds
210	100.0	REPLACEMENT FUND**
Total	100.0%	

Comments:

Phase	This EA Request	Previous EA Requests	EA Requests to Date	This Budget Request	Previous Budget	Updated Budget	Start Finish
CONSTRUCTION	300,000	0	300,000	300,000	0	300,000	7/14 6/15
Contingency - 10.00% Subtotal	\$30,000	\$0	\$30,000	\$30,000	\$0	\$30,000	
Subtotal (Direct Costs)	\$330,000	\$0	\$330,000	\$330,000	\$0	\$330,000	
Estimated G/A - 185.00% of direct labor*	\$0	\$0	\$0	\$0	\$0	\$0	
Total	\$330,000	\$0	\$330,000	\$330,000	\$0	\$330,000	
Direct Labor	\$0	\$0	\$0	\$0	\$0	\$0]

*EA includes estimated G&A. Actual G&A will he applied based on the current ratio of direct labor to general and administrative costs.

EA Originator:	Kanh At	<u>6/11/2014</u>
Department Director:	Patrick Sheelle	6/ 9/14
Finance:		

Board/General Manager:

** IRWD hereby declares that it reasonably expects those expenditures marked with two asterisks to be reimbursed with proceeds of future debt to be incurred by IRWD in a maximum principal amount of \$337,000. The above-captioned project is further described in the attached staff report and additional documents, if any, which are hereby incorporated by reference. This declaration of official intent to reimburse costs of the above-captioned project is made under Treasury Regulation Section 1.150-2. A - 9

Expenditure Authorization

Project Name:	LAWRP SYSTEM REPLACEMENTS 14/15
EPMS Project No:	21010 EA No: 1
Oracle Project No:	4420
Project Manager:	LEE, RANDY
Project Engineer:	WEHR, DANA
Request Date:	June 10, 2014

Summary of Direct Cost Authorizations

Previously Approved EA Requests:	\$0	
This Request:	\$132,000	
Total EA Requests:	\$132,000	_
Previously Approved Budget:	\$0	
Budget Adjustment Requested this EA:	\$132,000	
Updated Budget:	\$132,000	
Budget Remaining After This EA	\$0	

Comments:

ID Split	: Miscellaneo	us	
	Improvemen	t District (ID) Allocations	
<u>ID No.</u>	Allocation %	Source of Funds	
210	100.0	REPLACEMENT FUND**	
Total	100.0%		

Phase	This EA Request	Previous EA Requests	EA Requests to Date	This Budget Request	Previous Budget	Updated Budget	Start Finish
CONSTRUCTION	120,000	0	120,000	120,000	0	120,000	7/14 6/15
Contingency - 10.00% Subtotal	\$12,000	\$0	\$12,000	\$12,000	\$0	\$12,000	
Subtotal (Direct Costs)	\$132,000	\$0	\$132,000	\$132,000	\$0	\$132,000	
Estimated G/A - 185.00% of direct labor*	\$0	\$0	\$0	\$0	\$0	\$0	
Total	\$132.000	\$0	\$132,000	\$132,000	\$0	\$132.000	
Direct Labor	\$0	\$0	\$0	\$0	\$0	\$0	ļ

*EA includes estimated G&A. Actual G&A will be applied based on the current ratio of direct labor to general and administrative costs.

EA Originator: 6/9 **Department Director: Finance:**

r mance.

Board/General Manager:

** IRWD hereby declares that it reasonably expects those expenditures marked with two asterisks to be reimbursed with proceeds of future debt to be incurred by IRWD in a maximum principal amount of \$135,000. The above-captioned project is further described in the attached staff report and additional documents, if any, which are hereby incorporated by reference. This declaration of official intent to reimburse costs of the above-captioned project is made under Treasury Regulation Section 1.150-2. A - 10

Expenditure Authorization

Project Name: SEWER LATERAL & MAIN REPLACEMENT 14/15

Split: Miscellaneous
Improvement District (ID) Allocations
No. <u>Allocation %</u> <u>Source of Funds</u>
0 100.0 REPLACEMENT FUND**
al 100.0%

Summary of Direct Cost Authorizations

Previously Approved EA Requests:	\$0
This Request:	\$218,900
Total EA Requests:	\$218,900
Previously Approved Budget:	\$0
Budget Adjustment Requested this EA:	\$218,900
Updated Budget:	\$218,900
Budget Remaining After This EA	\$0

Comments:

Phase	This EA Request	Previous EA Requests	EA Requests to Date	This Budget Request	Previous Budget	Updated Budget	Start Finish
CONSTRUCTION FIELD SUPPORT	10,000	0	10,000	10,000	0	10,000	7/14 6/15
CONSTRUCTION	189,000	0	189,000	189,000	0	189,000	7/14 6/15
Contingency - 10.00% Subtotal	\$19,900	\$0	\$19,900	\$19,900	\$0	\$19,900	
Subtotal (Direct Costs)	\$218,900	\$0	\$218,900	\$218,900	\$0	\$218,900	
Estimated G/A - 185.00% of direct labor*	\$18,500	\$0	\$18,500	\$18,500	\$0	\$18,500	
Total	\$237,400	\$0	\$237,400	\$237,400	\$0	\$237,400	
Direct Labor	\$10,000	\$0	\$10,000	\$10,000	\$0	\$10,000	

Actual G&A will be applied based on the current ratio of direct labor to general and administrative costs. *EA includes estimated G&A.

Department Director:

Board/General Manager:

EA Originator:

Finance:

** IRWD hereby declares that it reasonably expects those expenditures marked with two asterisks to be reimbursed with proceeds of future debt to be incurred by IRWD in a maximum principal amount of \$243,000. The above-captioned project is further described in the attached staff report and additional documents, if any, which are hereby incorporated by reference. This declaration of official intent to reimburse costs of the above-captioned project is made under Treasury Regulation Section 1.150-2.

Expenditure Authorization

MECH & ELEC SYS REPLACEMENT - SEWER 14/15 **Project Name:** EPMS Project No: 21703 EA No: 1 Oracle Project No: 4432 DRAKE, KENNETH **Project Manager:** FIKE, CHRISTOPHER **Project Engineer: Request Date:** June 9, 2014

ID Split			
	<u>Improvemen</u>	t District (ID) Allocations	
ID No.	Allocation %	Source of Funds	
210	100.0	REPLACEMENT FUND**	
Total	100.0%		

Summary of Direct Cost Authorizations

The second EA Descored	<u></u>
Previously Approved EA Requests:	\$0
This Request:	\$400,000
Total EA Requests:	\$400,000
Previously Approved Budget:	\$0
Budget Adjustment Requested this EA:	\$400,000
– Updated Budget:	\$400,000
Budget Remaining After This EA	\$0

Comments:

Phase		This EA Request	Previous EA Requests	EA Requests to Date	This Budget Request	Previous Budget	Updated Budget	Start Finish
CONSTRUCTION		363,600	0	363,600	363,600	0	363,600	7/14 6/15
Contingency - 10.00%	Subtotal	\$36,400	\$0	\$36,400	\$36,400	\$0	\$36,400	
Subtotal (Direct Costs)		\$400.000	\$0	\$400,000	\$400,000	\$0	\$400,000	
Estimated G/A - 185.00	% of direct labor*	\$0	\$0	\$0	\$0	\$0	\$0	
Total	,,, ,, ,, ,, ,, ,, ,, ,, ,, ,, ,, ,, ,,	\$400,00 0	\$0	\$400,000	\$400,000	\$0	\$400,000	_
	Direct Labor	\$0	\$0	\$0	\$0	\$0	\$0]

*EA includes estimated G&A. Actual G&A will be applied based on the current ratio of direct labor to general and administrative costs.

EA Originator:	Cemet Drike	6-9-14
Department Director:	Potnick Shelle	6/8/14
Finance:		

Board/General Manager:

** IRWD hereby declares that it reasonably expects those expenditures marked with two asterisks to be reimbursed with proceeds of future debt to be incurred by IRWD in a maximum principal amount of \$408,000. The above-captioned project is further described in the attached staff report and additional documents, if any, which are hereby incorporated by reference. This declaration of official intent to reimburse costs of the above-captioned project is made under Treasury Regulation Section 1.150-2. A - 12 project is made under Treasury Regulation Section 1.150-2.

Expenditure Authorization

Project Name: SERVICE LINE, VALVE & MAIN REPLACEMENT-RW 14/15

I I Ujeet Mame.	DERVICE BINE, VII				
EPMS Project No:	31646 EA No: 1	ID Split:			
Oracle Project No:	3781		Improvement	District (ID) Allocations	
Project Manager:	ROBERTS, TOM	ID No.	Allocation %	Source of Funds	
Project Engineer:	MOORE, RORY	210	100.0	REPLACEMENT FUND**	
Request Date:	June 5, 2014	Total	100.0%		

Summary of Direct Cost Authorizations

\$342,100 \$342,100
\$342,100
\$0
\$342,100
\$342,100

Comments:

Phase	This EA Request	Previous EA Requests	EA Requests to Date	This Budget Request	Previous Budget	Updated Budget	Start Finis
CONSTRUCTION FIELD SUPPORT	10,000	0	10,000	10,000	0	10,000	7/14 6/15
CONSTRUCTION	301,000	0	301,000	301,000	0	301,000	7/14 6/15
Contingency - 10.00% Subtotal	\$31,100	\$0	\$31,100	\$31,100	\$0	\$31,100	
Subtotal (Direct Costs)	\$342,100	\$0	\$342,100	\$342,100	\$0	\$342.100	
Estimated G/A - 185.00% of direct labor*	\$18,500	\$0	\$18,500	\$18,500	\$0	\$18,500	
Total	\$360,600	\$0	\$360,600	\$360,600	\$0	\$36 0 .6 0 0	
Direct Labor	\$10,000	\$0	\$10,000	\$10,000	\$O	\$10,000]

*EA includes estimated G&A. Actual G&A will be applied based on the current ratio of direct labor to general and administrative costs.

EA Originator: Department Director: Finance:

Board/General Manager:

** IRWD hereby declares that it reasonably expects those expenditures marked with two asterisks to be reimbursed with proceeds of future debt to be incurred by IRWD in a maximum principal amount of \$368,000. The above-captioned project is further described in the attached staff report and additional documents, if any, which are hereby incorporated by reference. This deciaration of official intent to reimburse costs of the above-captioned project is made under Treasury Regulation Section 1.150-2. A - 13

Expenditure Authorization

Project Name: GEN SYS MODS-RW 14/1				
EPMS Project No:	31648 EA No: 1			
Oracle Project No:	5485			
Project Manager:	ROBERTS, TOM			
Project Engineer:	MOORE, RORY			
Request Date:	June 9, 2014			

Summary of Direct Cost Authorizations

Previously Approved EA Requests:	\$0
This Request:	\$82,500
Total EA Requests:	\$82,500
Previously Approved Budget:	\$0
Budget Adjustment Requested this EA:	\$82,500
Updated Budget:	\$82,500
Budget Remaining After This EA	\$0

ID Split:	Regional RW w/LAWD w/ Enhance (11/08)
	Improvement District (ID) Allocations

	Inspi or onio	in pistice (ID) Anocacions
<u>ID No.</u>	Allocation %	Source of Funds
211	.7	CAPITAL FUND
212	4.3	BONDS YET TO BE SOLD**
213	1.6	BONDS YET TO BE SOLD**
215	.2	CAPITAL FUND
221	4.3	BONDS YET TO BE SOLD**
230	3.2	BONDS YET TO BE SOLD**
235	2.6	PREVIOUSLY SOLD BONDS
240	2.5	BONDS YET TO BE SOLD**
250	10.3	BONDS YET TO BE SOLD**
261	3.0	BONDS YET TO BE SOLD**
299	67.3	CAPITAL FUND ENHANCEMENT**
Total	100.0%	

Comments:

Phase	This EA Request	Previous EA Requests	EA Requests to Date	This Budget Request	Previous Budget	Updated Budget	Start Finisl
ENGINEERING DESIGN - OUTSIDE	1,000	0	1,000	1,000	0	1,000	7/14 6/15
DESIGN STAFF FIELD SUPPORT	1,000	0	1,000	1,000	0	1,000	7/14 6/15
ENGINEERING - CA&I IRWD	1,000	0	1,000	1,000	0	1,000	7/14 6/15
CONSTRUCTION FIELD SUPPORT	10,000	0	10,000	10,000	0	10,000	7/14 6/15
CONSTRUCTION	62,000	0	62,000	62,000	0	62,000	7/14 6/15
Contingency - 10.00% Subtotal	\$7,500	\$0	\$7,500	\$7,500	\$0	\$7,500	
Subtotal (Direct Costs)	\$82,500	\$0	\$82,500	\$82,500	\$0	\$82,500	
Estimated G/A - 185.00% of direct labor*	\$22,300	\$0	\$22,300	\$22,300	\$0	\$22,300	
Total	\$104,800	\$0	\$104.800	\$104.800	\$0	\$104.800	
Direct Labor	\$12,000	\$0	\$12,000	\$12,000	\$0	\$12,000]

*EA includes estimated G&A. Actual G&A will be applied based on the current ratio of direct labor to general and administrative costs.

EA Originator:	Row fift	6-9-14
Department Director:	Petruch Charle	6/9/4
Finance:		

Board/General Manager:

** IRWD hereby declares that it reasonably expects those expenditures marked with two asterisks to be reimbursed with proceeds of future debt to be incurred by IRWD in a maximum principal amount of \$107,000. The above-captioned project is further described in the attached staff report and additional documents, if any, which are hereby incorporated by reference. This declaration of official intent to reimburse costs of the above-captioned project is made under Treasury Regulation Section 1.150-2. A - 14

Expenditure Authorization

Project Name:	MECH & ELEC SYS REPLACEMENT - RW 14/
EPMS Project No:	31703 EA No: 1
Oracle Project No:	4429
Project Manager:	DRAKE, KENNETH
Project Engineer:	FIKE, CHRISTOPHER
Request Date:	June 9, 2014
-	

ID Split:		us <u>t District (ID) Allocations</u>
ID No.	Allocation %	Source of Funds
210	100.0	REPLACEMENT FUND**
Total	100.0%	

Summary of Direct Cost Authorizations

Previously Approved EA Requests:	\$0
This Request:	\$440,000
Total EA Requests:	\$440,000
Previously Approved Budget:	\$0
Budget Adjustment Requested this EA:	\$440,000
Updated Budget:	\$440,000
Budget Remaining After This EA	\$0

Comments:

Phase	This EA Request	Previous EA Requests	EA Requests to Date	This Budget Request	Previous Budget	Updated Budget	Start Finish
CONSTRUCTION	400,000	0	400,000	400,000	0	400,000	7/14 6/15
Contingency - 10.00% Subtotal	\$40,000	\$0	\$40,000	\$40,000	\$0	\$40,000	
Subtotal (Direct Costs)	\$440,000	\$0	\$440,000	\$440,000	\$0	\$440,000	
Estimated G/A - 185.00% of direct labor*	\$0	\$0	\$0	\$0	\$0	\$0	
Total	\$440,000	\$0	\$4 4 0,000	\$440.000	\$0	\$440,000	_
Direct Labor	\$0	\$0	\$0	\$0	\$0	\$0	

Actual G&A will be applied based on the current ratio of direct labor to general and administrative costs. *EA includes estimated G&A

Department Director: n

Finance:

EA Originator:

** IRWD hereby declares that it reasonably expects those expenditures marked with two asterisks to be reimbursed with proceeds of future debt to be incurred by IRWD in a maximum principal amount of \$449,000. The above-captioned project is further described in the attached staff report and additional documents, if any, which are hereby incorporated by reference. This declaration of official intent to reimburse costs of the above-captioned project is made under Treasury Regulation Section 1.150-2. A - 15 project is made under Treasury Regulation Section 1.150-2.

Board/General Manager:

D8 June 23, 2014 Prepared by: J. Smyth/M. Gortez Submitted by: K. Burton KB Approved by: Paul Cook / Grack.

ACTION CALENDAR

SILVERADO CANYON DOMESTIC WATER PIPELINE CONSTRUCTION AWARD

SUMMARY:

The Silverado Canyon Domestic Water Pipeline project will construct 7,100 linear feet of 12-inch pipeline from the Fleming Booster Pump Station to the first bridge over Santiago Creek to replace a segment of the existing 50 year old steel pipeline and provide improved fire flow to Silverado Canyon. Staff recommends that the Board:

- Approve an Expenditure Authorization in the amount of \$2,000,300 for Project 11743;
- Find that the irregularity in the bid submitted by Sully-Miller Contracting Company on June 5, 2014 did not affect the amount of the bid or afford Sully-Miller a competitive advantage over the other bidders and waive the irregularity; and
- Authorize the General Manager to execute a construction contract with Sully-Miller in the amount of \$1,742,143 for the Silverado Canyon 12-Inch Domestic Water Pipeline, Project 11743.

BACKGROUND:

Silverado Canyon is served by an existing 8-inch steel pipeline that was installed in 1964 that extends from Fleming Booster Pump Station into the canyon. Three leaks have been repaired on the 50 year old pipeline this past year. This project will replace and upsize approximately 7,100 linear feet of the existing pipeline with a 12-inch PVC pipeline, from Fleming Booster Pump Station to the first bridge over Santiago Creek, as recommended in the Santiago County Water District Facilities Integration Study (January 2008). The replacement will improve the system reliability and fire flow to Silverado Canyon. A project location map is attached as Exhibit "A".

Construction Award:

The design was completed and the project was advertised for construction on May 16, 2014 to a select list of 13 contractors. Six contractors attended the pre-bid meeting on May 29, 2014. The bid opening was held June 5, 2014 with seven bids received from Sully-Miller, GCI Construction, WA Rasic Construction, Leatherwood Construction, L&S Construction, Vido Artukovich & Son, and Kennedy Pipeline. Sully-Miller is the apparent low bidder with a bid amount of \$1,742,143. The engineer's estimate, prepared by CivilSource, was \$2,148,481. The remaining six bids ranged from \$1,806,959.80 to \$2,821,168.80. The Bid Summary is attached as Exhibit "A".

Staff reviewed Sully-Miller's bid and identified a minor irregularity in the bid. Sully-Miller's bid contained a minor irregularity in the construction schedule consisting of a project duration that exceeds the contract time of 210 calendar days as stated in the Bid Documents. This is an apparent clerical error, as the submitted schedule equals approximately 210 *work* days. The

Action Calendar: Silverado Canyon Domestic Water Pipeline Construction Award June 23, 2014 Page 2

contract time of 210 *calendar* days will be binding. Staff conferred with legal counsel and legal counsel concurred that there is a sufficient basis for a factual finding by the Board that the irregularity in Sully-Miller's bid is inconsequential and cannot have affected the bid amount or given the bidder a competitive advantage over the other bidders. Staff recommends waiving the bid irregularity and awarding the construction contract to Sully-Miller in the amount of \$1,742,143.

FISCAL IMPACTS:

Project 11743 (4919) is included in the FY 2014-15 Capital Budget. Staff requests approval of an Expenditure Authorization as shown in the table below and in Exhibit "C". The cost of the pipeline replacement is being split 72.7% to the Replacement Fund and 27.3% to Improvement District 155. The split is based on the construction cost to replace the existing aging 8-inch pipeline with new and the additional construction cost of upsizing the pipeline to 12-inches, respectively.

Project	Current	Addition	Total	Existing	This EA	Total EA
No.	Budget	<reduction></reduction>	Budget	EA	Request	Request
11743 (4919)	\$2,569,500	\$-0-	\$2,569,500	\$149,200	\$2,000,300	\$2,149,500

ENVIRONMENTAL COMPLIANCE:

This project is exempt from the California Environmental Quality Act (CEQA) and in conformance with California Code of Regulation, Title 14, Chapter 3, Sections 15301 and 15303, a Notice of Exemption was filed with the County of Orange on February 13, 2014. Section 15303 provides exemption for construction and location of limited numbers of new, small facilities or structures, installation of small new equipment and facilities in small structures and the conversion of existing small structures from one use to another where only minor modifications are made in the exterior of the structure. Examples of this exemption include water main, sewage, electrical and other utility extensions including street improvements of reasonable length to serve such construction.

COMMITTEE STATUS:

Construction awards are not routinely taken to Committee prior to submittal for Board approval.

RECOMMENDATION:

THAT THE BOARD APPROVE AN EXPENDITURE AUTHORIZATION IN THE AMOUNT OF \$2,000,300 FOR PROJECT 11743 (4919); FIND THAT THE IRREGULARITY IN THE BID SUBMITTED BY SULLY-MILLER CONTRACTING COMPANY ON JUNE 5, 2014 DID NOT AFFECT THE AMOUNT OF THE BID OR AFFORD SULLY-MILLER A COMPETITIVE ADVANTAGE OVER THE OTHER BIDDERS AND WAIVE THE IRREGULARITY; AND AUTHORIZE THE GENERAL MANAGER TO EXECUTE A CONSTRUCTION CONTRACT WITH SULLY-MILLER CONTRACTING COMPANY IN THE AMOUNT OF \$1,742,143 FOR THE SILVERADO CANYON DOMESTIC WATER PIPELINE, PROJECT 11743 (4919). Action Calendar: Silverado Canyon Domestic Water Pipeline Construction Award June 23, 2014 Page 3

LIST OF EXHIBITS:

Exhibit "A" – Location Map Exhibit "B" – Bid Summary Exhibit "C" – Expenditure Authorization

EXHIBIT "A" LOCATION MAP

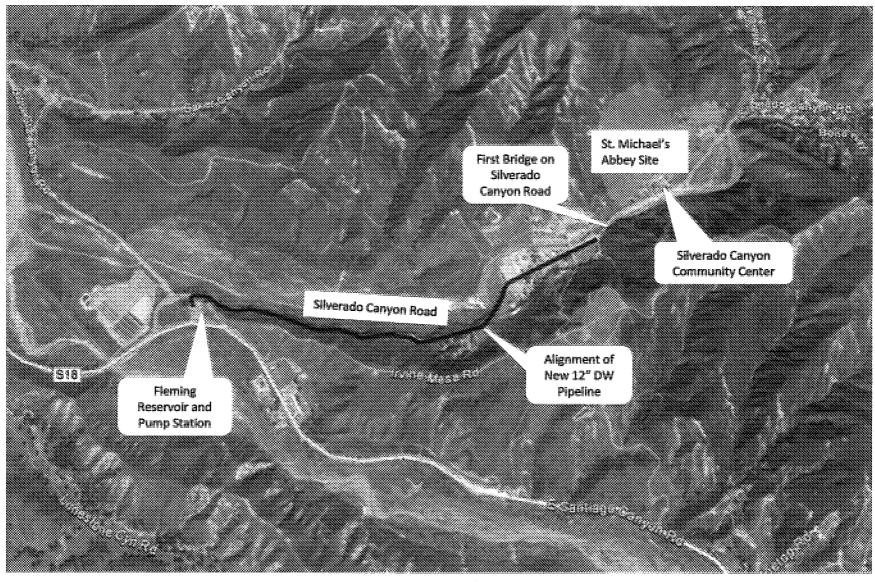


EXHIBIT "B"

Bid Opening: June 5, 2014 @ 11:00 A.M.

Irvine Ranch Water District Bid Summary For Silverado Canyon 12-Inch Domestic Water Pipeline Project PR11743 (4919)

Entered By: K.N. Ryan B. Tabannaj

									(4919)									
						1		2		3		4		5		6		7
L			Engine	r's Estimate		ller Contracting		truction INC		struction Co, INC	Leatherwood (Construction INC	C L&SC	Construction	Vido Artukov	vich & Son INC	Kennedy Pig	eline Company
						Brea, CA		mente, CA		each, CA	Fountain	Valley, CA	Ora	nge, CA	South El	Monte, CA	Aliso	Viejo, CA
Item	Description		Unit	Total	Unit	Total	Unit	Total	Unit	Total	Unit	Total	Unit	Total	Unit	Total	Unit	Total
No.		Qty Uni		Amount	Price	Amount	Price	Amount	Price	Amount	Price	Amount	Price	Amount	Price	Amount	Price	Amount
1	Mobilization, Demobilization & Cleanup	1 LS		\$85,000.00		\$62,000.00		\$75,000.00		\$110,000.00		\$28,000.00		\$42,500.00	\$100,000.00	\$100,000.00	\$40,670.00	\$40,670.00
2	Excavation & Safety Measures	1 LS	\$ \$35,215.00	\$35,215.00	\$16,000.00	\$16,000.00	\$5,200.00	\$5,200.00	\$19,600.00	\$19,600.00	\$5,000.00	\$5,000.00	\$5,200.00	\$5,200.00	\$50,000.00	\$50,000.00	\$35,000.00	\$35,000.00
3	SWPPP Conformance / Best Management																	
	Practices / Erosion Control Plans	1 LS			\$12,000.00	\$12,000.00	\$13,000.00	\$13,000.00		\$70,920.00	\$5,000.00	\$5,000.00	\$42,500.00	\$42,500.00	\$25,000.00	\$25,000.00	\$20,000.00	\$20,000.00
4	Traffic Control for Construction Work Areas	1 LS			\$90,000.00	\$90,000.00	\$160,000.00	\$160,000.00		\$190,460.00	\$10,000.00	\$10,000.00	\$248,500.00	\$248,500.00	\$100,000.00	\$100,000.00	\$113,800.00	\$113,800,00
	12" PVC AWWA C900	7,043 LF				\$1,112,794.00	\$152.00	\$1,070,536.00		\$1,012,924.26	\$215.00	\$1,514,245.00	\$225.00	\$1,584,675.00	\$260.00	\$1,831,180.00	\$184.00	\$1,295,912.00
	8" PVC AWWA C900	58 LF		\$8,700.00		\$8,120.00	\$200.00	\$11,600.00	\$315.00	\$18,270.00	\$250.00	\$14,500.00	\$250.00	\$14,500.00	\$240.00	\$13,920.00	\$165.00	\$9.570.00
7	Abandon 8" water line in place	1 LS		\$8,000.00		\$20,000.00	\$9,600.00	\$9,600.00	\$52,650.00	\$52,650.00	\$13,550.00	\$13,550.00	\$19,740.00	\$19,740.00	\$30,000.00	\$30,000.00		\$30,300.00
	2" Air/Vac Assembly	2 EA		\$10,000.00	\$5,800.00	\$11,600.00	\$4,900.00	\$9,800.00	\$4,200.00	\$8,400.00	\$5,000,00	\$10,000.00	\$5,250,00	\$10,500.00	\$5,000.00	\$10,000.00		\$6,400.00
9	Remove existing Air Vac	I EA		\$1,000.00		\$350.00	\$1,800.00	\$1,800.00	\$940.00	\$940.00	\$1,400.00	\$1,400.00		\$1,600.00	\$3,000.00	\$3,000.00	\$950.00	\$950.00
	Water Sampling Station	I LS		\$1,500.00	\$2,700.00	\$2,700.00	\$5,500.00	\$5,500.00	\$2,840.00	\$2,840.00	\$3,100,00	\$3,100.00		\$2,800.00	\$4,500.00	\$4,500.00	\$2.650.00	\$2.650.00
	Remove existing Water Sampling Station	I LS		\$500.00	\$350.00	\$350.00	\$1,200.00	\$1,200.00	\$940.00	\$940.00	\$1,400.00	\$1,400.00	\$1,600.00	\$1,600.00	\$3,000.00	\$3,000,00	\$950.00	\$950.00
	Temporary Flush out	1 EA		\$3,500.00		\$2,350.00	\$3,200.00	\$3,200.00	\$1,680.00	\$1,680.00		\$2,475.00		\$3,200.00	\$2,000.00	\$2,000.00	\$2,950.00	\$2,950.00
13	Install Fire Hydrant	6 EA	\$7,000.00	\$42,000.00	\$7,500.00	\$45,000.00	\$10,200.00	\$61,200.00		\$65,160.00		\$62,400.00		\$59,700.00	\$7,500.00		\$6,000.00	\$36,000.00
14	Remove Existing Fire Hydrant and existing													4074100100	0.,000,00	\$ 15,000.00	40,000.00	\$50,000.00
L'4	valve extension can and lid	2 EA	\$3,000.00	\$6,000.00	\$700.00	\$1,400.00	\$1,500.00	\$3,000.00	\$880.00	\$1,760.00	\$1,400.00	\$2,800.00	\$3.295.00	\$6,590.00	\$4,000.00	\$8.000.00	\$1,100.00	\$2,200.00
15	Repair pavement at Geotechnical Boring						,						40,470.00		\$1,000.00	30,000.00	\$1,100.00	42,200.00
15	Locations	17 EA	\$1,500.00	\$25,500.00	\$90.00	\$1,530.00	\$860.00	\$14,620.00	\$300.00	\$5,100.00	\$650.00	\$11.050.00	\$4,550.00	\$77,350.00	\$600.00	\$10,200.00	\$275.00	\$4,675.00
16	Cold Mill (Grind) Existing Pavement and									42,100,000		\$11,000.00		\$11,550.00	\$000.00	\$10,200.00	\$273.00	44,073.00
10		88,916 SF	\$0.25	\$22.229.00	\$1.80	\$160,048.80	\$1.80	\$160,048.80	\$1.90	\$168,940,40	\$2.25	\$200,061.00	\$2.75	\$244,519.00	\$2.40	\$213,398.40	\$5.05	\$449,025.80
17	Replace Existing Striping		\$15,000.00	\$15,000.00	\$20,000.00	\$20,000,00	\$15,000.00	\$15,000.00	\$15,900.00	\$15,900.00		\$24,400.00		\$23,500.00	\$15,000,00	\$15,000.00	\$24,200.00	\$24,200.00
	Reconnect to Ecisting Protection Back-Flow			,			010,000,000	410,000,00	413,300.00	\$13,900.00	\$24,400.00	\$2.4,400.00	\$23,500.00	\$25,500.00	\$13,000.00	\$13,000.00	\$24,200.00	\$24,200.00
18	assembly	1 15	\$1,800.00	\$1,800.00	\$2,600.00	\$2,600,00	\$5,000.00	\$5.000.00	\$5.250.00	\$5.250.00	\$5,400.00	\$5,400.00	\$3,550.00	\$3.550.00	\$5,000.00	\$5,000.00	61 700 00	E1 700 00
19	1" Copper Service (5/8" meter)	9 EA			\$2,100.00	\$18,900.00	\$3,350.00	\$30,150.00	\$4,860.00	\$43,740.00		\$38,250.00		\$45,900.00	\$2,000.00	\$18,000.00	\$1,700.00	\$1,700.00
20	1" Copper Service (1" meter)	5 EA			\$3,700.00	\$18,500.00	\$3,300.00	\$16,500.00	\$3,670.00	\$18,350.00		\$16,750.00		\$45,900.00	\$2,000.00		\$2,550.00	\$22,950.00
	2" Copper Service (1-1/2" meter)	I EA			\$3,800.00	\$3,800.00	\$6,700.00	\$6,700.00	\$3,370.00	\$3,370.00		\$4,800.00		\$25,750.00 \$7,250.00	\$2,000.00	\$10,000.00	\$2,500.00	\$12,500.00
22	2" Meter and Meter Box	1 EA	\$2,000.00		\$6,800.00	\$6,800.00	\$1,000.00	\$1,000.00	\$2,500.00	\$2,500.00	\$1,400.00	\$1,400.00		\$7,250.00	\$500.00	\$4,000.00	\$2,900.00	\$2,900.00
23	Remove existing appertenances	I LS			\$5,400.00	\$5,400.00	\$8,400.00	\$8,400.00	\$19,900.00	\$19,900.00		\$16,250.00				\$500.00	\$1,500.00	\$1,500.00
24	Connection at STA. 9+96.5±	I EA			\$12,400.00	\$12,400.00	\$20.000.00	\$20,000,00	\$27.690.00	\$27,690.00		\$10,250.00		\$1,250.00	\$10,000.00	\$10,000.00	\$3,500.00	\$3,500.00
25	Connection at STA. 80+25±	I EA			\$11,800.00	\$11,800.00	\$20,000.00	\$20,000.00	\$24,430.00	\$24,430.00		\$23,900.00 \$22,800.00		\$15,250.00	\$10,000.00	\$10,000.00		\$15,000.00
	Locator Wire	7.100 LF		\$6,035.00		\$7,100.00	\$0.55	\$3,905.00	\$24,430.00	\$994.00				\$14,950.00	\$12,000.00	\$12,000.00		\$17,650.00
	SUBTOTAL, Base Bid Items	7,100 11	40.05	\$2,146,729.00	\$1.00	\$1,653,542.80	30.33	\$1,731,959.80	30.14	\$1,892.708.66	\$1.00	\$7,100.00	\$1.00	\$7,100.00	\$1.00	\$7,100.00	\$5.00	\$35,500.00
	Alternative Bid Items			34,170,727.00		31,003,342.00		\$1,751,959.80		\$1,892,708.00	·	\$2,046,031.00		\$2,510,449.00		\$2,540,798.40		\$2,188,452.80
	Backfill trench zone with one-sack slurry (in-																	
A-1	lieu of import soil)	ILS	\$0.00	\$0.00	\$83.000.00	\$83,000.00	\$75.000.00	\$75,000.00	\$72.500.00	A								
	12" Butterfly Valve (FExFE) with 12"	1123		30.00	\$65,000.00	383,000.00	\$75,000.00	\$75,000.00	\$72,500.00	\$72,500.00	\$197,300.00	\$197,300.00	\$46,500.00	\$46,500.00	\$225,000.00	\$225,000.00	\$590,716.00	\$590,716.00
	adaptor (FExPO) (inlieu of 12" Butterfly																	
	Valve (FexPO))	7 EA	\$0.00	\$0.00	\$800.00	\$5 600.00	60.00	* ** ***	*** ***	eaa								
	SUBTOTAL, Alternative Bid Items	//LA	\$0.00		\$200.00	\$5,600.00 \$88,600.00	\$0.00	\$0.00	\$32.00	\$224.00		\$5,600.00		\$650.00	\$5,000.00		\$6,000.00	\$42,000.00
SIT	BTOTAL, Base Bid and Alternative Bid Items			\$2,146,729.00		\$88,600.00		\$75,000.00 \$1,806,959.80		\$72,724.00		\$202,900.00		\$47,150.00		\$260,000.00		\$632,716.00
- 30	ADDITION (+) OR DEDUCTION (-)			\$2,140,729.00		\$1,/42,142.80		\$1,800,909.80		\$1,965,432.66		\$2,248,931.00		\$2,557,599.00		\$2,800,798.40		\$2,821,168.80
	TOTAL AMOUNT OF BID			\$ \$2,146,729.00		- 6		÷		3 -		5 -	L	5 -		s -		<u>s</u> -
	IUTAL AMOUNT OF BID			34,140,/47.00		\$1,742,142.80		\$1,806,959.80		\$1,965,432.66		\$2,248,931.00	and the second second	\$2,557,599.00		S2,800,798.40		\$2,821,168.80
			· · · · · · · · · · · · · · · · · · ·			elivery Dates:		very Dates:		ery Dates:		very Dates:		ivery Dates:		very Dates:		very Dates:
			<u> </u>			DR 14 PVC Pipe: 7	12-men C-900 DR 1	4 PVC Pipe: 5-10 Days	12-inch C-900 DR 1					R 14 PVC Pipe: 3-5	12-inch C-900 DR	14 PVC Pipe: 4-6 W	12-inch C-900 I	OR 14 PVC Pipe: 1
			<u> </u>			fly Valves: 50 Days						y Valves: 90 Days		ly Valves: 1-2 Day				
			{		Hydrants: 101		Hydrants: 5-10 D		Hydrants: 7 Days		Hydrants: 30 Da		Hydrants: 3-5 I		Hydrants: 6-8 We		Hydrants: 5 Day	
			<u> </u>			ufacturers:		icturers:		cturers:		acturers;		facturers:		tcturers:		acturers:
	· · · · · · · · · · · · · · · · · · ·				PVC Pipe: Dia		PVC Pipe: Vinyi'l		PVC Pipe: VinylT		PVC Pipe: Viny		PVC Pipe: VinylTech		PVC Pipe: Wells		PVC Pipe: Viny	
			J				Butterfly Valves:	Mueller Co.	Butterfly Valves: b		Butterfly Valves		Butterfly Valves: Mueller		Butterfly Valves: Wells Supply		Butterfly Valves	
					Hydrants: Clo		Hydrants: Clow		Hydrants: James Jones Hydrants: Clow			Hydrants: James Jones		Hydrants: Wells Supply		Hydrants: Jones		
						ontractors:		tractors:		ractors:		tractors:		atractors:		tractors:	Subcon	itractors:
					Sterndahl Ente	oprises Inc.: Striping				es: Pavement Strippin					All American As		Hardy & Harper	: Asphalt
			<u> </u>				Stemdahl Enterpr		R.J. Noble: Grind a		OC Striping Ser	vice: Striping	JES Eng. Cont.;	2%	Precision Engr. S	urvey: Survey	SoCal Storm Wa	
			<u> </u>				Cell-crete: Pipe G	routing	Ferguson Waterwo	rks: Pipe Supplier							OC Striping: Str	iping

EXHIBIT "C"

Expenditure Authorization

SILVERADO CANYON RD 12" DW PIPE IMPROVEMENTS

Project Name:SILVERADO ĆANYONEPMS Project No:11743EA No:2Oracle Project No:4919Project Manager:CORTEZ, MALCOLMProject Engineer:SMYTH, JEFFREYRequest Date:June 9, 2014

ID Split	: Miscellaneo	us	
	<u>Improvemen</u>	t District (ID) Allocations	
<u>ID No.</u>	Allocation %	Source of Funds	
101	72.7	REPLACEMENT FUND**	7
155	27.3	CAPITAL FUND	
Total	100.0%		

Summary of Direct Cost Authorizations

Previously Approved EA Requests:	\$149,200
This Request:	\$2,000,300
Total EA Requests:	\$2,149,500
Previously Approved Budget:	\$1,057,500
Budget Adjustment Requested this EA:	\$1,512,000
Updated Budget:	\$2,569,500
Budget Remaining After This EA	\$420,000

Comments:

Phase	This EA Request	Previous EA Requests	EA Requests to Date	This Budget Request	Previous Budget	Updated Budget	Start I	Finis
ENGINEERING DESIGN - IRWD	0	30,000	30,000	0	30,000	30,000	10/13	4/14
ENGINEERING DESIGN - OUTSIDE	0	106,000	106,000	0	106,000	106,000	10/13	4/14
DESIGN STAFF FIELD SUPPORT	0	5,000	5,000	0	5,000	5,000	10/13	4/14
ENGINEERING - CA&I IRWD	30,000	0	30,000	0	30,000	30,000	5/14	10/14
ENGINEERING - CA&I OUTSIDE	70,000	0	70,000	40,000	30,000	70,000	6/14	1/15
CONSTRUCTION FIELD SUPPORT	5,000	0	5,000	0	5,000	5,000	6/14	1/15
CONSTRUCTION	1,800,000	0	1,800,000	1,400,000	800,000	2,200,000	6/14	1/15
LEGAL	0	1,000	1,000	0	1,000	1,000	10/13	1/15
Contingency - 5.00% Subtotal	\$95,300	\$7,200	\$102,500	\$72,000	\$50,500	\$122,500	Lanuari and	
Subtotal (Direct Costs)	\$2,000,300	\$149,200	\$2,149,500	\$1,512,000	\$1,057,500	\$2,569,500		
Estimated G/A - 185.00% of direct labor*	\$70,100	\$59,500	\$129,600	\$10,600	\$119,000	\$129,600		
Total	\$2,070,400	\$208.700	\$2.279.100	\$1.522.600	\$1,176,500	\$2,699,100		
Direct Labor	\$35,000	\$35,000	\$70,000	\$0	\$70,000	\$70,000]	

*EA includes estimated G&A. Actual G&A will be applied based on the current ratio of direct labor to general and administrative costs.

EA Originator:	Jeff And W	6/10/14
Department Director:	Jain 2 Butos	6/16/14
Finance:		

Board/General Manager:

** IRWD hereby declares that it reasonably expects those expenditures marked with two asterisks to be reimbursed with proceeds of future debt to be incurred by IRWD in a maximum principal amount of \$2,754,000. The above-captioned project is further described in the attached staff report and additional documents, if any, which are hereby incorporated by reference. This declaration of official intent to reimburse costs of the above-captioned project is made under Treasury Regulation Section 1.150-2.

June 23, 2014 Prepared by: T. Bonkowski/M. Cortez Submitted by: K. Burton

ACTION CALENDAR

PORTOLA SPRINGS 16-INCH RECYCLED WATER PIPELINE CONSTRUCTION AWARD

SUMMARY:

This project will construct a permanent 16-inch recycled water pipeline to replace an existing above-ground 16-inch temporary pipeline located on the University of California's Agriculture & Natural Resources' South Coast Field Station between Ridge Valley and Lambert Road. Staff recommends that the Board:

- Authorize a budget increase for Project 30433 in the amount of \$40,200 from \$284,500 to \$324,700;
- Approve an Expenditure Authorization in the amount of \$285,000 for Project 30433; and
- Authorize the General Manager to execute a construction contract with TE Roberts, Inc. in the amount of \$184,665.90 for the Portola Springs 16-inch Recycled Water Pipeline, Project 30433.

BACKGROUND:

The original "Lambert Reach" of the Irvine Lake Pipeline (ILP) was constructed in 1977 to supply ILP water to Lambert Reservoir and to provide irrigation of various agriculture properties in the vicinity. As part of the development of Portola Springs, the ILP was converted to Zone C recycled water and a temporary above-ground pipeline segment was constructed in 2006 to provide a loop connection between the ILP and the new Zone C system, becoming a secondary source to the Zone C reservoir in Tomato Springs.

This project will replace the existing above-ground temporary pipeline with a permanent pipeline located on the University of California's Agriculture & Natural Resources' South Coast Field Station land, between Ridge Valley and Lambert Road. A Location Map is attached as Exhibit "A". The proposed pipeline improvements include approximately 1,200 feet of 16-inch diameter recycled water pipeline and appurtenances, the removal of the existing above ground recycled water pipeline, and the reconstruction of the existing road over the pipe trench.

Construction Award:

The design was completed and the project was advertised for construction on May 5, 2014 to a select list of 12 contractors. Two contractors attended the pre-bid meeting on May 22, 2014. The bid opening was held June 5, 2014 with four bids received from GCI Construction, Inc., Kennedy Pipeline Company, L&S Construction, Inc. and TE Roberts, Inc. TE Roberts is the apparent low bidder with a bid amount of \$184,665.90.

Staff reviewed TE Roberts' bid and has determined that it is responsive. The engineer's estimate, prepared by MBF Consulting, was \$222,407. TE Roberts was recently added to the list of prequalified

contractors and this will be their first project with IRWD. The remaining three bids ranged from \$253,657.35 to \$286,158.80. Staff recommends awarding the construction contract to TE Roberts in the amount of \$184,665.90. The Bid Summary is attached as Exhibit "A".

FISCAL IMPACTS:

Project 30433 (4951) is included in the FY 2014-15 Capital Budget. Staff requests a budget increase and Expenditure Authorization to fund the construction as shown in the table below and in Exhibit "C".

Project	Current	Addition	Total	Existing	This EA	Total EA
<u> </u>	Budget	<reduction></reduction>	Budget	EA	Request	Request
30433 (4951)	\$284,500	\$40,200	\$324,700	\$39,700	\$285,000	\$324,700

ENVIRONMENTAL COMPLIANCE:

This project is exempt from the California Environmental Quality Act (CEQA) and in conformance with California Code of Regulation, Title 14, Chapter 3, Section 15282 in that the installation of the new pipeline and demolition of the existing pipeline as set forth in Section 21080.21 of the Public Resources Code, is less than one mile (or 5,280 ft) in length. A Notice of Exemption for the project was filed on December 13, 2013.

COMMITTEE STATUS:

Construction awards are not routinely taken to Committee prior to submittal for Board approval.

RECOMMENDATION:

THAT THE BOARD AUTHORIZE A BUDGET INCREASE FOR PROJECT 30433 (4951) IN THE AMOUNT OF \$40,200, FROM \$284,500 TO \$324,700; APPROVE AN EXPENDITURE AUTHORIZATION IN THE AMOUNT OF \$285,000; AND AUTHORIZE THE GENERAL MANAGER TO EXECUTE A CONSTRUCTION CONTRACT WITH TE ROBERTS, INC. IN THE AMOUNT OF \$184,665.90 FOR THE PORTOLA SPRINGS 16-INCH RECYCLED WATER PIPELINE, PROJECT 30433 (4951).

LIST OF EXHIBITS:

Exhibit "A" – Location Map Exhibit "B" – Bid Summary Exhibit "C" – Expenditure Authorization

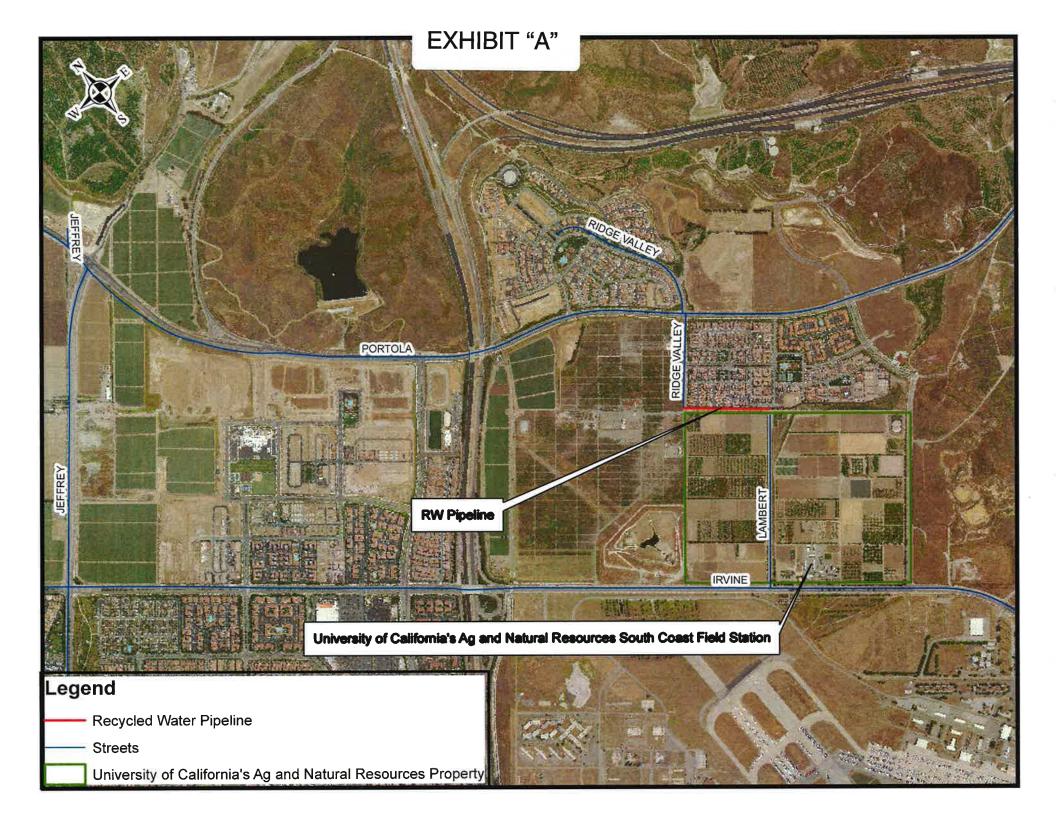


EXHIBIT "B"

Bid Opening:

Irvine Ranch Water District Bid Summary For Portola Springs 16-inch RW Pipline

Entered By: N. Castaneda

PR 30433

						I	l	1	2	1	3	4	
				Engineer's	Estimate	TE Rob	erts, Inc.	L & S Const	-		line Company	GCI Construe	tion Inc.
							IL CA		re. CA		iejo, CA	San Cleme	
Item				Unit	Total	Unit	Total	Unit	Total	Unit	Total	Unit	Total
No.	Description	Qty	Unit	Price	Amount	Price	Amount	Price	Amount	Price	Amount	Price	Amount
1	Mobilization, and demobilization, temporary water, bonding, potholing; document preparation, coordination, incidental work and site clean-up.	l	LS	\$0.00	\$10,000.00	\$0.00		\$0,00		\$0.00	\$4,825.00	\$0.00	\$24,000.00
2	Construct 16-inch C-905 DR 18 Purple PVC Pipe, and all appurtenances and connections as shown and specified on plans from Sta. 10+00 to Sta. 22+01	1,201	LF	\$120,00	\$144,120.00	\$71.00	\$85,271,00	\$89.75	\$107.789.75				
3	Furnish and Install connection at Sta. 10+00 per	1	LS					\$89.73	5107,789.75	\$94.00	\$112,894.00	\$128.00	\$153,728.00
	Connection Detail B.	-		\$0.00	\$9,000.00	\$0.00	\$8,500.00	\$0.00	\$11,250.00	\$0.00	\$13,020.00	\$0.00	\$18,000.00
4	Furnish and Install connection at Sta. 22+01 per Connection Detail B.	1	LS	\$0.00	\$7,000.00	\$0.00	\$15,000.00	\$0.00	\$31,215.00	\$0.00	\$17,155.00	\$0.00	\$30,000.00
5	Furnish and Install 2-inch Air & Vacuum Release valve assembly per IRWD Std. DWG. W-11.	ı	EA	\$3,000.00	\$3,000.00	\$5,000.00	\$5,000.00	\$4,650.00	\$4,650.00	\$13,100.00	\$13,100.00	\$7,000.00	\$7,000.00
6	Remove and re-install existing improvements e.g. chain link fencing, concrete V-ditch, landscaping, or install link fencing, concrete V- ditch, landscaping, or install new improvements, to match existing, as necessary to complete construction.	1	LS	\$0.00	\$6,000.00	\$0.00	\$9,500.00	\$0.00	\$6,000.00	\$0.00	\$19,555.00	50.00	\$11,000.00
7	Remove existing HDPE, portions of the existing CML&C Steel Pipe, existing valves and flow meter per plans and as necessary for construction. Deliver valves and flow meter to the IR WD warehouse and dispose remaining.	1	LS	\$0.00	\$3,000.00	\$0.00	\$5,500.00	\$0.00	\$9,500.00	\$0.00	\$18,925.00	\$0.00	\$11,000.00
8	Place minimum 6" thick AC Type III-C2-PG 64- 16 over compacted native to repair pipe trench as shown on plans.	1	LS	\$200.00	\$25,000.00	\$0.00	\$15,000.00	\$0.00	\$55,250.00	\$0.00	\$38,505.00	\$0.00	\$12,000.00
9	Patch existing pavement as necessary to apply scaler, apply hot rubberized crack scalarit to all cracks 3/8" or larger, machine apply one heavy coat of top grade pavement scaler.	20,718	S.F.	\$0.40	\$8,287.20	\$0.55	\$11,394.90	\$0.70	\$14,502.60	\$1.35	\$27,969,30	\$0.60	\$12,430.80
10	Trench Safety Measures.	I	LS	\$0.00	\$5,000.00	\$0.00	\$2,500.00	\$0.00	\$5,000.00	\$0.00			
11	Record Drawings.	1	LS	\$2,000.00	\$2,000.00	\$2,000.00					\$4,290.00	\$0.00	\$3,000.00
	Subtotal		+	32,000.00	\$2,000.00	\$2,000.00	\$2,000.00 \$184,665.90	\$2,000.00	\$2,000.00	\$2,000.00	\$2,000.00	\$2,000.00	\$2,000.00
·····	Adjustment (+ or -)				\$222,407.20 \$0.00		\$184,665.90		\$253,657,35		\$272,238.30		\$286,158.80
	TOTAL AMOUNT OF BID				\$222,407,20		\$184,665.90		\$0.00 \$253,657.35	·	\$0.00 \$272,238,30		\$0.00
A-1	Alternative Item: Builder's "All-Risk"				\$0.00		\$0.00		\$233,637.33		\$272,238.30		\$286,158.80
	Sub-Total, Bid Items 1 thru 19 + A1				\$222,407.20		\$184,665.90		\$253,657.35		\$0.00		\$0.00 \$286,158,80
	Adjustment (+ or -)				\$0.00		\$0.00		\$233,037.35		\$272,238.30 \$0.00		
	Total Amount of Bid				\$222,407.20		\$184,665,90		\$253,657,35		\$272,238.30		\$0.00
	1			j		Item Deliv		Item Deliv		Item Deliv		Item Deliver	\$286,158.80
						16 in. C-905 DR 18 Pu		16 in. C-905 DR 18 Pt		16 in. C-905 DR 18 Pury			
			1			13 at C-303 Dit 18 FU	post ve paper 5 days	13 m. C-703 DA 18 PT	apier ve pipe; 5 days	10 III. C-903 DK 18 PUR	HE F VC PUPE: 2-4 WEEKS	16 in. C-905 DR 18 Purple	r v c pipe: 10-15 days

Bid Opening:

Irvine Ranch Water District Bid Summary For Portola Springs 16-inch RW Pipline

Entered By: N. Castaneda

PR 30433

							1		2		3		4
				Engineer's	Estimate	TE Rob	erts, Inc.	L & S Const	ruction, Inc.	Kennedy Pip	eline Company	GCI Constr	uction, Inc.
						Tusti	n, CA	Orang	je, CA	Aliso V	iejo, CA	San Clemente, CA	
Item	Description			Unit	Total	Unit	Total	Unit	Total	Unit	Total	Unit	Total
No.		Qty	Unit	Price	Amount	Price	Amount	Price	Amount	Price	Amount	Price	Amount
						Butterfly Val	ives: 1-2 days	Butterfly Va	ilves: 2 days	Butterfly Valves: 6-8 weeks		Butterfly Valves: 15-20 days	
						Fittings/Bends/Flanges: 1-2 days		Fittings/Bends/	Fittings/Bends/Flanges: 2 days Fittings/Bends/Flanges: 2-4 weeks Fit		Fittings/Bends/Flanges: 2-4 weeks		anges: 15-20 days
						Manufacturers:		Manufa	Manufacturers: Manufacturers:		Manufacturers:		cturers:
						Vinyl Tech: 16 in. C-905	n. C-905 DR 18 Purple PVC pipe Vinyl Tech: 16 in		DR 18 Purple PVC pipe	Vinyl Tech: 16 in. C-90	5 DR 18 Purple PVC pipe	Vinyl Tech: 16 in. C-905	DR 18 Purple PVC pipe
						Mueller: Butterfly Valves		Mueller: But	terfly Valves	Mueller: Bu	tterfly Valves	Mueller: But	
						Tyler Union: Fitti	ngs/Bends/Flanges	Tyler Union: Fittings/Bends/Flanges		Star, Sigma, Southland Pip	e: Fittings/Bends/Flanges	Sigma: Fittings	/Flanges/Bends
	· · · · · · · · · · · · · · · · · · ·					Subcont	ractors:	Subcont	ractors:	Subcon	itractors:	Sabcont	ractors:
						American A	sphalt South	All Americ	an Asphalt	Hardy & Harper		Hardy 8	Harper
						14436 Santa Ana Ave	e., Fontana CA 92337	400 E. 6th Street,	Corona CA 92879	1312 E. Warner Ave.	, Santa Ana CA 92705	1312 E. Warner Ave.,	Santa Ana CA 92705
										Mikes Preci	sous Welding		
					1					43214 Black Deer Loop	#102, Temecula CA 92590		

IRVINE RANCH WATER DISTRICT EXHIBIT "C"

Expenditure Authorization

PORTOLA SPRINGS RECYCLED WATER PIPELINE **Project Name:** EPMS Project No: 30433 EA No: 2 **Oracle Project No:** 4951 **Project Manager:** CORTEZ, MALCOLM BONKOWSKI, THOMAS **Project Engineer: Request Date:** June 11, 2014

Summary of Direct Cost Authorizations

Previously Approved EA Requests:	\$39,700
This Request:	\$285,000
Total EA Requests:	\$324,700
Previously Approved Budget:	\$284,500
Budget Adjustment Requested this EA:	\$40,200
Updated Budget:	\$324,700
Budget Remaining After This EA	\$0

Comments:

				This				
Phase	This EA Request	Previous EA Requests	EA Requests to Date	Budget Request	Previous Budget	Updated Budget	Start	Finish
ENGINEERING - PLANNING OUTSIDE	0	0	0	0	0	0	11/13	6/14
ENGINEERING DESIGN - IRWD	1,500	5,000	6,500	1,500	5,000	6,500	11/13	7/14
ENGINEERING DESIGN - OUTSIDE	0	28,000	28,000	0	28,000	28,000	11/13	7/14
DESIGN STAFF FIELD SUPPORT	0	2,500	2,500	0	2,500	2,500	11/13	7/14
ENGINEERING - CA&I IRWD	25,000	0	25,000	15,000	10,000	25,000	3/14	7/14
ENGINEERING - CA&I OUTSIDE	30,000	0	30,000	20,000	10,000	30,000	4/14	7/14
CONSTRUCTION FIELD SUPPORT	2,500	0	2,500	0	2,500	2,500	4/14	7/14
CONSTRUCTION	200,000	0	200,000	0	200,000	200,000	4/14	7/14
LEGAL	0	500	500	0	500	500	11/13	7/14
Contingency - 10.00% Subtotal	\$26,000	\$3,700	\$29,700	\$3,700	\$26,000	\$29,700		
Subtotal (Direct Costs)	\$285,000	\$39,700	\$324,700	\$40,200	\$284,500	\$324,700		
Estimated G/A - 185.00% of direct labor*	\$54,700	\$12,800	\$67,500	\$30,500	\$37,000	\$67,500		
Total	\$339,700	\$52,500	\$392,200	\$70,700	\$321,500	\$392,200		
Direct Labor	\$29,000	\$7,500	\$36,500	\$16,500	\$20,000	\$36,500]	

Actual G&A will be applied based on the current ratio of direct labor to general and administrative costs. *EA includes_estimated G&A

6/11/14 **Department Director:**

Finance:

EA Originator:

Board/General Manager:

** IRWD hereby declares that it reasonably expects those expenditures marked with two asterisks to be reimbursed with proceeds of future debt to be incurred by IRWD in a maximum principal amount of \$401,000. The above-captioned project is further described in the attached staff report and additional documents, if any, which are hereby incorporated by reference. This declaration of official intent to reimburse costs of the above-captioned project is made under Treasury Regulation Section 1.150-2.

ID Split: Miscellaneous **Improvement District (ID) Allocations** ID No. Allocation % Source of Funds BONDS YET TO BE SOLD** 50.5 212 BONDS YET TO BE SOLD** 250 49.5 100.0% Total

June 23, 2014 Prepared by: R. Bennett/K. Welch Submitted by: F. Sanchez/P. Weghorst film Approved by: Paul Cook / Cor L.

ACTION CALENDAR

STRAND RANCH WELL OPTIMIZATION AND MONITORING PROJECT BUDGET INCREASE, EXPENDITURE AUTHORIZATION, <u>CHANGE ORDERS AND VARIANCES</u>

SUMMARY:

On March 10, 2014, the Board approved the Strand Ranch Well Optimization and Monitoring Project (Project) to lower the pumps and install wellhead monitoring and remote telemetry equipment at six Strand Ranch extraction wells. The Project is currently under construction. In March 2014, the Compromise and Release Agreement between IRWD and Bakersfield Well & Pump (BWP) for the replacement of SREX-4 was executed and BWP is preparing to drill and construct a new SREX-4 well (SREX-4R). Additional budget and Expenditure Authorization are required for change order work and to fund the cost of design, construction and construction management for the reconnection and start up of SREX-4R, as well as to perform work related to lowering of the pump and installation of the wellhead telemetry equipment for the new SREX-4R. Staff recommends the Board:

- Authorize a net increase to the FY 2014-15 Capital Budget in the amount of \$153,100 which includes an increase to Project 11794 in the amount of \$211,500, from \$501,600 to \$713,100, and a decrease for Project 11289 in the amount of \$58,400 from \$17,739,700 to \$17,681,300;
- Approve an Expenditure Authorization for Project 11794 for \$211,500;
- Authorize the General Manager to execute Change Order Nos. 2 and 3 with Bakersfield Well & Pump in the amount of \$106,731 for additional cost of stainless steel couplings, work to lower the pump and install wellhead monitoring equipment on SREX-4R and to start up SREX-4R;
- Authorize the General Manager to execute Variance No. 2 with Kennedy/Jenks Consultants in the amount of \$14,536 to provide additional design services to add SREX-4R replacement well to the Strand Ranch Well Optimization and Monitoring Project and to prepare record drawings; and
- Approve Variance No 1 with Dee Jaspar & Associates in the amount of \$28,630 to provide construction oversight services for the replacement of SREX-4R and for the pump lowering and instrumentation installation work for SREX-4R.

BACKGROUND:

On September 30, 2011, IRWD completed construction of the Strand Ranch Recovery Facilities Project including the construction of six new wells and the rehabilitation of one existing well. The seven wells were designed and constructed to provide a total extraction capacity of 36 cfs with the expectation that up to 40 cfs could be recovered on a short-term basis. The well pumps were installed at an elevations based on consideration of the historical range of groundwater levels. The location of the wells is shown in Exhibit "A".

rb Strand Well Optimization_Change Order and Budet Request_2014.docx

Action Calendar: Strand Ranch Well Optimization and Monitoring Project Budget Increase, Expenditure Authorization, Change Orders and Variances June 23, 2014 Page 2

In April and May 2013, six Strand Ranch wells began pumping groundwater and the seventh well, SREX-4, was not in operation yet due to a construction defect that was being resolved. As a result of the ongoing drought conditions and increased regional pumping, static water levels in the Kern Fan area have significantly declined and have fallen below historic record lows. In March 2014, the Board approved the Project to lower the pumps and install wellhead monitoring and remote telemetry equipment at six of the Strand Ranch wells. The Board authorized a sole source contract with BWP for the construction services for the Project up to \$425,000, contingent upon the execution of the Compromise and Release Agreement (Agreement) for the replacement of SREX-4. The Board also authorized a Professional Services Agreement with DJA for construction management services for the Project. The Agreement was executed on March 13, 2014, and a construction contract for the Project was executed with BWP in the amount of \$425,000.

The Agreement included requirements for BWP to abandon the existing SREX-4, drilling and construction of a replacement well and relocating and constructing pipelines and appurtenances consistent with the original design. It did not include reinstalling the pump, motor and well enclosure or making any electrical connections or wellhead equipment testing. In addition, the agreement did not include a requirement for water quality testing that will be required to discharge water from SREX-4R to the Cross Valley Canal.

Contract Change Order No. 1:

Contract Change Order (CCO) No. 1 in the amount of \$12,349.95 includes the cost of adding enclosures with panel louvers and relays for the telemetry units on the six Strand wells. It also includes additional cost to transport the bowl assemblies for SREX-1, 2 & 6 to BWP's shop to dissemble, inspect and reassemble the equipment. This change order was executed under executive director authority within the existing budget and Expenditure Authorization. However, additional budget for CCO No. 1 is requested in the amount of \$12,349.95 to complete the project.

Contract Change Order No. 2:

CCO No. 2, in the amount of \$6,400, includes the additional cost to provide and install 316 stainless steel couplings on the line shafts of the six wells. CCO No. 2 is attached in Exhibit "B".

Contract Change Order No. 3:

CCO No. 3 includes the work associated with repairing and reinstalling the pump, motor and well enclosure for the new SREX-4R, establishing electrical connections, as well as testing the wellhead equipment and discharge piping. This work was excluded in the Agreement. CCO No. 3 also includes the work to lower the pump, install the instrumentation for SREX-4R, and shop inspection of the SREX-6 motor. BWP's cost for this work is \$100,331. CCO No. 3 is attached in Exhibit "B".

Action Calendar: Strand Ranch Well Optimization and Monitoring Project Budget Increase, Expenditure Authorization, Change Orders and Variances June 23, 2014 Page 3

Kennedy/Jenks Consultants Variance:

Kennedy/Jenks Consultants (KJC) completed the design of the facility modifications for the replacement of SREX-4 well. A variance to KJC's professional services agreement is needed to provide additional design services for SREX-4R to lower the pumps and install telemetry equipment, as well as to provide record drawings. KJC's variance request in the amount of \$14,536 is provided as Exhibit "C".

Dee Jaspar & Associates Variance:

Dee Jaspar & Associates (DJA) is providing construction management services for the Project. Staff recommends DJA also perform daily site inspections, safety monitoring, processing requests for information and submittals, preparing field inspection reports and reviewing record drawings for the drilling and replacement of well SREX-4. DJA has submitted a scope of work and budget for this work in the amount of \$21,000. In addition, DJA has submitted a scope of work and budget for the site inspection and construction management services for the lowering of the pump and installation of wellhead monitoring equipment for the new SREX-4R well in the amount of \$7,630. DJA's variance in the amount of \$28,630 is provided as Exhibit "D".

FISCAL IMPACTS:

Projects 11794 (Strand Ranch Facilities) and 11289 (Strand Well Optimization and Monitoring) are included in the Fiscal Year 2014-15 Capital Budget. Staff budgeted \$58,400 for IRWD's share of the SREX-4 replacement work under Project 11289 and requests a budget decrease of \$58,400 for Project 11289 and to reallocate these funds to Project 11794 for this work. Staff requests a budget increase and Expenditure Authorization for Project 11794 in the amount of \$153,100, This amount funds the previous Change Order No. 1 work for \$12,349.95, Change Order No. 2 for \$6,400, Change Order No. 3 for \$100,331, a KJC variance for \$14,536, a DJA variance for \$28,630, and additional staff time, water quality testing and contingency. The budget requests and Expenditure Authorization are shown in the table below and in Exhibit "E".

Project	Current	Addition	Total	Existing	This EA	Total EA
No.	Budget	<reduction></reduction>	Budget	EA	Request	Request
11289	\$17,739,700	<58,400>	\$17,681,300	\$15,357,100	\$0	\$15,357,100
11794	\$501,600	\$211,500	\$713,100	\$501,600	\$211,500	\$713,100

ENVIRONMENTAL COMPLIANCE:

This project is exempt from the California Environmental Quality Act (CEQA) as authorized under the California Code of Regulations Title 14, Chapter 3, Article 19, Section 15302 which provides exemption for replacement or reconstruction of existing structures and facilities where the new structure will be located on the same site as the structure replaced and will have substantially the same purpose and capacity. A Notice of Exemption for the project was prepared and filed with the County of Orange and the County of Kern.

Action Calendar: Strand Ranch Well Optimization and Monitoring Project Budget Increase, Expenditure Authorization, Change Orders and Variances June 23, 2014 Page 4

COMMITTEE STATUS:

This item was reviewed by the Engineering and Operations Committee on June 17, 2014.

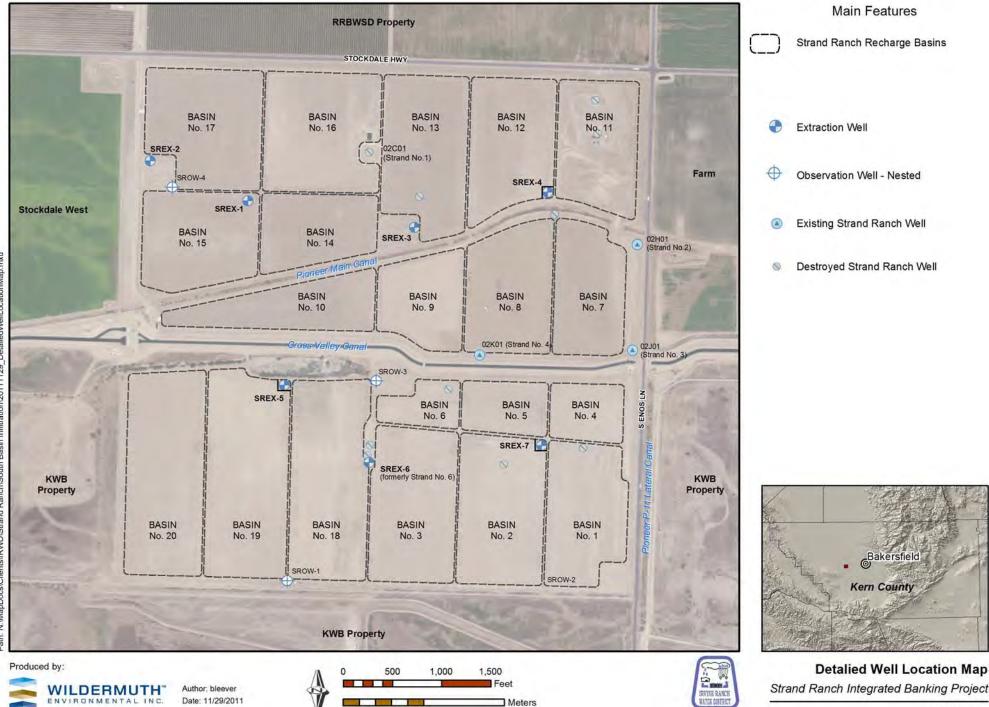
RECOMMENDATION:

THAT THE BOARD AUTHORIZE A NET INCREASE TO THE FY 2014-15 CAPITAL BUDGET IN THE AMOUNT OF \$153,100 WHICH INCLUDES AN INCREASE TO PROJECT 11794 IN THE AMOUNT OF \$211,500, FROM \$501,600 TO \$713,100, AND A DECREASE TO PROJECT 11289 IN THE AMOUNT OF \$58,400, FROM \$17,739,700 TO \$17,681,300; APPROVE AN EXPENDITURE AUTHORIZATION FOR PROJECT 11794 FOR \$211,500; AUTHORIZE THE GENERAL MANAGER TO EXECUTE CHANGE ORDER NOS. 2 AND 3 WITH BAKERSFIELD WELL & PUMP IN THE AMOUNT OF \$106.731 FOR ADDITIONAL COST OF STAINLESS STEEL COUPLINGS, WORK AND TO LOWER THE PUMP AND INSTALL WELLHEAD MONITORING EQUIPMENT ON SREX-4R, AND TO START UP SREX-4R: AUTHORIZE THE GENERAL MANAGER TO EXECUTE VARIANCE NO. 2 WITH KENNEDY/JENKS CONSULTANTS IN THE AMOUNT OF \$14,536 FOR ADDITIONAL DESIGN SERVICES TO ADD SREX-4R TO THE STRAND RANCH WELL OPTIMIZATION AND MONITORING PROJECT AND PREPARE RECORD DRAWINGS; AND APPROVE VARIANCE NO 1 WITH DEE JASPAR & ASSOCIATES IN THE AMOUNT OF \$28,630 FOR CONSTRUCTION OVERSIGHT SERVICES FOR THE **REPLACEMENT OF SREX-4R AND FOR THE PUMP LOWERING AND INSTRUMENTATION INSTALLATION FOR SREX-4R.**

LIST OF EXHIBITS:

- Exhibit "A" Strand Ranch Well Location Map
- Exhibit "B" Bakersfield Well & Pump Contract Change Order Nos. 2 and 3
- Exhibit "C" Kennedy/Jenks Consultants Scope of Work
- Exhibit "D" Dee Jaspar & Associates Scope of Work
- Exhibit "E" Expenditure Authorization

Exhibit "A"



0

250

500

067-001

004

www.wildermuthenvironmental.com

Figure 1

CONTRACT CHANGE ORDER

Exhibit "B"

IRVINE RANCH WATER DISTRICT 15600 Sand Canyon Avenue P. O. Box 57000 Irvine, California 92619-7000 (949) 453-5300

. .

с **н**



C.O.	No.	2
	Final	

Project No. 11794 (5272)

Strand Ranch Well Optimization and Monitori	ng Project		Date: May 27.	2014	
Project Title			Dale:		
THE FOLLOWING CHANGE TO CONTRACT, SPECIFICATIONS IS PROPOSED.	DRAWINGS AND	\$ ADDITIONS	\$ DELETIONS	DAYS±	
1. Additional cost to provide & install 316 on the lineshafts for well pumps SREX-1 SREX-5, SREX-6, and SREX-7.	stainless steel couplings 1, SREX-2, SREX-3,	\$6,400.00	\$0.00	+0	
	TOTAL	\$6,400.00	\$0.00	+00	
		·	ĩ	DAYS <u>+</u>	
1. NET AMOUNT THIS CHANGE ORDER	25	· ·	\$6,400.00	+0	
2. ORIGINAL CONTRACT AMOUNT	22		\$425,000.00	140	
3. TOTAL PREVIOUS CHANGE ORDER(S)	, 12		\$12,349.95	+0	
4. TOTAL BEFORE THIS CHANGE ORDER (2+3} =	\$437,349.95 \$443,749.95			
5. PROPOSED REVISED CONTRACT AMOUNT	NT TO DATE $(1+4) =$		140		
We hereby agree to make the above change subje	ct to the terms of this char	nge order for the	htract increase of		
	·····		. / 9	Dollars	
Six Thousand Four Hundred and 00/100's The Project Completion Date remains August 27 L - 13 - 14 BW	2014.	9	nd fro	m	
Date Contractor			By:	1	
SIGNATURE	DATE	APPROV	AL LEVEL REQUI	RED	
lit with	6-13-14	Department Dire	stor Approval Requi	ired	
IRWD Engineer or Consulting Engineer	Date	General Manager Committee Appr	Approval Required		
Principal Engineer	Date	Board Approval	Required	L	
Executive Director of Engineering & Water Quality	Date	By	÷	Date	
General Manzaer	Date		Purchase Order No.	•	

NOTE: The documents supporting this Change Order, including any drawings and estimates of cost, if required are attached hereto and made a part hereof. This Change Order shall not be considered as such until it has been signed by the Owner and the Contractor. Upon final approval, distribution of copies will be made as required. The parties including agree the pricing set forth in this Change Order are complete and fair compensation for the entirety of the work authorized under this Change Order and that no additional compensation is warranted nor shall it be allowed.

CHANGES: All workmanship and materials called for by this Order shall be fully in accord with the original Contract Documents insofar as the same may be applied without conflict to the conditions set forth by this Order. The time for completing the contract will not be extended unless expressly provided for in this Change Order.

Appendix

Revised 8/10

S.Mrvine Ranch Water District\Recovery Facilities Project - CM\Strand Well Optimization (Fump Lowering) \Change Order No. 2.docx

ې مەسىسىيەرمەررىزى بىر بېر يۇ قار -.

.

1000

IRVINE RANCH WATER DISTRICT WELL OPTIMIZATION AND MONITORING PROJECT CHANGE ORDER NO. 2

- 1 -

316 LINESHAFT COUPLINGS

.

MAY 2014

В-2

BAKERSFIELD WELL & PUMP CO.

7212 Fundam (va. « Binaminala, CA93308 • (661) 303-3661 FAX (861) 393-584

May 27, 2014

hvine Ranch Water District 15600 Sand Canyon Avenue Irvine, Ca. 92618

Attn: Ray Bennett Re: Strand Ranch Optimization & Monitoring Project Change Order Request

Per our telephone conference of this morning and as requested by Irvine Ranch Water District, please find listed below the additional cost for us to provide and install the 316 stainless steel grade line shaft couplings in each of Wells SREX-1, SREX-2, SREX-3, SREX-5, SREX-6 & SREX-7.

50 total 1-15/16" - 316ss threaded line shaft couplings \$128.00 ca \$6,400.00

Feel free to call me if you have any questions regarding this request.

Sincerely,

Oscar Macias Sales Mgr.

M: Vois/2014/14666 IRWD - Turbine Ext & Rehab (Strand Ranch Weil Optimization) @ SREX-3,5,7 & SREX-1,2,6/BID FILE - IRWD - Well Optimization & Monitoring Project/Change order #2 reguest letter 5-27-14.doc

Exhibit "B"

CONTRACT CHANGE ORDER

IRVINE RANCH WATER DISTRICT 15600 Sand Canyon Avenue P. O. Box 57000 Irvine, California 92619-7000

(949) 453-5300



C.O. No. 3 Final

Project No. 11794 (5272)

Strand Ranch Well Optimization and Monitoring Project

THE FOLLOWING CH				
SPECIFICATIONS IS P	ANGE TO CONTRACT, DRAWINGS AND ROPOSED.	\$ ADDITIONS	\$ DELETIONS	DAYS±
and perform pu	2 motor, column, tube, and shaft from SA Camp mp inspection. Furnish and install new 416 rings and provide written report of pump	\$11,788.00	\$0.00	+0
2. Install pump & SREX-4R well	motor, suction pipe, column, tube, & shaft in the and install well enclosure hut.	\$6,000.0 0	\$0.00	+0
existing pump, terminations an	remove all existing wire between MCC and motor, and instrumentation. Perform all d install necessary fittings and lugs for electrical C-4R motor, RTD's, heater, and instrumentation.	\$8,100.00	\$0.00	+0
4. Perform cleani head, motor, ar	ng and touch-up painting on pump discharge ad well enclosure after complete installation.	\$3,566.00	\$0.00	+0
the SREX-4 pi completion of	nstall valve, tee, and piping as necessary to flush ping and perform required testing. Upon work, remove piping, valve, and tee and m wrap, backfill, compact, and fine grade the	\$5,408.00	\$0.00	+0
 Perform 8-hou operational tes 	r pump test for SREX-4R and a 72-hour t for SREX-3 and 4R.	\$1,800.00	\$0.00	+0
lowering the 5 limited to add bearings, 316 as required to pump impelle	stall all equipment and accessories required for REX-4R pump setting 175-ft, including but not itional column pipe, line shaft assemblies, S.S. couplings, and stabilizers. Make adjustments maintain vertical alignment of assembly. Adjust rs in existing bowls as required to maintain recommended clearance.	\$31,419.00	\$0.00	+0
Improvement	nstall Remote Monitoring and Instrumentation a for SREX-4R with NEMA 1 enclosure, panel Interposing relays.	\$31,500.00	\$0.0 0	·+0
9. Additional co	st for the shop inspection of the SREX-6 motor.	\$750.00	\$0.00	+0
	TOTAI	\$100,331.00	\$0.00	+00 DAYS <u>+</u>
			\$100,331.00	+0
1. NET AMOUNT TH 2. ORIGINAL CONT	IIS CHANGE ORDER		\$425,000.00	

2. ORIGINAL CONTRACT AMOUNT

Appendix

Revised 8/10 S:\Irvine Ranch Water District\Recovery Facilities Project - CM\Strand Well Optimization (Pump Lowering)\Change Orders\Change Order No. 3 (Rev).docx

Exhibit "B"

		\$18,749.95	+0]
3. TOTAL PREVIOUS CHANGE ORDER(S)	22 	\$443,749.95	140
4. TOTAL BEFORE THIS CHANGE ORDER (2	(+ 3) =		140
5. PROPOSED REVISED CONTRACT AMOUNT	NT TO DATE $(1+4) =$	\$544,080.95	140
We hereby agree to make the above change subje-	ct to the terms of this cha	ange order for the contract increase of	
One Hundred Thousand Three Hundred and Third The Project Completion Date remains August 27	ty-One and 00/100's		ollars
SIGNATURE	DATE	APPROVAL LEVEL REQUIRED	
RWD Engineer or Consulting Engineer	<u>6-13-14</u> Date	Department Director Approval Required General Manager Approval Required	日
Principal Engineer	Date	Committee Approval Required Board Approval Required	Н
Executive Director of Engineering & Water Quality	Date	By Da	te
General Manager	Date	Purchase Order No.	

NOTE: The documents supporting this Change Order, including any drawings and estimates of cost, if required are attached hereto and made a part hereof. This Change Order shall not be considered as such until it has been signed by the Owner and the Contractor. Upon final approval, distribution of copies will be made as required. The parties mutually agree the pricing set forth in this Change Order are complete and fair compensation for the entirety of the work authorized under this Change Order and that no additional compensation is warranted nor shall it be allowed.

CHANGES: All workmanship and materials called for by this Order shall be fully in accord with the original Contract Documents insofar as the same may be applied without conflict to the conditions set forth by this Order. The time for completing the contract will not be extended unless expressly provided for in this Change Order.

.

•

;

SCHEDULE OF WORK ITEMS

Strand Banch Well Optimization and Monitoring Project Project Ro. 11794 (5272)

	1.000	T NO. 11794 (5272)	
TTEM NO.	DESCRIPTION	UNIT PRICE	TOTALAMOUNT
1	Retriste pump & motor, column, tube, endstaft from SA Camp and perform pump inspection. Furnish and install new 416 Flowserve wear flogs and provide witten report of pump inspection.	# 11,7 8 8	\$ 11,788
2	Install pump & motor, suction pipe, column, tupe, & shaft in the SREX-48 well and install wall enclosure but,	\$ 6,000	\$6,000
3	Disconnect and remove all existing wire between MCC and existing pump, motor, and instrumentation. Perform all terminations and install necessary fillings and lugs for electrical wiring to SREK-IR motor, RTD's, heater, and instrumentation.	\$8,100	\$8,100
	Perform cleaning, and bouch-up pointing on pump discharge head,	# 2 6/1	\$3,566
4	motor, and well exclosure after	HP J JUY	800104
	complete Installation.		
5	Excernite and Install value, tae, and ploting as necessary to flush the SRB o ploting and perform required tasting. Upon completion of work, remove piping, valve, and can and billedfisings, flin wrap, backfill, compact, and fina grade the area.	\$5408	\$5,408
6	Perform 8-hour pump test for SREX 4R and tr 22-hour operational test for SREX-3 and 4R.	\$ 1,500	\$ 1 800
7	Fornish and install eli equipment and socassories required for lowering the SREK-4R pump satisfies 175-fc including but not limited to additional column pipe, fine shaft asserbilites, bearings, 315.5.5. couplings, and stabilizers. Make adjustmasks as required to maintain vertical argament of assembly. Adjust pump impelies in axisting bowds as required to maintain manufactures recommonded classrance.	e	\$31,419
	Furnish and Install Remote		
8. -	Monitoring and Instan nemous Monitoring and Instrumentation Improvements for SREX-4R with NEMA 1 ancioaure, panel louvers, and Interposing telays.	\$31,500	\$ 31,500
	Total SREE-4R Improvements	****	
\mathbf{A}	A man-	12-14	\$99,580

-----·

Kennedy/Jenks Consultants

Engineers & Scientists

200 New Stine Road, Suite 205 Bakersfield, California 93309-2663 661-835-9785 FAX: 661-831-5196

11 June 2014

Mr. Ray Bennett Project Manager Irvine Ranch Water District 15600 Sand Canyon Avenue Irvine, CA 92619

Subject: Variance 2 - Add SREX-4R Replacement Wellhead Facility to the Strand Ranch Well Optimization and Monitoring Project and Prepare Record Drawings

Dear Mr. Bennett:

We are pleased to submit our proposal to design modifications to the SREX-4R wellhead facilities to include this well into the Strand Ranch Well Pump Setting Optimization and Monitoring Project, as requested by IRWD. This proposal includes scope, schedule and fee.

Project Background

It is our understanding that Bakersfield Well and Pump (BWP) are constructing SREX-4R as a replacement well for SREX-4, but their scope does not include lowering the pump below the original pump setting or installing remote monitoring improvements. Based on discussions with IRWD, design documents are needed for BWP to lower the pump setting in SREX-4R to accommodate the lowest potential water levels and to provide remote monitoring improvements, consistent with modifications being made at the other six Strand Ranch Recovery Wells. Design documents will include modifications to the design plans and an addendum to the Project Manual. An estimate of probable construction cost will not be required.

Since the final design will be based on the results of drilling, coordination with the Project Hydrogeologists will be required, along with updates to supporting hydraulic analysis to verify the pump setting recommendation for SREX-4R (as provided in the 3 March 2014 Technical Memorandum prepared by Kennedy/Jenks for the Strand Ranch Well Pump Setting Optimization and Monitoring Project). Since this is a replacement well, we assume that well construction for SREX-4R will be the same as the original well SREX-4, including the screened interval, blank casing section (for lower pump setting), and camera tube (for level transducer).

IRWD has requested that Record Drawings for the construction of SREX-4R be included in this scope of work and incorporated into the Record Drawings for the Well Optimization and Monitoring Project.

p:\irv\2013\1344402.00 irwd\01-proposal\srex-4d\proposal_140611\strand ranch well optimization_var2_srex4r_140611.doc

Mr. Ray Bennett Project Manager Irvine Ranch Water District 11 June 2014 Page 2

Scope of Work

The scope of work will be included as Task 6 under the Strand Ranch Well Pump Setting Optimization and Wellhead Telemetry project with the following three subtasks:

Subtask 1 – Coordination with Project Hydrogeologists' and Update of Hydraulic Analysis for SREX-4R

This task includes the following activities:

- Coordination with the Project Hydrogeologist during drilling, including review of well construction specifications, results of pump tests, and updates to lowest pumping level for SREX-4R. We assume the Project Hydrogeologist will develop the well construction specifications and verify the lowest pumping level for SREX-4R. We assume one conference call with IRWD and the Project Hydrogeologist will be sufficient to coordinate this effort.
- Hydraulic analysis to confirm the estimated flows using the existing pump in SREX-4R at the lower pump setting, at two operating levels (i.e., at the top of screen and at the lowest potential pumping level). We assume that the well/aquifer yield for SREX-4R will be confirmed by the Project Hydrogeologist. We assume one conference call with IRWD will be sufficient to review the hydraulic analysis.

Deliverables:

 Supplement to 3 March 2014 Technical Memorandum with Updated Hydraulic Calculations for SREX-4R.

Subtask 2 – Modify Design Plans and Prepare Change Order to Project Manual to Incorporate SREX-4R into the Strand Ranch Well Optimization and Monitoring Project Design Documents

We will modify the March 2014 Final Design Plans for the Strand Ranch Well Optimization and Monitoring Project, as follows:

- G-1 Title Sheet Revise Sheet Index to include new Electrical Site Plan for SREX-4R (E-4A).
- G-3 Well Location Map, Contractor Work Limits, and General Notes Revise sheet to include new Work Limits for SREX-4R, location of SREX-4R, and add a general note stating that the Drawings are based on final design and do not reflect changes made during construction (e.g., delete panel intrusion switches).
- M-1 Well Discharge Plan/Section Modify pump setting table with SREX-4R well construction data, lower pump setting, and associated pump data for SREX-4; modify Construction Note 1 to include SREX-4R.
- M-3 Details Add water level transducer setting for Well SREX-4R.
- E-2 MCC/Switchboard Elevation Modify Construction Note 1 to reference SREX-4R.

Kennedy/Jenks Consultants

Mr. Ray Bennett Project Manager Irvine Ranch Water District 11 June 2014 Page 3

- E-4A Electric Site Plans Add new sheet for the SREX-4R electrical site plan to show remote monitoring improvements, layout of conduit and wiring to tie-in instruments, and associated construction notes. We will use the relocation plan for SREX-4R as the base map for the electrical site plan.
- E-7 Electrical Diagram Add reference to drawing E-4A to detail 3.

We will provide IRWD with a complete set of plans, that includes all 13 sheets in the March 2014 Final Design Plans, plus the new sheet for E-4A. Modifications will be shown as a "revision cloud" on the plans listed above with a note in the drawing Revision Block to indicate the revision as "Addition of SREX-4R." The other plans without revisions are included for reference only.

We will prepare a Change Order to the March 2014 Strand Ranch Well Optimization and Monitoring Project Manual to incorporate lowering the pump and constructing remote monitoring improvements at SREX-4R. We assume the format for the Change Order will be similar to a specification modification with a list of modifications. We assume the Change Order will include revisions to the following sections of the Project Manual:

- Bid Documents Schedule of Work
- Special Provisions Section 00200 The Work
- Special Provisions Section 00400 Shop Drawings
- Technical Specifications Section 01840 Basis of Measurement and Payment
- Technical Specifications Section 11215 Vertical Turbine Pumps, Lineshaft and Column Pipe
- Technical Specifications Section 17423 Wireless Remote Monitoring System

An estimate of probable construction cost is not included in the scope of work.

We will prepare a draft set of revised plans and the Change Order to the Project Manual for IRWD review. We assume IRWD will provide written comments as markups on the draft. We assume one conference call with IRWD to discuss the comments and confirm responses. We will incorporate IRWD comments and submit a final set of plans and the Change Order to the Project Manual. We assume IRWD will issue the final design documents to the Contractor.

Deliverables:

- Draft Plans (11x17, PDF)
- Final Plans (11x17 PDF, AutoCAD Files on CD)
- Draft and Final Change Order to Project Manual (PDF)

Subtask 3 – Prepare Record Drawings for SREX-4R.

Mr. Ray Bennett Project Manager Irvine Ranch Water District 11 June 2014 Page 4

The purpose of this Task is to prepare Record Drawings for the construction of facilities at SREX-4R and to incorporate them into the Record Drawings for the Strand Ranch Well Optimization and Wellhead Telemetry project. The scope is based on the plan set issued in October 2013 under Project 11289-A (5625) for the Replacement of SREX-4. We assume that the following record drawings will be prepared:

- C-2, Well Site Plan
- M-1, Well Relocation Plan and Section
- M-1A, Well Demolition and Salvage Plan and Section
- P-3, Well 4 Pipeline Plan
- E-4A, Electrical Site Plan

We assume that the other drawings in the October 2013 plan set were only used by the BWP for reference and will not require record drawings.

We will prepare draft record drawings based on markups provided by IRWD, BWP and Dee Jaspar and Associates. We assume IRWD will provide final markups as redlines on the draft. We will submit the final record drawings incorporating comments from IRWD as part of the record drawings for the Strand Ranch Well Optimization and Wellhead Telemetry project.

Deliverables:

- Draft Record Drawings (11x17, PDF)
- Final Record Drawings (11x17 PDF, AutoCAD Files on CD)

Subtask 4 – Construction Phase Services

The following scope of work is added:

 Submittal Reviews – assume 2 submittals will be required (one for mechanical and one for electrical) for SREX-4R. Since BWP is already performing this work for the other 6 Strand Ranch recovery wells, we assume these submittals will be the same parts and materials as those approved under the Strand Ranch Well Optimization and Wellhead Telemetry project, except for quantities.

No other construction services will be required.

Project Schedule

The schedule for Subtask 1 will be coordinated with IRWD and BWP during construction of the well as required. Once well construction and pump testing are complete and we have received results to be used as a basis for preparation of plans, we propose the following schedule:

Kennedy/Jenks Consultants

Mr. Ray Bennett Project Manager Irvine Ranch Water District 11 June 2014 Page 5

- Submit supplement to 3 March 2014 Technical Memorandum within 2 weeks, for review and approval by IRWD
- Submit draft plans and Project Manual Addendum with 4 weeks of approval by IRWD of supplement to Technical Memorandum
- Submit final plans and Project Manual Addendum within 2 weeks of receipt of comments from IRWD
- Submit draft record drawings within 4 weeks of receipt of redline markups from IRWD
- Submit final record drawings within 2 weeks of receipt of redline markups from IRWD on the draft record drawings

Budget Request for Variance 2

The budget request for Variance 2 is \$14,536. We have attached the IRWD Variance form and supporting cost breakdown for your consideration. If you have any questions or comments, please feel free to contact me at (661) 835-9785, ext 11, or Brent Payne at (949) 567-2107.

We appreciate the opportunity to support IRWD in this work effort.

Very truly yours,

KENNEDY/JENKS CONSULTANTS

Pat Ostly, P.E. Principal in Charge

Enclosure

cc: Kellie Welch, IRWD Brent Payne, Kennedy/Jenks

IRVINE RANE HIM ATER DISTRICT PROFESSIONAL SERVICES VARIANCE

Project Title: <u>Strand Ranch Well Opti</u> <u>And Monitoring Project</u>	mization t		No.: Date: 11 iance No.:			
Project No.: 11298 (2812) Purchase Order No.: 516430 Originator: [X] IRWD [] EN	GINEER/CONS	SULTANT	[]0	ther (Expla	ain)	
Description of Variance (attach any ba	ck-up material):					
Changes in Scope of Design Services -	Various Items	<u></u>			<u></u>	
Engineering & Management Cost Impa	ict:					
Classification	Manhours	Billing Rate	Labor \$	Direct Costs	Subcon. \$	Total \$
See Attached						
		L		I	Total \$ =	14,536
Schedule Impact: No Change					L	

Task No.	Task Description	Original Schedule	Schedule Variance	New Schedule
Add Task 6	SREX-4R		No Change	:

Required Approval Determination:

Total Original Contract	\$ 70,827	[] General Manager: Single Variance less th \$30,000.	nan or equal to			
Previous Variances \$ 18,171 This Variance \$ 14,536	-	[x]Committee: Single Variance greater than less than or equal to \$60,000.	\$30,000, and			
Total Sum of VariancesNew Contract Amount	<u>\$_32,707</u> <u>\$103,534</u>	[] Board: Single Variance greater than \$60,000.				
Percentage of Total Variances to Original Contract	<u>46 %</u>	[] Board: Cumulative total of Variances great 30% of the original contract, whichever is				
GINY R/CONSOLTANT:		IRVINE RANCH WATER DISTRI	[CT			
Proisct Engineer Manager	<u>6/11/14</u> Date	Department Director	Date			
Engineer's/Consultant's Management	$\frac{6/11/14}{\text{Date}}$	General Manager/Comm./Board	Date			

Exhibit "C"

Proposal Fee Estimate

Kennedy/Jenks Consultants

3 2008 Kennedy/Jenks Consultants. Inc

CLIENT Name:	Irvine Ran	ch Water D	District						-										
PROJECT Description:	Strand Rar and Prepar	nch - Add ! re Record	SREX-4R Drawings	to Well O	ptimizatio	on and Mo	nitoring	Project											
Proposal/Job Number:						Date:	6/	11/2014	Ŀ										
January 1, 2010 Rates	Eng-Sci-8 Pat Ostly	Eng-Sci-8 Brent Payne	Eng-Sci-8 Tony Wakim	Eng-Sci-7 Alex Peterson	Eng-Sci-6 Ken Wong	Eng-Sci-5 Ray Lyons	Eng -Sci-4 Josh De La Cruz	Eng-Sci-2	CAD	Admin. Assist.	Aide	Total	Labor	obcs -	ODCs Markup f	Total Labor	Total Subs	Total Expenses	Total Labor + Subs + Expenses
Classification:	\$236	\$236	\$236	\$210	\$189	\$168	\$152	\$121	\$126	\$74	\$58	Hours	Fees	Fees	10%				Fees
ан на сладу. Чила ваша во вадо, се прата 194 година и на област на 1949 година.					,100,0 ere 1.000		! 				· ·	·-) 	 				
Subtask 1 - Coordination with Hydrogeologists and Update Hydraulic Analysis	-					1	8		!			18	\$3,704		50	\$3,704	50	\$0	\$3,704
Rychaulic Analysis Subtask 2 - Modify Design Plans and Prepare Addendum to Project Manual	2		2				8 6	·	16		۰۰۰۰۰ ۰۰۰ ۱	40	\$6,308	1	\$10	\$6,308	<u>\$0</u>	\$110	36.418
Subtask 3 - Prepare Record Drawings for SREX-4R Subtask 4 - Construction Phase Services		2		. .			4 .4.					22 6	\$3.160 \$1,144	l	\$0	\$1,144	50		\$3.270 \$1,144
						j			1			0	\$0		\$0		\$0	\$0	\$0
Subtotal	4	16	2	0		¥i	4 6	· (32		? 0	86	\$14,316		2		\$0	\$220	\$14,536
All Tasks Total	4	16	2	0) <u>i</u> 2	4 6	<u> </u>	1' 32		2 6	86	\$14,316	\$200	\$20	\$14,316	\$0	\$220	\$14,536

P-VRV2013/1344402.00 IRWD/01-ProposalSREX-4D/Proposal_140611VU fee estimate_Var2_SREX4R Well Pump Settings_20140611 vts

C-7

EXHIBIT "D"



DEE JASPAR & ASSOCIATES, INC. Consulting Civil Engineers 2730 UNICORN ROAD, BLDG A BAKERSFIELD, CA 93308 (661)393-4796 FAX (661)393-4799

LETTER OF TRANSMITTAL

Date:	June 9, 2014	
Attention:	Kellie Welch	

To: Irvine Ranch Water District	Re: Strand Well Optimization and Monitoring Project
15600 Sand Canyon Avenue	PR 11794 (5272)
Irvine, Ca 92618	

WE ARE SENDING YOU

X Attached

Under separate cover via		the following items:	
Shop drawings	Prints	Plans	Specifications
✗ Copy of letter	Samples	Change Order	

COPIES	DATE	NO.	DESCRIPTION
1	6/9/14		Contract Variance

THESE ARE TRANSMITTI		
For approval	Approved as submitted	Resubmit copies for approval
🗶 For your use	Approved as noted	Submit copies for distribution
As requested	Returned for corrections	Return corrected prints
For review and comment	Other:	
FOR BIDS DUE		PRINTS RETURNED AFTER LOAN TO US
		,
REMARKS:		

COPY TO:

SIGNED:

Cint M. Ugy

If enclosures are not as noted, kindly notify us at once.

	. :	4. 14	
- rx	m	DH	"D"

IRVINE	RANCI	H WATER	DISTRICT
PROFESS	IONAL	SERVICES	VARIANCE

Project Title:	Strand Ranch	File No.:
	Well Optimization and Monitoring Project	Date: June 9, 2014
		Variance No.:
Project No.:	11794	Project No
Purchase Orde		

[] ENGINEER/CONSULTANT Originator: []XIRWD

[] Other (Explain)

Description of Variance (attach any back-up material): Additional work related to the construction oversight of equipping the replacement of SREX-4 and also the construction inspection for adding telemetry and instrumentation.

Engineering & Management Cost Impact:

Classification	Manhours	Billing Rate	Labor \$	Direct Costs	Subcon. \$	Total \$
SREX-4 Replacement Project Oversight	150.00					\$21,000.00
SREX-4 Pump Lowering & Instrumenatio	n 54.50					\$ 7,630.00
<u>.</u>					Total \$ =	\$28,630.00

_ hedule Impact:

Task No.	Task Description	Original Schedule	Schedule Variance	New Schedule
1	Construction Inspection	N/A	N/A	N/A

Required Approval Determination:

Total Original Contract	\$ 43,520.00	[] General Manager: Single Variance less than or equal to \$30,000.
Previous Variances0.00This Variance\$ 28,630.00	, ,	[] Committee: Single Variance greater than \$30,000, and less than or equal to \$60,000.
Total Sum of Variances New Contract Amount	\$ 28,630.00 \$ 72.150.00	[] Board: Single Variance greater than \$60,000.
Percentage of Total Variances to Original Contract	<u> </u>	[] Board: Cumulative total of Variances greater than \$60,000, or 30% of the original contract, whichever is higher.

ENGINEER/CONSULTANT: Dee Jaspar & Associates, IncIRVINE RANCH WATER DISTRICT

Project Engineer/Manager	6/9/14		
Project Engineer/Manager	Date	Department Director	Date
1 La Cham	6-9-14		
Engineer's/Consultant's Management	Date	General Manager/Comm./Board	Date

F:/grm/wrd/varince2.doc (REV. 2/29/00)

Dee Jaspar Associates, Inc. Consulting Civil Engineers

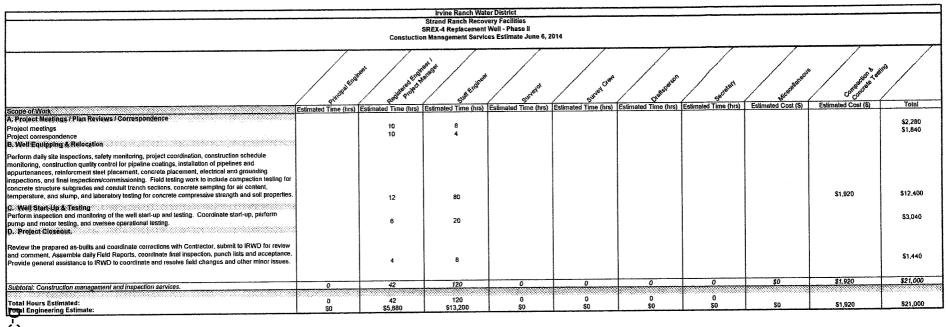


Exhibit "D"

Dee Jaspar Associates, Inc. Consulting Civil Engineers

		Well Optimiza	Ranch Water District Ition and Monitoring P ninistation Services fo						
	Star Erest	est assessment	meet attravest		over Ceen	atterson	CORD T	accession and	
Task 1. Project Management	P ^{irr} Estimated Time (hrs)	estimated Time (hrs)	59° Estimated Time (hrs)	ි Estimated Time (hrs)	S ^S Estimated Time (hrs)	Estimated Time (hrs)	cs ^e Estimated Time (hrs)	Estimated Cost (\$)	Total \$1,340
Project correspondence and change order work. Task 2: Construction Inspection Daily Site Inspection and Monitoring for SREX-4. Estimate 15 hrs inspection per well (3 days).		8	15						\$1,650
Daily Site Inspection and Monitoring for Remote Monitoring & Instrumentation. Estimate 4 days per site at 4 hrs per day. Final Inspection. Punchlist Preparation, and Verification		4	16 12						\$1,760 \$1,880
Task 3 Construction Administration and Protect Close-out Record Documents, Prepare Substantial Completion Certification, Review O&M Manuals,		4	4						\$1,000
Total Hours Estimated: Total Engineering Estimate:	0 \$0	16 \$2,240	49 \$5,390	0 \$0	0 \$0	0 \$0	\$0 \$0	\$0	\$7,630

IRVINE RANCH WATER DIST EXHIBIT "E"

Expenditure Authorization

Project Name: STRAND RANCH WELL SETTING OPTIMIZATION/MONITORING EPMS Project No: 11794 EA No: 2 ID Split: Regional Water Split with LAWD (11/08)

EPMS Project No:	11 794	EA No:	2
Oracle Project No:	5272		
Project Manager:	WEGHO	DRST, PAU	JL
Project Engineer:	BENNE	TT, RAY	
Request Date:	June 13,	2014	

Summary of Direct Cost Authorizations

Previously Approved EA Requests:	\$501,600
This Request:	\$211,500
Total EA Requests:	\$713,100
Previously Approved Budget:	\$501,600
Budget Adjustment Requested this EA:	\$211,500
Updated Budget:	\$713,100
Budget Remaining After This EA	\$0

Comments:

Improvement District (ID) Allocations					
<u>ID No.</u>	Allocation %	Source of Funds			
112	3.6	BONDS YET TO BE SOLD**			
113	4.4	BONDS YET TO BE SOLD**			
115	6.2	CAPITAL FUND			
121	12.8	BONDS YET TO BE SOLD**			
130	10.0	BONDS YET TO BE SOLD**			
135	16.2	PREVIOUSLY SOLD BONDS			
140	3.5	BONDS YET TO BE SOLD**			
150	26.1	BONDS YET TO BE SOLD**			
153	2.9	BONDS YET TO BE SOLD**			
154	1.2	BONDS YET TO BE SOLD**			
161	6.7	BONDS YET TO BE SOLD**			
182	2.5	BONDS YET TO BE SOLD**			
184	2.3	BONDS YET TO BE SOLD**			
186	.8	BONDS YET TO BE SOLD**			

BONDS YET TO BE SOLD**

Total 100.0%

.8

188

Phase	This EA Request	Previous EA Requests	EA Requests to Date	This Budget Request	Previous Budget	Updated Budget	Start	Finis
ENGINEERING - CA&I IRWD	30,000	18,000	48,000	30,000	18,000	48,000	3/14	9/14
ENGINEERING - CA&I OUTSIDE	43,200	45,000	88,200	43,200	45,000	88,200	3/14	9/14
CONSTRUCTION	119,100	388,000	507,100	119,100	388,000	507,100	3/14	9/14
LEGAL	0	5,000	5,000	0	5,000	5,000	3/14	9/14
Contingency - 10.00% Subtotal	\$19,200	\$45,600	\$64,800	\$19,200	\$45,600	\$64,800		
Subtotal (Direct Costs)	\$211,500	\$501,600	\$713,100	\$211,500	\$501,600	\$713,100		
Estimated G/A - 185.00% of direct labor*	\$58,200	\$30,600	\$88,800	\$55,500	\$33,300	\$88,800		
Total	\$269,700	\$532,200	\$801,900	\$267,000	\$534,900	\$801,900		
Direct Labor	\$30,000	\$18,000	\$48,000	\$30,000	\$18,000	\$48,000]	

*EA includes es	stimated G&A. Actual G&A will be applied based on the current rati	o of direct labor to general and administrative costs
EA Originator:	- 1 Qua	6/13/14
Department Director:		6/13/14
Finance:		
Board/General Manager:		

** IRWD hereby declares that it reasonably expects those expenditures marked with two asterisks to be reimbursed with proceeds of future debt to be incurred by IRWD in a maximum principal amount of \$818,000. The above-captioned project is further described in the attached staff report and additional documents, if any, which are hereby incorporated by reference. This declaration of official intent to reimburse costs of the above-captioned project is made under Treasury Regulation Section 1.150-2.

·