#### AGENDA IRVINE RANCH WATER DISTRICT BOARD OF DIRECTORS REGULAR MEETING

## June 22, 2015

## PLEDGE OF ALLEGIANCE

# CALL TO ORDER5:00 P.M., Board Room, District Office15600 Sand Canyon Avenue, Irvine, California

**<u>ROLL CALL</u>** Directors Matheis, Reinhart, Swan, Withers and President LaMar

## NOTICE

If you wish to address the Board on any item, including Consent Calendar items, please file your name with the Secretary. Forms are provided on the lobby table. Remarks are limited to five minutes per speaker on each subject. Consent Calendar items will be acted upon by one motion, without discussion, unless a request is made for specific items to be removed from the Calendar for separate action.

## COMMUNICATIONS TO THE BOARD

- 1. A. <u>Written</u>:
  - B. <u>Oral:</u>

## 2. ITEMS RECEIVED TOO LATE TO BE AGENDIZED

Recommendation: Determine that the need to discuss and/or take immediate action on item(s) introduced come to the attention of the District subsequent to the agenda being posted.

PUBL	IC HEARING Next Resolution No. 2015-17	
3.	PROPOSED CHANGES TO THE SCHEDULE OF RATES AND CHARGES EFFECTIVE JULY 1, 2015	
	1. Recommendation: Open the hearing.	
	2. Inquire of the Secretary how the hearing was noticed.	
	3. Receive and file the affidavit of mailing.	
	4. Request legal counsel to describe the nature of the proceedings.	
	5. Request the Executive Director of Finance to report on written protests received.	
	6. Hear any person who wish to speak regarding the proposed changes to the rates and charges.	
	7. Inquire of the Board if they have any comments or questions.	
	8. Close the hearing.	
	9. Adopt a resolution by title.	Reso No. 2015-

CON	SENT CALENDAR Next Resolution No. 2015-17	Items 4-8
4.	MINUTES OF BOARD MEETING	
	Recommendation: That the minutes of the June 8, 2015 Regular Board Meeting be approved as presented.	
5.	RATIFY/APPROVE BOARD OF DIRECTORS' ATTENDANCE AT MEETINGS AND EVENTS	
	Recommendation: That the Board ratify/approve the meetings and events for Steven LaMar, Mary Aileen Matheis, Douglas Reinhart, Peer Swan, and John Withers as described.	
6.	MAY 2015 TREASURY REPORTS	
	Recommendation: That the Board receive and file the Treasurer's Investment Summary Report, the Monthly Interest Rate Swap Summary for May 2015, and Disclosure Report of Reimbursements to board members and staff; approve the May 2015 Summary of Payroll Ach Payments in the total amount of \$2,215,506 and approve the May 2015 Accounts Payable Disbursement Summary of Warrants 358200 through 358855, workers' compensation distributions, wire transfers, payroll withholding distributions and voided checks in the total amount of \$20,799,540.	
7.	FY 2015-16 OPERATING BUDGET VENDOR EXPENDITURE COMMITMENTS GREATER THAN \$100,000	
	Recommendation: That the Board approve the list of vendor commitments greater than \$100,000 based on approved FY 2015-16 operating budget expenditures, and recommend Board approval of the same.	
8.	EAST ORANGE COUNTY WATER DISTRICT INTERCONNECTION REHABILITATION FINAL ACCEPTANCE	
	Recommendation: That the Board accept construction of the East Orange County Water District Interconnection Rehabilitation, project 11799 (5401); authorize the General Manager to file a Notice of Completion; and authorize the payment of the retention 35 days after the date of recording the Notice of Completion.	

## **ACTION CALENDAR**

## 9. METER READING SERVICES CONTRACT AWARD

Recommendation: That the Board authorize the General Manager to execute a five-year contract for meter reading services with Alexander's Contract Services effective July 1, 2015 totaling approximately \$6,534,000 over the five years.

## 10. <u>MICHELSON WATER RECYCLING PLANT BIOSOLIDS AND ENERGY</u> <u>RECOVERY FACILITIES CONTRACT CHANGE ORDER</u>

Recommendation: That the Board approve Contract Change Order No. 29 in the amount of \$225,971.77 for foul air pipe supports and a secondary circuit breaker with Filanc/Balfour-Beatty for the Michelson Water Recycling Plant Biosolids and Energy Recovery Facilities, project 21146 (4286).

## **OTHER BUSINESS**

Pursuant to Government Code Section 54954.2, members of the Board of Directors or staff may ask questions for clarification, make brief announcements, make brief reports on his/her own activities. The Board or a Board member may provide a reference to staff or other resources for factual information, request staff to report back at a subsequent meeting concerning any matter, or direct staff to place a matter of business on a future agenda. Such matters may be brought up under the General Manager's Report or Directors' Comments.

## 11. A. General Manager's Report

- B. Directors' Comments
- C. Adjourn meeting to Tuesday, June 23, 2015 at 10:00 a.m. to: IRWD's Baker Treatment Plant, 21082 Wisteria, Lake Forest, CA.

<u>Availability of agenda materials</u>: Agenda exhibits and other writings that are disclosable public records distributed to all or a majority of the members of the Irvine Ranch Water District Board of Directors in connection with a matter subject to discussion or consideration at an open meeting of the Board of Directors are available for public inspection in the District's office, 15600 Sand Canyon Avenue, Irvine, California ("District Office"). If such writings are distributed to members of the Board less than 72 hours prior to the meeting, they will be available from the District Secretary of the District Office at the same time as they are distributed to Board Members, except that if such writings are distributed one hour prior to, or during, the meeting, they will be available at the entrance to the Board of Directors Room of the District Office.

The Irvine Ranch Water District Board Room is wheelchair accessible. If you require any special disability-related accommodations (e.g., access to an amplified sound system, etc.), please contact the District Secretary at (949) 453-5300 during business hours at least seventy-two (72) hours prior to the scheduled meeting. This agenda can be obtained in alternative format upon written request to the District Secretary at least seventy-two (72) hours prior to the scheduled meeting.

June 22, 2015 Prepared by: Christopher Smithson Submitted by: Rob Jacobson /Cheryl Clary Approved by: Paul Cook

## PUBLIC HEARING

## PROPOSED CHANGES TO THE SCHEDULE OF RATES AND CHARGES EFFECTIVE JULY 1, 2015

#### **SUMMARY:**

The Fiscal Year (FY) 2015-16 Operating Budget was adopted at the June 8, 2015 Board meeting and at that same meeting the Board adopted a resolution receiving the IRWD Cost of Service Study. The proposed changes to the District's rates and charges were publicly noticed by mail as required under Proposition 218, and protests to the implementation of those rates and charges have been tallied by the District. As of June 18, 2015, seven written protest letters were received by the District, which represents 0.01% of the total customers, substantially less than the 50% which would have been required to prevent the Board from adopting the current proposed rates and charges. Protests may be received up until the commencement of the public hearing; staff will provide an updated report as part of the hearing process.

Pursuant to the requirements of Proposition 218, a Public Hearing on the rates and charges is required. Following the Public Hearing, staff recommends that the Board adopt the proposed changes to the Schedule of Rates and Charges required to fund operating expenses.

#### **OUTLINE OF PROCEEDINGS**

President:	Declare this to be the time and place for a hearing on the proposed changes to the rates and charges. Ask the Secretary how the hearing was noticed.	
Secretary:	The hearing was noticed by mail. Present affidavit of mailing.	
Board:	<u>RECOMMENDED MOTION:</u> "RECEIVE AND FILE THE AFFIDAVIT OF MAILING BY AN INDEPENDENT PROCESSING FIRM AS PRESENTED BY THE SECRETARY."	
President:	Request Legal Counsel to describe the nature of the proceedings.	
Legal Counsel:	Describe the proceedings.	
President:	Request a staff report from the Executive Director of Finance on the proposed rates and charges and inquire whether there have been any written communications.	
Executive Dir of Finance:	ector Provide staff report and respond regarding the number of protests received to the	

of Finance: Provide staff report and respond regarding the number of protests received to the implementation of the rates and charges.

- President: Inquire whether there is anyone present who wishes to address the Board regarding the proposed changes to the rates and charges.
- President: Inquire whether there are any comments or questions from members of the Board of Directors. After comments or questions, state that the hearing will be (continued) closed.

**RECOMMENDED MOTION: THAT THE HEARING BE CLOSED AND** Board: THAT THE FOLLOWING RESOLUTION BE ADOPTED BY TITLE:

## RESOLUTION NO. 2015 -

**RESOLUTION OF THE BOARD OF DIRECTORS OF IRVINE** RANCH WATER DISTRICT, ORANGE COUNTY, CALIFORNIA **RESCINDING RESOLUTION NO. 2014-50 AND ADOPTING** CHANGES TO THE SCHEDULE OF RATES AND CHARGES AS SET FORTH IN EXHIBIT "B" TO THE RULES AND **REGULATIONS OF IRVINE RANCH WATER DISTRICT** FOR WATER, SEWER AND RECYCLED WATER SERVICE

¢

## **BACKGROUND:**

## Proposed Rates and Charges for FY 2015-16:

A redline version showing the changes to the rates and charges proposed for FY 2015-16 is attached as Exhibit "B". The proposed changes include both updates identified through the rate setting process and changes to the wording and format to better communicate the application of the District's rates to the customer. As mentioned in the previous meetings, the Orange Park rate area will be merged into the Irvine Ranch rate area effective July 1, 2015.

The budget and rate setting process for FY 2015-16 included several distinct components:

- The Governor issued an Executive Order directing the State Water Resources Control Board (SWRCB) to impose restrictions to achieve an aggregate statewide 25% reduction in potable urban water use through February 2016. The SWRCB identified final regulations to implement the 25% Conservation Standard on May 5, 2015 based on the relative residential per capita water usage (gallons per capita per day, or GPCD) of each water supplier's area for the reporting period of July through September 2014 R-GPCD values. Based on IRWD's 91.4 GPCD, the SWRCB's proposal requires that IRWD achieve a 16% reduction in potable usage.
- Staff modified the FY 2015-16 Operating Budget to incorporate the final regulation into the rate setting process and presented the revised budget and proposed rates along with options on how to achieve the required reductions at a Board Workshop on April 27, 2015. The updated budget was approved by the Board at the May 26, 2015 meeting.
- Carollo Engineers, Inc. presented a draft Cost of Service Study based on the FY 2014-15 operating budget to the Finance and Personnel Committee during the initial budget

budget process. Based on the changes recognized from the state mandate and the potential impact from the continuing drought, the District chose to have Carollo apply the Cost of Service approach to the modified FY 2015-16 operating budget for rate setting. The final study was received by the Board at the June 8, 2015 Board meeting.

All changes from the factors identified were included in the budget and rate setting process. Staff has reviewed costs and revenues for the treated water system, the untreated water system, the sewer system, and the recycled water system. As a result of this review, changes to the water and sewer rates for the Irvine Ranch rate area and the Los Alisos rate area recommended for FY 2015-16 include:

## Irvine Ranch Rate Area

Treated Water System:

- An increase to the low volume rate of \$0.23, from \$0.88 per ccf to \$1.11 per ccf.
- An increase to the base commodity rate of \$0.28 per ccf, from \$1.34 per ccf to \$1.62 per ccf.
- A decrease of \$0.20 to the current monthly service charge, from \$10.50 to \$10.30, which includes monthly user rate contributions of \$1.45 per month for water capital infrastructure replacements and \$0.70 per month for water capital infrastructure enhancements.

Sewer System:

• The sewer rate setting process included one significant shift. Residential customers have historically been placed in one of three tiers based on average water usage (0-5 ccf, 6-10 ccf, or over 10 ccf) over a calendar year. The rate will now be determined based on the three lowest months of usage, which eliminates the additional water used for landscape during summer months from the average since this water does not flow into the sewer treatment system. This shift moved approximately 40% of the District's residential customers from the top tier down to the lower two tiers. The lower tiers for FY 2014-15 would require an increase to make up for the lost revenue from the top tier. Prior to any operational increases for the new fiscal year, the existing tiers would increase and increase doperating costs for the FY 2015-16 are then applied to the adjusted rates:

	Based on 12 Months	Based on	Lowest 3
	Average Usage	Months Ave	erage Usage
	Rates	Rates	Rates
Sewer Tiers	FY 2014-15	FY 2014-15	FY 2015-16
0-5 ccf	\$15.40	\$16.60	\$18.55
6-10 ccf	\$18.45	\$19.90	\$21.85
Over 10 ccf	\$20.50	\$22.10	\$24.05

• The increase to the adjusted monthly service charge is \$1.95, which includes monthly user rate contributions of \$7.35 per month for sewer/recycled water capital infrastructure

replacements and \$0.70 per month for sewer and recycled water capital infrastructure enhancements. The \$7.35 per month user rate contribution includes an additional \$0.65 per month from FY 2014-15 to provide funding for a significant portion of the bio-solids treatment facility.

Recycled Water System:

- The recycled commodity rate is no longer set as a percentage of the potable rate (previously 90%). The rates identified will provide the necessary funding for the recycled system.
- An increase to the low volume rate of \$0.29, from \$0.79 per ccf to \$1.08 per ccf.
- An increase to the base commodity rate of \$0.18 per ccf, from \$1.19 per ccf to \$1.37 per ccf.
- A decrease of \$0.20 to the current monthly service charge, from \$10.50 to \$10.30, for the recycled system.

## Los Alisos Rate Area (ID 135/235)

Treated Water System:

- An increase to the low volume rate of \$0.13, from \$1.51 per ccf to \$1.64 per ccf.
- An increase to the base commodity rate of \$0.08 per ccf, from \$2.31 per ccf to \$2.39 per ccf.
- A decrease of \$0.20 to the current monthly service charge, from \$10.50 to \$10.30, which includes monthly user rate contributions of \$1.45 per month for water capital infrastructure replacements and \$0.70 per month for water capital infrastructure enhancements.

Sewer System:

• The sewer changes mirror those identified for the Irvine Ranch rate area because the District has one sewer system.

Recycled Water System:

• The recycled changes mirror those identified for the Irvine Ranch rate area because the District has one recycled system.

The proposed treated water tiered rates for both rate areas are as follows (per ccf):

Tiers	Irvine Ranch	Los Alisos
Low Volume	\$1.11	\$1.64
Base Rate	\$1.62	\$2.39
Inefficient	\$3.92	\$3.60
Excessive	Eliminated	
Wasteful	\$14.53	\$15.20

A proposed redline version of the schedule of rates and charges is provided as Exhibit "B", and contains the proposed rates for both rate areas.

## User/Replacement and Enhancement Capital Component:

The replacement component was increased for water and sewer as noted above. The added component is estimated to generate an additional \$3.5 million for the systems. Combined with the existing replacement and enhancement rate components, the total capital components are estimated to generate \$5.6 million and \$17.5 million on the treated water and sewer systems, respectively.

## Comparison to City of Orange Rates:

On August 28, 2006, IRWD and the City of Orange executed an agreement by which IRWD would provide services to the area known as the "Santiago Hills II / East Orange Area". One of the conditions stipulated in this agreement was that the cumulative fixed and commodity charges for water service to an IRWD customer using the median amount of water would not exceed the same charges incurred by a customer in the City of Orange using the median amount of water in the City. Based on the rates as proposed for FY 2015-16, a customer in IRWD using the median amount of water (11 ccf per month) will pay an average of \$25.57 per month for water service fixed and commodity charges. Based on the most current water rates in the City of Orange, a customer using the IRWD median amount of water (11 ccf per month) will pay an average of \$27.24 per month for water service fixed and commodity charges.

## Proposition 218 Notice:

Proposition 218, enacted in 1996, mandates that proposed increases in "property-related fees" must be noticed to property owners, and that such owners have an opportunity to protest prior to the enactment of the fee increases. While water districts and sewer agencies throughout the state believed, based on court decisions, that water and sewer service was exempt from this requirement, in July 2006, the California Supreme Court issued a decision in the matter of <u>Bighorn</u>, which held that water delivery charges are property-related. Following the Supreme Court's logic, most interpretations of the decision are that both water and sewer charges should be noticed in order to be in compliance with Proposition 218.

Under Proposition 218, the notice to customers must be sent to all property owners. As permitted by statute, the District sent its notices to all of its customers (including tenants) in the District's service area at their billing addresses.

The District contracted with Davis Farr, Certified Public Accountants to collect and count the rate increase protests. They will provide management with a report prior to the Board meeting on June 22, 2015 (45 days from the date of mailing the Prop 218 notices), and they will be present at the Public Hearing established for approval of the rates to answer questions on the process and final results.

The District received all written protests from property owners in the District at a separate post office box from the rest of the District's mail. As of June 18, 2015, seven written protests have been received, representing 0.01% of the 91,638 notices sent, 0.59% were returned as undeliverable. Under Proposition 218, more than 50% of the IRWD customers would have to protest in order to prevent the Board from adopting the Proposed Rates and Charges.

Copies of all seven protest letters received to date are attached as Exhibit "C".

## ENVIRONMENTAL COMPLIANCE:

The establishment, modification, structuring, restructuring or approval of rates, tolls, fares, or other charges by public agencies are exempt from the requirements of the California Environmental Quality Act (CEQA) provided that certain findings are made specifying the basis for the claim of exemption. The necessary findings are contained in the proposed resolution.

## FISCAL IMPACTS:

The District's FY 2015-16 Consolidated Operating Budget totals \$140.4 million, representing a \$9.7 million or 7.5% increase from the Fiscal Year 2014-15 Operating Budget. The proposed adjustments to the District's Schedule of Rates and Charges will generate approximately \$3.9 million of additional revenue for the treated water system and approximately \$7.7 million of additional revenue in the sewer system.

Included in the additional revenue is \$3.3 million generated to provide funding for replacement capital, including the biosolids project, for both the water and sewer system.

## COMMITTEE STATUS:

The proposed changes to the Schedule of Rates and Charges were reviewed by the:

- Finance and Personnel Committee on March 3, 2015, March 16, 2015, April 6, 2015, and April 21, 2015.
- Board of Directors at a Workshop on April 13, 2015 and April 27, 2015.

## LIST OF EXHIBITS:

Exhibit "A" – Resolution to Adopt Schedule of Rates and Charges

Exhibit "B" – Proposed changes to the Schedule of Rates and Charges

Exhibit "C" - Protest Letters received as of June 17, 2015

## Exhibit "A"

#### **RESOLUTION NO. 2015 -**

## RESOLUTION OF THE BOARD OF DIRECTORS OF IRVINE RANCH WATER DISTRICT, ORANGE COUNTY, CALIFORNIA ADOPTING CHANGES TO THE SCHEDULE OF RATES AND CHARGES AS SET FORTH IN EXHIBIT "B" TO THE RULES AND REGULATIONS OF IRVINE RANCH WATER DISTRICT FOR WATER, SEWER AND RECLAIMED WATER SERVICE

WHEREAS, the Irvine Ranch Water District (IRWD) is a California Water District organized and existing under the California Water District Law, and all of the lands within the boundaries of said District are located in the County of Orange, State of California; and

WHEREAS, Sections 35423, 35470 and Section 35501 of the California Water Code empower the District to establish, print and distribute equitable rules and regulations and prescribe and collect rates or other charges for water and sewer service; and

WHEREAS, the Board of Directors of IRWD, by adoption of Resolution No. 2014-50 approved and adopted amended "Rules and Regulations of Irvine Ranch Water District for Water, Sewer, Recycled Water, and Natural Treatment System Service," effective November 10, 2014 "; and

WHEREAS, Exhibit "B" of said Rules and Regulations sets forth Rates and Charges, which Exhibit "B" may be changed from time to time by adoption of changes to any of the rates and charges or any new rates and charges as may be established and set forth therein; and

WHEREAS, Section 21080(b) (8) of the Public Resources Code provides that the establishment, modification, structuring, restructuring or approval of rates, tolls, fares, or other charges by public agencies are exempt from the requirements of the California Environmental Quality Act (CEQA) provided that certain findings are made specifying the basis for the claim of exemption; and

WHEREAS, Article XIIIB of the Constitution of the State of California, limiting local agencies' appropriations of proceeds of taxes, excludes user charges or fees or regulatory fees from the definition of proceeds of taxes, as long as such fees and charges do not produce revenue exceeding the costs reasonably borne in providing the regulation, product or service, and further excludes appropriations for debt service and appropriations for qualified capital outlay projects from appropriations subject to limitation; and

WHEREAS, IRWD has conducted a cost of service and rate design study through its consultant, Carollo Engineers, and the Board of Directors has received the final study dated June 18, 2015 (the "Cost Study"); and

WHEREAS, the Board of Directors of IRWD deems it advisable and finds that it would be in the best interest of the District to amend or establish certain rates and charges,

consistent with applicable constitutional and statutory requirements and consistent with recommendations described in the Cost Study; and

WHEREAS, Article XIIID of the Constitution of the State of California provides that, in imposing or increasing any property-related fee or charge, an agency shall provide written notice by mail of the proposed fee or charge to the record owner of each identified parcel upon which the fee or charge is proposed for imposition, the amount, basis of calculating, and reason for such proposed fee or charge, and the date, time and location of a public hearing on the proposed fee or charge to be conducted not less than 45 days after the mailing of said notice, and Government Code Section 53755 provides for such notice to be given by mailing to the address where billing statements are customarily sent by the District;

WHEREAS, a mailed notice was given, setting Monday, June 22, 2015, at the hour of 5:00 p.m. of said day in the Board of Directors Room of Irvine Ranch Water District, 15600 Sand Canyon Avenue, Irvine, California, as the time and place for a public hearing on the proposed increases in property-related rates and charges and any proposed new property-related rates and charges set forth in Exhibit "A" to this resolution; and

WHEREAS, at the time set, the duly noticed public hearing was held and all persons interested were given an opportunity to be heard concerning the increases in propertyrelated rates and charges and any proposed new property-related rates and charges;

WHEREAS, this Board of Directors has considered all protests presented to the District by owners of identified parcels against the proposed increases in property-related rates and charges and any proposed new property-related rates and charges;

follows:

NOW, THEREFORE, BE IT RESOLVED by the Board of Directors of IRWD as

<u>Section 1</u>. It is hereby found and determined that the number of written protests presented to the District against the proposed increases in property-related rates and charges and any proposed new property-related rates and charges has been tabulated and does not constitute a majority of the number of owners of identified parcels.

Section 2. It is hereby found and determined that the proposed changes to the Schedule of Rates and Charges are within the purposes set forth in Section 21080(b) of the Public Resources Code including but not by way of limitation, the purposes of (1) meeting operating expenses, (2) purchasing or leasing supplies, equipment or materials, (3) meeting financial reserve needs and requirements, and (4) obtaining funds for capital projects necessary to maintain service within existing areas, and therefore, that such changes are exempt from CEQA.

<u>Section 3.</u> The recommendations set forth in the Cost Study (Section 4.3.2 - decoupling of recycled water rates; Section 4.5.1 – low volume credit; and Section 4.5.6 – three month minimum use to establish volumetric sewer service charge blocks) are hereby adopted.

<u>Section 4</u>. It is hereby found and determined that the rates, charges and fees adopted hereby are imposed upon the request for or use of services; that the rates, charges and fees recover and allocate the costs of service in accordance with the criteria and requirements of

the Constitution of the State of California; and that the water user charges satisfy the criteria and requirements of Water Code Sections 370 *et seq.* relating to allocation-based conservation water pricing.

<u>Section 5.</u> It is hereby found and determined that relative to Article XIIIB of the Constitution of the State of California, the user charges and fees and regulatory fees established or increased hereby do not produce revenues exceeding the costs reasonably borne in providing the regulation, product or service and/or are used for debt service or qualified capital outlay projects and accordingly do not constitute proceeds of taxes, the appropriation of which is limited under Article XIIIB, and that the documentation used in making such determinations has been on file in the office of IRWD for not less than 15 days prior to the date hereof, pursuant to Section 7910 of the Government Code of the State of California.

Section 6. The new and/or revised rate(s), fee(s) and/or charge(s) as set forth in Exhibit "A" attached to this resolution and by this reference incorporated herein are hereby adopted, and the corresponding rate(s), fee(s) or charge(s), if any, as set forth in Exhibit B currently in effect, are hereby superseded. Staff is directed to incorporate the hereby adopted new and/or revised rate(s), fee(s) and/or charge(s) into Exhibit "B" to the Rules and Regulations.

<u>Section 7.</u> That the provisions of this Resolution shall be effective upon adoption.

<u>Section 8.</u> That the Secretary is hereby ordered and directed to post a certified copy of this Resolution in a public place within the Irvine Ranch Water District.

ADOPTED, SIGNED and APPROVED this 22<sup>nd</sup>— day of June, 2015.

President, IRVINE RANCH WATER DISTRICT and of the Board of Directors thereof

Secretary, IRVINE RANCH WATER DISTRICT and of the Board of Directors thereof

APPROVED AS TO FORM: BOWIE, ARNESON, WILES & GIANNONE Legal Counsel - IRWD

By: \_\_\_\_\_

Exhibit "B"

# IRVINE RANCH WATER DISTRICT SCHEDULE OF RATES AND CHARGES



# *EFFECTIVE NOVEMBER 11, 2014*

# Table of Contents

I

I

I

Secti	on 1: Water System Charges	Page
	ly Water Service Charge	
	e Charges – Private Fire Protection Service	
1.		
2.		
3.	Fire Flow Testing	
	odity Charges: Potable Water	t
	Ranch Rate Area:	
1.	Commodity Charge for Residential Detached Dwelling Units	6
2.	Commodity Charge for Residential Condo Attached/Detached Dwelling Units	6
3.	Commodity Charge for Apartments	6
4.	Commodity Charge for Commercial, Industrial, Public Authority and Non residential Mixed Usage	
5.	Commodity Charge for Potable Landscape Irrigation	
6.	Charge for Non-Conforming Uses	7
	sos Rate Area:	_
7.		
8.	Commodity Charge for Residential Condo Attached/Detached Dwelling Units	
9.	Commodity Charge for Apartments	7
10	). Commodity Charge for Commercial, Industrial, Public Authority and Non-residential Mixed Usage	8
	. Commodity Charge for Potable Landscape Irrigation	
	2. Charge for Non-Conforming Uses	
	<ol> <li>Commodity Charge for Orange Park Rate Area</li> </ol>	
	odity Charges: Potable Water System - Agricultural	
	Commodity Charge:	
Comm	odity Charges: Nonpotable Water System Including Agricultural	
1.		
2.	Santiago Aqueduct Commission (SAC) Water	10
3.	Surcharge	
Comm	odity Charges: Nonpotable (Untreated) Water System Landscape Irrigation	
	Commodity Charge	
Comm	odity Charges: Recycled Water System - Non-Agricultural Landscape Irrigation	
1.	Commodity Charge	
2.	Recycled Loan Customers	
Comm	odity Charges: Recycled Water System - Commercial/Industrial	
1.		
2.	Commodity Charge for Commercial and Industrial Loan Customers	
Allocat	tions and Variances	
1.	Base Allocations for Commodity Charges	
2.	Variances from Ascending Tiered Rate Allocations	
3.	Grounds for Variance	
4.	Limitations	
5.	Effect of Increased Allocations	
	ng Surcharges	
1.	Potable Water Pumping Surcharges	
2.	Recycled Water Pumping Surcharges	
	prary Water Service Connection	
1.	Monthly Service Charge	
1. 2.	Commodity Charge	
2.	Meter Deposit	
4.	Materials for Repairing Damaged Construction Meters	
	ccount Fees for Water Service	
1.	Charges	
2.	Residential Deposit	
3.	Non-Residential Deposit	
	uency and Service Restoration Charges	
1.	Delinquency Charges	
2.	Trip Charges	
3.	Non-Sufficient Funds Checks	

Section 2: WastewaterSewage System Charges	Page
21 Monthly WastewaterSewage Service Charges	20
Non-Residential Class I WastewaterSewage	
2.2 Non-ResidentialSewage	
21. Appeals to the Board of Directors ternative Service Charges	
23. Fees for Noncompliance with Permit Conditions <del>Charges and Fees</del>	
43. Fees for Noncompliance with Permit Conditions Fats, Oils, and Grease (FOG) Control Program Fees	
4. Special Purpose Discharger Service Charges	
5. Discharge Limits	
Special Purpose Discharges	
Sewage Service Charges	
Section 3: Developer Services	Page
Water Connection Fees	
Service Installations by District	
Meter Installations by District Plan Check and Inspection Fees	
Non-Digital Submittal Surcharge	

 Interim Water Service Charge - New Developments.
 267

 Sewer Connection Fees
 287

 Sewer Installation Charges
 3029

 Non-Digital Submittal Surcharge
 29

 District Closed Circuit Television Inspection Charges
 3029

161-280

751-1000

1601-2000

2001-3500

1001-1450

1601-2000

2001-3500

3501-5500

-

1451-1600

## Monthly Water Service Charge

Customer	Description

2" Magnetic Meter

4" Magnetic Meter

6" Magnetic Meter

8" Magnetic Meter

12" or 14" Propeller

Construction Meters

16", 18", or 20" Propeller

6" Propeller

8" Propeller

10" Propeller

4 Main Line

6 Main Line

8 Main Line

10 Main Line

sos Rate Areas			
Residential detached, Condo attached/detached and apartments $^1$		t (a)	
and condominiums (master metered) <sup>1</sup>	See char	t (a)	
Public Authority and Landscape	See char	t (a)	
, ,			
		( )	
e connections	See char	t (b)	
	Chart	Chart	
Flow in Gallons		(be)	
<del>0-22<u>1/2-20</u> \$10.50</del>	<u>\$10.30</u> <del>\$10.50</del>	<u>\$81.50</u> \$83.11	
0-22		-	
<del>0-22</del> 3/4-30	<u>\$15.45 -</u>	-	
<u>1-50</u> 23-37	<u>\$25.75 <del>\$26.25</del></u>	<u>\$115.49</u>	
<u>2-100</u> 38-75	<u>\$51.50</u>	<u>\$116.63</u>	
<u>2.5-160</u> 76-120	<u>\$82.40</u>	<u>\$145.67 </u> \$148.49	
161-280	<u>\$164.80</u>	<u>\$217.88 </u>	
361-450	<u>\$309.00</u>	<u>\$419.10</u>	
451-750	<u>\$515.00</u>	<u>\$578.47</u>	
1001-1450	<u>\$991.40</u>	<u>\$903.78</u>	
1451-1600	<u>\$1,133.00</u> <del>\$1,155.00</del>	<u>\$1,189.25</u>	
2001-3500	<u>\$1,802.50</u>	<u>\$1,795.35</u>	
<u>1.5-250</u> 120-160	<u>\$108.15</u>	<u>\$170.01</u> <del>\$173.30</del>	
<u>2.5-650</u> 281-360	<u>\$247.20</u>	<u>\$308.51</u>	
<u>3.0-1250</u> 751-1000	<u>\$515.00</u>	<u>\$557.89</u>	
<u>4-2500</u> 1601-2000	<u>\$1,030.00</u> <del>\$1,050.00</del>	<u>\$1,078.52</u>	
5-3500 <del>2001-3500</del>	\$1,802.50 <del>\$1,837.50</del>	\$1,860.34 <del>\$1,896.45</del>	
		+ /	
	Flow in Gallons $0-221/2-20$ \$10,50 $0-221/2-20$ \$10,50 $0-223/4-30$ $1-5023-37$ $2-10038-75$ $2.5-16076-120$ 161-280         361-450         451-750         1001-1450         1451-1600         2001-3500         1.5-250420-460         2.5-650281-360         3.0-1250761-1000	iondo attached/detached and apartments <sup>1</sup> See char         and condominiums (master metered) <sup>1</sup> See char         Public Authority and Landscape       See char         er       See char         e connections       See char $0-221/2-20$ \$10.30 \$10.50         \$10.50       \$10.30 \$10.50         \$10.50       \$10.30 \$10.50         \$10.30 \$10.50       \$10.30 \$10.50         \$10.50       \$15.45 - $0-223/4-30$ \$15.45 - $1-5023-37$ \$25.75 \$26.26 $2-10038-75$ \$51.50 \$52.50 $2.5-16076-120$ \$82.40 \$84.00         161-280       \$164.80 \$168.00         361-450       \$309.00 \$315.00         361-450       \$309.00 \$315.00         1001-1450       \$991.40 \$1,010.65         1451-1600       \$11,133.00 \$1,156.00         1451-1600       \$1,133.00 \$1,165.00         1451-1600       \$1,133.00 \$1,165.00         1451-1600       \$1,133.00 \$1,165.00         1451-1600       \$1,133.00 \$1,165.00         15.250120-160       \$1,802.50 \$1,802.50 \$1,802.50         1.5-250120-160       \$1,010.65         1.5-250120-160       \$1,030.00 \$1,165.00	

\$640.15 \$652.60

<u>\$695.25</u> <del>\$708.75</del> <u>\$927.00</u> <del>\$945.00</del>

<del>\$951.15</del>

\$133.05

<del>\$266.45</del> \$499.40

\$599.40 \$798.85

<u>\$1,440.45</u> <del>\$1,468.45</del>

<u>\$1,236.00</u> <del>\$1,260.00</del> <u>\$1,738.15</u> <del>\$1,771.90</del> <u>\$2,935.50</u> <del>\$2,992.50</del> <u>\$211.66</u> <u>\$215.85</u>

<u>\$693.41</u> <del>\$706.90</del>

<u>\$1,508.29</u> <del>\$1,537.60</del>

\$2.643.74 <del>\$2.695.10</del>

<sup>&</sup>lt;sup>1</sup> Potable residential and landscape customers that have 12 calendar months of billing history and stay within the low volume tier for 9 of those12 months will receive a \$2.00 leaseback credit on the water service charge.

# Service Charges - Private Fire Protection Service

## 1. Service-Line Charge

FIRELINE CHARGES BY SERVICE AREA			
Rate Area	Monthly Service Charge	Commodity Charge	
All <del>Else<u>Others</u></del>	\$13.60/per diameter inch	NA	
Former Los Alisos	\$9.50/per diameter inch	\$2.3 <u>9</u> 1/ccf	
Former Santiago County	1"-1½" \$9.40	NIA	
Water District Rate Area	Others \$13.60/per diameter inch	NA	

## 2. Fire Hydrant Charge

The monthly charge for private fire hydrant service shall be \$23.70 per hydrant. This charge includes water used for fire extinguishing purposes.

#### 3. Fire Flow Testing

I

The District will charge a one-time fee of \$250.00 to administer fire flow tests.

## Commodity Charges: Potable Water

## Irvine Ranch Rate Area

## 1. Commodity Charge for Residential Detached Dwelling Units

Tier	Rate/ccf	Percent of Allocation
Low Volume	<u>\$1.11 <del>\$ 0.88</del> </u>	0-40
Base Rate	<u>\$1.62</u>	41-100
Inefficient	<u>\$3.92 </u>	101-130
Excessive	<del>\$ 6.22</del>	<del>131-160</del>
Wasteful	<u>\$14.53 <del>\$12.60</del></u>	<del>161<u>131</u>+</del>

## 2. Commodity Charge for Residential Condo Attached/Detached Dwelling Units

Tier	Rate/ccf	Percent of Allocation
Low Volume	<u>\$1.11 <del>\$ 0.88</del> </u>	0-40
Base Rate	<u>\$1.62 <del>\$ 1.34</del></u>	41-100
Inefficient	<u>\$3.92</u>	101-130
Excessive	<del>\$ 6.22</del>	<del>131-160</del>
Wasteful	<u>\$14.53 <del>\$12.60</del></u>	<del>161<u>131</u>+</del>

## 3. Commodity Charge for Apartments

(Base allocation x number of dwelling units)

1

Tier	Rate/ccf	Percent of Allocation
Low Volume	<u>\$1.11 <del>\$ 0.88</del></u>	0-40 <u>60</u>
Base Rate	<u>\$1.62 <del>\$ 1.34</del></u>	<u>4161</u> -100
Inefficient	<u>\$3.92</u>	101- <del>130</del> 120
Excessive	<del>\$ 6.22</del>	<del>131-160</del>
Wasteful	<u>\$14.53</u>	<del>161<u>121</u>+</del>

# 4. Commodity Charge for Commercial, Industrial, Public Authority and Non-residential Mixed Usage

Tier	Rate/ccf	Percent of Allocation
Base Rate	<u>\$1.62                                    </u>	0-100
Inefficient	<del>\$ 3.91</del>	<del>101-110</del>
Excessive	<del>\$ 6.22</del>	<del>111-120</del>
Wasteful	<u>\$14.53</u>	<del>121<u>101</u>+</del>

B-6

## Irvine Ranch Rate Area (Continued)

## 5. Commodity Charge for Potable Landscape Irrigation

Tier	Rate/ccf	Percent of Allocation
Low Volume	<u>\$1.11                                  </u>	0-40 <u>60</u>
Base Rate	<u>\$1.62                                    </u>	41 <u>61</u> -100
Inefficient	<u>\$3.92                                    </u>	101- <del>110<u>160</u></del>
<del>Excessive</del>	<del>\$ 6.22</del>	<del>111-120</del>
Wasteful	<u>\$14.53</u>	<del>121<u>161</u>+</del>

#### 6. Charge for Non-Conforming Uses

*Non-Conforming Use	Rate/ccf
Base Rate	<del>\$ 6.22</del>

\* The non-conforming use charge shall be applied, as defined in IRWD's "Rules and Regulations", in addition to the applicable commodity charge.

## Los Alisos Rate Area

#### 7. Commodity Charge for Residential Detached Dwelling Units

Tier	Rate/ccf	Percent of Allocation
Low Volume	<u>\$1.64 <del>\$ 1.51</del></u>	0-40
Base Rate	<u>\$2.39 <del>\$ 2.31</del></u>	41-100
Inefficient	<u>\$3.60 <del>\$ 3.91</del></u>	101-130
Excessive	<del>\$ 6.22</del>	<del>131-160</del>
Wasteful	<u>\$15.20</u> <del>\$12.60</del>	<del>161<u>131</u>+</del>

## 8. Commodity Charge for Residential <u>Condo</u> Attached/<u>Detached</u> Dwelling Units

Tier	Rate/ccf	Percent of Allocation
Low Volume	<u>\$1.64 <del>\$ 1.51</del></u>	0-40
Base Rate	<u>\$2.39 <del>\$ 2.31</del> </u>	41-100
Inefficient	<u>\$3.60 <del>\$ 3.91</del></u>	101-130
Excessive	<del>\$ 6.22</del>	<del>131-160</del>
Wasteful	<u>\$15.20</u> <del>\$12.60</del>	<del>161<u>131</u>+</del>

## 9. Commodity Charge for Apartments

(Base allocation x number of dwelling units)

Tier	Rate/ccf	Percent of Allocation
Low Volume	<u>\$1.64 <del>\$ 1.51</del></u>	0-40 <u>60</u>
Base Rate	<u>\$2.39 <del>\$ 2.31</del> </u>	41 <u>61</u> -100
Inefficient	<u>\$3.60 <del>\$ 3.91</del></u>	101- <del>130<u>120</u></del>
Excessive	<del>\$ 6.22</del>	<del>131-1<u>60</u></del>
Wasteful	<u>\$15.20</u>	<del>161<u>121</u>+</del>

# Los Alisos Rate Area (Continued)

# 10. Commodity Charge for Commercial, Industrial, Public Authority and Non-residential Mixed Usage

Tier	Rate/ccf	Percent of Allocation
Base Rate	<u>\$2.39 <del>\$ 2.31</del> </u>	0-100
Inefficient	<del>\$ 3.91</del>	<del>101-110</del>
Excessive	<del>\$ 6.22</del>	<del>111-120</del>
Wasteful	<u>\$15.20 <del>\$12.60</del></u>	<del>121</del> 101+

## 11. Commodity Charge for Potable Landscape Irrigation

	Tier	Rate/ccf	Percent of Allocation
Low Volume		<u>\$1.64 <del>\$ 1.51</del></u>	0-40 <u>60</u>
Base Rate		<u>\$2.39                                    </u>	41 <u>61</u> -100
Inefficient		<u>\$3.60</u>	101- <del>110<u>160</u></del>
Excessive		<del>\$ 6.22</del>	<del>111-120</del>
Wasteful		<u>\$15.20 </u> \$12.60	<del>121<u>161</u>+</del>

## 12. Charge for Non-Conforming Uses

*Non-Conforming Use	Rate/ccf
Base Rate	<del>\$ 6.22</del>

\* The non-conforming use charge shall be applied, as defined in IRWD's "Rules and Regulations", in addition to the applicable commodity charge.

## Orange Park Rate Area

#### 13. Commodity Charge

3/4" Meter Size	Rate/ccf	-Allocation/Tier
Standard Tier I	<del>\$ 1.86</del>	<del>0-10 ccf</del>
Excess Tier II	<del>\$ 2.20</del>	<del>11-40 ccf</del>
Excess Tier III	<del>\$ 2.75</del>	41+ ccf

# Commodity Charges: Potable Water System - Agricultural

Water supplied under this section shall be used only for the growing or raising, in conformity with recognized practices of husbandry, for the purposes of commerce, trade, or industry, of agricultural, or floricultural products, and produced (1) for human consumption or for the market, or (2) for the feeding of fowl or livestock produced for human consumption or for the market, such products to be grown or raised on parcels of land having an area of not less than five acres utilized exclusively there for.

## 1. Commodity Charge:

I

Area	Rate/ccf	Per Acre Foot
Irvine Ranch Rate Area	\$ <del>1.62</del> 1.96	<u>\$853.15</u>
IIVINE Ranch Rate Alea	Φ <del>1.02</del> 1.90	<del>705.70</del>
Los Alisos Rate Area	\$ <del>2.68</del> 2.77	<u>\$1,207.85</u>
LOS AIISOS RAIE AIEA	ቅ <del>ፈ.00</del> <u>ረ.11</u>	<del>\$1,167.40</del>

## Commodity Charges: Nonpotable Water System - Agricultural

## 1. Commodity Charge

The commodity charge for nonpotable water used for agricultural purposes shall be:

Area	Rate/ccf	Per Acre Foot
IRWD rate area	\$ <del>1.21<u>1.50</u></del>	\$ <del>527.10<u>655.00</u></del>

Non-potable water used for lake filler:

Tier	Rate/ccf	Percent of Allocation
Low Volume	<u>\$1.08 <del>\$ 0.79</del></u>	0-40
Base Rate	<u>\$1.37                                    </u>	41-100
Inefficient	<u>\$1.52 <del>\$ 2.56</del></u>	101- <del>110<u>130</u></del>
Excessive	<del>\$ 5.17</del>	<del>111-120</del>
Wasteful	<u>\$5.79</u>	<del>121<u>131</u>+</del>
Source	Rate/ccf	Per Acre Foot
Recycled	\$ <del>1.19<u>1.37</u></del>	\$ <del>518.40<u>596.75</u></del>

## 2. Santiago aAqueduct Commission (SAC) Water

The commodity charge for nonpotable SAC water used for agricultural and non-agricultural (landscape irrigation, commercial and grading) purposes shall be:

Area	Rate/ccf	Per Acre Foot
Agricultural	<u>\$1.72                                    </u>	<u>\$748.13 <del>\$ 723.10</del> </u>
Non-Agricultural	<u>\$1.63 <del>\$ 1.58</del></u>	<u>\$712.06</u>

#### 3. Surcharge

1

The District reserves the right to impose, based upon relevant factors, a surcharge to the basic commodity rate for nonpotable agricultural irrigation water.

## Commodity Charges: Nonpotable (Untreated) Water System-Landscape Irrigation

## 1. Commodity Charge

I

The commodity charge for nonpotable water used for landscape irrigation (other than SAC water):

Tier	Rate/ccf	Percent of Allocation
Low Volume	<u>\$1.08</u>	0-40
Base Rate	<u>\$1.37                                    </u>	41-100
Inefficient	<u>\$1.52</u> <del>\$ 2.56</del>	101- <del>110</del> 130
Excessive	<del>\$ 5.17</del>	<del>111-120</del>
Wasteful	<u>\$5.79</u>	<del>121<u>131</u>+</del>

## Commodity Charges: Recycled Water System Non-Agricultural Landscape Irrigation

## 1. Commodity Charge

Commodity charge for recycled water used for landscape irrigation:

Tier	Rate/ccf	Percent of Allocation
Low Volume	<u>\$1.08</u>	0-40
Base Rate	<u>\$1.37</u>	41-100
Inefficient	<u>\$1.52</u>	101- <u>110130</u>
Excessive	<del>\$ 5.17</del>	<del>111-120</del>
Wasteful	<u>\$5.79</u>	<del>121<u>131</u>+</del>

## 2. Recycled Loan Customers

I

The commodity charge for recycled loan customers:

Tier	Rate/ccf	Percent of Allocation
Low Volume	<u>\$1.11 <del>\$ 0.88</del></u>	0-40
Base Rate	<u>\$1.62 <del>\$</del> 1.34</u>	41-100
Inefficient	<u>\$3.92 <del>\$ 3.91</del></u>	101- <del>110<u>130</u></del>
Excessive	<del>\$ 6.22</del>	<del>111-120</del>
Wasteful	<u>\$14.53 <del>\$12.60</del></u>	<del>121<u>131</u>+</del>

## Commodity Charges: Recycled Water System - Commercial/Industrial

## 1. Commodity Charge for Commercial and Industrial

Tier	Rate/ccf	Percent of Allocation
Base Rate	<u>\$0.97                                    </u>	0-100
Inefficient	<del>\$ 2.35</del>	<del>101-110</del>
<del>Excessive</del>	<del>\$ 3.73</del>	<del>111-120</del>
Wasteful	<u>\$5.79 <del>\$ 7.56</del></u>	<del>121<u>101</u>+</del>

## 2. Commodity Charge for Commercial and Industrial Loan Customers

Tier	Rate/ccf	Percent of Allocation
Base Rate	<u>\$1.62 <del>\$</del> 1.34</u>	0-100
Inefficient	<del>\$ 3.91</del>	<del>101-110</del>
Excessive	<del>\$ 6.22</del>	<del>111-120</del>
Wasteful	<u>\$14.53</u> <del>\$12.60</del>	<del>121<u>101</u>+</del>

I

## **Allocations and Variances**

## 1. Base Allocations for Commodity Charges

Monthly allocation includes a fixed component for indoor usage and a variable component based on evapotranspiration (ET) rate for landscape irrigation.

Account Type	Base Allocation Number of Residents	Landscape Area (LA)	Base Allocation Indoor	Base Allocation Outdoor	Total Allocation
Residential Detached	4	1300 sq. ft (0.03 acres)	# Residents x 50 gpd	ET x Kc x 1.40- <u>18</u> x LA	(Indoor x # days in bill service period) + Outdoor
Residential <u>Condo</u> Attached/ <u>Detached</u> *	3	435 sq. ft (0.01 acres)	# Residents x 50 gpd	ET x Kc x 1.4 <del>0-<u>18</u> x LA</del>	(Indoor x # days in bill service period) + Outdoor
Apartments*	2	N/A	# Residents x 50 gpd		Indoor x # days in bill service period
Potable Irrigation Recycled		Site specific based on irrigated acreage Site specific based on	N/A N/A	ET x Kc x 1.40- <u>18</u> x LA ET x Kc x 1.40 x	Outdoor based on bill service period Outdoor based on bill
Irrigation		irrigated acreage		LA Site specific,	<u>service period</u>
Commercial, Industrial, Institutional			Site specific, based on productivity, employees, water use efficiency practices etc.	based on irrigation needs	Site specific, adjusted for # days in bill service period

\*For master-metered apartments and condominiums, the base allocation is multiplied by the number of dwelling units.

#### **gpd** = gallons per day

CCF = 100 cubic feet. 1 CCF = 1 billing unit = 748 gallons

**ET** (evapotranspiration) – from IRWD weather stations located in coastal, central or foothill zones **Kc** (crop co-efficient) – relative amount of water warm-season turfdrought tolerant plants needs at various times of the year. Crop-coefficient of 0.5 for drought tolerant plants is applied for potable irrigation, and a crop coefficient averaging 0.65 for warm-season turf is applied to recycled water irrigation.

**1.40 or 1.18** irrigation system efficiency – extra water to make up for inefficiencies in the irrigation system. An irrigation efficiency of 85% is applied to potable water and 71% to recycled water. In the formula this is calculated as = 1/0.85 = 1.18 is applied to potable customers and 1/0.71 = 1.4 is applied to recycled water. **1.40** irrigation system efficiency – extra water to make up for inefficiencies in the irrigation system **1.40** irrigation system efficiency – extra water to make up for inefficiencies in the irrigation system **1.40** irrigation system efficiency – extra water to make up for inefficiencies in the irrigation system **1.40** irrigation system efficiency – extra water to make up for inefficiencies in the irrigation system

## 2. Variances from Ascending Tiered Rate Allocations

Water allocations are based on the number of residents, landscape square footage and actual daily weather and evapotranspiration (ET) data for each of three microclimates within the District rate area. Variances are available for larger than normal landscaped areas, more people living in the home or special medical needs.

## Procedure

See IRWD Rules and Regulations, Section 12.6

## 3. Grounds for Variance

Proof acceptable to the District will be required for each ground(s) of variance.

#### a. Number of people residing in a residential dwelling unit.

Each additional person increases the base by 1.6 ccf/month (indoor usage factor x 0.8)

#### b. Landscape

Increased allocations shall be given for residential lot size beyond the standard base allocation lot size. It is the obligation of the customer to provide to the District acceptable documentation of the actual irrigated landscape area served.

#### c. Medical Needs

- Approval is contingent upon medical documentation.
- Increased allocation will be determined on a case by case basis and based on the type of medical need.

#### d. Licensed Care Facilities (in a residential dwelling unit)

- A current license from appropriate regulatory agency will be required.
- A licensed 24-hour care facility will be allocated increases based on the additional people per dwelling unit formula at 1.6 ccf per month per additional person.
- A licensed day care facility (not 24-hour) will be granted one ccf per additional person of the licensed 24-hour care facility.
- Additional allocation for medical reasons will be determined on a case by case basis.

#### e. Fire Control Zones

 Adjustments to allocations will be determined by the District based upon relevant factors such as area, slope, planting material, etc.

#### f. Commercial/Industrial/Public Authority

 Adjustments to the base allocation will be determined on a case by case basis. Relevant factors will include expansion of productive capacity, existing conservation practices that can be shown to have reduced water usage, severe economic hardship, etc.

#### g. New Account Establishment Variance

Landscape Accounts - will be placed on conservation base rate for the first six months.

<u>Commercial and Industrial Accounts</u> - will be placed on conservation base rate for the first six months.

## 4. Limitations

1

**a.** An approved variance will become effective on the date the request for variance is submitted to the District, but must be submitted within thirty (30) days of receipt of the bill.

**b.** Approvals are valid for a period specified by the District (one year or less), and must be resubmitted on or before the expiration date to remain in effect.

## 5. Effect of Increased Allocations

#### a. Residential:

Approved variances will extend each tier of the residential structure by a percentage.

#### b. Non-Residential:

Approved variances will extend each tier of the non-residential structure by a given percentage (or other method) determined on a case by case basis.

## **Pumping Surcharges**

#### 1. Potable Water Pumping Surcharges

A surcharge will be added to the commodity rate of those users who reside at higher elevations and cause the District to incur additional pumping costs to supply their water. The surcharge is based upon prevailing energy costs.

Zone Name	Surcharge/ccf	
Zone 4	\$ <del>0.17</del> 0.09	
Coast Zone 4	\$ <del>0.16</del> 0.22	
Zone 6	\$ <del>0.18</del> 0.23	
Zone 6A	\$ <del>0.25</del> 0.33	
Coast Zone 6	\$ <del>0.29</del> 0.34	
Zone 7	\$ <del>0.42</del> 0.47	
Zone 8	\$ <del>0.28</del> 0.37	
Zone 9	\$ <del>0.32</del> 0.44	
Lake ForestLos Alisos Zone 3	\$ <del>0.18</del> 0.23	

#### 2. Recycled Water Pumping Surcharges

1

A surcharge will be added to the commodity rate of those users who reside at higher elevations and cause the District to incur additional pumping costs to supply their water. The surcharge is based upon prevailing energy costs.

Zone Name	Surcharge/ccf	
Zone D	\$ <del>0.16</del> 0.21	
Zone D (Quail Hill Zone B)	\$ <del>0.16</del> 0.21	
Zone G	\$ <del>0.29</del> 0.28	
Zone H	\$ <del>0.42<u>0.40</u></del>	

## **Temporary Water Service Connection**

#### 1. Monthly Service Charge

See Chart C on page 4.

## 2. Commodity Charge

Wherever feasible, recycled water shall be used for temporary construction uses. The Commodity Charge shall be as follows:

Irvine Ranch Rate Area – Potable	\$ <del>1.88<u>2.27</u>/ccf</del>
Recycled – All rate areas	\$ <del>1.69<u>1.37</u>/ccf</del>
Former Orange Park Acres Rate Area – Potable	<del>\$ 1.95/ccf</del>
Los Alisos Rate Area– Potable	\$ <del>2.71<u>3.28</u>/ccf</del>

#### 3. Meter Deposit

I

A deposit equal to the replacement cost of the construction meter shall be collected at the time of service application. For FY <u>2014-152015-16</u>, this is estimated to be \$1,025.00. The deposit will be applied to the closing bill and any remaining amount refunded to the customer. Lost meters will result in forfeiture of deposit.

## 4. Materials for Repairing Damaged Construction Meters

	Cost
Eddy Valve (2")	\$ 200.00
Eddy Valve (3")	\$ 380.00
Meter, complete	\$ 1,012.00
Swivel Adapter	\$ 158.00
Register	\$ 113.00
Male Fitting	\$ 95.00
Female Attachment	\$ 158.00
Lock & Chain	\$ 30.00
Chain (per five-foot length)	\$ 11.00
Lock	\$ 15.00
Handle (main case)	\$ 323.00
Hydrant Collar	\$ 100.00
Rotor	\$ 94.00
Rotor Cap	\$ 27.00
Collar (with barrel lock)	\$ 106.00
Barrel Lock	\$ 6.00

Stores Clearing Labor & Overhead Meter Body only Meters

I

40% of total parts billed \$ 120.00 \$ 323.00 At cost

(1) Santiago rates migrating to IRWD rates

## **New Account Fees for Water Service**

This section is applicable to all requests for new or transferred service.

## 1. Charges

1

A fee of \$2025.00 shall be collected to establish a new account for water and sewer service, or to transfer an existing account to a new location. <u>July 2014, we increased the establishment fee from \$17.00 to \$20.00. We are now proposing another increase between \$22.00 and \$25.00.</u>

## 2. Residential Deposit

For residential customers, a deposit of \$50.00 may be required until a one year payment history is established.

## 3. Non-Residential Deposit

A deposit of \$100.00 is required until a one year payment history is established.

## Delinquency, Returned Check and Service Restoration Charges

#### 1. Delinquency Charges

All bills and charges for water, sewer and recycled water service shall be due and payable upon presentation and shall become delinquent twenty-five (25) calendar days thereafter. If payment is not made within twentyfive (25) calendar days after presentation, a late charge will be levied upon the unpaid balance as follows:

For residential and non-residential accounts with an unpaid balance of \$10 or more, a one-time charge of 10% of the unpaid balance plus 1.5% interest will be assessed, and each month thereafter the unpaid balance will be subject to an interest charge of 1.5%.

#### 2. Non-Sufficient Funds Checks

A \$20.00 service fee will be charged for each check returned from the bank for non-sufficient funds.

#### 3. Service Restoration Charges

(a) When service is discontinued because of delinquency in payment of a water, sewer, or recycled water bill, the service shall not be restored until all delinquent charges, late charges and interest charges, and a trip charge as specified in (b)(1) or (2), below, have been paid.

(b) When service is discontinued for any reason, including violation of the Rules and Regulations, service shall not be restored until a trip charge as specified in (1) or (2) below has been paid.

- (1) **Trip Charge During Normal Working Hours**: The trip charge applicable for work requested to be performed during normal working hours of the District will be \$70.00.
- (2) **Trip Charge After Normal Working Hours**: The trip charge applicable for work requested to be performed after normal working hours of the District will be \$95.00.

Section

I

# WastewaterSewage System Charges

# 2.1 Monthly WastewaterSewage Service Charges

Residential	
(a) Single Family and Multi-family Dwelling Units	
AVERAGE MONTHLY WATER USE <sup>1,2,3</sup>	SERVICE CHARGE PER MONTH
Over 1000 cubic feet	<ul> <li>100% rate = \$ 20.5024.05 per unit</li> </ul>
(10 ccf)	
501-1000 cubic feet	• 90% rate = $\frac{18.4521.85}{21.85}$ per unit
(5.01-10.0 ccf)	75% rota $-$ \$ 15 4019 55 per unit
0-500 cubic feet (0-5.0 ccf)	• 75% rate = \$ <del>15.4018.55</del> per unit
	lowest three water meter readings during the twelve month period ending
(2) To qualify for the reduced rates a customer must have usage	ge history for a full calendar year.
price structure contained herein includes considerations of ave	ormal turnover of occupants in an existing multiple dwelling unit. The erage vacancy rates. the non-residential metered rate, with appropriate allowance for landscape
(be) Single or Multiple Family Dwelling UnitsCollection Service	
	SERVICE CHARGE PER MONTH
(1) Portola Hills/Trabuco Canyon (12) Collection charge in Neuropt Capact (courses 10.0 cm	\$ 20.50 per unit     7 20 85 per unit
(12) Collection charge in Newport Coast (assumes 10.0 ccf)	• \$ 7. <del>20</del> <u>85</u> per unit
Non <del>ON-RESIDENTIAL – CLASS Il</del> esidential	
Quantity charges are based on the supposition that 90 percent (90%) of n of landscape irrigation or consumptive usage, some non-residential users wastewater system. Those users may, upon request to the District, be pe sewer determined by means acceptable to the District. <u>Upon request by service charge may be applied.</u>	may discharge substantially less of their metered water into the rmitted to have the amount of water being discharged into the
(a) Shall apply to all commercial, industrial and institutional users	SERVICE AND QUANTITY CHARGE PER MONTH
whose consumption is equal to or less than an average of 10 ccf per	
month <sup>1</sup> .	• Service charge - \$ <u>20.5024.05</u>
	<ul> <li>Quantity charge beyond 10 ccf - \$2.3556/ccf</li> </ul>
<ol> <li>To qualify for this rate, a customer usage history, based up calendar year.</li> </ol>	oon actual water meter readings <u>, ie can</u> not <u>be g</u> reater than 120 ccf in a full
(b) Shall apply to all commercial, industrial and institutional users whose consumption is in excess of 10 ccf per month.	SERVICE /QUANTITY/COMMODITY CHARGE PER MONTH
	Service charge - \$20.5024.05
	<ul> <li>Quantity charge beyond 10 ccf - \$2.3556/ccf = \$2.465</li> <li>Industrial Waste Charge - \$0.415125/ccf</li> </ul>
- (c) Portola Hills customers	SERVICE AND QUANTITY CHARGE PER MONTH
	Service charge - \$20.50
	Quantity charge beyond 10 ccf - \$2.35/ccf

## 2.2 Non-Residential Class | WastewaterSewage

This section shall be applicable to non-residential and Class I customers who discharge extra-strength wastewatersewage into the wastewatersewageer collection system, or discharge or have the potential to discharge constituents subject to federal or state standards and local discharge limitations.

## <u>11.-Discharge Limits</u>

The limits in this table are local limits. Customers subject to federal categorical pretreatment standards may be required to meet more stringent limits.

#### 2. Appeals to the Board of Directors

Appeal fee - \$500

#### 3. Charges and FeesAlternative Service Charges

At the sole discretion of the District, users may request the application of an Alternative Service Charge for use. The Alternative Service Charge shall be based on measured quantity and quality of water being discharged to the sewer from the user's facility by a means acceptable to the District. The Alternative Service Charge for use shall be computed by the following formula:

Basic Service and Quality Charge

The Class I charge for use shall be computed by the following formula:

Charge for use = VRv + BRb + SRs

Where V = Total volume of flow in hundred cubic feet.

- B = Total discharge of biochemical oxygen demand (BOD) in pounds.
- S = Total discharge of suspended solids (SS) in pounds
- Rv = \$1.359.479 per hundred cubic feet
- Rb = \$0.379\_412 per pound of BOD
- Rs = \$0.330-359 per pound of SS

#### 24. Fees for Noncompliance with Permit Conditions

a. Minor Violation

Condition where the limitation is less than the violation and the violation is less than the technical review criterion.

Fee per violation - \$350

## b. Significant Noncompliance or Significant Violation

Condition where the violation is greater than the technical review criterion or qualifies under the definition of significant noncompliance.

Fee per violation - \$550

## c. Batch Dump or Slug Load

Fee per violation - \$550

## d. Probation Orders

Enforcement Compliance Schedule Agreements and subsequent two year probation, and Regulatory Compliance Schedule Agreements.

Fee per violation - \$550

e. Appeals to the Board of Directors

Appeal fee - \$500

## -<u>3.e.</u> Fats, Oils, and Grease (FOG) Control Programs Fees

FOG Binder:

The FOG Program Binder must be available during an inspection. Failure to locate the binder during an inspection, whether misplaced or lost, will trigger the issuance of a new FOG Binder. The \$50.00 replacement cost will be billed to the Food Service Establishment (FSE) at the time of replacement.

## **Permitting Fees:**

#### A FOG Wastewater Discharge Permit of two-year duration is \$200.00.

#### Service Call and Follow Up Inspection Fees:

The General Non-Compliance Fee for District follow-up activities due to permit, ordinance, or regulatory non-compliance is \$100.00 per event.

#### Significant Non-Compliance Fees:

I

A condition where the violation continues after 45 days of notification to the FSE, the fee is \$550.00 per violation and \$550.00 every 45 days thereafter.

Special Purpose Discharges

I

#### 4. Special Purpose Discharger Service Charges

Special Purpose Discharge Service Fees shall be applicable to those customers who have been required by the District to obtain a Special Purpose Discharge Permit issued jointly by the District and Orange County Sanitation District (OCSD). This section shall be applicable to those customers who have been required by the District to obtain a Special Purpose Discharge Permit. -Sewage service charges will be based on reported and verified monthly flow to sewer.

#### Sewage Service Charges:

——Flow Service Charge: up to \$1,347.15 per Million Gallons

#### 5. Discharge Limits

\_\_\_\_

1

The limits in this table are local limits. Customers subject to federal categorical pretreatment standards may be required to meet more stringent limits.

<b>Constituent</b>	Concentration Limit in mg/L	
Arsenic	<u>2.00</u>	
<u>Cadmium</u>	<u>1.00</u>	
<u>Chromium</u>	<u>2.00</u>	
<u>Copper</u>	<u>3.00</u>	
<u>Lead</u>	<u>2.00</u>	
Mercury	<u>0.03</u>	
<u>Nickel</u>	<u>10.00</u>	
<u>Silver</u>	<u>5.00</u>	
Zinc	<u>10.00</u>	
<u>Cyanide (Total)</u>	<u>5.00</u>	
<u>Cyanide (Amenable)</u>	<u>1.00</u>	
Polychlorinated Biphenyls	<u>0.01</u>	
Pesticides	<u>0.01</u>	
Total Toxic Organics	<u>0.58</u>	
<u>Sulfide (Total)</u>	<u>5.00</u>	
Sulfide (Dissolved)	<u>0.50</u>	
Oil and grease of mineral	<u>100.00</u>	
or petroleum origin		

Section

## Water Connection Fees

#### Residential

	IMPROVEMENT <u>DISTRICT</u>	0-5.8 <u>DUs/acre</u>	5.9-10.8 <u>DUs/acre</u>	10.9-25.8 <u>DUs/acre</u>	25.9-40.0 <u>DUs/acre</u>
Connection Fees Per Dwelling Unit	101*	\$3,557	\$3,138	\$2,658	\$2,245
	112	\$1,330	\$1,330	\$1,330	\$1,330
	113	\$2,472	\$2,472	\$2,472	\$2,472
development shall be gross	125	\$2,538	\$2,538	\$2,538	\$2,538
acres excluding private parks.	153	\$1,864	\$1,864	\$1,864	\$1,864
	153 PA 30	\$3,482	\$3,482	\$3,482	\$3,482
	185	\$1,580	\$1,580	\$1,580	\$1,580
	188	\$1,421	\$1,421	\$1,421	\$1,421
	All others*				

#### Commercial, Industrial and Public Authority - Office Building

	IMPROVEMENT			
	DISTRICT	<u>Commercial</u>	Industrial	Public Authority
Connection Fees Per Gross Acre	101*	\$19,738	\$30,062	\$19,738
	112	\$8,645	\$8,645	\$8,645
	113	\$18,052	\$0	\$9,026
	125	\$12,586	\$17,867	\$12,586
	153	\$9,793	\$13,901	\$9,793
	PA 30	\$17,280	\$24,530	\$17,280
	185	\$7,381	\$7,381	\$7,381
	188	\$5,608	\$5,608	\$5,608
	All others*			

#### Parks, Churches and Commercial Recreational Facilities

	IMPROVEMENT <u>DISTRICT</u>	Indoor <u>Water Use</u>	Outdoor <sup>(1)</sup> Water Use
Connection Fees Per Fixture Unit	101*	\$61.82	\$217.53
(1) As calculated per UPC as revised.	125	\$41.83	\$146.62
	153	\$32.59	\$114.23
	PA 30	\$57.47	\$201.44
	185	\$42.46	\$149.13
	188	\$28.02	\$98.58
	All others*		

\*Connection fees will be set by the Board of Directors upon request for initial service for each such improvement district.

#### Schools (Public and Private)

I

,	IMPROVEMENT <u>DISTRICT</u>	Primary & <u>Intermediate</u>	Secondary	Primary Intermediate & <u>Secondary</u>
Connection Fees Per	101*	\$4,871	\$6,533	\$209
100 Students Average Daily Attendance	125	\$3,290	\$4,417	\$147
	153	\$2,563	\$3,441	\$115
<sup>(2)</sup> Minimum required	PA 30	\$4,520	\$6,069	\$202
	185	\$3,203	\$4,490	\$144
	188	\$2,563	\$3,429	\$109

All others\*

\*Connection fees will be set by the Board of Directors upon request for initial service for each such improvement district.

#### High Volume User – Commercial and Industrial

I

This section shall apply to all non-residential applicants in addition to standard connection fees in all improvement districts.

Connection Fee Formula	Additional High Volume Water User Connection Fee =		
	[Est. GPD use – (no. acres x use factor*)] x \$1,111,657/cfs 646,320 gal/day/cfs		
*Non-Residential Water Use Factor	Land Use Category	Water Use Factors	
		(Gal/Acre/Day)	
	Commercial	2,000.00	
	Industrial	4,000.00	
	UCI	Special Contract	
Definitions	Commercial: Commercial development including retail and offices Industrial: Industrial development including manufacturing, research		
	and development, and distributorships		

## Service Installations by District

Customers may request the District to install, relocate or abandon domestic water, recycled water and fire protection service lines. To request an action listed above, the customer must submit a Quote Request Form for Service or Meter Modifications which can be obtained by contacting the District's Development Services. District staff will prepare a cost estimate for the requestor. When payment is received, a work order will be issued to District staff to begin coordination and installation.

The District reserves the right to decline a customer's request for service installations by District for any reason. In the event the District declines to perform service installations, the requester will need to submit design plans for review and approval through the District's Development Services. For further information, see the District's Development Services Procedural Guidelines and General Design Requirements document which can be found at www.irwd.com.

The District will not install sewer laterals. [KLB1]

#### [KLB2]

## Meter Installations by District

Customers may request the District to install or replace (downsize or upsize) domestic water or recycled water meters. To request an action listed above, the customer must submit a Quote Request Form for Service or Meter Modifications which can be obtained by contacting the District's Development Services. District staff will prepare a cost estimate for the requestor. When payment is received, a work order will be issued to District staff to begin coordination and installation. Meter installation and replacement charges are as follows:

Meter size	Cost*	Meter size	Cost*
<u>5/8" x 3/4" **</u>	<u>\$130.00**</u>	<u>2" Disc</u>	<u>\$ 750.00</u>
<u>3/"</u>	<u>\$200.00</u>	<u>2" Turbo</u>	<u>\$1,300.00</u>
<u>1"</u>	<u>\$250.00***</u>	<u>3" Turbo</u>	<u>\$1,500.00</u>
<u>1-1/2"</u>	<u>\$450.00</u>	<u>4" Turbo</u>	<u>\$2,800.00</u>

\* Prices shown are for standard meter installations only and do not include services, angle stops, meter boxes, meter box covers, vaults or meter box lids. Additional costs may apply. The customer will be responsible for any plumbing modifications downstream of the water meter.

\*\* Developer installed-Residential only.

\*\*\* When a customer requests a meter to be upsized from 5/8" x 3/4" to 1", additional parts and labor will be required to make the conversion. The cost for District staff to perform this work is \$2,000.00 and will be collected along with the standard 1" meter cost.

Costs for larger meters will be determined at the time of request from Purchasing Dept. Cost of meter includes the strainer if not already built-in to the meter.

#### Upsizing and Downsizing of Meter

- It is the customer's responsibility to make sure that any upsizing or downsizing of the meter will not have any adverse effects to the customer's system as it relates to water pressure, fire protection or ability to successfully serve the demand of the home or business. The District may require OCFA approval of any modifications and/or a signed waiver form provided by the customer.
- 2. Any private-side (downstream of the water meter) modifications or repairs are the sole responsibility of the customer.
- 3. If for whatever reason the customer chooses to change back to their original sized meter, all installation costs would once again apply.

29

<u>A Quote Request Form for Service or Meter Modifications can be obtained at the District's Development</u> Services Counter.

Effective 11/11/2014

#### Plan Check and Inspection Fees

Plan check and inspection fees for water systems shall be calculated as 8% of the bondable cost for the off-site, public, potable or recycled water system or a fixed fee as described below:

1.	Installation of a 1" or 2 " service	\$400.00
2.	Removal of a 1" or 2" service	\$400.00
3.	Installation of a 4" or larger service	\$700.00
4.	Installation or replacement of Fire DDCA	\$500.00

A non-refundable deposit of 5% of the estimated cost of the public potable or recycled water system is required with the submittal of the first plan check to cover the costs of plan checking. The total fee is due and payable prior to final plan approval.

#### Interim Water Service Charge - New Developments

A one-time charge of \$35.10 per connection to each pad in a new tract and/or development will be made to builders and developers for unmetered water service available for that period of time after in-tract lines have been connected to the District's water system until the new customer begins metered water service.

Unmetered water service is not permitted for custom lots. Developers for custom lots will be required to apply for a domestic water construction meter prior to starting construction.

#### Service Installations by District

1. The District may install individual domestic or fire services upon request. The cost for each service will be based on an estimate prepared by District personnel. The requestor will provide a written request accompanied by a drawing to show the location of the proposed service. The District will provide an estimate to the requestor and when the check is received from the requestor the work order will be forwarded to the District crews for installation and coordination.

Meter installation charges are as follows: (customer provides the service and the meter box)

Meter size	Cost
<u>5/8" x ¾</u>	<u>\$130.00</u> *
<u>3/"</u> /4	\$200.00
1"	\$250.00
<del>1-1/2"</del>	\$450.00
2" Disc	\$750.00
2" Turbo	<u>\$1,300.00</u>
3" Turbo	<del>\$1,500.00</del>
4" Turbo	\$2,800.00

\*(Developer installed-Residential only)

Costs for larger meters will have to be determined at the time of request from Purchasing Dept. Cost of meter includes the strainer if not already built-in to the meter.

- 2. If a meter is downsized on a 2" or smaller service lateral there will be no additional charge or refund. If the meter is downsized from a 3" or larger meter, the charge will be based on the service installation charge less the salvage value of the materials recovered from the larger service. Customer will be responsible for any plumbing modifications downstream of the water meter.
- 3. If a meter is to be upsized from 5/8" X ¾" to 1", the angle stop will need to be replaced. The cost for District staff to do this work is \$2,000.00 and will be collected along with the standard 1" meter cost. Customer will be responsible for any plumbing modifications downstream of the water meter.

#### **Plan Check and Inspection Fees**

I

Plan check and inspection fees for water systems shall be calculated as 8% of the bondable cost for the off-site, public, potable or recycled water system or a fixed fee as described below:

Installation of a 1" or 2 " service	\$400.00
2. Removal of a 1" or 2" service	\$400.00
	\$700.00
3. Installation of a 4" or larger service	\$700.00
<ul> <li>4. Installation or replacement of Fire DDCA</li> </ul>	<del>\$500.00</del>

A non-refundable deposit of 5% of the estimated cost of the public potable or recycled water system is required with the submittal of the first plan check to cover the costs of plan checking. The total fee is due and payable prior to final plan approval.

#### Non-Digital Submittal Surcharge

1

A surcharge fee, calculated as 2% of the bondable cost for the potable or recycled water system will be charged for any plans not submitted with a digital format. The fee is due and payable prior to final approval of the plans.

#### Interim Water Service Charge - New Developments

A one-time charge of \$35.10 per connection to each pad in a new tract and/or development will be made to builders and developers for unmetered water service available for that period of time after in-tract lines have been connected to the District's water system until the new customer begins metered water service.

Unmetered water service is not permitted for custom lots. Developers for custom lots will be required to apply for a domestic water construction meter prior to starting construction.

## **Sewer Connection Fees**

#### Residential

	IMPROVEMENT <u>DISTRICT</u>	0-5.8 <u>DUs/acre</u>	5.9-10.8 <u>Dus/acre</u>	10.9-25.8 <u>Dus/acre</u>	25.9-40.0 <u>Dus/acre</u>
Connection Fees Per Dwelling Unit	1 (201)*	\$6,316	\$5,621	\$4,626	\$3,650
	212	\$3,470	\$3,470	\$3,470	\$3,470
	213	\$4,324	\$4,324	\$4,324	\$4,324
Total acreage for any given	240	\$3,484	\$3,484	\$3,484	\$3,484
development shall be gross	225	\$2,741	\$2,741	\$2,741	\$2,741
acres excluding private parks.	253	\$2,166	\$2,166	\$2,166	\$2,166
Parks.	253 PA 30	\$3,635	\$3,635	\$3,635	\$3,635
	256	\$24,868	\$24,868	\$24,868	\$24,868
	285	\$2,820	\$2,820	\$2,820	\$2,820
	288	\$2,436	\$2,436	\$2,436	\$2,436
	OPA1 (Ridgeline)	\$4,263	\$4,263	\$4,263	\$4,263
	All others*				

#### Commercial, Industrial and Public Authority – Office Building

	IMPROVEMENT	-		
	DISTRICT	<b>Commercial</b>	Industrial	Public Authority
Connection Fees Per Gross Acre	1 (201)*	\$35,397	\$61,757	\$35,397
	212	\$20,728	\$20,728	\$20,728
	213	\$25,761	\$0	\$13,320
	240	\$15,913	\$0	\$15,913
	225	\$13,398	\$15,849	\$9,551
	253	\$9,941	\$16,496	\$9,941
	253 PA 30	\$16,205	\$26,890	\$16,205
	285	\$5,643	\$5,643	\$5,643
	288	\$9,616	\$9,616	\$9,616
	All others*			

#### Parks, Churches and Commercial Recreational Facilities

	IMPROVEMENT	
	DISTRICT	Fee
Connection Fees Per Fixture Unit	1 (201)*	\$391.63
	240	\$236.74
	225	\$209.99
	253	\$155.80
	253 PA 30	\$253.99
	288	\$63.81
	All others*	

\*Connection fees will be set by the Board of Directors upon request for initial service for each such improvement district.

#### Schools (Public and Private)

I

IMPROVEMENT	Primary &	
DISTRICT	Intermediate	Secondary
1 (201)*	\$18,557	\$24,746
240	\$11,189	\$14,921
225	\$9,866	\$13,155
253	\$7,320	\$9,760
253 PA 30	\$11,933	\$15,911
288	\$3,072	\$4,093
All Others*		
	DISTRICT 1 (201)* 240 225 253 253 PA 30 288	DISTRICT         Intermediate           1 (201)*         \$18,557           240         \$11,189           225         \$9,866           253         \$7,320           253 PA 30         \$11,933           288         \$3,072

\*Connection fees will be set by the Board of Directors upon request for initial service for each such improvement district.

#### Former OCSD Irvine Business Complex – Non-Residential

		<u>Commercial/Industrial</u>	
	(1)	(2)	(3)
	Low Demand	Average Demand	High Demand
Connection Fees Per 1,000 Square Feet	\$244	\$1,505	\$3,567

(1) Low Demand connections are the following categories of users: Nurseries, Warehouses, Parking Structures, RV Storage, Churches, Truck Terminals, RV Parks, Lumber/Construction Yards, and other discharge whose flow is similar in volume to these listed categories.

- (2) Average Demand connections other than listed in Low or High Demand categories.
- (3) High Demand connections are the following categories of users: Restaurants, Supermarkets, Car Washes, Coin Laundries, Amusement Parks, Shopping Centers with Restaurants, Food Processing Facilities, Textile Manufacturers, and other discharges whose flow is similar in volume to these listed categories.

#### High Volume User - Commercial and Industrial

1

This section shall apply to all non-residential applicants for 2" and larger meters in addition to standard connection fees in all improvement districts.

Connection Fee Formula	Additional High Volume Sewer User Connection Fee =	
* Sewer GPD = 90% of water GPD	[Est. GPD use * - (no. acres x use factor**)] x \$16.16/Gal. of Sewer Flow	
**Non-Residential Sewage Flow Generators (Use Factors)	Land Use Category	Average Flows
	Commercial	1,300.00
	Industrial	2,600.00
	UCI	Special Contract
Definitions	<u>Commercial</u> : Commercial development including retail and offices <u>Industrial</u> : Industrial development including manufacturing, research and development and distributorships	

#### **Sewer Installation Charges**

- 1. A \$100 inspection fee will be charged for sewer laterals installed by the applicant, at no cost to the District, in accordance with District approved plans. The fee is to be paid prior to the approval of the plan for the sewer lateral.
- 2. The plan check and inspection fee for public sewer systems will be calculated as 10% of the bondable cost for the public sewer system or a fixed fee as described above. A non-refundable deposit of 5% of the estimated cost of the sewer system is required with the submittal of the first plan check. The total fee will be due and payable prior to final approval of the plans.

#### Non-Digital Submittal Surcharge

A surcharge fee, calculated as 2% of the bondable cost for the public sewer system will be charged for any plans not submitted with a digital format. The fee is due and payable prior to final approval of the plans.

#### **District Closed Circuit Television Inspection Charges**

#### Initial TV Inspection Fee

A fee of \$.60 per linear foot as measured from the center line of manholes will be charged for all 6-inch and larger sewer lines to be inspected by a closed circuit television camera. The District will furnish the special camera equipment and manpower to fulfill this inspection requirement. This fee is to be paid along with the other connection, meter, and inspection fees prior to the District signing developer's tract utility plans.

#### Reinspection

Fees for Reinspection by District TV Crew after corrective work is completed. Those portions of the pipeline system that have been corrected must be retelevised.

- District fees for retelevising corrective work will be a flat set-up fee of two hundred fifty dollars (\$250.00) plus \$.60 per foot of sewer line reinspected measured centerline to centerline of manholes.
- Payment for retelevising estimated inspection fees must be received by the District Engineering Inspection Division prior to scheduling the reinspection. Retelevising will not be done until the fees are paid.

## **Cancellation of District's TV Inspection**

If it is determined by either the Contractor or Developer that the job site will not be ready or accessible for the television inspection on the scheduled date, as notified, the Contractor shall notify the District Inspection Division of the necessary cancellation at least 24 hours in advance of the scheduled inspection to avoid being charged a cancellation fee.

- 1. If the District's television crew arrives at the job site and the work is not ready or accessible, the Contractor and owner will be billed for the cancellation fee of two hundred fifty dollars (\$250.00), payable to the District prior to the date of the rescheduled television inspection.
- 2. A rescheduled inspection is to be made through the District's project inspection division.

#### **Optional Developer TV Inspection**

If the Contractor or Owner desires to have a portion of, or the entire job, TV inspected for his convenience, he will be charged a fee of one hundred fifty dollars (\$150.00) plus \$.60 per foot of sewer line inspected measured centerline to centerline of manholes.

## Exhibit B: History of Revisions to Schedule of Rates and Charges

DATE				EFFECTIVE
<u>ADOPTED RE</u>	SOLUTION	REVISION		DATE
05 00 77	4077 40	Design 4070 40 0 4077 40		
05-23-77	1977-49	Rescind 1973-48 & 1977-42		~~~~
08-29-77	1977-71	Change in Connection Char	ges	09-01-77
02-27-78	1978-31	Rescind 1977-71	Discontinue Water &	
			Sewer Service	03-01-78
07-10-78	1978-135	Rescind 1978-31	Increase	07-10-78
08-28-78	1978-154	Rescind 1978-135	Increase Connection Fees	08-28-78
01-08-79	1979-02	Rescind 1978-154	Increase Water Commodity	
			Charges	01-08-79
06-25-79	1979-25	Rescind 1979-02	Increase Water & Sewer	
			Charges	07-01-79
07-30-79	1979-41	Rescind 1979-25	Increase Connection Fees	07-30-79
06-23-80	1980-28	Rescind 1979-41	Increase	07-01-80
08-25-80	1980-49	Rescind 1980-28	Increase Connection Fees	08-25-80
12-22-80	1980-77	Rescind 1980-49	Increase Wastewater	
			System Charges	01-01-81
06-15-81	1981-103	Rescind 1980-77	Increase	07-13-81
07-13-81	1981-132	Rescind 1981-103	Increase Connection Fees	07-13-81
06-28-82	1982-48	Rescind 1981-132	Increase Connection Fees	
00 10 01			& Water & Sewer Rates	07-01-82
09-27-82	1982-61	Rescind 1982-48	Delinquency Charges	10-01-82
11-22-82	1982-67	Rescind 1981-61	High-rise Connection Fees	12-01-82
06-27-83	1983-116	Rescind 1982-67	Increase	07-01-83
11-21-83	1983-137	Rescind 1983-116	Increase Dom. Water Rates	07 01 00
112100	1000 107		& Imply. Mod. Sewer Rates	01-01-84
12-12-83	1983-132	Rescind 1983-131	High-rise Connection	01-01-04
12-12-05	1905-152	Rescind 1905-151	Fees (Sewer)	01-01-84
04-23-84	1984-13	Rescind 1983-132	Untreated & Recycled	01-01-04
04-23-04	1904-13	Rescind 1905-152	•	
			Water For Ag Use Commodity	06-01-84
00.05.04	4004.00		Charges Increase	06-01-84
06-25-84	1984-22	Rescind 1984-13	Decrease Water & Sewer	
			Charges, Increase	07.04.04
00 40 04	4004.40	Design 1 400 4 00	Connection Fees	07-01-84
09-10-84	1984-43	Rescind 1984-22	Change Delinquency Charge	10-01-84
01-28-85	1985-2	Rescind 1984-43	Lower Sewer Rates	02-01-85
02-25-85	1985-7	Rescind 1985-2	High Volume Connection Fee	02-25-85
03-25-85	1985-31	Rescind 1985-7	Reduce Connection Fees	03-25-85
			I.D. 103 & 3(203)	
06-24-85	1985-37	Rescind 1985-31	Decrease Water & Sewer Chgs.	07-01-85
			Change Recycled Landscape	
			Charge	
12-16-85	1985-115	Rescind 1985-37	Decrease Sewer Charges	01-01-86
06-23-86	1986-28	Rescind 1985-115	Decrease Sewer Charges	07-01-86
03-23-87	1987-11	Rescind 1986-28	High Volume Connection Fees	04-01-87

Continued

I

DATE <u>ADOPTED R</u> I	ESOLUTION	REVISION		EFFECTIVE DATE
06-22-87	1987-27	Rescind 1987-11	Increase R-W; Nonpotable Ag	07-01-87
08-10-87	1987-44	Rescind 1987-27	Reduce Connection Fees I.D.'s	
			103,3(203), 102(120)121 &	
			106(160)161	07-10-87
09-28-87	1987-49	Rescind 1987-44	Industrial Waste Program	10-01-87
01-25-88	1988-18	Rescind 1987-49	Add Portola Hills Sewer Serf.	02-01-88
			Add Water Pumping Surcharge	
06-27-88	1988-61	Rescind 1988-18	Reduce Monthly Sewer Charge	07-01-88
08-22-88	1988-66	Rescind 1988-61	Adjust Connection Fees	08-23-88
06-26-89	1989-38	Rescind 1988-66	Reduce Monthly Sewer Charge	07-01-89
			Reduce Recycled Landscape	
			Increase Untreated and	
			Recycled Ag Rates	
08-28-89	1989-58	Rescind 1989-38	Adjust Connection Fees	08-28-89
06-26-90	1990-20	Rescind 1989-58	Reduce Monthly Sewer Charge	07-01-90
			Reduce Untreated and	
			Recycled Ag Rates	
07-23-90	1990-24	Rescind 1990-20	Adjust Connection Fees	07-23-90
01-28-91	1991-05	Rescind 1990-24	Eliminate High Rise and	
			Adjust Connection Fees	
			Add Excessive Use Surcharge	02-01-91
04-22-91	1991-09	Rescind 1991-05	Ascending Block Rate Structure	
			and Request for Variance	06-01-91
05-28-91	1991-13	Rescind 1991-9	Commodity Rates for Landscape	)
			Customers	06-01-91
06-10-91	1991-19	Rescind 1991-13	Commodity Rates for Ag.,	
			Untreated Landscape,	
			Portola Hills Sewer Rates	
			and Coastal Recycled Rates	07-01-91
07-12-91	1991-37	Rescind 1991-19	Adjust Connection Fees	07-12-91
10-28-81	1991-46	Rescind 1991-37	Increase Ag Water Rate	10-28-91
04-30-92	1992-12	Rescind 1991-46	Modify Ascending Block	
			Rate Structure	04-30-92
06-22-92	1992-22	Rescind 1991-13	Modify Ascending Block	
			Rate Structure	07-02-92
09-28-92	1992-40	Rescind 1992-22	Adjust Connection Fees	09-28-92
01-25-93	1993-3	Rescind 1992-40	Landscape Irrigation Rates	02-01-93
03-04-93	1993-8	Rescind 1993-3	Modify Ascending Block	
			Rate Structure	04-01-93
06-28-93	1993-22	Rescind 1993-8	Increase Water Rate and	
			Reduce Monthly Sewer Charge	07-01-93
07-28-93	1993-26	Rescind 1993-22	Decrease Water Rates	08-01-93
09-13-93	1993-29	Rescind 1993-26	Adjust Connection Fees	09-14-93

Continued

DATE <u>ADOPTED F</u>	RESOLUTION		REVISION	EFFECTIVE DATE
06-13-94	1994-10	Rescind 1993-29	Increase Water Rate	07-01-94
08-08-94	1994-18	Rescind 1993-10	Adjust Connection Fees	08-08-94
08-14-95	1995-20	Rescind 1994-18	Adjust Connection Fees	08-14-95
08-28-95	1995-24	Rescind 1995-20	Adjust Pumping Surcharges	10-01-95
09-25-95	1995-27	Rescind 1995-20	Adjust Connection Fees and	09-25-95
09-25-95	1995-27	Rescind 1995-24	Adjust Pumping Surcharges	11-01-95
10-23-95	1995-31	Rescind 1995-27	Adjust Pumping Surcharges	11-01-95
11-27-95	1995-35	Rescind 1995-31	Add Monthly Sewer Service Charge -	
			Newport Coast	12-01-95
01-08-96	1996-3	Rescind 1995-35	Adjust Connection Fees to I.D. 240	01-08-96
06-10-96	1996-19	Rescind 1996-3	Adjust Pumping Surcharges	
			Increase Nonpotable Water Charges and	
			Modify Ascending Block Rate Allocations	07-01-96
08-12-96	1996-27	Rescind 1996-19	Adjust Connection Fees	08-12-96
08-27-96	1996-28	Rescind 1996-27	Adjust Connection Fees to I.D.'s 140 & 240	08-27-96
09-23-96	1996-32	Rescind 1996-28	Adjust Water and Sewer Fixed Charges	09-23-96
10-14-96	1996-33	Rescind 1996-32	Adjust Sewer Service Charges for Non-	10-14-96
			Residential & Portola Hills	
06-30-97	1997-17	Rescind 1996-33	Modify Rates and Charges and Connection	06-30-97
			Fees	
10-01-97	1997-29	Rescind 1997-17	Modify Ascending Block Rate Structure	10-01-97
			Terminology	
06-08-98	1998-21	Rescind 1997-29	Miscellaneous Adjustments to Schedule of	07-01-98
			Rates and Charges	
08-24-98	1998-33	Rescind 1998-21	Adjust Connection Fees	08-24-98
06-28-99	1999-25	Rescind 1998-33	Adjustments to Schedule of Rates and	07-01-99
			Charges	
06-26-00	2000-18	Rescind 1999-25	Adjustments to Schedule of Rates and	07-01-00
			Charges	
07-24-00	2000-24	Rescind 2000-18	Adjustments to Schedule of Rates and	07-25-00
			Charges	
06-25-01	2001-24	Rescind 2000-24	Adjustments to Schedule of Rates and	07-01-01
			Charges	
06-24-02	2002-22	Rescind 2001-24	Adjustments to Schedule of Rates and	07-01-02
			Charges	
12-09-02	2002-47	Rescind 2002-22	Adjustments to Schedule of Rates and	12-09-02
			Charges	
03-10-03	2003-7	Rescind 2002-47	Adjustments to Schedule of Rates and	03-10-03
			Charges	
06-23-03	2003-20	Rescind 2003-7	Adjustments to Schedule of Rates and	07-01-03
			Charges	
09-08-03	2003-35	Rescind 2003-20	Adjustments to Schedule of Rates and	09-08-03
			Charges	
06-28-04	2004-25	Rescind 2003-35	Adjustments to Schedule of Rates and	07-01-04
			Charges	
07-12-04	2004-32	Rescind 2004-25	Adjustments to Schedule of Rates and	07-12-04
			Charges	
10-11-04	2004-51	Rescind 2004-32	Adjustments to Schedule of Rates and	10-11-04
			Charges	
06-27-05	2005-20	Rescind 2004-51	Adjustments to Schedule of Rates and	07-01-05
			Charges	

B-38

I

DATE <u>ADOPTED I</u>	RESOLUTION		REVISION	EFFECTIVE DATE
09-26-05	2005-31	Rescind 2005-20	Adjustments to Schedule of Rates and Charges	10-10-05
10-10-05	2005-35	Rescind 2005-31	Adjustments to Schedule of Rates and Charges	10-10-05
06-26-06	2006-20	Rescind 2005-35	Adjustments to Schedule of Rates and Charges	06-27-06
07-24-06	2006-27	Rescind 2006-20	Changes to Water & Sewer Connection Fees	07-24-06
06-25-07	2007-16	Partially Modifies 2006-27	Adjustments to Schedule of Rates and Charges	06-26-07
07-16-07	2007-21	Partially Modifies 2006-27	Changes to Water & Sewer Connection Fees	07-17-07
06-23-08	2008-36	Rescind 2007-21	Adjustments to Schedule of Rates and Charges	07-01-08
07-28-08	2008-45	Partially Modifies 2008-36	Changes to Water & Sewer Connection Fees	07-29-08
06-22-09	2009-20	2000 00	Adjustments to Schedule of Rates and Charges	06-23-09
07/27/09	2009-24	Partially Modifies 2009-20	Changes to Water & Sewer Connection Fees	07/28/09
06/28/10	2010-19	2009-20	Adjustments to Schedule of Rates and Charges	07/01/10
07/26/10	2010-22	Partially Modifies 2010-19	Changes to Water & Sewer Connection Fees	07/27/10
02/28/11	2011-3	Partially Modifies 2010-22	Changes to Sewer Connection Fees	03/01/11
06/27/11	2011-25	Rescind 2010-19	Adjustments to Schedule of Rates and Charges	07/01/11
07/25/11	2011-33	Rescind 2011-25	Changes to Water & Sewer Connection Fees	07/26/11
06/25/12	2012-26	Rescind 2011-25	Adjustments to Schedule of Rates and Charges	07/01/12
10/08/12	2012-41	Partially Modifies 2012-26	Changes to Water & Sewer Connection Fees	10/09/12
12/10/12	2012-57		Adjust Connection Fees to IDs 112 & 212	12/11/12
06/24/13	2013-21	Rescind 2012-26	Adjustments to Schedule of Rates and Charges	07/01/13
12/16/13	2013-60	Partially Modifies 2013-21	Changes to Water & Sewer Connection Fees	01/01/14
06/23/14	2014-32		Adjustments to Schedule of Rates and Charges	07/01/14
07/14/14	2014-33	Partially Modifies 2014-32	Changes to Water & Sewer Connection Fees	07/15/14
11/10/14	2014-51		Changes to the Rules and Regulations for Water, Sewer, Recycled Water, and Natural Treatment System Service	11/11/14

I

Pamela Beard Wheeler and James R. Wheeler 1000 Bristol Street N, 17-107 Newport Beach, CA 92660

June 1, 2015

IRWD P. O. Box 5149 Irvine, CA 92616

RE: Property at 3 North Cove, Irvine, CA. Account number <u>8900200000</u>. Meter number <u>67411027</u>.

We are IRWD customers and the owners of 3 North Cove, Irvine, CA. We received a "Notice of Proposed Water and Sewer Rate Change". While we understand that there is a water shortage we believe that we are being unfairly burdened by the IRWD.

In 2013, we removed the landscaping in our yard and in May of 2014, we replaced the landscaping with desert landscaping that uses very little water. Notwithstanding a water leak that we had in the summer of 2014, we have greatly reduced our water consumption voluntarily. Now we are being told that unless we reduce further we will pay higher rates.

고 옷 옷 가 ??

This smacks of government obtuseness. We did the right thing before anyone asked us to do that and now we are being punished with higher rates for doing it early instead of doing it now. In addition, it has come to our attention that the IRWD believes that our yard has approximately435 square feet of landscape. This is low by approximately four fold. Given that, even if we do not receive credit for our desert landscaping, we should have a higher starting allocation.

Please respond as soon as possible.

When responding to this letter, please use our mailing address, above, for all communication as the City of Irvine has multiple North Cove addresses.

Best regards,

Pam Wheeler

May 26, 2015

BOARD OF DIRECTORS IRWD PO Box 5149 Irvine, CA 92616

**Re: Proposed Fee Increases** 

Dear Board of Directors,

I normally do not get involved with giving feedback to proposed Water and Sewer Rate Changes. I do know you have a demanding job and it can be difficult (basically impossible) to satisfy everyone. But I thought I would give my two cents as I feel the proposed increase in rates is outrageous even given the desperate water climate we find ourselves in today.

Since you are a quasi-governmental agency and have a monopoly on our water services, I was wondering if you had investigated other ways of "cutting back" besides transferring the undue burden of record rate increases on the consumer? Some ideas:

- 1) I have been to your various office and service locations and it seems as if you have excessive office and facility space and it is not being used in the most efficient manner possible. Have you considered downsizing, subleasing, or an outright sale of some your properties in order to operate more efficiently? I am also aware of some excess land near your Michelson facility that could generate substantial income via a sale to the city (for park purposes) or a private developer.
- 2) Have you reviewed how much money is spent on consultants and looked into any ways on negotiating a better rate or cutting back on all but essential items?
- 3) Have you reviewed your staffing to determine if you are overstaffed or just "top heavy" and in need of cutbacks, hiring freeze, or re-assignments?

I would appreciate your discussing some of the options above (if you have not already placed them on the table) instead of hammering the consumer with this historic rate increase.

I appreciate your service and do hope you can find ways mitigate the proposed consumer fee increases by reevaluating operations to make sure you are operating at peak efficient performance.

Sincerely,

Jim Shute, 4 Trovita, Irvine, CA 92620 (949) 262-0084

**C-3** 

David Hsu 19 Sarteano Drive Newport Beach, California 92657

May 16, 2015

Board of Directors Irvine Ranch Water District (IRWD) PO Box 5149 Irvine, California 92616

Dear Board of Directors:

Thank you for your time in considering my letter. I understand that there are many difficult decisions to be made regarding our water resources, and I appreciate the very hard work you do to establish a fair and equitable system in light of our diminishing water supply.

I wish to bring to the Board's attention, the impact of the proposed changes for water service charges. During the last changes on July 1, 2014, IRWD changed the water service charge amongst the  $5/8 \times 3/4$ ", 3/4" and 1" disc meters. Previously, these three disc meters were the same price. As my home has a 1" disc meter, my water bill increased \$8.15 which was an approximately 25% increase.

I would like to point out that the vast majority of IRWD residential customers are tract homes (such as mine) and when we purchased our homes from the builder, we had no choice in the type of water meter installed. Indeed, at the time they were installed, there was no difference in charges between the 3/4" and 1" meter sizes. In fact, I had no idea what size water meter my home contained until my water bill increased 25% and I had to investigate.

I do not believe having a larger water meter has any effect on water conservation. Per my understanding, a larger water meter allows the recipient to have increase water flow *capacity*, but does not inherently cause the recipient to use any more water compared to other meter sizes. Indeed, this is the one charge, in which a customer is entirely helpless as there is nothing a customer can do short of re-plumbing the entire home in order to match a smaller disc meter.

I would like to respectfully request the Board consider returning to the prior system where  $5/8 \times 3/4$ ", 3/4" and 1" disc meters (the three most common disc meters for residential homes) are the same charge. I believe, discriminating amongst the three meter sizes, has absolutely no effect on encouraging customers to conserve water and effectively penalizes customers who had no input or choice in the meter sizes that were placed by the builders in their tract homes.

Again, I would like to thank the Board of Directors for their time and consideration. I understand you perform a thankless and overlooked service, but I certainly appreciate all that you do for us and our community.

Very Truly Yours,

David Hsu and Family

4972 Tamarack Way Irvine, CA 92612 May 19, 2014

IRWD P. O. Box 5149 Irvine, CA 92616

In Re: Proposed Rate Increases

I strongly oppose the proposed rate increases outlined in your recent letter.

For April 8, 2014, my water bill was \$36.03. The Low Volume Rate was .910 and the Conservation Base Rate was 1.27. The water service charge was \$9.85 and the Sewer Service Charge was \$16.55.

For April 30, 2015, the water bill was \$48.30, a 34% increase. The Low Volume Rate was .88 and the Conservation Base Rate was 1.34. The water service charge increased to \$11.55 and the Sewer Service Charge increased to 22.55.

The proposed increase in the Low Volume Rate is from .88 to \$1.11, an increase of 26%.

The proposed increase in the Conservation Base Rate is from 1.34 to 1.62, an increase of 21%.

The proposed sewer charge increase is 16%.

As a retiree, my annual increase was 2%. What profession increased their income to absorb increases of over 20%?

I make an effort to keep my water usage in the low volume, and I only move into the conservation rate in the periods of very hot weather. As a retiree, I have been very conscious of conserving water in order to keep my bill low. As rates have been increasing every year, it seems to be an effort in futility.

Again, I STRONGLY oppose these increases.

Una Demitie

Nona Demetre (Account #5597300000)

Charles Blach 19091 Beckwith Terrace Irvine, CA 92603

IRWD PO Box 5149 Irvine, CA 92616

May 14, 15

Statement of Protest: Account Number 9123400000

I am protesting the proposed new rates for water usage etc.

I live in a single family home, we use 3 of the 4 bathrooms every day.

We have a swimming pool which is 43' X 22' – the original request allocated the pool

As if it was regular landscaping – this is not fair and is totally inadequate; the water heats up during the day and cools down at night resulting in significant evaporation and requiring me to replace the evaporated water every day. I feel that I should receive and additional allocation of water so that I am not penalized for this problem caused by nature.

Sincerely Charles Blach

## Cheryl Clary - Re: Unconscionable billing by IRWD

From:	John Jaeger <spidermba@gmail.com></spidermba@gmail.com>
To:	IRWD Board <boardmail@irwd.com></boardmail@irwd.com>
Date:	5/20/2015 8:50 AM
Subject:	
CC:	Teri Sforza <tsforza@ocregister.com>, Mark Landsbaum OC Register <mlands< th=""></mlands<></tsforza@ocregister.com>

Low volume rate increased... again, this year 26.14%.

Base rate increased... again, this year 20.90%.

Wasteful rate increased ... again, this year 15.32%.

Year after year, you vote unanimously to hike rates, and increase the already obscene reserves of IRWD.

This just after the litigation against excessive water rates was upheld on appeal.

This from a bunch of cronies who conspire to resign before the end of your terms so your board can appoint a new crony, and keep out legitimate candidates for over 20 years - candidates who might have the public's best interests in mind, as you so clearly do not.

You are truly disgusting and unethical, all of you.

John Jaeger

On Thu, Mar 26, 2015 at 8:12 PM, John Jaeger <<u>spidermba@gmail.com</u>> wrote: Dear IRWD:

There is something seriously wrong with a utility which charges six times as much for nebulous "service charges" as for the commodity itself.

My March 15 water bill is \$4.40. My water service charge of \$9.80, however, is more than double the cost of water. Adding insult to injury, the sewer charge is double the water service charge, or \$17.22. These charges bear no resemblance to the actual cost to provide them. This violates the spirit if not the letter of Proposition 219.

ε,

When it comes to raising our rates, you pretty much dance to the tune of district employees, not the public which so injudiciously elected you on the basis of your "experience." Your ongoing, long-term practice of premature resignations and board member replacement appointments is unethical if it is not illegal. Decades have passed without a single new board member outside of those you board members have hand-picked. Yours is truly a fiefdom.

John Jaeger, MBA Irvine

# RECEIVED

5-21-15

## JUN 04 2015

#### FINANCE

# **IRVINE RANCH WATER DISTRICT**

To: Invine Ranch Water District Board of Directors,

As a current customer of the IRWD I am in receipt of the Board of Director's proposed water and sewer rate changes for 2015-2016 in response to Governor Brown's 25% water reduction mandate. The board is proposing a tier rate structure. I am speculating this tier structure is designed to encourage water conservation by rewarding customers who reduce their water consumption and penalize those customers who exceed allocation levels. My concerns are that this plan when implemented will have the same flaws and lack of logic and common sense application as is evident in the current plan.

I have resided at 12 Evening Shadow, Irvine, CA 92603 for the last 13 months. During this time I have removed all of the soft landscape and replaced with hardscape with no water needed. I have low flow toilets in both bathrooms and completely eliminated the use of a kitchen dishwasher and do my laundry once a week with two full loads. I run my shower only to rinse off and do not allow faucets to run when brushing teeth or shaving. My water conserving activities have resulted in a significant reducing of water usage and well below my allocation levels as evident by my last 4 month of bills for 2015. The reduction was accomplished voluntarily on my part over the 13 months I have lived at 12 Evening Shadow and not due to any government mandate. Not only have my reduction efforts not been rewarded but the IRWD has penalized me by charging me fees higher than neighbors in my community who in some months have used 3 times more water than me and been charged less! Where is the logic and common sense in this situation?

I have included neighborhood bills for the last 4 months. This neighbor lives only 145 steps from my the same main water line, same sewage line and same floor plan. I have always home, shares believed performance recognized repeats itself. I ask myself why should I make the sacrifices I do and the IRWD doesn't recognize my efforts and charges me more for less.

Mine
1496 gallons \$30.69
1496 gallons \$30.69
748 gallons \$33.95
1496 gallons \$32.76

How does the IRWD justify charging a customer who uses 3x less water as evident in March's figures more in fees? What incentive is there to conserve when it is not reflected in your flawed billing structure? Logic and common sense tells you that for a system to work the customers that comply should be rewarded and those customers who fail to comply are penalized.

The Board's response and plan to correct this flaw in your future billing structure would be greatly (949) 387-94 R appreciated. Thanking you in advance, Greg Pecca.

June 22, 2015 Prepared and Submitted by: L. Bonkowski Approved by: P. Cook

5 i

## CONSENT CALENDAR

## MINUTES OF BOARD MEETING

## SUMMARY:

Provided are the minutes of the June 8, 2015 Regular Board Meeting minutes for approval.

FISCAL IMPACTS:

None.

## ENVIRONMENTAL COMPLIANCE:

Not applicable.

#### **COMMITTEE STATUS:**

Not applicable.

## **RECOMMENDATION:**

THAT THE MINUTES OF THE JUNE 8, 2015 REGULAR BOARD MEETING AS PRESENTED.

#### LIST OF EXHIBITS:

Exhibit "A" – Minutes

## EXHIBIT "A"

## MINUTES OF REGULAR MEETING – JUNE 8, 2015

The regular meeting of the Board of Directors of the Irvine Ranch Water District (IRWD) was called to order at 5:00 p.m. by President LaMar on June 8, 2015 in the District office, 15600 Sand Canyon Avenue, Irvine, California.

Directors Present: Withers, Matheis, Reinhart (arrived at 6:45 p.m.), LaMar and Swan.

Directors Absent: None.

Also Present: General Manager Cook, Executive Director of Engineering and Water Quality Burton, Executive Director of Water Policy Weghorst, Executive Director of Operations Sheilds, Director of Human Resources Roney, Director of Water Resources Sanchez, Director of Treasury and Risk Management Jacobson, Legal Counsel Arneson, Secretary Bonkowski, Ms. Christine Compton, Mr. Christopher Smithson, Mr. Mike Hoolihan, Mr. Matt Veeh, Mr. Jim Reed, Mr. Bruce Newell, Ms. Amy McNulty, Mr. Roy Herndon, Mr. Chris Olsen and other members of the public and staff.

Written and Oral Communications: None.

Items too late to be agendized: None.

## PRESENTATIONS

## SCIENCE FAIR WINNERS

Ms. Cheryl Kelly presented awards to local students for their water-related projects entered in the Irvine Unified School District Science Fair.

8 2

## MID-BASIN INJECTION DEMONSTRATION PROJECT OVERVIEW

Mr. Chris Olson from the Orange County Water District provided an overview of the Mid-Basin Injection Demonstration Project.

## WORKSHOP

## FISCAL YEAR 2015-16 CAPITAL BUDGET

Using a PowerPoint presentation, Mr. Erik Akiyoshi said that in the current fiscal year, FY 2014-15, budgeted expenditures were originally estimated at \$153.7 million, however, actual expenditures are projected at approximately \$141.4 million (equating to 92% of projected expenditures) through the end of the current fiscal year.

Mr. Akiyoshi reviewed the top 10 budgeted versus projected expenditures including the following budgeted expenditures: Michelson Water Recycling Solids Handling (\$53.9 million [M]); Baker Water Treatment Plant (\$38.7M); Development – Planning Area 51 (Green Park Neighborhoods) (\$8.6M); Business Software (CC&B and Enterprise Asset Management( (\$7.4M); Development – Planning Area 1`8 (Hidden Canyon)(\$4.3M); Orange Park Acres Well (\$3.5M); Orange County

Sanitation District/Capital Outlay Revolving Fund and Equity Adjustment (\$2.7M); Peters Canyon Water Capture (\$2.6M); Water Banking (\$2.4M); and Santiago Canyon Domestic Water Improvements (\$2.1M).

Mr. Akiyoshi compared the FY 2014-15 development activity versus the projected FY 2015-16 development activity and said that the projected releases will be similar to FY 2014-15 with development continuing in Orchard Hills, Portola Springs, Stonegate, Cypress Village, Great Park Neighborhoods (District 1), Baker Ranch and Hidden Canyon.

Mr. Akiyoshi reviewed the three projects which were changed from the Engineering and Operations Committee on May 19, 2015; the FY 2015-16 projected expenditures; the top 10 project groups, the capital budget funding sources; the capital program summary, proposed increased to the Long-Term Capital Program, and flagged projects. Director Swan asked that an item be submitted to the Finance and Personnel Committee meeting relative to Long Term Capital Program. Additionally, he asked that all wells outside IRWD be included in the "flagged projects" list.

Director Withers reported that this item was reviewed and approved by the Engineering and Operations Committee on May 19, 2015. On <u>MOTION</u> by Withers, seconded and carried (4-0) (Withers, Matheis, Swan, LaMar voting aye and Reinhart absent), THE BOARD ADOPTED THE FOLLOWING RESOLUTION BY TITLE:

## RESOLUTION NO. 2015 - 13

## RESOLUTION OF THE BOARD OF DIRECTORS OF IRVINE RANCH WATER DISTRICT, ORANGE COUNTY CALIFORNIA, APPROVING THE DISTRICT'S CAPITAL BUDGET FOR FISCAL YEAR 2015-16

## **CONSENT CALENDAR**

Director Swan asked that item No. 8, PROPOSED SALARY GRADE CHANGES FOR FY 2015-16, be pulled from the Consent Calendar for discussion. There being no objections, this item was moved to the Action Calendar. On <u>MOTION</u> by Withers, seconded and carried, (4-0) (Withers, Matheis, Swan, LaMar voting aye and Reinhart absent), CONSENT CALENDAR ITEMS 6, 7, AND 9 THROUGH 12 WERE APPROVED AS FOLLOWS:

## 6. MINUTES OF REGULAR BOARD MEETING

Recommendation: That the minutes of the May 26, 2015 Regular Board meeting be approved as presented.

## 7. <u>RATIFY/APPROVE BOARD OF DIRECTORS' ATTENDANCE AT MEETINGS AND</u> <u>EVENTS</u>

Recommendation: That the Board ratify/approve meetings and events for Steven LaMar, Mary Aileen Matheis and Douglas Reinhart.

## CONSENT CALENDAR (CONTINUED)

## 9. <u>BAKER PIPELINE CATHODIC PROTECTION SYSTEM UPGRADES PROJECT</u> <u>FINAL ACCEPTANCE</u>

Recommendation: That the Board accept construction of the Baker Pipeline Cathodic Protection System Upgrades, project 11802 (5530); authorize the General Manager to file a Notice of Completion; and authorize the payment of the retention 35 days after the date of recording the Notice of Completion.

## 10. <u>BUREAU OF RECLAMATION WATERSMART DROUGHT RESILIENCY</u> <u>PROJECT GRANT APPLICATION</u>

Recommendation: That the Board adopt the following resolution by title authorizing submission of grant application for the Irvine Lake North Pipeline Conversion project to the Department of the Interior, Bureau of Reclamation, Policy and Administration.

## RESOLUTION NO. 2015-14

## RESOLUTION OF THE BOARD OF DIRECTORS OF IRVINE RANCH WATER DISTRICT AUTHORIZING SUBMISSION OF A GRANT APPLICATION FOR THE IRVINE LAKE PIPELINE CONVERSION PROJECT TO THE DEPARTMENT OF THE INTERIOR, BUREAU OF RECLAMATION POLICY AND ADMINISTRATION

## 11. <u>2015 LEGISLATIVE UPDATE</u>

Recommendation: That the Board adopt a "CONCERNED" position on AB 1390 (Alejo) and SB 225 (Pavley) and authorize staff to engage with stakeholders to protect IRWD's interests related to groundwater adjudications.

## 12. <u>2014-2015 ORANGE COUNTY GRAND JURY REPORT RESPONSE</u>

Recommendation: That the Board agree with Finding F.4 contained in the 2014-2015 Orange County Grand Jury Report—"*Increasing Water Recycling: A Win-Winfor Orange County*" and authorize the General Manager to notify the presiding judge in writing of the Board's agreement.

## ACTION CALENDAR

## PROPOSED SALARY GRADE CHANGES FOR FY 2015-16

In response to Director Swan's inquiry relative to the monetary impact of the changes imposed in the FY 2015-16 operating budget for staffing, General Manager Cook provided him with the increased annual cost of \$47,400. There being no further comments, on <u>MOTION</u> by Withers, seconded and carried, (4-0) (Withers, Matheis, Swan, LaMar voting aye and Reinhart absent), THE BOARD APPROVED THE PROPOSED CHANGES IN THE DISTRICT'S BUDGETED

## SALARY POSITIONS AS OUTLINED IN THE OPERATING BUDGET ADOPTED BY THE BOARD ON MAY 26, 2015; APPROVED THE REVISED SALARY GRADE SCHEDULE AS OUTLINED IN EXHIBIT "A" EFFECTIVE WITH THE APPROVED FY 2015-16 OPERATING BUDGET ON JULY 1, 2015; AND ADOPTED THE FOLLOWING RESOLUTION BY TITLE:

## RESOLUTION NO. 2015-15

## RESOLUTION OF THE BOARD OF DIRECTORS OF THE IRVINE RANCH WATER DISTRICT RESCINDING RESOLUTION NO. 2015-8 AND ESTABLISHING A REVISED SCHEDULE OF POSITIONS AND SALARY RATE RANGES

## COST OF SERVICE STUDY AND POLICY CONSIDERATIONS

General Manager Cook reported that the District's consultant, Carollo Engineering, Inc., in consultation with staff and legal counsel, has developed the Cost of Service Study. Mr. Cook said that Carollo presented a draft of the Study to the IRWD Board at its meeting on May 26, 2015 and the Boards' comments have been incorporated into this report.

Mr. Christopher Smithson reported that the purpose of the Cost of Service Study is to evaluate the District's rate-setting processes and consider rate structure design components. The objectives of the District's rate structure are to provide water, sewer, and recycled service at rates that are fair and equitable; charge rates that are consistent with industry accepted cost of service principles that satisfy future revenue requirements and that meet all state law requirements (including Proposition 218); and provide these services while fairly and equitably allocating costs appropriately to those customers benefitting from them.

Director Swan reported that this item was reviewed by the Finance and Personnel Committee on December 9, 2014; January 13, 2015; and February 21, 2015 and by the Board on May 26, 2015. President LaMar said that the report was excellent and complimented staff and the consultant on their efforts. On <u>MOTION</u> by Swan, seconded and carried (4-0) (Withers, Matheis, Swan, LaMar voting aye and Reinhart absent), THE BOARD ADOPTED THE FOLLOWING RESOLUTION BY TITLE SUBJECT TO NON-SUBSTANTIVE CHANGES ON THE COST OF SERVICE STUDY:

## <u>RESOLUTION NO. 2015 – 16</u>

## RESOLUTION OF THE BOARD OF DIRECTORS OF THE IRVINE RANCH WATER DISTRICT RECEIVING THE DISTRICT'S COST OF SERVICE STUDY

## WATERSMART SOFTWARE VARIANCE NO. 2

Ms. Amy McNulty reported that the District's WaterSmart Program, developed and administered by WaterSmart Software Inc., provides enhanced water use information to over-allocation residential and commercial, industrial, and institutional (CII) customers separately from their water bills. Ms. McNulty said that this program is an effective tool that promotes water use efficiency and provides rate support outreach to customers. Ms. McNulty said that of the District's total recipient list of over 14,481 over-allocation customers, 11,523 single-family homes receive monthly electronic reports and an additional 2,958 receive hard copy reports through direct mail. Customers who receive hard copy reports through direct mail are encouraged to sign up for the monthly electronic water reports as well as to schedule a home site survey with IRWD staff.

Ms. McNulty said that the existing agreement with WaterSmart Software expires on June 30, 2015 and that Variance No. 2 would continue and expand the program as part of the District's planned drought response plan to meet its 16 percent state-mandated potable use reduction target by February 2016. She said that the expanded program would provide funding for up to 22,000 over-allocation accounts to receive home water reports. An open enrollment feature will be added to allow single-family residence and condominium customers to opt in at any time. This will enable customers to sign up for the reports and for staff to enroll customers during home site surveys.

The proposed Variance No. 2 will also expand the program to include the development and implementation of custom water use portals for up to 6,000 commercial, industrial, and institutional (CII) customer accounts. This expansion will provide access to water usage data by CII building engineers, facility managers and sustainability managers who otherwise often experience a time delay waiting for the data from their accounts payable departments. The CII portal will provide a tool for this customer class to more closely monitor and manage water use at their facilities.

Director Matheis reported that this item was reviewed and approved by the Water Resources Policy and Communications Committee on June 4, 2015. Director Swan asked staff to look for alternatives next year for a more cost effective approach. Director Withers said he would abstain himself from voting on this item due to a potential conflict of interest with a client. Following discussion, on <u>MOTION</u> by Matheis, seconded and carried, (3-0-1) (Matheis, Swan, LaMar voting aye, Reinhart absent and Withers abstaining), THE BOARD AUTHORIZED THE GENERAL MANAGER TO EXECUTE VARIANCE NO. 2 TO THE PROFESSIONAL SERVICES AGREEMENT BETWEEN IRWD AND WATERSMART SOFTWARE INC. IN THE AMOUNT OF \$215,693.

## WATER CONSERVATION PARTICIPATION AGREEMENT

General Manager Cook reported that Tactical Incentives are one of the key elements of IRWD's Water Use Efficiency Program and are cost-effective financial incentives to supplement existing regional rebate programs administered by either Metropolitan Water District of Southern California and/or MWDOC. The incentives are based on IRWD's calculated avoided costs resulting from the installation of the various conservation devices. A new umbrella agreement with MWDOC has been prepared to provide incentives for specified devices and programs for FY 2015-16. Staff has reviewed the water savings and necessary funding levels for the various devices and is proposing a total of \$1,060,000 in total incentive funding of which \$610,000 would be allocated to residential programs and \$450,000 to commercial programs. Following discussion, on <u>MOTION</u> by Matheis, seconded and carried, (4-0) (Withers, Matheis, Swan, LaMar voting aye and Reinhart absent) THE BOARD AUTHORIZED THE GENERAL MANAGER TO EXECUTE THE WATER CONSERVATION PARTICIPATION AGREEMENT BETWEEN THE MUNICIPAL WATER DISTRICT OF ORANGE COUNTY AND IRVINE RANCH WATER DISTRICT, SUBJECT TO NON-SUBSTANTIVE

# CHANGES, FOR SPECIFIED REBATE PROGRAMS WITH \$1,060,000 IN FUNDING FOR FY 2015-16.

## OTHER BUSINESS

## GENERAL MANAGER'S REPORT

General Manager Cook reported on the well-attended RightScape workshop last week which provided residents with information on the most productive and water-saving tools for gardens.

Mr. Cook reported that last week, he, along with staff, met with OCSD staff relative to a number of outstanding issues including flows outside the Irvine Business Complex, permits, and a lease extension for biosolids.

## DIRECTORS' COMMENTS

Director Swan reported on his attendance at a Central and West Basin meeting, a Newport Chamber of Commerce meeting, a monthly WACO meeting, and a Southern California Dialogue meeting. He further commented on his attendance at a MWDOC's planning meeting where a discussion was held on MWD's incentives for rebates and noted he did not agree with its modifications relative to corporate accounts.

Director Matheis reported on her attendance at a South Orange County Watershed Executive Committee Meeting. She further reported on Senator Feinstein's newspaper article in the Los Angeles Times that reported the senator will be introducing another bill to provide more water to urban and rural areas which is affected by the drought. She further asked staff to keep abreast of the City of Lake Forest's request for recycled water for use at its lakes which General Manager Cook said is currently being discussed.

Director LaMar said he attended a COAST meeting at the Orange County Fire Department where camera installations in the Santiago Canyon areas for early fire detection was discussed. He further said he attended a monthly WACO meeting.

IRWD's consultant Mr. Bruce Newell and Mr. Jim reported reported on the meetings they attended on behalf of the District.

## RECESS AND RECONVENE

President LaMar recessed the Board meeting to hold the annual Corporation meetings. Following the Corporation meetings, he reconvened the Board meeting.

#### **CLOSED SESSIONS**

President LaMar said that the following Closed Sessions would be held:

 CONFERENCE with Labor Negotiators relative to Government Code Section 54957.6: Agency Designated Representatives: Paul Cook and Jenny Roney Employees' Organization: Irvine Ranch Water District Employees Association  CONFERENCE with Real Property Negotiator relative to Government Code Section 54956.8: Property: OCSD Service Area 7 Sewer Infrastructure Agency Negotiator: Paul Cook, General Manager Purpose of Negotiations: Proposed Acquisition of Property - Price and Terms, and

Director Reinhart participated in the meeting at 6:45 p.m. telephonically. Director Withers left at 6:50 p.m.

## OPEN SESSION

Following the Closed Session, the meeting was reconvened with Directors Matheis, Reinhart (telephonically), Swan and LaMar present. No action was reported.

## ADJOURNMENT

President LaMar adjourned the meeting.

APPROVED and SIGNED this 22nd day of June, 2015.

President, IRVINE RANCH WATER DISTRICT

Secretary IRVINE RANCH WATER DISTRICT

đ . .

APPROVED AS TO FORM:

Legal Counsel - Bowie, Arneson, Wiles & Giannone

June 22, 2015 Prepared and Submitted by: N. Savedra Approved by: P. Cook

## CONSENT CALENDAR

## RATIFY/APPROVE BOARD OF DIRECTORS' ATTENDANCE AT MEETINGS AND EVENTS

#### **SUMMARY:**

Y 1.0

<u>.</u>

Pursuant to Resolution 2006-29 adopted on August 28, 2006, approval of attendance of the following events and meetings are required by the Board of Directors.

#### **Events/Meetings**

<u>Steven LaMar</u>	
6/11/15	Tustin's State of City Address
6/17/15	South Orange County Agencies' Meeting
6/18/15	NROC Quarterly Board Meeting
6/22/15	Monthly meeting with General Manager Paul Cook re: District Activities
6/24/15	NROC Executive Committee Meeting
Mary Aileen Mat	heis
5/27/15	Orange County Water Management-Nomination Committee Meeting
6/03/15	Orange County Coastal Coalition Workshop
6/11/15	IRWD Representative - Expansion Grand Opening of Discovery Cube
6/30/15	IRWD Briefing with Sabiha Khan from Senator Dianne Feinstein office

#### **Douglas Reinhart**

6/16/15	Special SOCWA	Board of Directors	Meeting

6/17/15 South Orange County Agencies' Meeting

## Peer Swan

6/24/15	Southern California Water Dialogue Meeting
6/25/15	NTS presentation at Newport Kiwanis, Bahia Chapter Yacht Club

#### John Withers

6/11/15	Tustin's State of City Address
6/11/15	IRWD Representative - Expansion Grand Opening of Discovery Cube

#### **RECOMMENDATION:**

# THAT THE BOARD RATIFY/APPROVE THE MEETINGS AND EVENTS FOR STEVEN LAMAR, MARY AILEEN MATHEIS, DOUGLAS REINHART, AND JOHN WITHERS AS DESCRIBED.

#### LIST OF EXHIBITS:

None

June 22, 2015	10 H
Prepared by:	Jennifer Davis/Tanja Fournier
Submitted by:	Robert Jacobson/Cheryl Clary
Approved by:	Paul Cook

#### CONSENT CALENDAR

## MAY 2015 TREASURY REPORTS

#### **SUMMARY:**

The following is submitted for the Board's information and approval:

- A. The Investment Summary Report for May 2015. This Investment Summary Report is in conformity with the 2015 Investment Policy and provides sufficient liquidity to meet estimated expenditures during the next six months, as outlined in Exhibit "A".
- B. The Monthly Interest Rate Swap Summary as of May 31, 2015, as outlined in Exhibit "B".
- C. The Summary of Payroll ACH payments in the total amount of \$2,215,506, as outlined in Exhibit "C".
- D. The May 31, 2015 Disbursement Summary of warrants 358200 through 358855, wire transfers, Workers' Compensation distributions, payroll withholding distributions, and voided checks in the total amount of \$20,799,540 as outlined in Exhibit "D".
- E. The Disclosure Report of Reimbursements to Board Members and Staff for May 2015, detailing payments or reimbursements for individual charges of \$100.00 or more per transaction, as outlined in Exhibit "E".

#### FISCAL IMPACTS:

γ.

As of May 31, 2015, the book value of the investment portfolio was \$262,945,513, with a 0.54% rate of return and a market value of \$262,981,967. Based on the District's March 31, 2015 quarterly real estate investment rate of return of 13.20%, the District's weighted average return for the fixed income and real estate investments was 3.27%.

As of May 31, 2015, the total notional amount of the interest rate swap portfolio was \$130 million of fixed payer swaps. Cash accrual in May from all swaps was negative \$583,220.

Payroll ACH payments totaled \$2,215,506, and wire transfers, all other ACH payments, and checks issued for debt service, accounts payable, payroll, and water purchases for May totaled \$20,799,540.

Consent Calendar – May 2015 Treasury Reports June 22, 2015 Page 2

#### ENVIRONMENTAL COMPLIANCE:

This item is not a project as defined in the California Environmental Quality Act Code of Regulations, Title 14, Chapter 3 Section 15378.

#### COMMITTEE STATUS:

This item was not submitted to a Committee; however, the investment and interest rate swap reports are submitted to the Finance and Personnel Committee on a monthly basis.

## **RECOMMENDATION:**

THAT THE BOARD RECEIVE AND FILE THE TREASURER'S INVESTMENT SUMMARY REPORT, THE MONTHLY INTEREST RATE SWAP SUMMARY FOR MAY 2015, AND DISCLOSURE REPORT OF REIMBURSEMENTS TO BOARD MEMBERS AND STAFF; APPROVE THE MAY 2015 SUMMARY OF PAYROLL ACH PAYMENTS IN THE TOTAL AMOUNT OF \$2,215,506 AND APPROVE THE MAY 2015 ACCOUNTS PAYABLE DISBURSEMENT SUMMARY OF WARRANTS 358200 THROUGH 358855, WORKERS' COMPENSATION DISTRIBUTIONS, WIRE TRANSFERS, PAYROLL WITHHOLDING DISTRIBUTIONS AND VOIDED CHECKS IN THE TOTAL AMOUNT OF \$20,799,540.

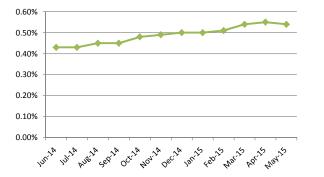
## LIST OF EXHIBITS:

- Exhibit "A" Investment Summary Report
- Exhibit "B" Monthly Interest Rate Swap Summary
- Exhibit "C" Monthly Payroll ACH Summary
- Exhibit "D" Monthly Summary of District Disbursements
- Exhibit "E" Disclosure of Reimbursements to Board Members and Staff

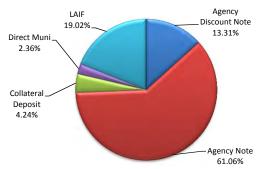
## Exhibit - A

## Irvine Ranch Water District Investment Portfolio Summary May 2015

Monthly Fixed Income Yield



## **Portfolio Distribution**

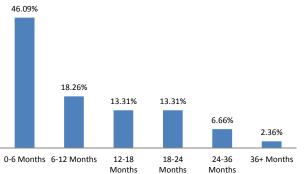


#### **Investment Summary**

Туре	PAR	Book Value	Market Value		
Agency Note	160,500,000	160,591,055	160,604,315		
LAIF	50,000,000	50,000,000	50,019,186		
Agency Discount Note	35,000,000	34,981,093	34,985,100		
Collateral Deposit	11,157,502	11,157,502	11,157,502		
Direct Muni	6,215,864	6,215,864	6,215,864		
Grand Total	262,873,366	262,945,513	262,981,967		



#### Maturity Distribution



#### **Top Issuers**

Issuer	PAR	% Portfolio
Fed Home Loan Mortgage Corp	79,500,000	30.24%
Fed Home Loan Bank	56,000,000	21.30%
State of California Treasury - LAIF	50,000,000	19.02%
Fed Farm Credit Bank	30,000,000	11.41%
Fed Natl Mortgage Assoc	30,000,000	11.41%
Citi-Group Collateral	8,947,502	3.40%
ETWD	6,215,864	2.36%
Merrill Lynch Collateral	2,210,000	0.84%

#### IRVINE RANCH WATER DISTRICT INVESTMENT SUMMARY REPORT

#### 05/31/15

SETTLMT	Call <sup>*</sup> Schedule	Initial Call	Maturity Date	Rating	INVESTMENT TYPE	INSTITUTION / ISSUER	PAR Amount	COUPON DISCOUNT	YIELD	YTFC	ORIGINAL COST	CARRY VALUE	MARKET VALUE <sup>(1)</sup> 5/31/2015	UNREALIZED <sup>(2)</sup> GAIN/(LOSS)
05/11/15			06/01/15		LAIF	State of California Tsy.	\$50,000,000		0.283%		\$50,000,000.00	\$50,000,000.00	50,019,186.40	19,186.40
08/13/14 08/13/14	N/A	N/A	06/09/15 07/29/15	NR Aaa/AA+/NR	FHLMC - Discount Note FHLB - Note	Fed Home Loan Mortgage Corp Discount Note Fed Home Loan Bank	10,000,000 15,000,000	0.150% 0.125%	0.152% 0.182%		9,987,500.00 14,991,750.00	9,999,666.67	10,000,000.00 15,000,750.00	333.33 2,117.14
03/04/14	N/A N/A	N/A N/A	08/28/15	Aaa/AA+/NR Aaa/AA+/NR	FHLMC - Note	Fed Home Loan Mortgage Corp	2,000,000	0.123%	0.182%		2,008,140.00	14,998,632.86 2,001,321.62	2,001,840.00	518.38
03/04/14	N/A	N/A	08/28/15	Aaa/AA+/NR	FHLB - Note	Fed Home Loan Bank	8,000,000	0.375%	0.225%		8,017,720.00	8,002,877.05	8,005,040.00	2,162.95
05/28/14	N/A	N/A	09/10/15	Aaa/AA+/AAA	FHLMC - Note	Fed Home Loan Mortgage Corp	5,000,000		0.165%		5,101,550.00	5,021,822.45	5,023,100.00	1,277.55
04/23/15	N/A	N/A	09/24/15	NR	FHLMC - Discount Note	Fed Home Loan Mortgage Corp Discount Note	10,000,000	0.081%	0.082%		9,996,556.00	9,997,428.18	9,998,100.00	671.82
05/26/15	N/A	N/A	10/14/15	NR	FHLB - Discount Note	Fed Home Loan Bank Discount Note	5,000,000	0.085%	0.086%		4,998,335.42	4,998,406.25	4,998,400.00	(6.25)
11/19/14	N/A	N/A	11/18/15	Aaa/NA/NR	FHLB - Note	Fed Home Loan Bank	5,000,000	0.125%	0.193%		4,996,635.00	4,998,428.43	4,998,100.00	(328.43)
10/09/14	N/A	N/A	12/01/15	Aaa/AA+/NR	FNMA - Note	Fed Natl Mortgage Assoc	5,000,000	0.270%	0.233%	0.233%	5,002,100.00	5,000,919.38	5,001,250.00	330.62
10/29/14	N/A	N/A	12/18/15	Aaa/AA+/NR	FHLB - Note	Fed Home Loan Bank	5,000,000	0.300%	0.200%	0.200%	5,005,670.00	5,002,732.53	5,001,150.00	(1,582.53)
05/27/14 01/15/13	N/A	<sub>N/A</sub> 07/15/13	12/21/15 01/15/16	Aaa/AA+/AAA NA/AA+/AAA	FNMA - Note FHLB - Note	Fed Natl Mortgage Assoc Fed Home Loan Bank	5,000,000 5,000,000	0.375% 0.375%	0.241% 0.390%		5,010,450.00 4,997,750.00	5,003,702.18 4,999,375.34	5,004,550.00 5,001,650.00	847.82 2,274.66
04/28/15	N/A N/A	07/15/15 N/A	02/26/16	NR/AA+/AAA NR	FNMA - Discount Note	Fed Natl Mortgage Discount Note	10,000,000	0.373%	0.390%		9,983,797.22	9,985,591.66	9,988,600.00	3,008.34
03/14/14	Continuous	06/10/14	03/10/16	Aaa/AA+/AAA	FFCB - Note	Fed Farm Credit Bank	5,000,000	0.350%	0.413%	0.874%	4,993,750.00	4,997,567.06	4,999,250.00	1.682.94
04/29/14	Continuous after	07/25/14	04/25/16	Aaa/AA+/AAA	FFCB - Note	Fed Farm Credit Bank	5,000,000		0.448%	0.878%	4,994,250.00	4,997,106.96	4,997,050.00	(56.96)
05/20/15	N/A	N/A	05/04/16	Aaa/AA+/NR	FHLB - Note	Fed Home Loan Bank	3,000,000	0.300%	0.315%		2,999,565.00	2,999,579.91	2,997,360.00	(2,219.91)
05/20/15	N/A	N/A	05/18/16	Aaa/AA+/NR	FHLB - Note	Fed Home Loan Bank	5,000,000	0.250%	0.305%		4,997,285.00	4,997,374.51	4,991,200.00	(6,174.51)
05/20/15	N/A	N/A	05/27/16	Aaa/AA+/AAA	FHLMC - Note	Fed Home Loan Mortgage Corp	5,000,000		0.304%		5,111,650.00	5,108,058.04	5,103,550.00	(4,508.04)
11/20/14	N/A	N/A	06/27/16	Aaa/AA+/AAA	FHLMC - Note	Fed Home Loan Mortgage Corp	5,000,000	0.375%	0.424%		4,996,091.65	4,997,381.07	4,998,950.00	1,568.93
05/08/14	N/A	N/A	07/05/16	Aaa/AA+/AAA	FNMA - Note	Fed Natl Mortgage Assoc	5,000,000	0.375%	0.484%		4,988,300.00	4,994,068.44	4,996,450.00	2,381.56
04/29/14	Continuous after	07/29/14 08/11/14	07/29/16 08/11/16	Aaa/AA+/AAA	FFCB - Note	Fed Farm Credit Bank Fed Farm Credit Bank	5,000,000	0.550% 0.570%	0.550% 0.590%	0.550% 0.590%	5,000,000.00	5,000,000.00	5,000,100.00	100.00
02/11/14 12/31/13	Continuous after Ouarterly	06/14/13	08/11/16	Aaa/AA+/AAA Aaa/AA+/AAA	FFCB - Note FHLMC - Note	Fed Home Loan Mortgage Corp	5,000,000 5,000,000		0.390%	0.390%	4,997,500.00 4,985,500.00	4,998,802.08 4,993,087.55	4,998,450.00 4,992,250.00	(352.08) (837.55)
11/28/14	Quarterly	05/15/15	11/15/16	Aaa/AA+/NR	FHLMC - Note	Fed Home Loan Mortgage Corp	5,000,000	0.600%	0.600%	0.600%	5,000,000.00	5,000,000.00	4,995,750.00	(4,250.00)
12/09/13	Quarterly	12/09/14		Aaa/AA+/NR	FNMA - Note	Fed Natl Mortgage Assoc	5,000,000	0.700%	0.727%	0.780%	4,996,000.00	4,997,967.15	4,997,800.00	(167.15)
12/19/13	Quarterly		12/19/16	Aaa/AA+/AAA	FHLMC - Note	Fed Home Loan Mortgage Corp	5,000,000	0.750%	0.750%	0.750%	5,000,000.00	5,000,000.00	5,001,300.00	1,300.00
12/20/13	Quarterly	06/19/14	12/19/16	Aaa/AA+/AAA	FHLMC - Note	Fed Home Loan Mortgage Corp	5,000,000	0.750%	0.755%	0.755%	4,999,250.00	4,999,611.64	5,001,300.00	1,688.36
03/13/14	Quarterly	06/13/14	03/13/17	Aaa/AA+/NR	FHLB - Note	Fed Home Loan Bank	5,000,000	0.875%	0.946%	1.719%	4,989,500.00	4,993,763.23	5,001,200.00	7,436.77
04/25/14	Continuous after	04/24/15		Aaa/AA+/NR	FFCB - Note	Fed Farm Credit Bank	5,000,000	0.900%	0.976%	1.142%	4,988,750.00	4,992,818.49	5,000,200.00	7,381.51
10/28/14	Quarterly	01/28/15		Aaa/AA+/AAA	FHLMC - Note	Fed Home Loan Mortgage Corp	10,000,000	0.820%	0.820%	0.820%	10,000,000.00	10,000,000.00	9,991,400.00	(8,600.00)
03/30/15	Quarterly	06/30/15		Aaa/AA+/NR	FHLMC - Note	Fed Home Loan Mortgage Corp	7,500,000	0.875%	0.875%	0.875%	7,500,000.00	7,500,000.00	7,504,425.00	4,425.00
10/24/14 10/30/14	Continuous after Ouarterly	09/18/13 01/30/15	09/18/17 10/30/17	Aaa/AA+/NR NA/AA+/NR	FFCB - Note FHLMC - Note	Fed Farm Credit Bank Fed Home Loan Mortgage Corp	5,000,000 5,000,000	0.980% 1.100%	1.033% 1.100%	1.033% 1.100%	4,992,500.00 5,000,000.00	4,994,056.60 5,000,000.00	4,990,900.00 5,008,000.00	(3,156.60) 8,000.00
03/10/15			04/30/36	NA/AA+/INK	Direct Muni	ETWD	6,215,864	4.570%	4.570%		6,215,863.76	6,215,863.76	6,215,863.76	8,000.00
		N/A	04/30/30	INK	Direct Mum	EIWD		_	4.570%	4.570%				
SUB-TOTAI							\$251,715,864	=			\$251,843,709.05	\$251,788,011.12	\$251,824,465.16	\$36,454.04
RESTRICTE	D CASH (Sw	ap Collater	al Deposits) <sup>(5)</sup>											
05/01/15					Collateral Deposit	Citi-Group	\$8,947,502		0.080%		\$8,947,502.27	\$8,947,502.27	8,947,502.27	
05/29/15					Collateral Deposit	Merrill Lynch	\$2,210,000		0.080%		\$2,210,000.00	\$2,210,000.00	2,210,000.00	
SUB-TOTAL							\$11,157,502	-		=	\$11,157,502.27	\$11,157,502.27	\$11,157,502.27	
TOTAL INV	ESTMENTS						\$262,873,366	=			\$263,001,211.32	\$262,945,513.39	\$262,981,967.43	
				М	Petty Cash						3,400.00			
				May	Ck Balance	Bank of America					6,546,720.50 \$269,551,331.82			
I AIE moskot volu				reported by LATE				Outstanding	Zariakla Da					\$228 800 000

<sup>(1)</sup> LAIF market value is as of the most recent quarter-end as reported by LAIF.		Outstanding Variable Rate Debt				\$328,800,000
Security market values are determined using Bank of New York ("Trading Prices"), Bloomberg	(Less \$130 million fix	ed-payer swaps)		\$198,800,000		
and/or broker dealer pricing.						
(2) Gain (loss) calculated against carry value using the trading value provided by Bank of New York/or Brokers	Ratio:			136%		
<sup>(3)</sup> Real estate rate of return is based on most recent quarter end return	Real estate rate of return is based on most recent quarter end return Portfolio - Average Number of Days "					276
(4) Calculation excludes Direct Muni - ETWD				Investment	Real Estate <sup>(3)</sup>	Weighted Avg.
<sup>(5)</sup> Swap Collateral Deposits assumes 6 month maturity, dependent on interest rate changes				Portfolio	Portfolio	Return
			May	0.54%	13.20%	3.27%
This Investment Summary Report is in conformity with the 2015 Investment Policy	A - 2		April	0.55%	13.20%	3.26%
and provides sufficient liquidity to meet the next six months estimated expenditures.	A - 2		Change	-0.01%		
*S - Step up						

#### IRVINE RANCH WATER DISTRICT SUMMARY OF MATURITIES

#### 05/31/15

DATE	TOTAL	%	LAIF	Agency Notes	Agency Discount Notes	Collateral Deposit	Direct Muni
05/15	\$50,000,000	19.02%	\$50,000,000				
06/15	10,000,000	3.80%			10,000,000		
07/15	15,000,000	5.71%		15,000,000			
08/15	10,000,000	3.80%		10,000,000			
09/15	15,000,000	5.71%		15,000,000			
10/15	16,157,502	6.15%			5,000,000	\$11,157,502	
11/15	5,000,000	1.90%		5,000,000			
12/15	15,000,000	5.71%		15,000,000			
01/16	5,000,000	1.90%		5,000,000			
02/16	10,000,000	3.80%			10,000,000		
03/16	5,000,000	1.90%		5,000,000			
04/16	5,000,000	1.90%		5,000,000			
SUB-TOTAL	\$161,157,502	61.31%	\$50,000,000	\$75,000,000	\$25,000,000	\$11,157,502	
13 Months - 3 YEARS							
05/1/16 - 06/30/2016	18,000,000	6.85%		18,000,000			
07/01/16 - 9/30/2016	20,000,000	7.61%		20,000,000			
10/01/16 - 12/31/2016	20,000,000	7.61%		20,000,000			
1/1/2017 - 3/31/2017	5,000,000	1.90%		5,000,000			
04/01/17-06/30/17	22,500,000	8.56%		22,500,000			
07/01/17 - 9/30/2017	5,000,000	1.90%		5,000,000			
10/30/17 - 12/31/2017	5,000,000	1.90%		5,000,000			
04/30/2036	6,215,864	2.36%					6,215,864
TOTALS	\$262,873,366	100.00%	\$50,000,000	\$170,500,000	\$25,000,000	\$11,157,502	\$6,215,864
	•		· ·	· ·		· ·	i

#### Irvine Ranch Water District Summary of Real Estate 3/31/2015

	ACQUISITION DATE	PROPERTY TYPE	OWNERSHIP INTEREST		DRIGINAL COST	RATE OF RETURN QUARTER ENDED Mar-15
Sycamore Canyon	Dec-92	Apartments	Fee Simple	\$	43,550,810	17.24%
Wood Canyon Villas	Jun-91	Apartments	Limited Partner	\$	6,000,000	8.58%
ITC (230 Commerce)	Jul-03	Office Building	Fee Simple	\$	5,739,845	8.21%
Waterworks Business Pk.	Nov-08	Research & Dev.	Fee Simple	\$	8,630,577	5.02%
Sand Canyon Professional Center	Jul-12	Medical Office	Fee Simple	\$ \$	8,648,594 72,569,826	7.56% 13.20%

#### IRVINE RANCH WATER DISTRICT INVESTMENT SUMMARY REPORT INVESTMENT ACTIVITY May 2015

#### MATURITIES/SALES/CALLS

#### PURCHASES

DATE	SECURITY TYPE	PAR	YIELD	Settlement Date	Maturity Date	SECURITY TYPE	PAR	YIELD TO MATURITY
5/4/2015	FHLB - Note	\$740,741	0.49%	5/20/2015	5/4/2016	FHLB - Note	\$3,000,000	0.32%
5/8/2015	FFCB - Note	\$5,000,000	0.45%	5/20/2015	5/18/2016	FHLB - Note	\$5,000,000	0.30%
5/12/2015	FHLB - Note	\$5,000,000	0.48%	5/20/2015	5/27/2016	FHLMC - Note	\$5,000,000	0.30%
5/20/2015	FNMA - Discount Note	\$10,000,000	0.13%	5/26/2015	10/14/2015	FHLB - Discount Note	\$5,000,000	0.09%
5/20/2015	FHLB - Discount Note	\$5,000,000	0.10%	5/30/2015	4/30/2036	Direct Muni - ETWD	\$1,982,975	4.57%
5/26/2015	FHLMC - Note	\$5,000,000	1.14%	0,00,2010			¢1,>0 <u>-</u> ,>+0	

5/31/2015

#### Exhibit - B

#### IRVINE RANCH WATER DISTRICT INTEREST RATE SWAP MONTHLY SUMMARY REPORT - DETAIL May 31, 2015

							LIBOR Avg %	Prior Mo. 0.18%	Current Mo. 0.18%	12-Mo Avg 0.16%			
		Curi	rent Fisca	I Year Active Swa	aps				Cash	Flow	(Since 6/06)	Mark to	Market
Effective Date	Maturity Date	Years to Maturity	Counter Party	Notional Amt	Туре	Base Index	Fixed Rate	Prior Month	Current Month	Fiscal YTD	Cumulative Cash Flow	Current Mark to Market	Notional Difference
F	ixed Payer	Swaps - E	By Effectiv	/e Date									
3/10/2007	6/4/2019 6/17/2019 3/10/2029	4.0 4.0 4.0 13.8	ML CG CG ML	\$ 20,000,000 20,000,000 30,000,000 30,000,000	FXP FXP FXP FXP	LIBOR LIBOR LIBOR LIBOR	6.200% 6.200% 6.140% 5.687%	(96,905) (96,905) (149,925) (132,957)	(93,631) (139,026) (128,466)	(1,099,530) (1,639,053) (1,509,264)	(11,363,212)	\$ 16,136,814 16,132,838 24,229,171 17,635,592	(3,867,16 (5,770,82 (12,364,40
3/10/2007 otals/Weig	3/10/2029 hted Avas	13.8 8.5	CG	30,000,000 \$ 130,000,000	FXP	LIBOR	<u>5.687%</u> 5.949%	(132,957) \$ (609,649)	(128,466) \$ (583,220)	(1,509,264)	(11,363,212) \$ (52,501,809)	17,596,638 \$ 91,731,053	(12,403,36) \$ (38,268,94
Total Curre	ent Year			\$ 130,000,000				\$ (609,649)			\$ (52,501,809)	\$ 91,731,053	• • •
		Curren	nt Fiscal Y	ear Terminated S	Swaps				Cas	h Flow		Mark to	Market
Effective Date	Maturity Date		Counter Party	Notional Amt	Туре	Base Index	Fixed Rate	Prior Month	Current Month	Fiscal YTD	Cumulative Cash Flow	Current Mark to Market	Notional Difference
Date	Date		Tarty	Notional Ant	Type	macx	Tixed Rate	month	Month	1130011110	ousinnow	market	Difference
erminated	d Swaps			\$-				\$-	\$-	\$-	\$-	\$-	\$-
		Currer	nt Fiscal	Year - Total S	waps			Drior		h Flow	Ormentation	Mark to	
	ent Year erminated S		nt Fiscal	Year - Total S \$ 130,000,000	swaps			Prior Month \$ (609,649)	Current Month	Fiscal YTD	Cumulative Cash Flow \$ (52,501,809)	Mark to Current Mark to Market \$ 91,731,053	Notional Difference
			nt Fiscal	\$ 130,000,000 In	terest		wap Portfo	Month \$ (609,649)	Current Month \$ (583,220)	Fiscal YTD \$ (6,856,641) • Swap/VRDO	Cash Flow \$ (52,501,809) Cash Flow	Current Mark to Market \$ 91,731,053 Cash Flow C	Notional Difference \$ (38,268,94 Comparison
Active & To	erminated \$		nt Fiscal	\$ 130,000,000 In	terest			Month \$ (609,649)	Current Month \$ (583,220)	Fiscal YTD \$ (6,856,641)	Cash Flow \$ (52,501,809) Cash Flow	Current Mark to Market \$ 91,731,053	Notional Difference \$ (38,268,94 Comparison
Active & To			nt Fiscal	\$ 130,000,000 In	terest			Month \$ (609,649)	Current Month \$ (583,220)	Fiscal YTD \$ (6,856,641) • Swap/VRDO	Cash Flow \$ (52,501,809) Cash Flow	Current Mark to Market \$ 91,731,053 Cash Flow C Synthetic Fixed vs.	Notional Difference \$ (38,268,94 Comparison
Active & To	0 (10,000) (20,000)		nt Fiscal	\$ 130,000,000 In	terest			Month \$ (609,649)	Current Month \$ (583,220)	Fiscal YTD \$ (6,856,641) • Swap/VRDO	Cash Flow \$ (52,501,809) Cash Flow	Current Mark to Market \$ 91,731,053 Cash Flow C Synthetic Fixed vs.	Notional Difference \$ (38,268,9) Comparison Fixed Rate Del
	erminated 3 0 (10,000)			\$ 130,000,000 In	terest			Month \$ (609,649)	Current Month \$ (583,220)	Fiscal YTD \$ (6,856,641) • Swap/VRDO	Cash Flow \$ (52,501,809) Cash Flow	Current Mark to Market \$ 91,731,053 Cash Flow C Synthetic Fixed vs.	Notional Difference \$ (38,268,9 Comparison . Fixed Rate De Cash Flow to D \$70,507,613

Exhibit - C

### MONTHLY SUMMARY OF PAYROLL ACH PAYMENTS

#### May 2015

DATE	AMOUNT	VENDOR	PURPOSE
5/1/2015	737,066.07	BANK OF AMERICA	ACH Payments for Payroll
5/15/2015	739,633.54	BANK OF AMERICA	ACH Payments for Payroll
5/29/2015	738,805.99	BANK OF AMERICA	ACH Payments for Payroll
	\$2,215,505.60		

### Exhibit - D

>				
	ount Payments: Yes Payee Address: No	Void Payme	nt Register Period From: 01-MAY-15	Report Date: 01-JUN-2015 13:12 Page: 1 To: 31-MAY-15 Date: Void Date
Bank: Bank of America N.	A. Branch: Lo	os Angeles	Account: Check:	ing AP and PR
Bank Account Currency: U		Darmant	Currency: USD ( US Dollar )	
Bank Account currency. 0	0	rayment	currency. USD ( US Dorrar )	
Payment Number Date	Payee Name	Site	Address	Payment Amount Void Date
Payment Document: I				
355132         15-JAN-1           355153         15-JAN-1           355214         15-JAN-1           355218         15-JAN-1           355218         15-JAN-1           355298         15-JAN-1           355299         15-JAN-1           355321         22-JAN-1           355327         22-JAN-1           355347         22-JAN-1           355440         22-JAN-1           355454         22-JAN-1           355454         22-JAN-1           355511         22-JAN-1           3555511         22-JAN-1           356604         25-FEB-1           358032         23-APR-1           358122         30-APR-1           358126         30-APR-1	5 EJIRI, ATSUSHI 5 HERICKS, STEVEN 5 PEAR, LORIN 5 POZZI, KATHRYN 5 SHADJAREH, ROXANN 5 WUS, JEREMY 5 WUSE, JEREMY 5 ACE-SOLUTIONS GROUP INC 5 CHEN, ALAN T 5 GU, BINGZHU 5 OCWEN LOAN SERVICING LLC 5 PARK WEST LANDSCAPE 5 PHILLIPS, VICTOR 5 FINGY TOFU INC 5 VILLAH, KHONEOKAR 5 WALTERS WHOLESALE ELECTRIC 5 FANG, BRIAN 5 VHOU, ZHIQIANG 5 LANG, RANDY 5 SANDERS PAVING INC	PAY PAY PAY PAY PAY PAY PAY PAY PAY PAY		48.71 29-MAY-15 15.41 29-MAY-15 27.29 29-MAY-15 20.00 29-MAY-15 30.07 29-MAY-15 33.35 29-MAY-15 33.35 29-MAY-15 29.16 29-MAY-15 847.75 29-MAY-15 65.19 29-MAY-15 30.83 29-MAY-15 49.33 29-MAY-15 522.50 29-MAY-15 43.10 29-MAY-15 43.10 29-MAY-15 43.10 29-MAY-15 43.10 29-MAY-15 16.73 29-MAY-15 10.73 29-MAY-15 1,127.71 15-MAY-15 24,977.00 15-MAY-15
358401 14-MAY-1 358675 21-MAY-1	5 Hoffman, Michael John 5 ROSEDALE - RIO BRAVO WATER	HOME		86.39 26-MAY-15 33,010.81 26-MAY-15
JJ00/J 21-MAY-1	ROSEDALE - RIO BRAVO WATER	DAVEK91TETA 2	Payment Document Subtotal Bank Account Subtotal	65,931.45 65,931.45
Report Count: 23			Report Total	65,931.45 Voids

Report Count: 23	Report Tota	1 65,931.45 Voids	
IRWD Ledger		Report Date: 01-JUN-2015 13:12	
	Void Payment Register	Page: 2	
Include Zero Amount Payments: Yes	Period From: 01-MAY-15	To: 31-MAY-15	
Display Payee Address: No		Date: Void Date	

\*\*\* End of Report \*\*\*

IRWD Ledger Payment BANK: Bank of America N.A. Branch : Los Angeles Bank Account Currency: USD ( US Dollar ) Payment Type: All

Payment Register For 01-MAY-15 To 31-MAY-15 Report Date: 01-JUN-2015 13:12 Angeles Account: Checking AP and PR Page: 1 Payment Currency: USD (US Dollar) Display Supplier Address: No

Payment Number S	equence Num Date	Supplier Name	Site	Payment Amount	Cleared Date	Cleared Amount	Status
Payment Documen							
358200	05-MAY-15	PSB INTEGRATED MARKETING		34,939.37	06-MAY-15	34,939.37	Reconciled
358201	07-MAY-15	Willis, Andrew R (Andrew)		145.83	08-MAY-15	145.83	Reconciled
358202	07-MAY-15			133.75	12-MAY-15	133.75	Reconciled
358203	07-MAY-15	Paulson, David		105.00	12-MAY-15	105.00	Reconciled
358204	07-MAY-15	Smyth, Jeffrey S (Jeff)		29.44	13-MAY-15	29.44	Reconciled
358205		Pfister, Ken D (Ken)			13-MAY-15	45.83	Reconciled
358206		Oldewage, Lars D (Lars)		1,089.54	11-MAY-15	1,089.54	Reconciled
358207	07-MAY-15	Lewis, Lyndy R		194.06	18-MAY-15	194.06	Reconciled
358208	07-MAY-15	Lewis, Lyndy R Cortez, Malcolm A (Malcolm)		27.60			Negotiable
358209		Nelson, Mark D (Mark)			08-MAY-15	22.88	Reconciled
358210	07-MAY-15	Marshall, Matt I (Matt)		270.00	21-MAY-15	270.00	Reconciled
358211		Veeh, Matthew R		13.80	19-MAY-15	13.80	Reconciled
358212	07-MAY-15	Bornhoff, Mike (Mike)		195.00	14-MAY-15	195.00	Reconciled
358213	07-MAY-15	Lao, Richard S		117.48	26-MAY-15	117.48	Reconciled
358214	07-MAY-15	Malloy, Steven L (Steven)				196.28	Reconciled
358215	07-MAY-15	Bonkowski, Thomas J (Thomas)		28.87	18-MAY-15	28.87	Reconciled
358216	07-MAY-15	INLAND POTABLE SERVICES, INC.	CENTENNIAL				
358217	07-MAY-15	ADS LLC		8,776.00	11-MAY-15	8,776.00 579.00	Reconciled
358218	07-MAY-15	ADVANCED CALIBRATION DESIGNS INC		579.00	13-MAY-15	579.00	Reconciled
358219	07-MAY-15	TECHNOLOGIES INC		4.15			Negotiable
358220	07-MAY-15	TECHNOLOGIES, INC				1,384.56	
358221	07-MAY-15	ALEXANDER'S CONTRACT SERVICES, INC.		108,249.64	13-MAY-15	108,249.64	Reconciled
358222	07-MAY-15	ALLIANT INSURANCE SERVICES, INC		8,164.00	12-MAY-15	8,164.00	Reconciled
	07-MAY-15	SERVICES, INC.				1,340.00	
358224	07-MAY-15	AM LEONARD INC		411.00	12-MAY-15	411.00	Reconciled
'RWD Ledger		Paymont	Register For			411.00 Report Date: 01-	
Bank Accoun	erica N.A. Brand t Currency: USD ( US I ype: All	ch : Los Angeles		Account: Check	ing AP and PR ency: USD ( U	Page:	

				Cleared		
	Sequence Num Date				Cleared Amount	Status
	ent : IRWD CHECK		 			
358225	07-MAY-15	AMERICAN CONSTRUCTION AND SUPPLY INC	72,108.60	19-MAY-15	72,108.60	Reconciled
358226	07-MAY-15	AMERICAN VAN EQUIPMENT, INC	2,117.38	12-MAY-15	2,117.38	Reconciled
358227	07-MAY-15	APPLIED INDUSTRIAL TECHNOLOGIES - CA LLC	117.82	11-MAY-15	117.82	Reconciled
358228	07-MAY-15	AQUA BEN CORPORATION	33,400.08	14-MAY-15	33,400.08	Reconciled
358229	07-MAY-15	ARDALAN, SHOUKOH	44.10	15-MAY-15	44.10	Reconciled
358230	07-MAY-15	AT&T	2,997.20	14-MAY-15	2,997.20	Reconciled
358231	07-MAY-15	AT&T	50.01	13-MAY-15	50.01	Reconciled
358232	07-MAY-15	AUTOZONE PARTS, INC.	996.80	12-MAY-15	996.80	Reconciled
358233	07-MAY-15	BANK OF AMERICA	21,517.91	13-MAY-15	21,517.91	Reconciled
358234	07-MAY-15	BANK OF NEW YORK MELLON TRUST COMPANY NA	3,486.00	13-MAY-15	3,486.00	Reconciled
358235	07-MAY-15	BIGWIG MONSTER, LLC	3,900.00	11-MAY-15	3,900.00	Reconciled
358236	07-MAY-15	BILINGUAL TRAINING INSTITUTE	1,910.00	14-MAY-15	1,910.00	Reconciled
358237	07-MAY-15	BIOMAGIC INC	1,524.10	22-MAY-15	1,524.10	Reconciled
358238	07-MAY-15	BLACK & VEATCH	301,041.37	18-MAY-15	301,041.37	Reconciled

		CORRORATION					
358239	07-MAY-15	CORPORATION BORCHARD SURVEYING & MAPPING, INC. BRUCE NEWELL C WELLS PIPELINE MATTERIALS INC		1,747.50	18-MAY-15	1,747.50	Reconciled
358240	07-MAY-15	& MAPPING, INC.		1 316 00	12_MAY_15	1,316.00	Recordiled
358240	07-MAI-15	C WEILS DIDELINE		1,316.00 4,363.20	20-MAX-15	4,363.20	
550241	07 MAI 13	MATERIALS INC		4,000.20	20 MAI 13	4,505.20	Reconcised
				5,000.00			Negotiable
358243	07-MAI-15	CALDESAL CALIFORNIA		1 885 00	11_MAY_15	1,885.00	Recordiled
556245	07-MAI-15	BARRICADE INC		1,005.00	11-MA1-15	1,003.00	Reconcised
358244		CAPTIVE AUDIENCE		85 32	12-MAY-15	85 32	Reconciled
		MARKETING INC		05.52	12 MAI 13	03.32	Reconcised
358245	07-MAY-15	CDW GOVERNMENT LLC CHARLES P CROWLEY COMPANY INC		1 108 63	13-MAY-15	1,108.63	Reconciled
358246	07-MAY-15	CHARLES P CROWLEY		4,409,16	13-MAY-15	4,409.16	Reconciled
500210	0, 1111 10	COMPANY INC					
				18,596.63	21-MAY-15	18,596,63	Reconciled
358248	07-MAY-15	CIVILSOURCE, INC.		17,689.00	14-MAY-15	17,689.00	Reconciled
358249	07-MAY-15	CITY OF SANTA ANA CIVILSOURCE, INC. COASTLINE		1,490.99	12-MAY-15	18,596.63 17,689.00 1,490.99	Reconciled
		EQUIPMENT COMPANY					
358250	07-MAY-15	EQUIPMENT COMPANY COMMERCIAL DOOR OF		589.50	12-MAY-15	589.50	Reconciled
		INC.					
RWD Ledger		Payment Re	egister For 🛛	)1-MAY-15 To	31-MAY-15	Report Date: 01-	JUN-2015 13
BANK: Bank of America N.A.	Branc	h : Los Angeles	A	count: Check	ing AP and PH	R Page:	3
Bank Account Currency	: USD ( US E	ollar )		Payment Curr	ency: USD (	US Dollar )	
RWD Ledger BANK: Bank of America N.A. Bank Account Currency Payment Type: All			Display	Supplier Add	ress: No		
Nuclear Contraction	D.L.	0			Cleared	01	<u> </u>
ayment Number Sequence Nu	um Date	Supplier Name	site Pa	iyment Amount	Date	Cleared Amount	Stat
Payment Document : IRWD C	LUTCY						
358251	07-MAV-15	COX COMMUNICATIONS		3 055 10	11-MAV-15	3 055 10	Reconcilor
358252	07-MAI-15	COA COMMONICATIONS		6 287 83	11-MAI-15	3,055.12 6,287.83 71.52 75.75 12,921.12 6,976.01	Reconciled
358253	07-MAI-15	CS-AMSCO DATAZEO, INC. DEX MEDIA INC.		71 52	12-MAI-15	71 52	Reconciled
58254	07-MAY-15	DEX MEDIA INC		75.75	13-MAY-15	71.32	Reconciled
358255	07-MAY-15	DEZIBIK INC.		12 921 12	14-MAY-15	12 921 12	Reconciled
358256	07-MAY-15	DEZURIK INC EMPLOYMENT		6,976.01	14-MAY-15	6,976.01	Reconciled
130230	07 MAI 13	DEVELOPMENT		0,070.01	14 MAI 15	0,970.01	Reconcised
		DEPARTMENT					
358257	07-MAY-15	ENVIRONMENTAL		14.996 25	13-MAY-15	14,996.25	Reconciled
,30237	0, 1111 10	ENGINEERING AND		11,000.20	10 1111 10	14,000.20	ICCONCLICG
		CONTRACTING, INC.					
358258	07-MAY-15	ENVIRONMENTAL		2,237.73	14-MAY-15	2,237.73	Reconciled
		RESOURCE		,		,	
		ASSOCIATES					
358259	07-MAY-15	ENVIRONMENTAL		3,306.41	12-MAY-15	3,306.41	Reconciled
		SCIENCE ASSOCIATES					
358260	07-MAY-15	EUROFINS EATON		382.50	12-MAY-15	382.50	Reconciled
		ANALYTICAL, INC.					
358261	07-MAY-15	EVOQUA WATER		500.00	13-MAY-15	500.00	Reconciled
		TECHNOLOGIES LLC					
358262		FARRELL &		1,584.25	12-MAY-15	1,584.25	Reconciled
		ASSOCIATES		200.00		200.00	
	07-MAY-15	FEDEX FERGUSON		322.80	14-MAY-15	322.80 5,438.02	Reconciled
358264				0,438.02	CI-IAM-II	5,438.02	Reconciled
358265	07-MAV-15	FISERV		308 00	11-MAY-15	308 00	Reconciled
358266	07-MAI-15	FISERV FISHER SCIENTIFIC		2 510 51	11-MAI-15	308.00 4,510.51	Reconciled
		COMPANY LLC		-1, JIU. JI	11 MAI-13	ч, JIU. JI	1.000101100
358267		FITCH RATINGS,		8.000 00	13-MAY-15	8,000.00	Reconciled
	J. 1811 1J	INC.		3,000.00	10 1011 10	0,000.00	
	07-MAY-15	FORESTRY SUPPLIERS		1,050.82	11-MAY-15	1,050.82	Reconciled
358268		INC		,		_,	
358268				175 00	15-MAY-15	175.00	Reconciled
		FRANK LA PLACA					
	07-MAY-15	FRANK LA PLACA EXTERMINATING INC					
358269	07-MAY-15	FRANK LA PLACA EXTERMINATING INC			15-MAY-15	2,754.77	Reconciled
358269	07-MAY-15 07-MAY-15 07-MAY-15	FRANK LA PLACA EXTERMINATING INC GANAHL LUMBER CO. GHD INC.			15-MAY-15 14-MAY-15	2,754.77 26,400.00	Reconciled Reconciled
358269 358270 358271	07-MAY-15 07-MAY-15 07-MAY-15	FRANK LA PLACA EXTERMINATING INC GANAHL LUMBER CO.			15-MAY-15 14-MAY-15 20-MAY-15	2,754.77 26,400.00 19,972.60	Reconciled Reconciled Reconciled
358269 358270 358271 358272	07-MAY-15 07-MAY-15 07-MAY-15 07-MAY-15	FRANK LA PLACA EXTERMINATING INC GANAHL LUMBER CO. GHD INC. GOLDMAN, SACHS & CO		2,754.77 26,400.00 19,972.60			
358269 358270 358271 358272 358273	07-MAY-15 07-MAY-15 07-MAY-15 07-MAY-15	FRANK LA PLACA EXTERMINATING INC GANAHL LUMBER CO. GHD INC. GOLDMAN, SACHS & CO		2,754.77 26,400.00 19,972.60			Reconciled
358269 358270 358271 358272 358273 358274	07-MAY-15 07-MAY-15 07-MAY-15 07-MAY-15 07-MAY-15 07-MAY-15	FRANK LA PLACA EXTERMINATING INC GANAHL LUMBER CO. GHD INC. GOLDMAN, SACHS & CO GRAINGER GUINET, PATRICK		2,754.77 26,400.00 19,972.60 5,914.98 669.74	11-MAY-15 11-MAY-15	5,914.98 669.74	Reconciled Reconciled
358269 358270 358271 358272 358273 358274 358274 358275	07-MAY-15 07-MAY-15 07-MAY-15 07-MAY-15 07-MAY-15 07-MAY-15	FRANK LA PLACA EXTERMINATING INC GANAHL LUMBER CO. GHD INC. GOLDMAN, SACHS & CO GRAINGER GUINET, PATRICK		2,754.77 26,400.00 19,972.60 5,914.98 669.74	11-MAY-15 11-MAY-15	5,914.98 669.74	Reconciled Reconciled
358268 358269 358270 358271 358272 358273 358273 358275 358275	07-MAY-15 07-MAY-15 07-MAY-15 07-MAY-15 07-MAY-15 07-MAY-15	FRANK LA PLACA EXTERMINATING INC GANAHL LUMBER CO. GHD INC. GOLDMAN, SACHS & CO GRAINGER GUINET, PATRICK GUO, JING H2O INNOVATION USA		2,754.77 26,400.00 19,972.60 5,914.98 669.74	11-MAY-15 11-MAY-15	5,914.98 669.74	Reconciled Reconciled
358269 358270 358271 358272 358273 358274 358274 358275 358276	07-MAY-15 07-MAY-15 07-MAY-15 07-MAY-15 07-MAY-15 07-MAY-15 07-MAY-15 07-MAY-15	FRANK LA PLACA EXTERMINATING INC GANAHL LUMBER CO. GHD INC. GOLDMAN, SACHS & CO GRAINGER GUINET, PATRICK GUO, JING H2O INNOVATION USA INC		2,754.77 26,400.00 19,972.60 5,914.98 669.74 41.89 3,959.28	11-MAY-15 11-MAY-15 12-MAY-15 15-MAY-15	5,914.98 669.74 41.89 3,959.28	Reconciled Reconciled Reconciled Reconciled
358269 358270 358271 358272 358273 358274 358275 358276	07-MAY-15 07-MAY-15 07-MAY-15 07-MAY-15 07-MAY-15 07-MAY-15 07-MAY-15 07-MAY-15	FRANK LA PLACA EXTERMINATING INC GANAHL LUMBER CO. GHD INC. GOLDMAN, SACHS & CO GRAINGER GUINET, PATRICK GUO, JING H2O INNOVATION USA INC HAAKER EQUIPMENT		2,754.77 26,400.00 19,972.60 5,914.98 669.74 41.89 3,959.28	11-MAY-15 11-MAY-15 12-MAY-15 15-MAY-15	5,914.98 669.74	Reconciled Reconciled Reconciled Reconciled
358269 358270 358271 358272 358273 358274 358275 358276 358277	07-MAY-15 07-MAY-15 07-MAY-15 07-MAY-15 07-MAY-15 07-MAY-15 07-MAY-15 07-MAY-15	FRANK LA PLACA EXTERMINATING INC GANAHL LUMBER CO. GHD INC. GOLDMAN, SACHS & CO GRAINGER GUINET, PATRICK GUO, JING H2O INNOVATION USA INC HAAKER EQUIPMENT COMPANY		2,754.77 26,400.00 19,972.60 5,914.98 669.74 41.89 3,959.28 2,402.00	11-MAY-15 11-MAY-15 12-MAY-15 15-MAY-15 11-MAY-15	5,914.98 669.74 41.89 3,959.28 2,402.00	Reconciled Reconciled Reconciled Reconciled
358269 358270 358271 358272 358273 358274 358274 358275 358276 358277 358277	07-MAY-15 07-MAY-15 07-MAY-15 07-MAY-15 07-MAY-15 07-MAY-15 07-MAY-15 07-MAY-15	FRANK LA PLACA EXTERMINATING INC GANAHL LUMBER CO. GHD INC. GOLDMAN, SACHS & CO GRAINGER GUINET, PATRICK GUO, JING H2O INNOVATION USA INC HAAKER EQUIPMENT COMPANY		2,754.77 26,400.00 19,972.60 5,914.98 669.74 41.89 3,959.28 2,402.00	11-MAY-15 11-MAY-15 12-MAY-15 15-MAY-15 11-MAY-15	5,914.98 669.74 41.89 3,959.28 2,402.00	Reconciled Reconciled Reconciled Reconciled
358269 358270 358271 358272 358273 358274 358274 358276 358276 358277 358278 8WD Ledger	07-MAY-15 07-MAY-15 07-MAY-15 07-MAY-15 07-MAY-15 07-MAY-15 07-MAY-15 07-MAY-15 07-MAY-15	FRANK LA PLACA EXTERMINATING INC GANAHL LUMBER CO. GHD INC. GOLDMAN, SACHS & CO GRAINGER GUINET, PATRICK GUO, JING H2O INNOVATION USA INC HAAKER EQUIPMENT COMPANY		2,754.77 26,400.00 19,972.60 5,914.98 669.74 41.89 3,959.28 2,402.00	11-MAY-15 11-MAY-15 12-MAY-15 15-MAY-15 11-MAY-15	5,914.98 669.74 41.89 3,959.28 2,402.00	Reconciled Reconciled Reconciled Reconciled
358269 358270 358271 358272 358273 358274 358274 358276 358277 358277	07-MAY-15 07-MAY-15 07-MAY-15 07-MAY-15 07-MAY-15 07-MAY-15 07-MAY-15 07-MAY-15 07-MAY-15 07-MAY-15 Brance	FRANK LA PLACA EXTERMINATING INC GANAHL LUMBER CO. GHD INC. GOLDMAN, SACHS & CO GRAINGER GUINET, PATRICK GUO, JING H2O INNOVATION USA INC HAAKER EQUIPMENT COMPANY HACH COMPANY Payment Re h : Los Angeles		2,754.77 26,400.00 19,972.60 5,914.98 669.74 41.89 3,959.28 2,402.00 20,308.53 D1-MAY-15 To ccount: Check	11-MAY-15 11-MAY-15 12-MAY-15 15-MAY-15 11-MAY-15 31-MAY-15 ing AP and PF	5,914.98 669.74 41.89 3,959.28	Reconciled Reconciled Reconciled Reconciled

Payment Number	Sequence Num Date	Supplier Name	Site	Payment Amount	Cleared Date	Cleared Amount	Status
Payment Docum	nent : IRWD CHECK						
358279	07-MAY-15	HALL & FOREMAN, INC.		250.00	13-MAY-15	250.00	Reconciled
358280	07-MAY-15	HARRINGTON INDUSTRIAL		316.00	11-MAY-15	316.00	Reconciled
358281	07-MAY-15	PLASTICS LLC HELPMATES STAFFING		672.30	11-MAY-15	672.30	Reconciled

		SERVICES				
358282	07-MAY-15	HILL BROTHERS	16,442.80	13-MAY-15	16,442.80	Reconciled
		CHEMICAL COMPANY	.,		-,	
358283	07-MAY-15	HOME DEPOT USA INC	231.75	13-MAY-15	231.75	Reconciled
358284	07-MAY-15	IBM CORPORATION	254.00	12-MAY-15	254.00	Reconciled
358285	07-MAY-15		1,077.50	11-MAY-15	1,077.50	Reconciled
250005		SUPPLY CO		10 10 15	50 600 50	Reconciled
358286	0/-MAY-15	INLAND POTABLE SERVICES, INC.	79,608.50	19-MAY-15	79,608.50	Reconciled
358287	07-MAY-15	IRVINE PIPE & SUPPLY INC	1,926.38	11-MAY-15	1,926.38	Reconciled
358288	07-MAY-15	IRWD-PETTY CASH	1,456.97	11-MAY-15	1,456.97	Reconciled
		CUSTODIAN				
358289	07-MAY-15	JBR ENGINEERING	762.92	11-MAY-15	762.92	Reconciled
358290	07-MAY-15	JOE RHODES MAINT	838.04	11-MAY-15	838.04	Reconciled
		SERVICE INC				
358291	07-MAY-15	JOHNSTONE SUPPLY KARCHER INSULATION	336.06	11-MAY-15	336.06	Reconciled
358292	07-MAY-15	KARCHER INSULATION	5,418.00	12-MAY-15	5,418.00	Reconciled
358293	07 MAY 15	KENNY THE PRINTER	070 02	11-MAY-15	070 03	Reconciled
		KENNI IHE PRINIER KENT & AMY	16,341.20	11-MAI-15		Reconciled
		DAUIDEDC		CI-IAM-01	10,341.20	Reconciled
358295	07-MAY-15	KIKUCHI, MAKOTO KONECRANES INC	33.68	14-MAY-15	33.68	Reconciled
358296	07-MAY-15	KONECRANES INC	366.00	13-MAY-15	366.00	Reconciled
358297	07-MAY-15	KS DIRECT LLC	3,304,80		3,304.80	
		LABELMASTER		12-MAY-15		Reconciled
		LEE, YI-CHENG	60.80		110.11	Negotiable
	07-MAY-15			11-MAY-15	1,064.90	
		CONSULTING. INC				
358301	07-MAY-15	LENNAR HOMES	780.12	18-MAY-15	780.12 4,426.80	Reconciled
358302	07-MAY-15	LEWIS BRISBOIS	4,426.80	13-MAY-15	4,426.80	Reconciled
		BISGAARD AND				
		SMITH, LLP				
358303	07-MAY-15	LILLESTRAND	594.33	19-MAY-15	594.33	Reconciled
		LEADERSHIP				
		CONSULTING, INC.				
358304	07-MAY-15	MAIN GRAPHICS	211.91	18-MAY-15	211.91	Reconciled
358305	07-MAY-15	MALLEY, KELLY	81.96	19-MAY-15 12-MAY-15	81.96	Reconciled
358306	07-MAY-15	MARSHALL, MELANIE	34.03	12-MAY-15	34.03	Reconciled
IRWD Ledger		Payment Register F	or 01-MAY-15 To	31-MAY-15	Report Date: 01.	-JUN-2015 13:12
BANK: Bank of America N.A.	Branc	h : Los Angeles	Account: Check	ing AP and PR	Page:	
Bank Account Currency:	USD ( US D	ollar)	Payment Curr	ency: USD ( U	S Dollar )	
Payment Type: All		ch : Los Angeles Mollar ) Dis	play Supplier Add	ress: No	- /	
			1 . 1			

	raymence (	ourrency.	000
Display	Supplier	Address:	No

Payment Number	Sequence Num Date	Supplier Name Si	te Payment Amount	Cleared Date	Cleared Amount	Status
	ent : IRWD CHECK					
358307	07-MAY-15	MARVIN GARDENS LLC	96.22	08-MAY-15	96.22	Reconciled
358308		MC MASTER CARR SUPPLY CO		12-MAY-15	1,436.30	Reconciled
358309	07-MAY-15	INC.	271.00	18-MAY-15	271.00	Reconciled
358310	07-MAY-15	MUTUAL PROPANE	55.53	12-MAY-15	55.53	Reconciled
358311		NATIONAL BUSINESS FURNITURE, LLC			2,476.20	Reconciled
358312	07-MAY-15	NATURALWELL, LLC	550.00	11-MAY-15	550.00	Reconciled
358313		NATURES IMAGE INC	986.50	12-MAY-15	986.50	Reconciled
358314	07-MAY-15	NEW PIG CORPORATION	488.44	14-MAY-15	488.44	Reconciled
358315	07-MAY-15	NINYO & MOORE	1,593.50	11-MAY-15	1,593.50	Reconciled
358316	07-MAY-15	OLIN CORPORATION		18-MAY-15		
358317	07-MAY-15	ONESOURCE DISTRIBUTORS LLC	815.05	11-MAY-15	815.05	Reconciled
358318	07-MAY-15	ORANGE COUNTY AUTO PARTS CO	678.75	11-MAY-15	678.75	Reconciled
358319	07-MAY-15	ORANGE COUNTY BUSINESS COUNCIL	5,000.00	14-MAY-15	5,000.00	Reconciled
358320	07-MAY-15	ORANGE COUNTY SANITATION DISTRICT	1,570.00	21-MAY-15	1,570.00	Reconciled
358321	07-MAY-15	OUTSOURCE TECHNICAL LLC	20,212.00	15-MAY-15	20,212.00	Reconciled
358322	07-MAY-15	PACIFIC COAST BOLT CORP	877.40	12-MAY-15	877.40	Reconciled
358323	07-MAY-15	PACIFIC PARTS & CONTROLS INC	399.90	11-MAY-15	399.90	Reconciled
358324	07-MAY-15	PALL ADVANCED SEPARATIONS	56,250.00	18-MAY-15	56,250.00	Reconciled
358325	07-MAY-15	PARKHOUSE TIRE INC	3,020.72	12-MAY-15	3,020.72	Reconciled
358326	07-MAY-15	PINNACLE LANDSCAPE COMPANY	6,560.00	12-MAY-15	6,560.00	Reconciled
358327	07-MAY-15	PONTON INDUSTRIES	2,181.45	12-MAY-15	2,181.45	Reconciled
358328	07-MAY-15	PRAXAIR DISTRIBUTION INC	1,632.10	12-MAY-15	1,632.10	Reconciled
358329	07-MAY-15	PRES-TECH MANUFACTURER'S REPRESENTATIVES, INC.	125.00	11-MAY-15	125.00	Reconciled
358330	07-MAY-15	PRO GROWERS INC	3,317.69	18-MAY-15	3,317.69	Reconciled
358331		PROBOLSKY RESEARCH	46,075.00			

	LLC											
IRWD Ledger		Payment	Register	For 0	1-MAY-1	5 To	31-MAY	-15	Report 1	Date:	01-JUN-2015	13:12
BANK: Bank of America N.A.	Branch : Los J	Angeles		Ac	count: (	Checki	ng AP	and PR	Pa	age:	6	
Bank Account Currency: USD	( US Dollar )				Payment	Curre	ency:	USD ( U	S Dollar	)		
Payment Type: All			Di	splay	Supplie:	r Addr	ess:	No				

Payment Number	Sequence Num Date	Supplier Name	Site Payment Amount	Cleared Date	Cleared Amount	Status
Payment Docum	ent : IRWD CHECK					
358332	07-MAY-15	PRUDENTIAL OVERALL SUPPLY	4,698.84	11-MAY-15	4,698.84	Reconciled
358333	07-MAY-15	PTI SAND & GRAVEL	1,013.29	12-MAY-15	1,013.29	Reconciled
358334	07-MAY-15	RACH, JOHN	27.35	14-MAY-15	27.35	Reconciled
358335	07-MAY-15	RAINBOW DISPOSAL CO INC	330.66			Negotiable
358336	07-MAY-15	RAM AIR ENGINEERING INC	5,840.80	12-MAY-15	5,840.80	Reconciled
358337	07-MAY-15	REED, JAMES D	1,953.47	18-MAY-15	1,953.47	Reconciled
358338	07-MAY-15	RESPONSE ENVELOPE, INC	4,695.30	15-MAY-15	4,695.30	Reconciled
358339	07-MAY-15	RINGCLEAR LLC	72.84	11-MAY-15	72.84	Reconciled
358340	07-MAY-15	RITEWAY AUTO PAINT	2,831.00	11-MAY-15	2,831.00	Reconciled
358341	07-MAY-15	RS HUGHES COMPANY, INC.	1,666.04	11-MAY-15	1,666.04	Reconciled
358342	07-MAY-15	RYAN HERCO PRODUCTS CORP	833.31	11-MAY-15	833.31	Reconciled
358343	07-MAY-15	SANTA ANA BLUE PRINT	538.26	12-MAY-15	538.26	Reconciled
358344	07-MAY-15	SANTA MARGARITA FORD	3,368.33	11-MAY-15	3,368.33	Reconciled
358345	07-MAY-15	SCHINDLER ELEVATOR CORPORATION	174.45	12-MAY-15	174.45	Reconciled
358346	07-MAY-15	SHAMROCK SUPPLY CO	4,216.21	11-MAY-15	4,216.21	Reconciled
358347	07-MAY-15	SIGMA-ALDRICH INC	308.98	13-MAY-15	308.98	Reconciled
358348		SIMI VALLEY LANDFILL AND RECYCLING CENTER	802.38	12-MAY-15	802.38	Reconciled
358349	07-MAY-15	SOUTHERN CALIFORNIA EDISON COMPANY	339,145.54	08-MAY-15	339,145.54	Reconciled
358350	07-MAY-15	SOUTHERN CALIFORNIA SECURITY CENTER,	1,075.28	15-MAY-15	1,075.28	Reconciled
358351	07-MAY-15	INC. SOUTHERN COUNTIES	1,512.49	12-MAY-15	1,512.49	Reconciled
358352	07-MAY-15	LUBRICANTS LLC STANDARD REGISTER COMPANY	2,564.19	12-MAY-15	2,564.19	Reconciled
358353	07-MAY-15	STANTEC CONSULTING SERVICES INC.	17,962.00	13-MAY-15	17,962.00	Reconciled
358354	07-MAY-15	SERVICES INC. STETSON ENGINEERS INC.	914.57	11-MAY-15	914.57	Reconciled
Bank Acco	America N.A. Brand unt Currency: USD ( US ) Type: All	Payment 1 ch : Los Angeles	Register For 01-MAY-15 To Account: Check Payment Curr Display Supplier Add	ing AP and PR ency: USD (	Page:	

Site

Cleared

13-MAY-15

13-MAY-15

19-MAY-15

12-MAY-15

13-MAY-15

18-MAY-15

12-MAY-15

11-MAY-15

11-MAY-15

Cleared Amount

-----

222,473.66

195.48

3,703.65

43.22

65.81

173.65

828.00

943.50

630.56

23,333.37

2,547.31

6,462.50 3,950.00

2,786.45

Payment Amount Date

43.22

65.81

173.65

2,786.45

2,547.31 6,462.50

3,950.00

943.50

3,703.65

222,473.66 13-MAY-15

195.48 14-MAY-15

828.00 11-MAY-15

630.56 12-MAY-15

23,333.37 11-MAY-15

D - 5

#### file:///C:/Users/Pan/AppData/Local/Temp/0FBC005Q.htm

07-MAY-15

07-MAY-15

Payment Number Sequence Num Date Supplier Name

07-MAY-15 SULLY-MILLER

07-MAY-15 TELEDYNE ISCO,

INC.

07-MAY-15 TEMPES, KRISTA

07-MAY-15 TROPICAL PLAZA

07-MAY-15 TRUCPARCO

07-MAY-15 UNDERGROUND

07-MAY-15 UNITED SITE

07-MAY-15

07-MAY-15

07-MAY-15 TESTAMERICA LABORATORIES, INC

> ELEVATOR CORPORATION

CONTRACTING CO.

THE GAS COMPANY

SERVICE ALERT OF SOUTHERN CALIFORNIA

VCI CONSTRUCTION

THYSSENKRUPP

NURSERY INC

SERVICES OF CALIFORNIA INC

07-MAY-15 UNITED STATES POST

V-KOOL INC.

07-MAY-15 VA CONSULTING, INC

OFFICE

INC

Payment Document : IRWD CHECK

358355

358356

358357

358358

358359

358360

358361

358362

358363

358364

358365

358366

358367

358368

Status

\_\_\_\_

Reconciled

358369	07-MAY-15	VERIZON CALIFORNIA	266.38	13-MAY-15	266.38	Reconciled
		INC				
358370	07-MAY-15	VERIZON WIRELESS	6,187.13	18-MAY-15	6,187.13	Reconciled
		SERVICES LLC				
358371	07-MAY-15	VERTEX INC	3,950.00	12-MAY-15	3,950.00	Reconciled
358372	07-MAY-15	VIJ, PRABHA	382.96			Negotiable
358373	07-MAY-15	VULCAN MATERIALS	1,352.39	11-MAY-15	1,352.39	Reconciled
		COMPANY				
358374	07-MAY-15	WANG, BIN	16.11	12-MAY-15	16.11	Reconciled
358375	07-MAY-15	WASTE MANAGEMENT	2,147.59	12-MAY-15	2,147.59	Reconciled
		OF ORANGE COUNTY				
358376	07-MAY-15	WAXIE'S	208.30	12-MAY-15	208.30	Reconciled
		ENTERPRISES, INC				
358377	07-MAY-15	WECK LABORATORIES	14,325.00	19-MAY-15	14,325.00	Reconciled
		INC				
358378	07-MAY-15	WESTERN INDUSTRIAL	14,559.49	19-MAY-15	14,559.49	Reconciled
		ELECTRIC INC				
358379	07-MAY-15	WIRELESS	864.00	15-MAY-15	864.00	Reconciled
		WATCHDOGS, LLC				
IRWD Ledger		Payment Register For	01-MAY-15 To	31-MAY-15	Report Date: 01-	-JUN-2015 13:12
BANK Bank of America N A	Branc	1 5	Account: Check		-	8

 BANK: Bank of America N.A.
 Branch : Los Angeles
 Account: Checking AP and PR
 Page: 8

 Bank Account Currency: USD (US Dollar)
 Payment Currency: USD (US Dollar)

 Payment Type: All
 Display Supplier Address: No

ayment Number	Sequence Num	Date	Supplier Name	Site	Payment Amount	Cleared Date	Cleared Amount	Statı
Payment Docume								
358380		07-MAY-15	WOODRUFF, SPRADLIN & SMART APC	r	2,720.40	11-MAY-15	2,720.40	Reconciled
358381		07-MAY-15			16.63	13-MAY-15	16.63	Reconciled
358382		07-MAY-15	YSI INCORPORATED		2,910.77	12-MAY-15	2,910.77	
358383		07-MAY-15	ZEBRON CONTRACTING	;	32,440.00	15-MAY-15	32,440.00	Reconciled
358384		07-MAY-15	ZHANG, SHU-TIAN		22.10			Negotiable
358385			ZHONG, CHONGHUA			11-MAY-15	517.00	
358386			ICHINOSE, HIROO	KANAGAWA				Negotiable
358387			Kalinsky, Arseny (Arseny)			15-MAY-15	5.67	
358388			Bowman, Brandon (Brandon)		18.40			Negotiable
358389		14-MAY-15	Wilson, Brett		750.00			Reconciled
358390		14-MAY-15	Wilson, Brett Spangenberg, Carl W (Carl)		425.77	18-MAY-15	425.77	Reconciled
358391		14-MAY-15	Legault, Dan (Dan)		89.99	18-MAY-15	89.99	Reconciled
358392		14-MAY-15	Perez, David M (David)		97.18	27-MAY-15	97.18	Reconciled
358393			Doyle, Earl W			18-MAY-15	225.32	
358394		14-MAY-15	Leal, Eliberto (Eliberto)		58.30	18-MAY-15	58.30	Reconciled
358395			Garza, Gaspar		242.64	22-MAY-15	242.64	Reconciled
358396			Cho, Harry K (Harry)			18-MAY-15	123.63	Reconciled
358397			Perez, Jesus J (Jesus)		25.59			Negotiable
358398		14-MAY-15	Moore, Jonathon C (Jon)		77.00			Negotiable
358399			Lewis, Lyndy R			18-MAY-15		
358400			Marshall, Matt I (Matt)			21-MAY-15	31.20	Reconciled
358401		14-MAY-15	Hoffman, Michael John		86.39			Voided
358402			Sheilds, Patrick		30.00			Negotiable
358403			Harlow, Rusty (Rusty)		86.39	26-MAY-15	86.39	Reconciled
358404			Tegel, Zackariah W (Zack)		99.00			Negotiable
358405			Pio, Christine R (Chris)			18-MAY-15	61.53	Reconciled
358406		15-MAY-15	Reinhart, Douglas J		585.70	22-MAY-15	585.70	Reconciled
358407		15-MAY-15	Perez, Martin C (Martin)		120.00	26-MAY-15	120.00	Reconciled
RWD Ledger			Payment	Register For			Report Date: 01-	-JUN-2015 13
Bank Accou	America N.A. unt Currency: Type: All		ch : Los Angeles Dollar )		Account: Check Payment Curr ay Supplier Add	ency: USD (		9

Payment Number  Payment Docum	Sequence Num Date 	Supplier Name Site	Payment Amount	Cleared Date	Cleared Amount	Status
358408	15-MAY-15	Matheis, Mary Aileen	636.72	26-MAY-15	636.72	Reconciled
358409	15-MAY-15		1,230.99	18-MAY-15	1,230.99	Reconciled
358410	15-MAY-15		50.50	19-MAY-15	50.50	Reconciled
358411	15-MAY-15	LaMar, Steven E	124.40	20-MAY-15	124.40	Reconciled
358412	15-MAY-15	WALTERS WHOLESALE LONG BEACH ELECTRIC	5,967.58	19-MAY-15	5,967.58	Reconciled

358413	15-MAY-15	ADS LLC	1,991.00	18-MAY-15	1,991.00	Reconciled
358414	15-MAY-15	AGILENT	764.64	18-MAY-15	764.64	Reconciled
		TECHNOLOGIES, INC.				
358415	15-MAY-15	AIRGAS-WEST, INC.	1,175.88	18-MAY-15	1,175.88	Reconciled
358416	15-MAY-15	AKM CONSULTING	23,290.00	20-MAY-15	23,290.00	Reconciled
		ENGINEERS, INC.				
358417	15-MAY-15	ALL AMERICAN SEWER	522.51	18-MAY-15	522.51	Reconciled
		TOOLS				
358418	15-MAY-15	ALPHA TRAFFIC	520.00	18-MAY-15	520.00	Reconciled
		SERVICES, INC.				
358419	15-MAY-15	ANTHEM BLUE CROSS	562.26	18-MAY-15	562.26	Reconciled
358420	15-MAY-15	APCO GRAPHICS INC	161.70	18-MAY-15	161.70	Reconciled
358421	15-MAY-15	ARCADIS U.S., INC.	83,095.92	22-MAY-15	83,095.92	Reconciled
358422	15-MAY-15	ARMANI, SHANNON	156.41			Negotiable
358423	15-MAY-15	ASSOCIATION OF	33,054.14	22-MAY-15	33,054.14	Reconciled
		CALIFORNIA WATER				
		AGENCIES/JPIA				
358424	15-MAY-15	AT&T	1,627.93	20-MAY-15	1,627.93	Reconciled
358425	15-MAY-15	AT&T		19-MAY-15	2,014.33	Reconciled
358426	15-MAY-15	ATHENS SERVICES	5,121.63	20-MAY-15	5,121.63	Reconciled
358427	15-MAY-15	BIGWIG MONSTER,	450.00	18-MAY-15	450.00	Reconciled
		LLC				
358428	15-MAY-15	BURKE, WILLIAMS &	130.00	19-MAY-15	130.00	Reconciled
		SORENSEN, LLP				
358429	15-MAY-15	C WELLS PIPELINE	652.86	21-MAY-15	652.86	Reconciled
		MATERIALS INC				
358430	15-MAY-15	CALIFORNIA	3,670.00	21-MAY-15	3,670.00	Reconciled
		BARRICADE INC				
358431	15-MAY-15	CANON FINANCIAL	8,422.12	19-MAY-15	8,422.12	Reconciled
		SERVICES, INC				
358432	15-MAY-15	CANON SOLUTIONS	6,432.40	18-MAY-15	6,432.40	Reconciled
		AMERICA, INC.				
358433	15-MAY-15	CEMEX, INC.	1,927.80	18-MAY-15	1,927.80	Reconciled
358434	15-MAY-15	CHEM TECH	13,516.80			Negotiable
		INTERNATIONAL INC				
358435	15-MAY-15	CITY CIRCUIT	189.00	20-MAY-15	189.00	Reconciled
		BREAKERS				
IRWD Ledger			r For 01-MAY-15 To			
				1 a.m. 1 mm		1.0

BANK: Bank of America N.A. Branch : Los Angeles Bank Account Currency: USD ( US Dollar ) Payment Type: All

Account: Checking AP and PR Page: 10 Payment Currency: USD (US Dollar) Display Supplier Address: No

yment Number Seque	ence Num Date	Supplier Name Site	Payment Amount	Date	Cleared Amount	Stat
Payment Document :						
58436	15-MAY-15	CIVILSOURCE, INC.	32 732 00	22-MAY-15	32,732.00	Reconciled
58437		CLEAN ENERGY		21-MAY-15	1,098.89	Reconciled
58438				26-MAY-15		
		CLEARINGHOUSE			477.67	Reconciled
58439	15-MAY-15	COAST PLUMBING HEATING AND AIR, INC	4,890.00	18-MAY-15	4,890.00	Reconciled
58440	15-MAY-15	COMMERCIAL DOOR OF ORANGE COUNTY, INC.	9,544.31	20-MAY-15	9,544.31	Reconciled
58441	15-MAY-15	CORELOGIC INC	84.00	21-MAY-15	84.00	Reconciled
58442	15-MAY-15		144.30		144.30	Reconciled
		INCORPORATED				
58443		CREDENTIAL CHECK CORPORATION	1,062.00	19-MAY-15	1,062.00	Reconciled
58444	15-MAY-15	DDB ENGINEERING, INC.	1,080.00	20-MAY-15	1,080.00	Reconciled
58445	15-MAY-15	DISCOVERY SCIENCE CENTER	7,503.78	20-MAY-15	7,503.78	Reconciled
58446	15-MAY-15	DMS FACILITY SERVICES, INC.	270.25	19-MAY-15	270.25	Reconciled
58447	15-MAY-15	EAGLE AERIAL IMAGING	18,900.00	22-MAY-15	18,900.00	Reconciled
58448	15-MAY-15	EAGLE PRINT DYNAMICS	961.90	18-MAY-15	961.90	Reconciled
58449	15-MAY-15	EDUCATIONAL CREDIT MANAGEMENT CORPORATION	199.71	19-MAY-15	199.71	Reconciled
58450	15-MAY-15	EI&C ENGINEERING	31,590.00	27-MAY-15	31,590.00	Reconciled
58451	15-MAY-15	EMERGENCY POWER CONTROLS INC	2,400.00	20-MAY-15	2,400.00	Reconciled
58452	15-MAY-15	EMPLOYEE BENEFIT SPECIALIST, INC	1,040.00	19-MAY-15	1,040.00	Reconciled
58453	15-MAY-15	ENTERPRISE SECURITY, INC	393.75	18-MAY-15	393.75	Reconciled
58454	15-MAY-15	ENVIRONMENTAL RESOURCE ASSOCIATES	2,789.50	21-MAY-15	2,789.50	Reconciled
58455	15-MAY-15	ENVIRONMENTAL SCIENCE ASSOCIATES	32,422.32	22-MAY-15	32,422.32	Reconciled
58456	15-MAY-15	EXECUTIVE LIGHTING & ELECTRIC	7,108.91	20-MAY-15	7,108.91	Reconciled
58457	15-MAY-15	FARRELL & ASSOCIATES	124.91	22-MAY-15	124.91	Reconciled
58458	15-MAY-15		226 60	20-MAY-15	336.68	Reconciled
58459					1,950.00	Reconciled
10419		FERGUSON, DAVID	1,950.00	26-MAY-15	1,950,00	Reconciled

BANK: Bank of America N.A.	Branch : Los Angeles
Bank Account Currency:	USD ( US Dollar )
Payment Type: All	

Account: Checking AP and PR Page: 11 Payment Currency: USD (US Dollar) Display Supplier Address: No

ayment Number	Sequence Num Date	Supplier Name Site	e Payment Amount	Date	Cleared Amount	Stat
	ent : IRWD CHECK					
358460	15-MAY-15	LIFE INSURANCE	6,203.69	20-MAY-15	6,203.69	Reconciled
358461	15-MAY-15	COMPANY FIRST CHOICE SERVICES	248.78	20-MAY-15	248.78	Reconcile
358462	15-MAY-15		2,504.94	20-MAY-15	2,504.94	Reconcile
358463		FLEET SOLUTIONS		18-MAY-15	4,366.15	Reconcile
358464	15-MAY-15	FORESTRY SUPPLIERS	258.93	18-MAY-15	258.93	Reconcile
358465	15-MAY-15	FUSCOE ENGINEERING, INC	13,500.00	20-MAY-15	13,500.00	Reconcile
358466	15-MAY-15	GANAHL LUMBER CO.	879 76	20-MAY-15	879.76	Reconcile
358467		GHD INC.	879.76 25,080.00	22-MAY-15	25 080 00	Reconcile
358468		GRAINGER	3,465.15	19-MAY-15		Reconcile
	15-MAY-15	GRAINGER	3,465.15	19-MA1-15	3,465.15 179.34	Reconcile
358469	15-MAY-15	HACH COMPANY HAMILTON, KURT	1,143.67	18-MAY-15	1/9.34	Reconcile
358470	15-MAY-15	HAMILTON, KURT	1,143.67			Negotiabl
358471	15-MAY-15	ASSOCIATES			1,998.00	
358472		INC	202,494.73			
358473	15-MAY-15	HELPMATES STAFFING SERVICES				Reconcile
358474	15-MAY-15	HILL BROTHERS CHEMICAL COMPANY	7,886.30	19-MAY-15	7,886.30	Reconcile
358475	15-MAY-15	HOME DEPOT USA INC	521.90	20-MAY-15	521.90	Reconcile
358476	15-MAY-15	HUNSAKER & ASSOCIATES IRVINE		19-MAY-15	672.00	Reconcile
358477	15-MAY-15	HYDRO-SCAPE PRODUCTS INC	138.03	18-MAY-15	138.03	Reconcile
358478	15-MAY-15	IBM CORPORATION	925.00	20-MAY-15	925.00	Reconcile
358479		II FUELS INC	20,305.72	20-MAY-15	925.00 20,305.72	Reconcile
358480		INDUSTRIAL METAL SUPPLY CO		18-MAY-15	476.37	Reconcile
358481	15-MAY-15	IRVINE COMMUNITY DEVELOPMENT COMPANY LLC	405,096.50	26-MAY-15	405,096.50	Reconcile
358482	15-MAY-15	IRVINE PIPE & SUPPLY INC	2,732.45	18-MAY-15	2,732.45	Reconcile
358483	15-MAY-15	IRWD EMPLOYEE ASSOCIATION	760.00			Negotiabl
358484	15-MAY-15	JCI JONES	3,315.63	19-MAY-15	3,315.63	Reconcile
358485	15-MAY-15 15-MAY-15	JOHN CRANE, INC.	681.35	20-MAY-15	681.35	Reconcile
358486	15-MAY-15	JOHN MICHAEL COVAS	681.35 194.20	22-MAY-15	194 20	Reconcile
RWD Ledger	10 PM1-10	Datmont Dogi	ster For 01-MAY-15 To	31_MAV_15	Peport Date: 01	_ TIN_2015 1
DANK. Dopk of	Amorica N A Deca	rayment Regis		JI-MAI-IJ	Report Date: 01	100N-2010 1
DAWN: Bdlik OI .	America N.A. Brand	ch : Los Angeles Dollar )	ACCOUNT: Check	ING AF AND PR	raye:	12
Bank Acco	unt currency: USD ( US I	ollar)	Payment Curr	encv: USD (	us vollar)	

ayment Number	Sequence Num Date	Supplier Name Sit	e Payment Amount		Cleared Amount	Statu
Payment Docume	nt : IRWD CHECK					
358487	15-MAY-15	KIM, SOON TAE	1,350.00	19-MAY-15	1,350.00	Reconciled
358488	15-MAY-15	LA HABRA FENCE COMPANY INC	4,947.00	19-MAY-15	4,947.00	Reconciled
358489	15-MAY-15	LCS TECHNOLOGIES, INC.	6,625.00	18-MAY-15	6,625.00	Reconciled
358490	15-MAY-15	LEE & RO, INC.	7,945.00	18-MAY-15	7,945.00	Reconciled
358491	15-MAY-15	MARK COMPANY	1,239.45			Negotiable
358492	15-MAY-15	MC FADDEN-DALE INDUSTRIAL	767.78	19-MAY-15	767.78	Reconciled
358493	15-MAY-15	MC MASTER CARR SUPPLY CO	1,560.20	21-MAY-15	1,560.20	Reconciled
358494	15-MAY-15	MCCALL'S METERS, INC.	2,553.65	19-MAY-15	2,553.65	Reconciled
358495	15-MAY-15	NATIONAL READY MIXED CONCRETE CO.	1,599.80	18-MAY-15	1,599.80	Reconciled
358496	15-MAY-15	NEPTUNE TECHNOLOGY GROUP, INC.	125,984.16	21-MAY-15	125,984.16	Reconciled
358497	15-MAY-15	NEW RESOURCES GROUP INC	1,042.00	18-MAY-15	1,042.00	Reconciled
358498	15-MAY-15	NOVACOAST INC	16,187.50	20-MAY-15	16,187.50	Reconciled
358499	15-MAY-15	OLIN CORPORATION	19,944.54	22-MAY-15	19,944.54	Reconciled
358500	15-MAY-15	ONESOURCE DISTRIBUTORS LLC	23,042.33	20-MAY-15	23,042.33	Reconciled
358501	15-MAY-15	ORANGE COUNTY FIRE AUTHORITY	1,868.00	19-MAY-15	1,868.00	Reconciled
358502	15-MAY-15	ORANGE COUNTY TREASURER	3,200.00	18-MAY-15	3,200.00	Reconciled
358503	15-MAY-15		4,375.00	18-MAY-15	4,375.00	Reconciled

		ENGINEERING				
358504	15-MAY-15	PACIFIC GAS AND	24.18	18-MAY-15	24.18	Reconciled
		ELECTRIC COMPANY				
358505	15-MAY-15	PAPER DEPOT	778.07	22-MAY-15	778.07	Reconciled
		DOCUMENT				
		DESTRUCTION LLC				
358506	15-MAY-15	PARKHOUSE TIRE INC	652.54	19-MAY-15	652.54	Reconciled
358507	15-MAY-15	PEARPOINT	320.19	18-MAY-15	320.19	Reconciled
358508	15-MAY-15	PERS LONG TERM	720.46	20-MAY-15	720.46	Reconciled
		CARE				
358509	15-MAY-15	PRAXAIR	1,773.02	19-MAY-15	1,773.02	Reconciled
		DISTRIBUTION INC				
358510	15-MAY-15	PRO MOBILE AUTO	250.00	18-MAY-15	250.00	Reconciled
		DETAILING				
358511	15-MAY-15	PRUDENTIAL OVERALL	154.30	18-MAY-15	154.30	Reconciled
		SUPPLY				
358512	15-MAY-15	PSB INTEGRATED	3,189.50	18-MAY-15	3,189.50	Reconciled
		MARKETING				
IRWD Ledger		Payment Register For	01-MAY-15 To	31-MAY-15	Report Date: 01-	JUN-2015 13:12
BANK: Bank of America N.A.	Branc	h : Los Angeles	Account: Check	ing AP and PR	Page: 1	13

BANK: Bank of America N.A. Branch : Los Angeles Bank Account Currency: USD ( US Dollar ) Payment Type: All Account: Checking AP and PR Pag Payment Currency: USD (US Dollar) Display Supplier Address: No

yment Number	Sequence Num Date	Supplier Name Site	e Payment Amount	Date	Cleared Amount	Stat
	ent : IRWD CHECK					
raymene bocan	ene . nub ender					
358513	15-MAY-15	PTI SAND & GRAVEL INC	540.29	26-MAY-15	540.29	Reconciled
358514	15-MAY-15	QUALITY LAWN SERVICE	185.00	19-MAY-15	185.00	Reconciled
358515	15-MAY-15	R&B AUTOMATION INC	6,509.59	19-MAY-15	6,509.59	Reconciled
58516	15-MAY-15	RAM AIR ENGINEERING INC	2,266.17	19-MAY-15	2,266.17	Reconciled
58517	15-MAY-15	RED HAWK FIRE & SECURITY (CA) LLC	850.00	19-MAY-15	850.00	Reconciled
58518	15-MAY-15	RED HAWK FIRE & SECURITY (CA) LLC	550.00	19-MAY-15	550.00	Reconciled
58519	15-MAY-15	RICHARD C SLADE & ASSOCIATES LLC	18,480.00	27-MAY-15	18,480.00	Reconciled
58520	15-MAY-15	SANTA ANA BLUE PRINT	501.79	19-MAY-15	501.79	Reconciled
58521	15-MAY-15	SANTA MARGARITA WATER DISTRICT	26,370.51	20-MAY-15	26,370.51	Reconciled
58522	15-MAY-15	SEAL ANALYTICAL INC	327.22	19-MAY-15	327.22	Reconciled
58523	15-MAY-15	SHAMROCK SUPPLY CO INC	375.11	18-MAY-15	375.11	Reconciled
58524	15-MAY-15	SOUTH COAST WATER CO.	40.00	21-MAY-15	40.00	Reconciled
58525	15-MAY-15	SOUTHERN CALIFORNIA EDISON COMPANY	193,017.68	18-MAY-15	193,017.68	Reconciled
58526	15-MAY-15	SOUTHERN CALIFORNIA EDISON COMPANY	2,065.92	20-MAY-15	2,065.92	Reconciled
358527	15-MAY-15	SOUTHERN CALIFORNIA SECURITY CENTER, INC.	370.55	27-MAY-15	370.55	Reconcileo
58528	15-MAY-15	SPARKLETTS	400.18	26-MAY-15	400.18	Reconciled
58529	15-MAY-15	STEVEN ENTERPRISES	1,051.92	18-MAY-15	1,051.92	Reconciled
58530	15-MAY-15	SULLY MILLER CONTRACTING CO	1,453.91	18-MAY-15	1,453.91	Reconciled
58531	15-MAY-15	TAIT ENVIRONMENTAL SERVICES INC	2,470.70	20-MAY-15	2,470.70	Reconciled
58532	15-MAY-15	TELEDYNE INSTRUMENTS, INC.	5,169.96	22-MAY-15	5,169.96	Reconciled
58533	15-MAY-15	TESTAMERICA LABORATORIES, INC	532.15	20-MAY-15	532.15	Reconciled
58534	15-MAY-15	THE GAS COMPANY		26-MAY-15		Reconciled
WD Ledger		Payment Regis	ster For 01-MAY-15 To	31-MAY-15	Report Date: 01	-JUN-2015 13
BANK: Bank of	America N.A. Bran	ch : Los Angeles				14
	ount Currency: USD ( US			ency: USD (		
	Type: All		Display Supplier Add			

Payment Number	Sequence Num Date	Supplier Name	Site	Payment Amount	Cleared Date	Cleared Amount	Status
Payment Docum	ent : IRWD CHECK						
358535	15-MAY-15	TROPICAL PLAZA NURSERY INC		8,526.86	18-MAY-15	8,526.86	Reconciled
358536	15-MAY-15	TRUCPARCO		194.14	22-MAY-15	194.14	Reconciled
358537	15-MAY-15	TRUGREEN LANDCARE		280.00	18-MAY-15	280.00	Reconciled
358538	15-MAY-15	U.S. HEALTHWORKS MEDICAL GROUP, P.C.		460.00	18-MAY-15	460.00	Reconciled
358539	15-MAY-15	ULTRA SCIENTIFIC		1,428.85	19-MAY-15	1,428.85	Reconciled
358540	15-MAY-15	UNITED PARCEL SERVICE INC		147.98	18-MAY-15	147.98	Reconciled

358541	15-MAY-15	USA BLUEBOOK		143.23	26-MAY-15	143.23	Reconciled
358542	15-MAY-15	UTILITY SYSTEMS SCIENCE & SOFTWAR INC.	Е	11,862.00	20-MAY-15	11,862.00	Reconciled
358543	15-MAY-15	VERIZON CALIFORNI	A	49.33	20-MAY-15	49.33	Reconciled
358544	15-MAY-15	VERTECH INDUSTRIA SYSTEMS, LLC	L	22,877.03	21-MAY-15	22,877.03	Reconciled
358545	15-MAY-15	VWR INTERNATIONAL	,	4,875.68	19-MAY-15	4,875.68	Reconciled
358546	15-MAY-15	WASTE MANAGEMENT OF ORANGE COUNTY		2,541.85	18-MAY-15	2,541.85	Reconciled
358547	15-MAY-15	WATERSMART SOFTWARE, INC		7,500.00	18-MAY-15	7,500.00	Reconciled
358548	15-MAY-15	WAXIE'S ENTERPRISES, INC		507.45	19-MAY-15	507.45	Reconciled
358549	15-MAY-15	WECK LABORATORIES		24,820.00	20-MAY-15	24,820.00	Reconciled
358550	15-MAY-15	WOODBRIDGE SOMERSET		1,235.10	22-MAY-15	1,235.10	Reconciled
358551	15-MAY-15	YP LLC		123.50	19-MAY-15	123.50	Reconciled
358552	15-MAY-15	ZEBRON CONTRACTIN	G	61,210.00	20-MAY-15	61,210.00	Reconciled
358553	15-MAY-15	ZEE MEDICAL SERVICE CO		1,240.24	18-MAY-15	1,240.24	Reconciled
358554		ALLIANT INSURANCE SERVICES, INC	PURCHASE_P AY	56,790.00	18-MAY-15	56,790.00	Reconciled
358555	19-MAY-15	JCI JONES CHEMICALS INC	CINCINNATI	5,505.50	26-MAY-15	5,505.50	Reconciled
358556	21-MAY-15	Nieto, Agustin		50.02	27-MAY-15	50.02	Reconciled
358557	21-MAY-15	Legault, Dan (Dan	)	750.00	26-MAY-15	750.00	Reconciled
358558	21-MAY-15	La, Jason (Jason)		62.10			Negotiable
358559	21-MAY-15	Figueroa, Jorge (Jorge)		750.00	26-MAY-15	750.00	Reconciled
358560	21-MAY-15	Pfister, Ken D (Ken)		155.37	26-MAY-15	155.37	Reconciled
IRWD Ledger						Report Date: 01-	-JUN-2015 13:12
BANK: Bank of America N.A. Bank Account Currency:	Branc	h : Los Angeles		Account: Check	ing AP and PR	Page:	L5
Bank Account Currency:	USD ( US E	ollar )		Payment Curre	ency: USD (	US Dollar )	
Payment Type: All			Displ	ay Supplier Addı	ress: No		

ayment Number	Sequence Num Date	Supplier Name Site	Payment Amount	Cleared Date	Cleared Amount	Stat
	ent : IRWD CHECK					
358561	21-MAY-15	Oldewage, Lars D (Lars)	508.69	26-MAY-15	508.69	Reconciled
358562		Bonkowski, Leslie	192.97	22-MAY-15	192.97	Reconciled
358563	21-MAY-15	Stuvick, Lindsev R	124.07	21-MAY-15	124.07	Reconciled
358564	21-MAY-15	Stuvick, Lindsey R Howell, Martin W (Marty)	300.00			Negotiable
358565	21-MAY-15	Veeh, Matthew R	13.80			Negotiable
358566		Velazquez, Moises	86.39	26-MAY-15	86.39	
358567	21-MAY-15	Ruiz, Ricky (Ricky)	20.02			Negotiable
358568	21-MAY-15	Donnelly, Stephen P (Stephen)	321.00	26-MAY-15	321.00	Reconcile
358569	21-MAY-15		23.24			Negotiabl
358570	21-MAY-15	Norman, Tammy Fournier, Tanja L (Tanja)	69.37	21-MAY-15	69.37	
358571	21-MAY-15	Bonkowski, Thomas J (Thomas)	28.87	22-MAY-15	28.87	Reconcile
358572	21-MAY-15	ORANGETREE CONDO PAY	5,280 30			Negotiabl
358573		ORANGETREE CONDO PAY	5,280.30 4,006.37			Negotiabl
358574		ORANGETREE CONDO PAY	5,827.89			Negotiabl
358575	21-MAY-15	ADVANCED	2,187.90	26-MAY-15	2,187.90	
358576	21-MAY-15	AIRGAS-WEST, INC.	1,306.43	26-MAY-15	1,306.43	Reconcile
358577	21-MAY-15	ALPHA TRAFFIC SERVICES, INC.	570.00	27-MAY-15	570.00	Reconcile
358578	21-MAY-15	APPLIED INDUSTRIAL TECHNOLOGIES - CA LLC	32.40	26-MAY-15	32.40	Reconcile
358579	21-MAY-15	ARC-ZONE.COM, INC	47.52	27-MAY-15	47.52	Reconcile
358580	21-MAY-15		47.52 3,537.82			Negotiabl
358581	21-MAY-15	ΑΤ&Τ	48.36	27-MAY-15	48.36	
358582	21-MAY-15	AUSTIN HARDWOODS, INC	170.66	27-MAY-15	170.66	Reconcile
358583	21-MAY-15	AUTOZONE PARTS, INC.	52.56	27-MAY-15	52.56	Reconcile
358584	21-MAY-15	BATTERIES PLUS AND BATTERIES PLUS BULBS	509.42			Negotiabl
358585	21-MAY-15	BATTERY SPECIALTIES	114.63			Negotiabl
358586	21-MAY-15	BDC SPECIAL WASTE	207.20	26-MAY-15	207.20	Reconcile
358587		BELL TOWER FLORIST & GIFTS				Negotiabl
358588	21-MAY-15	BILL'S SWEEPING SERVICE INC	460.00	27-MAY-15	460.00	Reconcile
RWD Ledger BANK: Bank of A	America N.A. Bran	Payment Regis	ter For 01-MAY-15 To Account: Check	31-MAY-15 ing AP and PR	Report Date: 01 Page:	-JUN-2015 1

Bank Account Currency: USD ( US Dollar ) Payment Type: All Payment Currency: USD ( US Dollar ) Display Supplier Address: No

Payment Number Sequence Nur	n Date	Supplier Name Si	ite Payment Am	Cleared ount Date	Cleared Amount	Status
Payment Document : IRWD CH						
358589	21-MAY-15	BIOMAGIC INC	8,522	.49 26-MAY-15	8,522.49	Reconciled
358590	21-MAY-15	BORCHARD SURVEYING & MAPPING, INC.	1,865	.00		Negotiable
358591	21-MAY-15	BOWIE, ARNESON, WILES & GIANNONE	35,381	.33		Negotiable
358592	21-MAY-15	CALIFORNIA BARRICADE INC	6,055	.00 27-MAY-15	6,055.00	Reconciled
358593	21-MAY-15	CALIFORNIA STATE UNIVERSITY, FULLERTON	2,800	.00		Negotiable
358594	21-MAY-15	CANON FINANCIAL SERVICES, INC	600	.48 27-MAY-15	600.48	Reconciled
358595	21-MAY-15	CAROLLO ENGINEERS,	20,239	.00		Negotiable
358596	21-MAY-15	CITY OF ORANGE	133	.93 26-MAY-15	133.93	Reconciled
358597		CITY OF SANTA ANA		.19 26-MAY-15		
358598		CLA-VAL COMPANY				Reconciled
358599		CNC ENGINEERING,	3,040 2,250	.00	3,040.90	Negotiable
358600	21-MAY-15	COX COMMUNICATIONS	109	.00 26-MAY-15	109.00	Reconciled
358601		CREDENTIAL CHECK CORPORATION	365			Reconciled
358602	21-MAY-15	CROCKER & CROCKER	7,747	41 26-MAY-15	7,747.41	Reconciled
358603		D & G SIGNS	2,115		.,	Negotiable
358604		DEZURIK INC	1,408			Negotiable
358605		DIRECTV INC		.15 27-MAY-15	117.15	
358606		ELABRA INC	980			
358607		ELITE EQUIPMENT, INC.			980.00	Negotiable
358608	21-MAY-15		645	00 26-MAY-15	645.00	Reconciled
358609		ENVIRONMENTAL RESOURCE ASSOCIATES	4,111		010100	Negotiable
358610	21-MAY-15	EXECUTIVE LIGHTING & ELECTRIC	526	.35 27-MAY-15	526.35	Reconciled
358611	21-MAY-15	EXPRESSAIR	71	.40		Negotiable
358612		FASTENAL COMPANY		.64 27-MAY-15	520.64	
358613	21-MAY-15		143			Negotiable
358614		FIRE EXTINGUISHING SAFETY & SERVICE		.63 27-MAY-15	479.63	
358615	21-MAY-15	FIRST AMERICAN TITLE CO.	1,750	.00 26-MAY-15	1,750.00	Reconciled
358616		FIRST CHOICE	1,026	.22		Negotiable
358617 RWD Ledger	21-MAY-15	FISERV	15,157	.18		Negotiable
RWD Ledger		Payment Rec	gister For 01-MAY-15		Beport Date: 01	
BANK: Bank of America N.A.						17

 BANK: Bank of America N.A.
 Branch: Los Angeles
 Account: Checking AP and PR
 Page:
 17

 Bank Account Currency: USD (US Dollar)
 Payment Currency:
 USD (US Dollar)

 Payment Type: All
 Display Supplier Address:
 No

Payment Number	Sequence Num Date	Supplier Name Si	ite Payment Amount	Cleared Date	Cleared Amount	Status
Payment Docum	ent : IRWD CHECK					
358618	21-MAY-15	FISHER SCIENTIFIC COMPANY LLC	4,311.50	26-MAY-15	4,311.50	Reconciled
358619	21-MAY-15	FLOW SCIENCE INCORPORATED	4,531.50			Negotiable
358620	21-MAY-15	FRASER, SUSAN	56.74	26-MAY-15	56.74	Reconciled
358621	21-MAY-15	GANAHL LUMBER CO.	118.18			Negotiable
358622	21-MAY-15	GENERAL PUMP COMPANY INC	308,786.10			Negotiable
358623	21-MAY-15	GEORGE T HALL CO INC	123.54	27-MAY-15	123.54	Reconciled
358624	21-MAY-15	GRAINGER	807.43	26-MAY-15	807.43	Reconciled
358625	21-MAY-15	GRAYBAR ELECTRIC COMPANY	2,951.49	26-MAY-15	2,951.49	Reconciled
358626	21-MAY-15	H20 INNOVATION USA	3,959.28	27-MAY-15	3,959.28	Reconciled
358627	21-MAY-15	HACH COMPANY	1,601.07	27-MAY-15	1,601.07	Reconciled
358628	21-MAY-15	HARPER & ASSOCIATES ENGINEERING INC	4,375.00		·	Negotiable
358629	21-MAY-15	HELPMATES STAFFING SERVICES	1,550.25	26-MAY-15	1,550.25	Reconciled
358630	21-MAY-15	HICKMAN, LORRAINE	1.02	27-MAY-15	1.02	Reconciled
358631	21-MAY-15	HILL BROTHERS CHEMICAL COMPANY	9,233.35	26-MAY-15	9,233.35	Reconciled
358632	21-MAY-15	HOME DEPOT USA INC	771.13			Negotiable
358633	21-MAY-15	HUB CONSTRUCTION SPECIALTIES, INC.	2,646.00	26-MAY-15	2,646.00	
358634	21-MAY-15	INDUSTRIAL METAL SUPPLY CO	585.29	26-MAY-15	585.29	Reconciled
358635	21-MAY-15	INLAND EMPIRE	20.00	27-MAY-15	20.00	Reconciled

		UTILITIES AGENCY				
358636	21-MAY-15	IRVINE PIPE &	1,496.85	26-MAY-15	1,496.85	Reconciled
		SUPPLY INC				
358637	21-MAY-15	JACOBS PROJECT	19,600.00			Negotiable
		MANAGEMENT CO.				-
358638	21-MAY-15	JCI JONES	6,889.40	26-MAY-15	6,889.40	Reconciled
		CHEMICALS INC				
358639	21-MAY-15	JOHNATAN LIN	76.69			Negotiable
		SUPPLAMENTAL NEEDS				
		TRUST				
358640	21-MAY-15	KEMP-MEEK MFG, INC	1,393.57			Negotiable
358641	21-MAY-15	KIMBALL MIDWEST	765.27			Negotiable
358642	21-MAY-15	LENNAR HOMES	621.62			Negotiable
358643	21-MAY-15	LU'S LIGHTHOUSE,	576.43	27-MAY-15	576.43	Reconciled
		INC.				
358644	21-MAY-15	MARVIN GARDENS LLC	2,593.70	21-MAY-15	2,593.70	Reconciled
IRWD Ledger		Payment Register For	01-MAY-15 To	31-MAY-15	Report Date: 01-	JUN-2015 13:12
BANK: Bank of America N.A.	Branc	h : Los Angeles	Account: Check	ing AP and PR	Page: 1	.8
Bank Account Currency:	USD ( US D	ollar )	Payment Curr	ency: USD ( US	Dollar )	
Payment Type: All		Displ	ay Supplier Add	ress: No		

ayment Number Sequenc	e Num Date	Supplier Name	Site Payment Amount	Date	Cleared Amount	
Payment Document : IR						
358645	21-MAY-15	MBC APPLIED	1,300.00	26-MAY-15	1,300.00	Reconciled
		ENVIRONMENTAL SCIENCES	,		,	
358646	21-MAY-15	MC MASTER CARR SUPPLY CO	3,847.81			Negotiable
358647	21-MAY-15	MEIER, CAROL	44.37	26-MAY-15	44.37	Reconciled
358648	21-MAY-15	MOUSER ELECTRONICS, INC.	459.26	26-MAY-15	459.26	Reconcile
358649	21-MAY-15	MSC INDUSTRIAL SUPPLY CO	556.84			Negotiable
358650	21-MAY-15	MUNICIPAL WATER DISTRICT OF ORANGE COUNTY	750.00	26-MAY-15	750.00	Reconciled
358651	21-MAY-15	NATIONAL READY MIXED CONCRETE CO.	513.00	26-MAY-15	513.00	Reconciled
358652	21-MAY-15	NAVIGANT CONSULTING, INC	19,894.00			Negotiable
358653	21-MAY-15	OLIN CORPORATION	14,226.34			Negotiable
358654		ORANGE COUNTY AUTO PARTS CO			985.75	
358655	21-MAY-15	ORANGE COUNTY CURRENT AFFAIRS FORUM	1,000.00			Negotiable
358656	21-MAY-15	PACIFIC HYDROTECH CORPORATION	5,364.05			Negotiable
358657	21-MAY-15	PACIFIC HYDROTECH CORPORATION	101,917.01			Negotiable
358658	21-MAY-15	PACIFIC RESOURCE RECOVERY	2,549.60	26-MAY-15	2,549.60	Reconcile
358659	21-MAY-15	PAULUS ENGINEERING	148,527.60			Negotiable
358660	21-MAY-15	PAYNE & FEARS LLP	12,916.00			Negotiable
358661		PEARPOINT	6,108.60	26-MAY-15	6,108.60	
358662		PINNACLE TOWERS	640.42			
358663	21-MAY-15		1,162.23	27-MAY-15	1,162.23	Reconcile
358664	21-MAY-15	PRO MOBILE AUTO DETAILING	200.00			Negotiable
358665	21-MAY-15	PULSCO INC	1,425.63			Negotiable
358666		R C FOSTER CORPORATION	86,106.06			Negotiable
358667	21-MAY-15	R&B AUTOMATION, INC.	9,414.24	27-MAY-15	9,414.24	Reconciled
358668	21-MAY-15		1,885.72	26-MAY-15	1,885.72	Reconcile

 BANK: Bank of America N.A.
 Branch : Los Angeles
 Account: Checking AP and PR
 Page: 19

 Bank Account Currency: USD (US Dollar)
 Payment Currency: USD (US Dollar)
 Payment Currency: USD (US Dollar)

 Payment Type: All
 Display Supplier Address: No

Payment Number	Sequence Num Date	Supplier Name	Site	Payment Amount	Cleared Date	Cleared Amount	Status
Payment Docu	ment : IRWD CHECK						
358669	21-MAY-15	REFRIGERATION SUPPLIES DISTRIBUTOR		370.76	27-MAY-15	370.76	Reconciled
358670	21-MAY-15	RESOURCE BUILDING MATERIAL		577.68	27-MAY-15	577.68	Reconciled
358671	21-MAY-15	RINCON TRUCK CENTER INC.		1,517.70	26-MAY-15	1,517.70	Reconciled
358672	21-MAY-15	RINCON TRUCK CENTER INC.		320.76	26-MAY-15	320.76	Reconciled
358673 358674	21-MAY-15 21-MAY-15	RIOLA, KATHLEEN ROADWAY		17.68 251.68			Negotiable Negotiable

		ENGINEERING & CONTRACTING INC				
358675	21-MAY-15	ROSEDALE - RIO	33,010.81			Voided
		BRAVO WATER				
		STORAGE DISTRICT				
358676	21-MAY-15	SAFETY-KLEEN	957.90			Negotiable
		SYSTEMS, INC				
358677		SANDERS PAVING INC	36,607.00			Negotiable
358678	21-MAY-15	SANTA ANA BLUE PRINT	30.00	27-MAY-15	30.00	Reconciled
358679	21-MAY-15	SANTA MARGARITA	632.19	26-MAY-15	632.19	Reconciled
		FORD				
358680	21-MAY-15	SARBS-CALIFORNIA	140.00			Negotiable
		WATER				
358681	21-MAY-15		149,570.30			Negotiable
		ENGINEERING				
358682	01 MAY 15	CORPORATION SECURTEC DISTRICT	10,600.00			Negotiable
330002	21-MAI-13	PATROL, INC.	10,800.00			Negotiable
358683	21_MAV_15	SHAMROCK SUPPLY CO	1,943.99	26-MAY-15	1,943.99	Reconciled
330003	21 1011 10	INC	1,010.00	20 1111 10	1,010.00	Reconcilea
358684	21-MAY-15	SIGMA-ALDRICH INC	1,121.66	26-MAY-15	1,121.66	Reconciled
358685		SOUTH COAST WATER	281.68		-,	Negotiable
		co.				- 5
358686	21-MAY-15	SOUTH COAST WATER	2,481.00	26-MAY-15	2,481.00	Reconciled
		DISTRICT				
358687	21-MAY-15		600.00	26-MAY-15	600.00	Reconciled
		CALIFORNIA EDISON				
		COMPANY				
358688	21-MAY-15		267,433.27	26-MAY-15	267,433.27	Reconciled
		CALIFORNIA EDISON				
		COMPANY				
IRWD Ledger	_		Register For 01-MAY-15 To			
BANK: Bank of America N.A.	h : Los Angeles	Account: Check	ing AP and PR ency: USD ( U		20	
Bank Account Currency: Payment Type: All	: USD ( US L	OTTAL )	Display Supplier Add		is nottat )	
rayment type: All			propray supprier Add	11635. NU		

Payment Number	Sequence Num Date	Supplier Name	Site	Payment Amount	Cleared Date	Cleared Amount	Status
	nent : IRWD CHECK						
358689	21-MAY-15	SOUTHERN CALIFORNIA SECURITY CENTER, INC.		581.44			Negotiable
358690	21-MAY-15	STANDARD & POOR'S FINANCIAL SERVICES LLC		5,000.00	26-MAY-15	5,000.00	Reconciled
358691		STATE BOARD OF EQUALIZATION		5,132.00			Negotiable
358692	21-MAY-15	SUARES, TANIA K		47.69			Negotiable
358693		SUPER BRIGHT LEDS, INC		57.01			Negotiable
358694	21-MAY-15	SYNAGRO-WWT, INC.		712,532.72			Negotiable
358695		TEKDRAULICS		4,040.28			Negotiable
358696	21-MAY-15	TESTAMERICA LABORATORIES, INC		192.15	27-MAY-15	192.15	Reconciled
358697	21-MAY-15	THE CAR COMDANY		1,666.18			Negotiable
358698	21-MAY-15	THOMAS HARDER & CO		2,107.50			Negotiable
358699	21-MAY-15	TRAN, CLARA		39.33			Negotiable
358700	21-MAY-15	TRANSCAT, INC		7.704 96	26-MAY-15	7,704.96	Reconciled
358701	21-MAY-15	TRIPAC MARKETING			27-MAY-15		
358702	21-MAY-15	TROPICAL PLAZA NURSERY INC		30,832.56			Negotiable
358703	21-MAY-15	TRUCPARCO		1,797.81			Negotiable
358704		TRUGREEN LANDCARE		32,421.57			Negotiable
358705		TUSTIN UNIFIED SCHOOL DISTRICT		717.00			Negotiable
358706	21-MAY-15	U.S. HEALTHWORKS MEDICAL GROUP, P.C.		280.00	26-MAY-15	280.00	Reconciled
358707	21-MAY-15	ULTRA SCIENTIFIC		240.00	27-MAY-15	240.00	Reconciled
358708	21-MAY-15	UNITED PARCEL SERVICE INC		65.22	26-MAY-15	65.22	Reconciled
358709	21-MAY-15	URS CORPORATION		61,044.50			Negotiable
358710		VA CONSULTING, INC		7,590.00	27-MAY-15	7,590.00	
358711		VCS ENVIRONMENTAL		778.75	26-MAY-15		
358712		VERIZON CALIFORNIA		261.64	26-MAY-15 27-MAY-15	261.64	
358713		VULCAN MATERIALS		1,360.89	26-MAY-15	1,360.89	Reconciled
358714	21-MAY-15	VWR INTERNATIONAL,		418.84	27-MAY-15	418.84	Reconciled
358715	21-MAY-15	WALTERS WHOLESALE ELECTRIC		143.74	27-MAY-15	143.74	Reconciled
358716	21-MAY-15			1.047 82	26-MAY-15	1,047.82	Reconciled
IRWD Ledger	21 MAI 13	Payment	Register F			Report Date: 01	
	America N A Bran	ch · Los Angeles	Cogrocer P	Account: Check	ing AP and PR	Page:	21
Bank Acco	America N.A. Brand	ollar )		Darmont Curr	angu: USD ( I	IS Dollar )	

Bank Account Currency: USD ( US Dollar ) Payment Type: All

Payment Currency: USD (US Dollar) Display Supplier Address: No

ayment Number Seque	ence Num Date	Supplier Name	Site	Payment Amount	Date	Cleared Amount	Stat
Payment Document :							
358717	21-MAY-15	WAXIE'S		1,652.47			Negotiable
		ENTERPRISES, INC					
358718	21-MAY-15	WEAZER, GAIL		95.74			Negotiable
358719	21-MAY-15	WECK LABORATORIES		598.00			Negotiable
358720	21-MAY-15	WESTERN WATER WORKS SUPPLY COMPANY		1,943.54	27-MAY-15	1,943.54	Reconciled
358721	21-MAY-15	YORKE ENGINEERING		2,518.24	27-MAY-15	2,518.24	Reconciled
358722	26-MAY-15	THE IRVINE COMPAN		4,435.00			Negotiable
358723	0.6 MAN 1.5	DALLED NO TELAGERY	BEACH	37.75			N
	26-MAY-15	DAVID WOJTASZEK	PAI	3/./5			Negotiable
358724	26-MAY-15	HUANG, XIN	PAI	81.00			Negotiable
358725 358726	26-MAY-15	ROW, MICHAEL	PAI	28.15			Negotiable
338726	26-MA1-13	HUANG, XIN ROW, MICHAEL MARSHALL, STEPHANIE	ORANGE	5/9.94			Negotiable
358727	26-MAY-15	ROSEDALE - RIO BRAVO WATER STORAGE DISTRICT	BAKERSFIEL D 2	33,344.25			Negotiable
358728	27-MAY-15	SOUTH COAST AIR QUALITY MANAGEMEN DISTRICT		0.00			Negotiable
358729	27-MAY-15	ORANGE COUNTY SANITATION DISTRICT	FOUNTAIN VALLEY	1,570.00			Negotiable
358730	27-MAY-15	ACCURATE AIR ENGINEERING INC		1,056.58			Negotiable
358731	27-MAY-15	ADVANCED ENVIRONMENTAL COMPLIANCE, LLC		6,520.00			Negotiable
358732	27-MAY-15	AIRGAS-WEST, INC.		712.80			Negotiable
358733		ALSTON & BIRD LLP		712.80 360.50			Negotiable
358734	27-MAY-15	AQUA-METRIC SALES COMPANY		52,514.57			Negotiable
358735	27-MAY-15	ASHFORD, WALT		374.42			Negotiable
358736	27-MAY-15			94 75			Negotiable
358737	27-MAY-15			1,133.85			Negotiable
358738	27-MAY-15	BEZA LUIS		498.77			Negotiable
358739	27-MAY-15	BIOENERGY ASSOCIATION OF CALIFORNIA		2,500.00			Negotiable
358740	27-MAY-15	BRITTON, EDWARD M		311.37			Negotiable
358741	27-MAY-15	C WELLS PIPELINE MATERIALS INC		842.40			Negotiable
RWD Ledger			Register For	01-MAY-15 To	31-MAY-15	Report Date: 01-	-JUN-2015 1
		h : Los Angeles ollar )					22

Payment	Type: All		Displ	ay Supplier Addı	ress: No		
Payment Number	Sequence Num Date	Supplier Name	Site	Payment Amount	Cleared Date	Cleared Amount	Status

Payment Documen	t : IRWD CHECK			
358742	27-MAY-15	CALIFORNIA BARRICADE INC	5,237.50	Negotiable
358743	27-MAY-15	CALIFORNIA PACIFIC HOMES	35.94	Negotiable
358744	27-MAY-15	CEMEX, INC.	1,025.16	Negotiable
358745	27-MAY-15	CITY OF NEWPORT BEACH	319.38	Negotiable
358746	27-MAY-15	CITY OF NEWPORT BEACH	995.63	Negotiable
358747	27-MAY-15	COMMERCIAL DOOR OF ORANGE COUNTY, INC.	1,208.12	Negotiable
358748	27-MAY-15	COUNTY OF ORANGE	1,210.00	Negotiable
358749	27-MAY-15	COX COMMUNICATIONS	3,311.19	Negotiable
358750	27-MAY-15	CRUMP & CO, INC.	34,323.20	Negotiable
358751	27-MAY-15	DATA CLEAN CORPORATION	513.25	Negotiable
358752	27-MAY-15	DIRECT DRIVES & CONTROLS INC	1,096.08	Negotiable
358753	27-MAY-15	DIVERSIFIED PROTECTION SYSTEMS, INC.	7,914.00	Negotiable
358754	27-MAY-15	DUDEK	1,767.50	Negotiable
358755	27-MAY-15	ENVIRONMENTAL RESOURCE ASSOCIATES	1,653.25	Negotiable
358756	27-MAY-15	FIERRO, SERGIO D	3,324.99	Negotiable
358757	27-MAY-15	FISHER SCIENTIFIC COMPANY LLC	504.73	Negotiable
358758	27-MAY-15	FRED EMMERT	5,754.35	Negotiable
358759	27-MAY-15	FRONTLINE MANAGEMENT INC	4,668.60	Negotiable
358760	27-MAY-15	GRAINGER	465.05	Negotiable
358761	27-MAY-15	GREAT CLIPS	19.30	Negotiable

358762	27-MAY-15	HDR ENGINEERING	9,870.88	Negotiable
358763	27-MAY-15	INC HELEN CICINO FABIAN	2,429.22	Negotiable
358764	27-MAY-15	HELPMATES STAFFING SERVICES	3,430.73	Negotiable
358765	27-MAY-15	HILL BROTHERS CHEMICAL COMPANY	6,030.00	Negotiable
358766	27-MAY-15	HOME DEPOT USA INC	38.02	Negotiable
358767	27-MAY-15	IBM CORPORATION	3,821.00	Negotiable
358768	27-MAY-15	INDUSTRIAL METAL SUPPLY CO	240.90	Negotiable
IRWD Ledger		Payment Rec	gister For 01-MAY-15 To 31-MAY-15	Report Date: 01-JUN-2015 13:12
BANK: Bank of America N.A. Bank Account Currency: Payment Type: All		ch : Los Angeles Dollar )	Account: Checking AP and PR Payment Currency: USD ( US Display Supplier Address: No	Page: 23 5 Dollar )

Payment Number	Sequence Num Date	Supplier Name Si	Clear te Payment Amount Date		Status
	nent : IRWD CHECK				
rayment bocu	Went . IRWD CHECK				
358769	27-MAY-15	IRON MOUNTAIN INFORMATION MANAGEMENT INC	1,850.91		Negotiable
358770	27-MAY-15	IRVINE PIPE & SUPPLY INC	289.66		Negotiable
358771	27-MAY-15	IRWD-PETTY CASH CUSTODIAN	1,053.23		Negotiable
358772	27-MAY-15	KELLEY BLUE BOOK, INC.	98.00		Negotiable
358773	27-MAY-15	KONECRANES INC	3,802.00		Negotiable
358774	27-MAY-15	LGC GEOTECHNICAL, INC.	3,227.50		Negotiable
358775	27-MAY-15	LINE-X OF SOUTH COAST	678.00		Negotiable
358776	27-MAY-15	MARK ENTERPRISES, INC.	22,267.76		Negotiable
358777	27-MAY-15	MC FADDEN-DALE INDUSTRIAL	135.97		Negotiable
358778	27-MAY-15	MC MASTER CARR SUPPLY CO	707.62		Negotiable
358779	27-MAY-15	MOBILE MODULAR MANAGEMENT CORPORATION	972.00		Negotiable
358780	27-MAY-15	MUNICIPAL WATER DISTRICT OF ORANGE COUNTY	879.57		Negotiable
358781	27-MAY-15	MUTUAL PROPANE	63.00		Negotiable
358782	27-MAY-15	NATIONAL READY MIXED CONCRETE CO.	756.00		Negotiable
358783	27-MAY-15	NEWPORT WINDOW MAINTENANCE INC	1,002.00		Negotiable
358784	27-MAY-15	NOVACOAST INC	10,150.00		Negotiable
358785	27-MAY-15	O'HAREN GOVERNMENT RELATIONS	6,500.00		Negotiable
358786		OLIN CORPORATION	13,744.14		Negotiable
358787		OLSON HAGEL FISHBURN, LLP	190.00		Negotiable
358788		INC.	385,777.28		Negotiable
358789	27-MAY-15	ORANGE COUNTY LEAGUE OF CONSERVATION VOTERS	225.00		Negotiable
358790	27-MAY-15	ORANGETREE CONDO	111.22		Negotiable
358791	27-MAY-15	TECHNICAL LLC	24,304.00		Negotiable
IRWD Ledger		Payment Reg	ister For 01-MAY-15 To 31-MAY	Y-15 Report Date: 0	1-JUN-2015 13:12
Bank Acco	ount Currency: USD ( US 1	ch : Los Angeles Dollar )	Account: Checking AP Payment Currency:	USD ( US Dollar )	24
Payment	t Type: All		Display Supplier Address:	INO	

Payment Number	Sequence Num Date	Supplier Name	Site	Payment Amount	Cleared Date	Cleared Amount	Status
Payment Docum	ent : IRWD CHECK						
358792	27-MAY-15	PACIFIC COAST BOLT CORP		7,002.62			Negotiable
358793	27-MAY-15	PARKWAY LAWNMOWER SHOP		141.19			Negotiable
358794	27-MAY-15	PAULUS ENGINEERING INC		4,374.27			Negotiable
358795	27-MAY-15	PHILLIPS PLYWOOD CO, INC.		489.09			Negotiable
358796	27-MAY-15	PONOMAREV, VLADIMIR		81.70			Negotiable
358797	27-MAY-15	PRAXAIR DISTRIBUTION INC		2,120.98			Negotiable
358798	27-MAY-15	PRO MOBILE AUTO DETAILING		300.00			Negotiable
358799	27-MAY-15	PURE EFFECT INC		5,955.00			Negotiable

358800	27-MAY-15	QUALITY LAWN	75.00	Negotiable
		SERVICE		
358801		RBF CONSULTING	7,303.56	Negotiable
358802		REIS, RAQUEL	20.34	Negotiable
358803	27-MAY-15	SANCON	6,680.26	Negotiable
		ENGINEERING, INC.		
358804	27-MAY-15	SANTA ANA BLUE	161.10	Negotiable
		PRINT		
358805	27-MAY-15		9.71	Negotiable
300000	27 1011 10	INC	0.71	negociabio
358806	27-MAY-15		405.00	Negotiable
338806	27-MAI-13		405.00	Negociabie
		COMPANY		
358807	27-MAY-15	SIRIUS COMPUTER	26,989.92	Negotiable
		SOLUTIONS INC		
358808	27-MAY-15	SOUTH COAST AIR	2,295.96	Negotiable
		QUALITY MANAGEMENT		
		DISTRICT		
358809	27-MAY-15	SOUTH COAST AIR	2,725.24	Negotiable
		QUALITY MANAGEMENT		
		DISTRICT		
358810	27-MAY-15	SOUTH ORANGE	2,500.00	Negotiable
330010	27 MAI 13	COUNTY REGIONAL	2,500.00	Negociabie
		CHAMBERS OF		
		COMMERCE		
358811	27-MAY-15		107,642.88	Negotiable
		CALIFORNIA EDISON		
		COMPANY		
358812	27-MAY-15	STANDARD & POOR'S	3,500.00	Negotiable
		FINANCIAL SERVICES		
		LLC		
IRWD Ledger			egister For 01-MAY-15 To 31-MAY-15	Report Date: 01-JUN-2015 13:12
BANK: Bank of America N.A.	Branc		Account: Checking AP and PR	
Bank Account Currency			Payment Currency: USD ( US )	
Payment Type: All		JOILAL /	Display Supplier Address: No	DOTTAT /
rayment Type: All			Dispidy Supplied Addless: NO	

			Cleared te Payment Amount Date	Cleared Amount	Statu
	ent : IRWD CHECK				
358813	27-MAY-15	STANTEC CONSULTING SERVICES INC.	770.00		Negotiable
358814	27-MAY-15	STATE INDUSTRIAL PRODUCTS CORPORTION	657.08		Negotiable
358815	27-MAY-15	SULLY-MILLER CONTRACTING CO.	86,463.74		Negotiable
358816	27-MAY-15	TEL SEC CONSULT,	8,050.00		Negotiable
358817	27-MAY-15	TESTAMERICA LABORATORIES, INC	105.00		Negotiable
358818	27-MAY-15	THE FURMAN GROUP, INC.	11,636.00		Negotiable
358819	27-MAY-15	THOMAS, ANGELA	6,316.68		Negotiable
358820		TIC-IPG-COMMON	112.97		Negotiable
358821		TIC-SPECTRUM OFFICE	14.55		Negotiable
358822	27-MAY-15	UNITED PARCEL SERVICE INC	37.87		Negotiable
358823	27-MAY-15	UNITED SITE SERVICES OF CALIFORNIA INC	630.56		Negotiable
358824	27-MAY-15	URS CORPORATION	65.27		Negotiable
358825	27-MAY-15	VA CONSULTING, INC	2,060.00		Negotiable
358826		VCI CONSTRUCTION	2,324.88		Negotiable
358827	27-MAY-15	VERIZON CALIFORNIA INC	303.88		Negotiable
358828	27-MAY-15	WECK LABORATORIES INC	3,305.00		Negotiable
358829	27-MAY-15	WETHERGAGE MANAGMENT	68.27		Negotiable
358830	27-MAY-15	WILLIAMS, EDMOND	55.76		Negotiable
358831	27-MAY-15	WILMINGTON INSTRUMENT COMPANY INC	4,071.26		Negotiable
358832	27-MAY-15	WOODRUFF, SPRADLIN & SMART APC	608.00		Negotiable
358833	27-MAY-15	WU, LIH-JIUAN	427.66		Negotiable
358834	28-MAY-15	Nieto, Agustin	72.75		Negotiable
358835		Compton, Christine A	193.95		Negotiable
358836	28-MAY-15	Reinhart, Douglas J	525.15		Negotiable
358837	28-MAY-15	Bertsch, Frederick J (Jeff)	66.82		Negotiable
RWD Ledger		Payment Reg	ister For 01-MAY-15 To 31-MAY-	-15 Report Date: 01-	-JUN-2015 13:
Bank Accou	America N.A. Brand unt Currency: USD ( US ) Type: All	ch : Los Angeles Dollar )	Account: Checking AP a Payment Currency: U Display Supplier Address: M	JSD ( US Dollar )	26

Payment Number Sequence Num Date Supplier Name

Site Payment Amount Date Cleared Amount

Cleared

\_\_\_\_\_

\_\_\_\_\_

Payment Document : IRWD C	HECK						
358838		Jackson, Gina C		70.00			Negotiable
358839	28-MAY-15	(Gina) Sanchez, Hector A	ł	750.00			Negotiable
358840	28-MAY-15	(Hector) Withers, John B		546.55			Negotiable
358841 358842	28-MAY-15	Amezcua, Joshua E Perez, Martin C	2	98.45 419.38			Negotiable Negotiable
		(Martin)					
358843	28-MAY-15	Hoffman, Michael John		86.39			Negotiable
358844		Drzymkowski, Michele A (Michele)		240.00			Negotiable
358845		Swan, Peer		470.06			Negotiable
358846	29-MAY-15	IRWD EMPLOYEE ASSOCIATION	15600 SC	760.00			Negotiable
358847	29-MAY-15	PERS LONG TERM CARE	PASADENA	720.46			Negotiable
358848		EDUCATIONAL CREDI MANAGEMENT CORPORATION					Negotiable
358849	29-MAY-15	CLEARINGHOUSE	PHOENIX	507.67			Negotiable
358850	29-MA1-15	AFLAC	2801 DEVINE ST	471.81			Negotiable
358851	29-MAY-15	AFLAC	1932 WYNNTON RD	10,263.06			Negotiable
358852	29-MAY-15	PRE-PAID LEGAL	PO BOX	2,170.02			Negotiable
358853		SERVICES INC COLONIAL LIFE & ACCIDENT INSURANC	COLUMBIA	1,830.66			Negotiable
358854		CO. HARTFORD LIFE AND ACCIDENT INSURANC		198.36			Negotiable
358855	29-MAY-15	COMPANY SUSAN A. SIROTA					Negotiable
	Payment Docı	ument Subtotal:		7,023,383.52		4,049,248.81	
Payment Document : IRWD W	ire						
10963		YORK INSURANCE SERVICES GROUP IN		276.89			Negotiable
IRWD Ledger		Payment	: Register Fo	r 01-MAY-15 To	JI-MAI-IJ	Report Date: 01-	-JUN-2015 13:12
IRWD Ledger BANK: Bank of America N.A. Bank Account Currency Payment Type: All	Branc : USD ( US I	Payment ch : Los Angeles Dollar )	: Register Fo Disp	r 01-MAY-15 To Account: Check: Payment Curre lay Supplier Add	ing AP and PR ency: USD ( cess: No	Report Date: 01- Page: 2 US Dollar )	-JUN-2015 13:12 27
			-		Cleared		
IRWD Ledger BANK: Bank of America N.A. Bank Account Currency Payment Type: All Payment Number Sequence Nu	m Date	Supplier Name	Site	Payment Amount	Cleared Date	Cleared Amount	Status
Payment Number Sequence Nu	m Date 	Supplier Name	Site	Payment Amount	Cleared Date	Cleared Amount	Status
Payment Number Sequence Nu	m Date  ire 05-MAY-15	Supplier Name  YORK INSURANCE SERVICES GROUP IN	Site PAY	Payment Amount	Cleared Date	Cleared Amount	Status
Payment Number Sequence Nu Payment Document : IRWD W 10964	m Date  ire 05-MAY-15	Supplier Name  YORK INSURANCE	Site  PAY IC SACRAMENTO	Payment Amount	Cleared Date	Cleared Amount	Status 
Payment Number Sequence Nu Payment Document : IRWD W 10964	m Date  05-MAY-15 13-MAY-15	Supplier Name YORK INSURANCE SERVICES GROUP IN - CA CALPERS YORK INSURANCE SERVICES GROUP IN	Site PAY NC SACRAMENTO 1 PAY	Payment Amount	Cleared Date	Cleared Amount	Status  Negotiable
Payment Number Sequence Nu Payment Document : IRWD W 10964 10965	m Date  ire 05-MAY-15 13-MAY-15 15-MAY-15	Supplier Name YORK INSURANCE SERVICES GROUP IN - CA CALPERS YORK INSURANCE SERVICES GROUP IN - CA YORK INSURANCE SERVICES GROUP IN	PAY NC SACRAMENTO 1 PAY NC PAY	Payment Amount 3,918.32 380,317.34	Cleared Date	Cleared Amount	Status  Negotiable Negotiable
Payment Number Sequence Nu Payment Document : IRWD W 10964 10965 10966	m Date 	Supplier Name YORK INSURANCE SERVICES GROUP IN - CA CALPERS YORK INSURANCE SERVICES GROUP IN - CA YORK INSURANCE	Site PAY NC SACRAMENTO 1 PAY NC PAY NC	Payment Amount 3,918.32 380,317.34 27,337.60	Cleared Date	Cleared Amount	Status  Negotiable Negotiable Negotiable
Payment Number Sequence Nu Payment Document : IRWD W 10964 10965 10966 10967	m Date ire 05-MAY-15 13-MAY-15 15-MAY-15 19-MAY-15 26-MAY-15	Supplier Name YORK INSURANCE SERVICES GROUP IN - CA CALPERS YORK INSURANCE SERVICES GROUP IN - CA YORK INSURANCE SERVICES GROUP IN - CA U.S. BANK NATIONA ASSOCIATION BANK OF NEW YORK MELLON TRUST	Site PAY IC SACRAMENTO 1 PAY IC PAY IC PAY IC	Payment Amount 3,918.32 380,317.34 27,337.60 10,516.30	Cleared Date	Cleared Amount	Status  Negotiable Negotiable Negotiable
Payment Number Sequence Nu Payment Document : IRWD W 10964 10965 10966 10967 10968	m Date ire 05-MAY-15 13-MAY-15 15-MAY-15 19-MAY-15 26-MAY-15 26-MAY-15	Supplier Name YORK INSURANCE SERVICES GROUP IN - CA CALPERS YORK INSURANCE SERVICES GROUP IN - CA YORK INSURANCE SERVICES GROUP IN - CA U.S. BANK NATIONA ASSOCIATION BANK OF NEW YORK	Site PAY C SACRAMENTO 1 PAY C PAY C NEWARK FOUNTAIN	Payment Amount 3,918.32 380,317.34 27,337.60 10,516.30 9,534.28	Cleared Date	Cleared Amount	Status  Negotiable Negotiable Negotiable Negotiable
Payment Number Sequence Nu Payment Document : IRWD W 10964 10965 10966 10967 10968 10969 10970	m Date ire 05-MAY-15 13-MAY-15 15-MAY-15 19-MAY-15 26-MAY-15 26-MAY-15 26-MAY-15	Supplier Name YORK INSURANCE SERVICES GROUP IN - CA CALPERS YORK INSURANCE SERVICES GROUP IN - CA U.S. BANK NATIONE ASSOCIATION BANK OF NEW YORK MELLON TRUST COMPANY NA MUNICIPAL WATER DISTRICT OF ORANG COUNTY	Site PAY IC SACRAMENTO 1 PAY IC PAY IC ALST. LOUIS NEWARK FOUNTAIN SEVALLEY	Payment Amount 3,918.32 380,317.34 27,337.60 10,516.30 9,534.28 176,110.00 1,375,313.50	Cleared Date	Cleared Amount	Status  Negotiable Negotiable Negotiable Negotiable Negotiable
Payment Number Sequence Nu Payment Document : IRWD W 10964 10965 10966 10967 10968 10969 10970 10971	m Date ire 05-MAY-15 13-MAY-15 15-MAY-15 19-MAY-15 26-MAY-15 26-MAY-15 26-MAY-15 26-MAY-15	Supplier Name YORK INSURANCE SERVICES GROUP IN - CA CALPERS YORK INSURANCE SERVICES GROUP IN - CA YORK INSURANCE SERVICES GROUP IN - CA U.S. BANK NATIONA ASSOCIATION BANK OF NEW YORK MELLON TRUST COMPANY NA MUNICIPAL WATER DISTRICT OF ORANG COUNTY UNITED STATES POS OFFICE	Site PAY NC SACRAMENTO 1 PAY NC PAY NC PAY NC NEWARK FOUNTAIN SEVALLEY STLOS ANGELES	Payment Amount 3,918.32 380,317.34 27,337.60 10,516.30 9,534.28 176,110.00 1,375,313.50 1,582.00	Cleared Date	Cleared Amount	Status  Negotiable Negotiable Negotiable Negotiable Negotiable Negotiable
Payment Number Sequence Nu Payment Document : IRWD W 10964 10965 10966 10967 10968 10969 10970 10971 10972	m Date ire 05-MAY-15 13-MAY-15 15-MAY-15 19-MAY-15 26-MAY-15 26-MAY-15 26-MAY-15 26-MAY-15 27-MAY-15	Supplier Name YORK INSURANCE SERVICES GROUP IN - CA CALPERS YORK INSURANCE SERVICES GROUP IN - CA U.S. BANK NATIONA ASSOCIATION BANK OF NEW YORK MELLON TRUST COMPANY NA MUNICIPAL WATER DISTRICT OF ORANG COUNTY UNITED STATES POS OFFICE YORK INSURANCE SERVICES GROUP IN - CA	Site PAY IC SACRAMENTO 1 PAY IC PAY IC PAY IC NEWARK FOUNTAIN SEVALLEY STLOS ANGELES PAY IC	Payment Amount 3,918.32 380,317.34 27,337.60 10,516.30 9,534.28 176,110.00 1,375,313.50 1,582.00 11,956.21	Cleared Date	Cleared Amount	Status  Negotiable Negotiable Negotiable Negotiable Negotiable Negotiable Negotiable
Payment Number Sequence Nu Payment Document : IRWD W 10964 10965 10966 10967 10968 10969 10970 10971	<pre>m Date ire 05-MAY-15 13-MAY-15 15-MAY-15 19-MAY-15 26-MAY-15 26-MAY-15 26-MAY-15 26-MAY-15 27-MAY-15</pre>	Supplier Name YORK INSURANCE SERVICES GROUP IN - CA CALPERS YORK INSURANCE SERVICES GROUP IN - CA U.S. BANK NATIONA ASSOCIATION BANK OF NEW YORK MELLON TRUST COMPANY NA MUNICIPAL WATER DISTRICT OF ORANG COUNTY UNITED STATES POS OFFICE YORK INSURANCE SERVICES GROUP IN - CA CALPERS	Site PAY IC SACRAMENTO 1 PAY IC PAY IC ALST. LOUIS NEWARK FOUNTAIN SEVALLEY STLOS ANGELES PAY IC SACRAMENTO	Payment Amount 3,918.32 380,317.34 27,337.60 10,516.30 9,534.28 176,110.00 1,375,313.50 1,582.00 11,956.21 84,850.02	Cleared Date	Cleared Amount	Status Negotiable Negotiable Negotiable Negotiable Negotiable Negotiable Negotiable Negotiable
Payment Number Sequence Nu Payment Document : IRWD W 10964 10965 10966 10967 10968 10969 10970 10971 10972 10973	<pre>m Date ire 05-MAY-15 13-MAY-15 15-MAY-15 19-MAY-15 26-MAY-15 26-MAY-15 26-MAY-15 27-MAY-15 27-MAY-15 27-MAY-15</pre>	Supplier Name YORK INSURANCE SERVICES GROUP IN - CA CALPERS YORK INSURANCE SERVICES GROUP IN - CA U.S. BANK NATIONA ASSOCIATION BANK OF NEW YORK MELLON TRUST COMPANY NA MUNICIPAL WATER DISTRICT OF ORANG COUNTY UNITED STATES POS OFFICE YORK INSURANCE SERVICES GROUP IN - CA CALPERS INTERNAL REVENUE	Site PAY IC SACRAMENTO 1 PAY IC PAY IC PAY IC PAY IC SACRAMENTO SACRAMENTO SACRAMENTO SACRAMENTO	Payment Amount 3,918.32 380,317.34 27,337.60 10,516.30 9,534.28 176,110.00 1,375,313.50 1,582.00 11,956.21	Cleared Date	Cleared Amount	Status  Negotiable Negotiable Negotiable Negotiable Negotiable Negotiable Negotiable
Payment Number Sequence Nu Payment Document : IRWD W 10964 10965 10966 10967 10968 10969 10970 10971 10972 10973 10974	<pre>m Date ire 05-MAY-15 13-MAY-15 15-MAY-15 19-MAY-15 26-MAY-15 26-MAY-15 26-MAY-15 27-MAY-15 27-MAY-15 27-MAY-15 27-MAY-15</pre>	Supplier Name YORK INSURANCE SERVICES GROUP IN - CA CALPERS YORK INSURANCE SERVICES GROUP IN - CA YORK INSURANCE SERVICES GROUP IN - CA U.S. BANK NATIONA ASSOCIATION BANK OF NEW YORK MELLON TRUST COMPANY NA MUNICIPAL WATER DISTRICT OF ORANG COUNTY UNITED STATES POS OFFICE YORK INSURANCE SERVICES GROUP IN - CA CALPERS CALPERS CALPERS INTERNAL REVENUE SERVICE FRANCHISE TAX	Site PAY IC SACRAMENTO 1 PAY IC PAY IC PAY IC PAY IC SACRAMENTO SACRAMENTO SACRAMENTO SACRAMENTO	Payment Amount 3,918.32 380,317.34 27,337.60 10,516.30 9,534.28 176,110.00 1,375,313.50 1,582.00 11,956.21 84,850.02 89,432.89	Cleared Date	Cleared Amount	Status Negotiable Negotiable Negotiable Negotiable Negotiable Negotiable Negotiable Negotiable
Payment Number Sequence Nu Payment Document : IRWD W 10964 10965 10966 10967 10968 10969 10970 10971 10972 10973 10974 10975	<pre>m Date ire 05-MAY-15 13-MAY-15 15-MAY-15 19-MAY-15 26-MAY-15 26-MAY-15 26-MAY-15 27-MAY-15 27-MAY-15 27-MAY-15 27-MAY-15</pre>	Supplier Name YORK INSURANCE SERVICES GROUP IN - CA CALPERS YORK INSURANCE SERVICES GROUP IN - CA YORK INSURANCE SERVICES GROUP IN - CA U.S. BANK NATIONA ASSOCIATION BANK OF NEW YORK MELLON TRUST COMPANY NA MUNICIPAL WATER DISTRICT OF ORANG COUNTY UNITED STATES POS OFFICE YORK INSURANCE SERVICES GROUP IN - CA CALPERS CALPERS CALPERS CALPERS CALPERS CALPERS CALPERS CALPERS CALPERS CALPERS CALPERS CALPERS CALPERS CALPERS CALPERS CALPERS CALPERS CALPERS CALPERS CALPERS CALPERS CALPERS CALPERS CALPERS CALPERS CALPERS CALPERS CALPERS CALPERS CALPERS CALPERS CALPERS CALPERS CALPERS CALPERS CALPERS CALPERS CALPERS CALPERS CALPERS CALPERS CALPERS CALPERS CALPERS CALPERS CALPERS CALPERS CALPERS CALPERS CALPERS CALPERS CALPERS CALPERS CALPERS CALPERS CALPERS CALPERS CALPERS CALPERS CALPERS CALPERS CALPERS CALPERS CALPERS CALPERS CALPERS CALPERS CALPERS CALPERS CALPERS CALPERS CALPERS CALPERS CALPERS CALPERS CALPERS CALPERS CALPERS CALPERS CALPERS CALPERS CALPERS CALPERS CALPERS CALPERS CALPERS CALPERS CALPERS CALPERS CALPERS CALPERS CALPERS CALPERS CALPERS CALPERS CALPERS CALPERS CALPERS CALPERS CALPERS CALPERS CALPERS CALPERS CALPERS CALPERS CALPERS CALPERS CALPERS CALPERS CALPERS CALPERS CALPERS CALPERS CALPERS CALPERS CALPERS CALPERS CALPERS CALPERS CALPERS CALPERS CALPERS CALPERS CALPERS CALPERS CALPERS CALPERS CALPERS CALPERS CALPERS CALPERS CALPERS CALPERS CALPERS CALPERS CALPERS CALPERS CALPERS CALPERS CALPERS CALPERS CALPERS CALPERS CALPERS CALPERS CALPERS CALPERS CALPERS CALPERS CALPERS CALPERS CALPERS CALPERS CALPERS CALPERS CALPERS CALPERS CALPERS CALPERS CALPERS CALPERS CALPERS CALPERS CALPERS CALPERS CALPERS CALPERS CALPERS CALPERS CALPERS CALPERS CALPERS CALPERS CALPERS CALPERS CALPERS CALPERS CALPERS CALPERS CALPERS CALPERS CALPERS CALPERS CALPERS CALPERS CALPERS CALPERS CALPERS CALPERS CALPERS C	Site PAY C SACRAMENTO 1 PAY C PAY C NEWAT SACRAMENTO SACRAMENTO FRESNO SACRAMENTO FRESNO W	Payment Amount 3,918.32 380,317.34 27,337.60 10,516.30 9,534.28 176,110.00 1,375,313.50 1,582.00 11,956.21 84,850.02 89,432.89 159,088.11	Cleared Date	Cleared Amount	Status Negotiable Negotiable Negotiable Negotiable Negotiable Negotiable Negotiable Negotiable
Payment Number Sequence Nu Payment Document : IRWD W 10964 10965 10966 10967 10968 10969 10970 10971 10972 10973 10974 10975 10976	<pre>m Date ire 05-MAY-15 13-MAY-15 15-MAY-15 19-MAY-15 26-MAY-15 26-MAY-15 26-MAY-15 27-MAY-15 27-MAY-15 27-MAY-15 27-MAY-15 27-MAY-15</pre>	Supplier Name YORK INSURANCE SERVICES GROUP IN - CA CALPERS YORK INSURANCE SERVICES GROUP IN - CA YORK INSURANCE SERVICES GROUP IN - CA U.S. BANK NATIONA ASSOCIATION BANK OF NEW YORK MELLON TRUST COMPANY NA MUNICIPAL WATER DISTRICT OF ORANG COUNTY UNITED STATES POS OFFICE YORK INSURANCE SERVICES GROUP IN - CA CALPERS CALPERS INTERNAL REVENUE SERVICES TAX BOARD EMPLOYMENT DEVELOPMENT DEVELOPMENT DEVELOPMENT	Site PAY IC SACRAMENTO 1 PAY IC PAY IC PAY IC NEWARK FOUNTAIN SEVALLEY STLOS ANGELES PAY IC SACRAMENTO FRESNO SACRAMENTO W SACRAMENTO	Payment Amount 3,918.32 380,317.34 27,337.60 10,516.30 9,534.28 176,110.00 1,375,313.50 1,582.00 11,956.21 84,850.02 89,432.89 159,088.11 42,452.90 10,215.86	Cleared Date	Cleared Amount	Status Negotiable Negotiable Negotiable Negotiable Negotiable Negotiable Negotiable Negotiable Negotiable Negotiable Negotiable Negotiable Negotiable
Payment Number Sequence Nu Payment Document : IRWD W 10964 10965 10966 10967 10968 10970 10971 10972 10973 10974 10975 10976 10977 10978	<pre>m Date ire 05-MAY-15 13-MAY-15 15-MAY-15 19-MAY-15 26-MAY-15 26-MAY-15 26-MAY-15 27-MAY-15 27-MAY-15 27-MAY-15 27-MAY-15 27-MAY-15 27-MAY-15</pre>	Supplier Name YORK INSURANCE SERVICES GROUP IN - CA CALPERS YORK INSURANCE SERVICES GROUP IN - CA YORK INSURANCE SERVICES GROUP IN - CA U.S. BANK NATIONA ASSOCIATION BANK OF NEW YORK MELLON TRUST COMPANY NA MUNICIPAL WATER DISTRICT OF ORANG COUNTY UNITED STATES POS OFFICE YORK INSURANCE SERVICES GROUP IN - CA CALPERS CALPERS CALPERS CALPERS CALPERS CALPERS CALPERS CALPERS CALPERS CALPERS CALPERS CALPERS CALPERS CALPERS CALPERS CALPERS CALPERS CALPERS CALPERS CALPERS CALPERS CALPERS CALPERS CALPERS CALPERS CALPERS CALPERS CALPERS CALPERS CALPERS CALPERS CALPERS CALPERS CALPERS CALPERS CALPERS CALPERS CALPERS CALPERS CALPERS CALPERS CALPERS CALPERS CALPERS CALPERS CALPERS CALPERS CALPERS CALPERS CALPERS CALPERS CALPERS CALPERS CALPERS CALPERS CALPERS CALPERS CALPERS CALPERS CALPERS CALPERS CALPERS CALPERS CALPERS CALPERS CALPERS CALPERS CALPERS CALPERS CALPERS CALPERS CALPERS CALPERS CALPERS CALPERS CALPERS CALPERS CALPERS CALPERS CALPERS CALPERS CALPERS CALPERS CALPERS CALPERS CALPERS CALPERS CALPERS CALPERS CALPERS CALPERS CALPERS CALPERS CALPERS CALPERS CALPERS CALPERS CALPERS CALPERS CALPERS CALPERS CALPERS CALPERS CALPERS CALPERS CALPERS CALPERS CALPERS CALPERS CALPERS CALPERS CALPERS CALPERS CALPERS CALPERS CALPERS CALPERS CALPERS CALPERS CALPERS CALPERS CALPERS CALPERS CALPERS CALPERS CALPERS CALPERS CALPERS CALPERS CALPERS CALPERS CALPERS CALPERS CALPERS CALPERS CALPERS CALPERS CALPERS CALPERS CALPERS CALPERS CALPERS CALPERS CALPERS CALPERS CALPERS CALPERS CALPERS CALPERS CALPERS CALPERS CALPERS CALPERS CALPERS CALPERS CALPERS CALPERS CALPERS CALPERS CALPERS CALPERS CALPERS CALPERS CALPERS CALPERS CALPERS CALPERS CALPERS CALPERS CALPERS CALPERS CALPERS CALPERS CALPERS CALPERS CALPERS CALPERS CALPERS CALPERS CALPERS CALPERS CALPERS CALPERS CALPERS CALPERS CALPERS CALPERS CALPERS CALPERS CALPERS C	Site PAY C SACRAMENTO PAY C PAY C PAY C PAY C PAY C PAY C PAY C PAY C SACRAMENTO SACRAMENTO FRESNO SACRAMENTO M SACRAMENTO DESERT HOT SPR	Payment Amount 3,918.32 380,317.34 27,337.60 10,516.30 9,534.28 176,110.00 1,375,313.50 1,582.00 11,956.21 84,850.02 89,432.89 159,088.11 42,452.90 10,215.86 500.17	Cleared Date	Cleared Amount	Status Negotiable Negotiable Negotiable Negotiable Negotiable Negotiable Negotiable Negotiable Negotiable Negotiable Negotiable Negotiable Negotiable Negotiable
Payment Number Sequence Nu Payment Document : IRWD W 10964 10965 10966 10967 10968 10969 10970 10971 10972 10973 10974 10975 10976	<pre>m Date ire 05-MAY-15 13-MAY-15 15-MAY-15 19-MAY-15 26-MAY-15 26-MAY-15 26-MAY-15 27-MAY-15 27-MAY-15 27-MAY-15 27-MAY-15 27-MAY-15 27-MAY-15</pre>	Supplier Name YORK INSURANCE SERVICES GROUP IN - CA CALPERS YORK INSURANCE SERVICES GROUP IN - CA YORK INSURANCE SERVICES GROUP IN - CA U.S. BANK NATIONA ASSOCIATION BANK OF NEW YORK MELLON TRUST COMPANY NA MUNICIPAL WATER DISTRICT OF ORANG COUNTY UNITED STATES POS OFFICE YORK INSURANCE SERVICES GROUP IN - CA CALPERS CALPERS CALPERS CALPERS INTERNAL REVENUE SERVICE FRANCHISE TAX BOAD EMPLOYMENT DEVALTMENT DEVALTMENT ORDONEZ, CYNTHIA	Site PAY IC SACRAMENTO 1 PAY IC PAY IC PAY IC ALST. LOUIS NEWARK FOUNTAIN SEVALLEY STLOS ANGELES PAY IC SACRAMENTO FRESNO SACRAMENTO FRESNO SACRAMENTO DESERT HOT	Payment Amount 3,918.32 380,317.34 27,337.60 10,516.30 9,534.28 176,110.00 1,375,313.50 1,582.00 11,956.21 84,850.02 89,432.89 159,088.11 42,452.90 10,215.86	Cleared Date	Cleared Amount	Status Negotiable Negotiable Negotiable Negotiable Negotiable Negotiable Negotiable Negotiable Negotiable Negotiable Negotiable Negotiable Negotiable

-- ------

D - 17

#### file:///C:/Users/Pan/AppData/Local/Temp/0FBC005Q.htm

\_

		CHILD SUPPORT SERVICES					
10980	27-MAY-15	EMPLOYEE BENEFIT P	PAY	10,349.69			Negotiable
10981	27-MAY-15	SPECIALIST, INC GREAT-WEST LIFE & D	DENVER	97,658.86			Negotiable
		ANNUITY INSURANCE COMPANY					
10982	28-MAY-15	INTERNAL REVENUE F SERVICE	FRESNO	159,269.25			Negotiable
IRWD Ledger BANK: Bank of America N.A. Bank Account Currency Payment Type: All		ch : Los Angeles	5	01-MAY-15 To 31 Account: Checking Payment Currenc ay Supplier Addres	g AP and PR cy: USD ( US	Page:	01-JUN-2015 13:12 28

Payment Number Sequence Num	Date	Supplier Name	Site		Cleared Date	Cleared Amount	Status	
Payment Document : IRWD Wire								
10983	28-MAY-15	FRANCHISE TAX BOARD	SACRAMENTO	42,158.51			Negotiable	
10984	28-MAY-15	EMPLOYMENT DEVELOPMENT DEPARTMENT	W SACRAMENTO	10,236.47			Negotiable	
10985	28-MAY-15	ORDONEZ, CYNTHIA MARIE		500.17			Negotiable	
10986	28-MAY-15			2,246.76			Negotiable	
10987	28-MAY-15	EMPLOYEE BENEFIT SPECIALIST, INC	PAY	10,772.19			Negotiable	
10988	28-MAY-15	GREAT-WEST LIFE & ANNUITY INSURANCE COMPANY		101,457.43			Negotiable	
10989	28-MAY-15	BANK OF NEW YORK MELLON TRUST COMPANY NA	NEWARK	13,719.86			Negotiable	
10990	28-MAY-15	BANK OF NEW YORK MELLON TRUST COMPANY NA	NEWARK	5,360.27			Negotiable	
10991	28-MAY-15	SUMITOMO MITSUI BANKING CORPORATION	NEW YORK	486.30			Negotiable	
10992		U.S. BANK NATIONA ASSOCIATION	LPAY	2,330.11			Negotiable	
10993		BANK OF AMERICA	SAN FRANCISCO	2,718.48			Negotiable	
10994	28-MAY-15	SUMITOMO MITSUI BANKING CORPORATION		1,730.96			Negotiable	
10995	28-MAY-15	BANK OF NEW YORK MELLON TRUST COMPANY NA	NEWARK	1,497.75			Negotiable	
10996	28-MAY-15	MERRILL LYNCH CAPITAL SERVICES, INC		340,000.00			Negotiable	
10997	29-MAY-15	CALPERS	SACRAMENTO	85,040.58			Negotiable	
10998	29-MAY-15	INTERNAL REVENUE SERVICE	FRESNO	156,526.82			Negotiable	
10999	29-MAY-15	FRANCHISE TAX BOARD	SACRAMENTO	42,114.89			Negotiable	
11000	29-MAY-15	EMPLOYMENT DEVELOPMENT DEPARTMENT	W SACRAMENTO	10,145.15			Negotiable	
IRWD Ledger		Payment	Register For	01-MAY-15 To	31-MAY-15	Report Date: 01-	-JUN-2015 13:12	
BANK: Bank of America N.A.	Branc	h : Los Angeles		Account: Check	ing AP and PR	Page: 2	29	
BANK: Bank of America N.A. Bank Account Currency:	USD ( US I	ollar )	Di	Payment Curre	ency: USD ( US	Dollar )		

Payment Type	All	
--------------	-----	--

Display Supplier Address: No

Payment Nu	mber Sequence Num Date	Supplier Name	Site	Payment Amount	Cleared Date	Cleared Amount	Status
Payment	Document : IRWD Wire						
11001	29-MAY-15	ORDONEZ, CYNTHIA MARIE	DESERT HOT SPR	500.17			Negotiable
11002	29-MAY-15	CALIFORNIA DEPARTMENT OF CHILD SUPPORT SERVICES	SACRAMENTO	2,246.76			Negotiable
11003	29-MAY-15	EMPLOYEE BENEFIT SPECIALIST, INC	PAY	10,326.61			Negotiable
11004	29-MAY-15	GREAT-WEST LIFE & ANNUITY INSURANCE COMPANY	DENVER	99,631.50			Negotiable
11005	29-MAY-15	MERRILL LYNCH CAPITAL SERVICES, INC	CHARLOTTE	360,000.00			Negotiable
11006	29-MAY-15		NEWARK	60,069.44			Negotiable
11007	29-MAY-15		NEWARK	69.44			Negotiable

					Cleared		
IRWD Ledger BANK: Bank Account Currency Payment Type: All	Branc 7: ( )	Payment	Register For	01-MAY-15 To Account:	31-MAY-15	Report Date: 01 Page:	
Report Count : 708	3	Report Total:	20,865,471.67	4,049,			-
	Bank Acco	ount Subtotal :		20,865,471.67	Disbursements	4,049,248.81	
	Payment Docu	ment Subtotal:		13,842,088.15			
11014	29-MAY-15	TOOLE, MICHAEL	PAY	32.01			Negotiable
11013	29-MAY-15	FILANC-BALFOUR		525,796.25			Negotiable
11012	29-MAY-15	FILANC-BALFOUR	ACT 4427724347	4,732,166.23			Negotiable
11011	29-MAY-15	PCL CONSTRUCTION, INC.	ESR	451,278.50			Negotiable
11010	29-MAY-15	PCL CONSTRUCTION,	ACCT 6971821722	4,061,506.50			Negotiable
11009	29-MAY-15	COMPANY NA EMPLOYEE BENEFIT SPECIALIST, INC	PAY	56,095.09			Negotiable
11008	29-MAY-15	COMPANY NA BANK OF NEW YORK MELLON TRUST	NEWARK	400.00			Negotiable

\*\*\* End of Report \*\*\*

\$ 20,865,471.67 Disbursements <65,931.45> Voids \$ 20,799,540.22 Total Disbursements and Voids

June 22, 2015 Prepared by: Alex Agunar A Submitted by: Rob Jacobson/Cheryl Clary Approved by: Paul Cook

#### CONSENT CALENDAR

#### FY 2015-16 OPERATING BUDGET VENDOR EXPENDITURE COMMITMENTS GREATER THAN \$100,000

#### **SUMMARY:**

Each year, following Board approval of the District's operating budget, staff initiates or renews commitments with vendors for certain products and services included in the approved budget. Staff has provided a list of those vendors with expected commitments totaling \$100,000 or greater in fiscal year (FY) 2015-16 for the Committee's review. The list of vendor commitments excludes contracts/agreements which have been previously approved by separate Board action. Consistent with provisions included in the District's *Policy Regarding Authorization of Expenditures*, staff recommends that the Committee approve the list of vendor expenditure commitments greater than \$100,000 for FY 2015-16 and recommend Board approval of the same.

#### **BACKGROUND:**

On an annual basis, the Board approves the fiscal year operating budget for the District for the upcoming year. Included in the operating budget are expenditures for line items such as chemicals, fuel, hauling of biosolids and other products and services which result in commitments greater than \$100,000. These expenditures typically utilize cooperative agreements for best pricing when applicable, or have been previously competitively bid and in some cases are for products (e.g. certain chemicals) provided by a single supplier.

These commitments are structured as open purchase orders and typically consist of multiple individual transactions during the fiscal year with the cumulative total of the purchase order exceeding \$100,000. The approval structure allows staff to order goods and services on a regular and efficient basis during the fiscal year. These commitments are a "not to exceed" amount and can be cancelled at any time.

A list of the planned vendor commitments exceeding \$100,000 for FY 2015-16 is attached as Exhibit "A". The list includes vendor names, descriptions of the products or service being provided, the basis for pricing (e.g. cooperative agreement, single source, etc.) and estimated annual expense. Excluded from this list are contracts in excess of \$100,000 which have been previously approved by separate Board action and are within their approved contract period, as well as recurring utility bills.

The total planned expenditure amount for the listed vendors for FY 2015-16 is \$2,691,560, representing approximately 1.8% of total planned expenditures in the approved operating budget. Consistent with provisions included in the District's *Policy Regarding Authorization of Expenditures*, staff recommends that the Committee approve the list of vendor commitments greater than \$100,000 for FY 2015-16 and recommends Board approval of the same.

Consent Calendar: FY 2015-16 Operating Budget – Vendor Expenditure Commitments Greater than \$100,000 June 22, 2015 Page 2

#### FISCAL IMPACTS:

Total planned expenditures for FY 2015-16 for vendor commitments greater than \$100,000 (excluding contracts/agreements approved by separate Board action) are \$2,691,560, representing approximately 1.8% of total planned expenditures in the approved FY 2015-16 operating budget.

#### EVIRONMENTAL COMPLIANCE:

Not applicable.

#### **COMMITTEE STATUS:**

This item was reviewed by the Finance and Personnel Committee on June 8, 2015.

#### **RECOMMENDATION:**

THAT THE BOARD APPROVE THE LIST OF VENDOR COMMITMENTS GREATER THAN \$100,000 BASED ON APPROVED FY 2015-16 OPERATING BUDGET EXPENDITURES, AND RECOMMEND BOARD APPROVAL OF THE SAME.

#### LIST OF EXHIBITS:

Exhibit "A" - FY 2015-16 Operating Budget - Vendor Commitments Greater than \$100,000

Vendor Name	Product/Service	Dept	Туре	Period	Est. Amount
Hill Brothers Chemical (operating budget approved)	FERROUS CHLORIDE DELIVERIES TO LAWRP FACILITY COLLECTIONS SYSTEM FEED SITE FOR ODOR CONTROL CHEMICAL AS REQUIRED DURING FY JULY 1, 2014 THRU JUNE 30, 2015. UNIT PRICE \$3.35/GAL, MINIMUM 1,500 GAL DEL. FUEL SURCHARGE \$30.	Operations	Competitive Bid	Year 1 of 2	\$ 150,000.00
Hill Brothers Chemical (operating budget approved)	TO SUPPLY MAGNESIUM HYDROXIDE (THIOGUARD 60%) DELIVERIES TO MWRP FOR ALKALINITY ADJUSTMENT DURING FY JULY 1, 2014 THRU JUNE 30, 2015. DEL METHOD: BULK, VOL. 3000-4000 GAL.	Operations	Competitive Bid	Annual	\$ 109,080.00
Nursery Products LLC (operating budget approved)	HAULING OF DEWATERED BIO-SOLIDS CAKE FOR LAWRP DURING FY JULY 1, 2014 THRU JUNE 30, 2015. COST: \$38/TON, PLUS \$88/DAY FOR TRAILER RENTALS, PLUS \$552/TRIP. PER SOCWA AGREEMENT.	Operations	Cooperative Agreement (Socwa)	Annual	\$ 282,300.00
Olin Corporation (operating budget approved)	TO SUPPLY MWRP WITH SODIUM HYPOCHLORITE 12.5% FOR EFFLUENT DISINFECTION DELIVERIES DURING FY JULY 1, 2014 THRU JUNE 30, 2015. DEL METHOD: BULK, VOL 4500-5000 GAL. SOCWA AGREEMENT.	Operations	Cooperative Agreement (Socwa)	Annual	\$ 615,680.00
Athens Services (operating budget approved)	TO SUPPLY SCREENINGS AND GRIT REMOVAL FROM MWRP DURING FY JULY 1, 2014 THRU JUNE 30, 2015. DEL METHOD: ATHENS TRUCK SERVICE. SOCWA AGREEMENT.	Operations	Cooperative Agreement (Socwa)	Annual	\$ 100,000.00
Olin Corporation (operating budget approved)	FOR BULK SODIUM HYPOCHLORITE 12.5% (#105004 NSF APPROVED) SOCWA CONTRACT PRICE - \$0.554/GALLON UNTIL OCT 5, 2014	Operations	Cooperative Agreement (Socwa)	Annual	\$ 175,000.00
JCI Jones Chemicals Inc (operating budget approved)	FOR 1-TON CHLORINE GAS CYLINDERS FOR DYER ROAD WELLFIELD PDF (2915 S. HALLADAY ST. ID# 1) & IDF (2510 SUSAN ST. ID# 2) ACCOUNT# 53450050.	Operations	Cooperative Agreement (Socwa)	Annual	\$ 120,000.00
Securtec District Patrol Inc(operating budget approved)	For single, armed officer in marked partol vehicle on site 1800 to 0600 at Michelson Treatment Plant FY 2015/16	GM/Safety	Single Source	Annual	\$ 109,500.00

Vendor Name	Product/Service	Dept	Туре	Period	Est. Amount
Hill Brothers Chemical	DELIVERY OF ODOR CONTROL PRODUCT (OXY-CAN) TO HATS DIVERSION SITE AS REQUIRED DURING FY JULY 1, 2014 THRU JUNE 30, 2015. UNIT PRICE \$3.55/GAL, MINIMUM 300 GAL DEL. FUEL SURCHARGE \$30.	Operations	Single Source	4 Years	\$ 250,000.00
Aqua Ben Corp (operating budget approved)	HYDROFLOC 860 BULK SHIPMENTS FOR LAWRP DURING FY JULY 1, 2014 THRU JUNE 30, 2015. BULK SHIPMENT IS APPROX 4,200 GAL @ 10.34 LB/GAL = 43,428 LBS. EST @ \$0.70/LB DELIVERED.	Operations	Single Source	2 Years	\$ 170,000.00
II Fuels Inc (operating budget approved)	87 OCTANE UNLEADED & ULTRA LOW SULPHER DIESEL #2 FUELS AT MRWP AND LAWRP FACILITIES	Operations	Moving to Coop Agmt FY 2015/16	5 years	\$ 610,000.00

June 22, 2015 Prepared by: H. Cho/M. Cortez Submitted by: K. Burton (4) B Approved by: Paul Cook

ε,

#### CONSENT CALENDAR

#### EAST ORANGE COUNTY WATER DISTRICT INTERCONNECTION REHABILITATION FINAL ACCEPTANCE

#### **SUMMARY:**

The East Orange County Water District (EOCWD) Interconnection Rehabilitation project is complete. The contractor, Paulus Engineering, completed the required work and all punch list items. The project has received final inspection and acceptance of construction is recommended.

#### **BACKGROUND:**

The EOCWD Interconnection project rehabilitated the pressure reducing station and installed a flow meter and PLC cabinet at the interconnection located in the City of Orange in Jamboree Road, south of Handy Creek Road. The design was completed in October 2014. Paulus Engineering was awarded the construction contract on November 10, 2014 and completed construction in June 2015.

Project Title:	EOCWD Interconnection Rehabilitation Project
Project No.:	11799 (5401)
Design Engineer:	Linkture Consulting Engineers
Construction Management by:	IRWD Staff
Contractor:	Paulus Engineering
Original Contract Cost:	\$163,950.00
Final Contract Cost:	\$180.058.20
Original Contract Days:	180
Final Contract Days:	192
Final Change Order Approved On:	June 3, 2015

#### FISCAL IMPACTS:

Project 11799 (5401) is included in the FY 2014-15 Capital Budget. The existing budget and Expenditure Authorization are sufficient to fund the final payment for the project.

Consent Calendar: East Orange County Water District Interconnection Rehabilitation Final Acceptance June 22, 2015 Page 2

#### ENVIRONMENTAL COMPLIANCE:

This project is exempt from the California Environmental Quality Act (CEQA) as authorized under the California Code of Regulations, Title 14, Chapter 3, Section 15301(B), which provides exemption for minor alterations of existing public or private structures, facilities, used to provide electric power, natural gas, sewerage or other public utility services. A Notice of Exemption for the project was filed with the County of Orange on October 30, 2014.

#### **COMMITTEE STATUS:**

This item was not reviewed by a Committee.

#### **RECOMMENDATION:**

THAT THE BOARD ACCEPT CONSTRUCTION OF THE EAST ORANGE COUNTY WATER DISTRICT INTERCONNECTION REHABILITATION, PROJECT 11799 (5401); AUTHORIZE THE GENERAL MANAGER TO FILE A NOTICE OF COMPLETION; AND AUTHORIZE THE PAYMENT OF THE RETENTION 35 DAYS AFTER THE DATE OF RECORDING THE NOTICE OF COMPLETION.

#### LIST OF EXHIBITS:

None.

June 22, 2015 Prepared by: Gina Jackson Submitted by: Tony Mossbarger/Cheryl Clary Approved by: Paul Cook

#### ACTION CALENDAR

#### METER READING SERVICES CONTRACT AWARD

#### SUMMARY:

The District's contract for meter reading services expires June 30, 2015. Staff issued a request for proposals (RFP) for meter reading services and received responses from four firms. Based on a thorough evaluation of the proposals, staff recommends that the Board authorize the General Manager to execute a five-year contract for meter reading services with Alexander's Contract Services (ACS) effective July 1, 2015 in the amount of \$1,306,800 per year for a total of approximately \$6,534,000 (based on the number of current meters) for the five years.

#### **BACKGROUND:**

The District's contract for meter reading service with ACS, originally awarded in March 2009, expires June 30, 2015. In March 2015, staff issued an RFP to four companies for meter reading services. Proposals were received from four companies, including ACS, Contract Callers, Inc. (CCI), Grid One Solutions, and MeterNet.

#### Selection Process:

Staff completed a thorough evaluation of the proposals using the following criteria and weight:

Proposed Cost	40%
Experience	24%
Qualifications	18%
Service Delivery Approach	18%

The proposal evaluation matrix is attached as "Exhibit A". The most qualified bidder using the above criteria is ACS. Key strengths of ACS are as follows:

- History of providing accurate meter reading services to the District since 2009;
- Fixed price per meter for the duration of the contract with no per meter price increase;
- Responsive to meeting the District's needs with existing resources, equipment, and technology;
- No costs required by the District to integrate meter reads with the existing utility billing system; and
- Provides web-based and mobile technology that allows District staff transparent access to meter read information.

During the evaluation, staff determined that while MeterNet had much lower pricing, they lacked experience with major utilities, only having provided meter reading services for home owners associations. Staff also determined that CCI, MeterNet, and GridOne do not currently have staff

resources available and would be required to hire new resources to provide the service. All three companies would have a long lead time setting up integration of meter reads to the District's billing system and hiring the required meter reading resources to provide effective service.

#### **Optional Field Activity Services:**

Staff asked each proposer to provide pricing for optional field activity services for the following activities 1) Activation/Deactivation of accounts; 2) Shutoff of water account for non-payment, and 3) Restoration of account after shutoff for non-payment. Based on a cost analysis to provide these optional services, staff that determined that the cost does not justify outsourcing the services at this time to a third party provider. The costs for these services are provided in Exhibit "A" for informational purposes only.

#### **Optional Smart Meter Option:**

In addition to traditional meter reading services, ACS also provided an option to provide Smart Meter service to the District's customers. The service would allow customers to manage their daily water consumption by use of an internet based web portal that utilizes the Smart Meter integration Management (SWiM) network. Through use of the web portal, customers can display water usage by day and hour and set up alerts for usage that is above their allocation.

The SWiM network utilizes Smart Meters that are installed at the customer's premise and uses the cellular network to transmit data to the SWiM network data center. The meter data necessary for billing customers is forwarded from the SWiM network to the ACS meter reading service, then to the District's billing system through a current interface. No additional programming is required to implement this service. For every customer who has a Smart Meter placed in service, ACS will provide the District with four free meter reads for existing customer meters.

Several costing options are available for implementing Smart Meters utilizing the SWiM network:

- District Customers agree to opt-in for the SWiM service for an added monthly fee;
- The District supplements the cost of the SWiM service for a reduced monthly fee; and
- The District pays the entire cost of the SWiM service.

Staff is considering a pilot program in the coming months incorporating a limited number of customers for each of the options listed. The cost of the pilot program was included in the FY 2015-16 operating budget.

Staff recommends the award of a five year contract to ACS to perform contract meter reading services. The total amount for the five year contract is approximately \$6,534,000.

#### FISCAL IMPACTS:

Funds for contract meter reading services for FY 2015-16 are included in the approved FY 2015-16 operating budget.

Action Calendar: Meter Reading Services Contract Award June 22, 2015 Page 3

#### ENVIRONMENTAL COMPLIANCE:

Not applicable.

#### COMMITTEE STATUS;

This item was reviewed by the Finance and Personnel Committee on June 8, 2015.

#### **RECOMMENDATION:**

THAT THE BOARD AUTHORIZE THE GENERAL MANAGER TO EXECUTE A FIVE-YEAR CONTRACT FOR METER READING SERVICES WITH ALEXANDER'S CONTRACT SERVICES EFFECTIVE JULY 1, 2015 TOTALING APPROXIMATELY \$6,534,000 OVER THE FIVE YEARS.

σ.

#### LIST OF EXHIBITS:

Exhibit "A" – Proposal Evaluation Matrix

#### EXHIBIT "A"

#### **CONTRACTOR EVALUATION MATRIX**

Item	Description	Description Weights Alexander's Contract Services Contract Callers, Inc.***		Callers, Inc.***	Grid Or	ne Solutions	MeterNet			
A	SCOPE OF WORK	40%								
1	Task 1 - Perform Monthly Meter Reading Services	80%		3.0		4.0		2.0		1.0
2	Task 2 - Perform Optional Field Acivity Services	20%		3.0		1.0		4.0		2.0
	Weighted Score (Technical Approach)			3.0		3.4		2.4		1.2
В	QUALIFICATION AND EXPERIENCE	60%								
1	Experience	40%		1.5		20		2.0		3.0
2	Qualifications	30%		1.0		3.0		2.0		3.0
3	Service Delivery Approach	30% 1.3		1.3		2.5		2.5		3.5
	Weighted Score (Experience)		1.3			2.5	2.2		3.2	
	COMBINED WEIGHTED SCORE			2.0		2.8	2.3			2.4
	Ranking of Contractors		1		4		2		3	
С	SCOPE OF WORK				····					
TASK				FEE		FEE		FEE		FEE
1	Perform Monthly Meter Reading Services *		0.99	\$108,900	0.99	\$109,890	0.96	\$105,600	0.74	\$81,400
2	Optional Field Activity Services (Info Only)**		7.79	\$23,370	6.66	\$20,000	10.96	\$32,880	7.50	\$22,500
						ş.,				
	TOTAL MONTHLY FEE (1st Year)*			\$108,900		\$109,890		\$105,600		\$81,400
	TOTAL ANNUAL FEE (1st Year)	490 01 - 1 - F		\$1,306,800		\$1,318,680		\$1,267,200		\$976,800
	TOTAL FIVE YEARS			\$6,534,000		\$6,752,828		\$6,336,000		\$4,884,00
D	OTHER							L		
	Joint Venture			None		None	1	None		None
	Insurance (Professional & General Liability)			Yes		Yes		Yes		Yes
	DANISHOO									1
	RANKINGS: 1 - Best									
	2 - 2nd Best									
	3 - 3rd Best									
ļ	4 - 4th Best									

Based on 110,000 Meters
 Does not include Task 2 optional services, provided as informational only
 Contract Callers per meter charge increases as follows: Year 3 and 4 \$1.02; Year 5 \$1.05.

June 22, 2015 Prepared by: B. Stewart/S Malloy Submitted by: K. Burton Approved by: Paul Cook

#### ACTION CALENDAR

#### MICHELSON WATER RECYCLING PLANT BIOSOLIDS AND ENERGY RECOVERY FACILITIES <u>CONTRACT CHANGE ORDER</u>

#### SUMMARY:

Filanc/Balfour-Beatty (FBB) is constructing the Michelson Water Recycling Plant (MWRP) Biosolids and Energy Recovery Facilities (Biosolids Project). Contract Change Order (CCO) No. 29 will provide foul air pipe supports and a secondary circuit breaker for the switchgear handling the seven centrifuges located at the Solids Handling Building and two motor control centers. Staff recommends that the Board approve CCO No. 29 in the amount of \$225,971.77 with FBB for the Biosolids Project.

#### **BACKGROUND:**

Construction of the Biosolids Project was awarded to FBB in March 2013 in the amount of \$163,513,307. The Biosolids Project will provide biosolids digestion, dewatering, energy production, and on-site sludge drying. The project includes excavation for subsurface structures; installation of 3,009 foundation piles; three egg-shaped digesters; a state-of-the-art odor control system; a biogas conditioning system and power generation using micro-turbines; a fats, oil and grease receiving station; and new utility services. These facilities are being constructed on the land north of IRWD's existing Operations Center, maintenance shops, water quality laboratory, and warehouse.

#### CCO No. 29:

Staff negotiated with FBB to resolve two items contained in CCO No. 29. The two items are as follows:

*Foul Air Pipe Supports in the Solids Handling Building Basement:* During submittal review, it was discovered that the large foul air piping in the basement of the Solids Handling Building required 24 additional pipe supports which were not indicated in the Contract Documents. The supports will hold foul air pipes in various sizes from 16 to 60 inches. This item is for the labor and materials to install the foul air pipe supports and is in the amount of \$119,937.87.

Secondary Circuit Breaker for Transformer T-14: The Contract Documents require that FBB complete an arc flash hazard calculation based on all of the final electrical equipment provided during construction. The arc flash hazard calculation provided by FBB indicates a dangerous level of electrical energy can be released during a faulted condition when the Switchgear-14 main breaker doors are open. The switchgear is for the electrical loads located in the Solids Handling Building. The electrical loads are from the seven centrifuges located in the Solids Handling

Action Calendar: Michelson Water Recycling Plant Biosolids and Energy Recovery Facilities Contract Change Order June 22, 2015 Page 2

Building and two motor control centers. Based on the arc flash calculation, a secondary circuit breaker was recommended. Staff determined that the addition of a 480-volt secondary circuit breaker at Transformer T-14 would enhance safety for staff when accessing the downstream 480-volt switchgear while it is energized.

CCO No. 29 includes the installation of a new 480-volt, 4,000-amp circuit breaker in an outdoor, weatherproof enclosure, a 4,000-amp bus duct between Transformer T-14 and the T-14 secondary breaker, and extension of the T-14 transformer concrete housekeeping pad to support the addition of the T-14 secondary breaker. The cost for this item is in the amount of \$106,033.90.

Staff is reviewing the arc flash study for the remaining portions of the Biosolids Project and anticipates that additional breakers will be required. Once the number, size, and cost of these circuit breakers are finalized, a subsequent change order will be submitted to the Board for approval.

Staff recommends that the Board approve CCO No. 29 in the amount of \$224,971.77, which is attached as Exhibit "A". The Construction Change Order Summary is attached as Exhibit "B". CCO No. 29 does not extend any of the milestone completion dates.

#### FISCAL IMPACTS:

The MWRP Biosolids and Energy Recovery Facilities Project 21146 (4286) is included in the FY 2015-16 Capital Budget. The existing budget is sufficient to fund CCO No. 29.

#### ENVIRONMENTAL COMPLIANCE:

The MWRP Biosolids and Energy Recovery Facilities is subject to the California Environmental Quality Act (CEQA) and in conformance with the California Code of Regulations Title 14, Chapter 3, Article 7, a Supplemental Environmental Impact Report (SEIR), SCH # 2011031091, was certified by IRWD at its October 22, 2012 meeting. The City of Irvine Planning Commission approved a conditional use permit for the IRWD Biosolids Project at its December 6, 2012 meeting.

#### **COMMITTEE STATUS:**

This item was reviewed by the Engineering and Operations Committee on June 16, 2015.

Action Calendar: Michelson Water Recycling Plant Biosolids and Energy Recovery Facilities Contract Change Order June 22, 2015 Page 3

#### **RECOMMENDATION:**

THAT THE BOARD APPROVE CONTRACT CHANGE ORDER NO. 29 IN THE AMOUNT OF \$225,971.77 FOR FOUL AIR PIPE SUPPORTS AND A SECONDARY CIRCUIT BREAKER WITH FILANC/BALFOUR-BEATTY FOR THE MICHELSON WATER RECYCLING PLANT BIOSOLIDS AND ENERGY RECOVERY FACILITIES, PROJECT 21146 (4286).

6 .

#### LIST OF EXHIBITS:

Exhibit "A" – Contract Change Order No. 29 with FBB Exhibit "B" – Construction Change Order Summary

# EXHIBIT "A"

#### **CONTRACT CHANGE ORDER**

IRVINE RANCH WATER DISTRICT 15600 Sand Canyon Avenue



C.O. No. 29

Project No. 21146 (4286)

MWRP Biosolids and Energy Recovery Facilities

Project Title

Irvine, California 92618 (949) 453-5300

Date: June 9 2015

\$ ADDITIONS	<b>\$ DELETIONS</b>	DAYS ±
\$119,937.87	\$0.00	0
\$106,033.90	\$0.00	0
\$225,971.77	\$0.00	0
·		DAYS +
¢ .	\$225,971.77	Q
	\$119,937.87 \$106,033.90 \$225,971.77	\$119,937.87 \$0.00 \$106,033.90 \$0.00 \$225,971.77 \$0.00

1. NOT AMOUNT THIS CHANGE ORDER	<b>2</b> 39	<b>\$225,971,77</b>	0
2. ORIGINAL CONTRACT AMOUNT	=	\$163,465,940.00	1,278
3. TOTAL PREVIOUS CHANGE ORDERS	=	\$3,147,152,63	0
4. TOTAL BEFORE THIS CHANGE ORDER (2+ 3)	-	\$166,613,092,63	1,278
5. PROPOSED REVISED CONTRACT AMOUNT TO DATE (1+4)	=	\$166,839,064.40	1,278

We hereby agree to make the above change subject to the terms of this change order for the sum of: \_

I wo Hundred Twenty	-Five Thousand Nine Hu	indred Seventy-One and 77/100-7-Dollars
6/10/2015 Filanc/Balfour Be Date Contractor		- Martine Comment
SIGNATURE	DATE	APPROVAL LEVEL REQUIRED
IRWD Engineer or Consulting Engineer	CALO/IS Date	Department Director Approval Required Executive Department Director Approval Required General Manager Approval Required Board Approval Required
Executive Director of Engineering and Water Quality	Date	By Date
General Manager	Date	Purchase Order No.

NOTE: The documents supporting this Change Order, including any drawings and estimates of cost, if required are attached hareto and made a part hereof. This Change Order shall not be considered as such until it has been signed by the Owner and the Contractor. Upon final approval, distribution of copies will be made as required. The parties mutually agree the pricing set forth in this Change Order are complete and fair compensation for the enlinety of the work authorized under this Change Order and that no additional compensation is warranted nor shall it be allowed.

CHANGES: All workmanship and materials called for by this Order shall be fully in accord with the original Contract Documents insofar as the same may be applied without conflict to the conditions act forth by this Order. The time for completing the contract will not be extended unless expressly provided for in this Change Order.

Rev. 8/2008

## EXHIBIT "B"

MWRP Biosolids and Energy Recovery Facilities PR 21146 (4286) Construction Change Order Summary

						Contract An	nount				Contr	ract Days		Original Completion Date:
							Original Contra	ct Amount:	\$163,465,940.00		Ori	ginal Days:	: 1,278	10/28/2016
Change Ord	ler Description	Category	IRWD or FBB	Change Order Line Item Amount	Change Order Amount	Previous Change Orders	Cumulative Total of Change Orders	% of Original Contract Amount	Revised Contract Amount	Chang Order Days	U	1 0191	Revised Total Contract Days	Revised Completion Date
1	Approved by Exe. Director of Engineering and Water Quality Approved on October 24, 2013			ф.	\$20,202.42	\$0.00	\$20,202.42	0.01%	\$163,486,142.42		0 0	0	1,278	10/28/2016
1	.1 Modifications to Road to Development Area - Delete AC to Triangle, add AB to Michelson (CR-004)	A	IRWD	\$ 20,202.42						0				
2	Approved by Exe. Director of Engineering and Water Quality Approved on November 13, 2013	D		¢ 10 475 00	\$12,475.08	\$20,202.42	\$32,677.50	0.02%	\$163,498,617.50		0 0	0	1,278	10/28/2016
3	2.1 Street Light Conduit Modifications (CR-007) Approved by Board of Directors Approved on March 10, 2014	В	IRWD	\$ 12,475.08	\$745,503.00	\$32,677.50	\$778,180.50	0.48%	\$164,244,120.50		0 0	0	) 1,278	10/28/2016
3	B.1 Bid Quantity Adjustment of Bid Item 8.6 Pre-Drill	В	FBB	\$ 745,503.00						0				
4	Approved by Exe Dir of Eng & Water Quality Approved on March 14, 2014				\$23,029.22	\$778,180.50	\$801,209.72	0.49%	\$164,267,149.72		0 0	0	0 1,278	10/28/2016
4	1 Installation of Five Additional Groundwater Wells and Monitoring – (CR- 006) PR 21146 (4286) Task 3505	A	IRWD	\$11,047.81						0				
4	2.2 Brace Bay Modifications at the FOG Station – (CR-015) PR 21146 (4286) Task 3505	C	FBB	\$2,977.81						0				
4	<ul> <li>Grounding Extension at Nitrogen and Mineral Oil System (CR-025) PR</li> <li>21146 (4286) Task 3510</li> </ul>	C	IRWD	\$9,003.60						0				
5	Approved by Exe Dir of Eng & Water Quality Approved on March 14, 2014				\$24,851.73	\$801,209.72	\$826,061.45	0.51%	\$164,292,001.45		0 0	0	1,278	10/28/2016
5	5.1 Unidentified Utility - Meter Shop Discharge (CR-008) PR 21146 (4286) Task 3505	В	IRWD	\$15,225.75						0				
5	5.2 Connection Beam Modifications at Solids Handling Facility (CR-014) PR 21146 (4286) Task 3235	C	FBB	\$8,270.86						0				
5	<ul><li>5.3 Increased Grating Thickness at Solids Handling Facility (CR-041) PR 21146 (4286) Task 3505</li></ul>	C	FBB	\$1,355.12						0				
6	Approved by General Manager Approved on March 20, 2014				\$31,815.00	\$826,061.45	\$857,876.45	0.52%	\$164,323,816.45		0 0	0	1,278	10/28/2016
6	5.1 Additional Costs to Install Piles to the Design Tip (CR-033) PR 21146 (4286) Task 3505	В	FBB	\$31,815.00						0				
7	Approved by Exe Dir of Eng & Water Quality Approved on April 21, 2014				\$24,725.00	\$857,876.45	\$882,601.45	0.54%	\$164,348,541.45		0 0	0	1,278	10/28/2016
	7.1 Meter Shop Discharge Pipe Leak Investigation and Repair (CR-013) PR 21146 (4286) Task 3505	В	IRWD	\$2,542.00						0				
	7.2 Additional Reinforcement and Lifting Eyes for Removable Slabs at Solids Handling Building (CR-021) PR 21146 (4286) Task 3505	C	FBB	\$14,059.00						0				
7	<ul> <li>7.3 Increased Grating Thickness at Solids Handling Facility (CR-041) PR</li> <li>21146 (4286) Task 3505Additional Conductance Probe Materials for Relay</li> <li>Level Switches for Various Sumps Located at the Microturbine Area PR</li> <li>21146 (4286) Task 3510</li> </ul>	C	FBB	\$8,124.00						0				

							Contract An	nount				Contr	act Days		Original Completion Date:
								Original Contra	ct Amount:	\$163,465,940.00		Orig	ginal Days:	1,278	10/28/2016
Chang	ge Order	Description	Category	IRWD or FBB	Change Order Line Item Amount	Change Order Amount	Previous Change Orders	Cumulative Total of Change Orders	% of Original Contract Amount	Revised Contract Amount	Change Order Days	Previous Change Orders	Cum. Total C.O. days	Revised Total Contract Days	Revised Completion Date
8		Approved by General Manager Approved on April 21, 2014				(\$49,990.00)	\$882,601.45	\$832,611.45	0.51%	\$164,298,551.45	0	0 0	0	1,278	10/28/2016
		Cost Sharing for Project Partnering Credit for Primavera 7.0 Project Portfolio Management Software (CR-002)	A A	IRWD IRWD	(\$14,611.00) (\$2,700.00)						0 0				
		PR 21146 (4286) Task 3235 Deletion of Concrete Pad near Development Area (CR-004A) PR 21146 (4286) Task 3235	А	IRWD	(\$3,865.00)						0				
	8.4	Deletion of Ground Test Device (CR-034) PR 21146 (4286) Task 3210	А	IRWD	(\$15,579.00)						0				
		Deletion of Existing T-4 Switchgear Level Indicating Switch (CR-035) PR 21146 (4286) Task 3210	А	IRWD	(\$9,167.00)						0				
		Change to NEMA 4X Panels and Modification to NEMA 4X Bar Graph Display (CR-046) PR 21146 (4286) Task 3210	А	IRWD	(\$4,068.00)						0				
9		Approved by Exe. Director of Eng. & Water Quality Approved on May 31, 2014				\$24,840.17	\$832,611.45	\$857,451.62	0.52%	\$164,323,391.62	0	0 0	0	1,278	10/28/2016
	9.1	Additional Circuits for Gas Monitors and Re-route of Conduits in Solids Handling Facility (CR-028) PR 21146 (4286) Task 3510	C	FBB	\$1,187.49						0				
	9.2	Cantilevered Beam Support Modifications in the Solids Handling Facility (CR-049) PR 21146 (4286) Task 3505	C	FBB	\$4,605.30						0				
	9.3	Additional Ethernet Switches (CR-062) PR 21146 (4286) Task 3510	С	IRWD	\$19,047.38						0				
10		Approved by Exe. Director of Eng. & Water Quality				\$21,398.99	\$857,451.62	2 \$878,850.61	0.54%	\$164,344,790.61	0	0 0	0	1,278	10/28/2016
	10.1	Approved on May 31, 2014 Additional Grace Ports for Various PLCs (CR-030) PR 21146 (4286) Task 3510	С	IRWD	\$8,580.62						0				
	10.2	Provide H-20 Rated Hatches at WAS Pump Station and Valve Vault (CR- 061) PR 21146 (4286) Task 3505	C	IRWD	\$12,818.37						0				
11		Approved by Exe. Director of Eng. & Water Quality Approved on June 4, 2014				\$24,739.76	\$878,850.61	\$903,590.37	0.55%	\$164,369,530.37	#REF!	0	#REF!	#REF!	10/28/2016
		Waste Activated Sludge (WAS) Pump Station Structural Modifications (CR 023) PR 21146 (4286) Task 3505	C	IRWD	\$12,905.49						0				
		Removable Slab Modifications on the Second Floor of Solids Handling Building (CR-064) PR 21146 (4286) Task 3505	C	IRWD	\$11,834.27						0				

						Contract An	nount			Contract Days					
							Original Contra	ct Amount:	\$163,465,940.00		Ori	ginal Days:	: 1,278	10/28/2016	
Change Orde	er Description	Category	IRWD or FBB	Change Order Line Item Amount	Change Order Amount	Previous Change Orders	Cumulative Total of Change Orders	-	Revised Contract Amount	Change Order Days	Previous Change Orders	Total C O	Revised Total Contract Days	Revised Completion	
12	Approved by Board of Directors Approved on July 21, 2014				\$156,580.22	\$903,590.37	\$1,060,170.59	0.65%	\$164,526,110.59	C	) 0	0	1,278	10/28/2016	
12.	<ul> <li>Final Bid Quantity Adjustment for Bid Item No. 5.2 – Undocumented Fill (suitable) – Remedial Grading – Remove and Re-compact a net increase of 8,104.7 CY from 51,700 CY to 59,804.7 CY at \$5/CY. PR 21146 (4286) Task 3505</li> </ul>	В	N/A	\$40,523.37						0					
12.2	<ul> <li>Final Bid Quantity Adjustment for Bid Item No. 5.5 - Undocumented Fill (not suitable) - Remedial Grading - Remove and Export Offsite, a net increase of 60 CY, from 1,800 CY to 1,860 CY at \$25 /CY. PR 21146 (4286) Task 3505</li> </ul>	В	N/A	\$1,500.00						0					
12.3	<ul> <li>Final Bid Quantity Adjustment for Bid Item No. 5.6 - Geotextile Fabric -</li> <li>Remedial Grading, a net decrease of 5,414 SF, from 181,500 SF to 176,086</li> <li>SF at \$0.40/SF. PR 21146 (4286) Task 3505</li> </ul>	В	N/A	(\$2,165.60)						0					
12.4	<ul> <li>4 Final Bid Quantity Adjustment for Bid Item No. 5.6 - Geotextile Fabric - Remedial Grading, a net decrease of 5,414 SF, from 181,500 SF to 176,086 SF at \$0.40/SF. PR 21146 (4286) Task 3505</li> </ul>	В	N/A	(\$6,523.33)						0					
12.:	<ul> <li>5 Final Bid Quantity Adjustment for Bid Item No. 5.8 - Undocumented Fill - Deep Foundations – Removal, a net increase of 966 CY, from 21,650 CY to 22,616 CY at \$5.50/CY. PR 21146 (4286) Task 3505</li> </ul>	В	N/A	\$5,313.00						0					
12.0	6 Final Bid Quantity Adjustment for Bid Item No. 5.9 - Alluvium - Remedial Grading - Removal and Export Offsite, a net increase of 2,076 CY, from 28,154 CY to 30,230 CY at \$35/CY. PR 21146 (4286) Task 3505	В	N/A	\$72,665.98						0					
12.7	<ul> <li>7 Final Bid Quantity Adjustment for Bid Item No. 5.10 - Undocumented Fill Deep Foundations - Compaction of stockpiled materials, a net increase of 3,117 CY, from 11,400 CY to 14,517 CY at \$15/CY. PR 21146 (4286) Task 3505</li> </ul>	В	N/A	\$46,755.00						0					
	<ul> <li>Final Bid Quantity Adjustment for Bid Item No. 5.11 - Undocumented Fill -</li> <li>Deep Foundations - Export excess offsite a net decrease of 2,151 CY, from 10,250 CY to 8,099 CY PR 21146 (4286) Task 3505</li> </ul>		N/A	(\$30,114.00)						0					
12.9	<ul> <li>9 Final Bid Quantity Adjustment for Bid Item No. 5.12 - Geotextile Fabric -</li> <li>Deep Foundations, a net increase of 9,218 SF, from 51,500 SF to 60,718</li> <li>SF at \$0.60/SF. PR 21146 (4286) Task 3505</li> </ul>	В	N/A	\$5,530.80						0					
12.10	<ul> <li>Final Bid Quantity Adjustment for Bid Item No. 5.13 - Aggregate Base -</li> <li>Deep Foundations, a net increase of 513.2 CY, from 2,860 CY to</li> <li>3,373.2CY at \$45/CY. PR 21146 (4286) Task 3505</li> </ul>	В	N/A	\$23,095.00						0					
13	Approved by Exe. Director of Engineering & Water Quality Approved on July 10, 2014				\$10,129.18	\$1,060,170.59	\$1,070,299.77	0.65%	\$164,536,239.77	0	) 0	0 0	1,278	10/28/2016	
13.	1 Modifications to Switchgear 16 (CR-070) PR 21146 (4286) Task 3510	A	FBB	\$10,129.18						0				<b></b>	
14	Approved by General Manager Approved on June 24, 2014 1 Slide Gates Clarification Regarding Actuators (CR-039) PR 21146 (4286)	А	IRWD	\$44,543.19	\$44,543.19	\$1,070,299.77	\$1,114,842.96	0.68%	\$164,580,782.96	C	0 0	0 0	1,278	10/28/2016	

							Contract An	nount				Contra	act Days		Original Completion Date:
Chang	ge Orde	er Description		IRWD or FBB	Change Order Line Item Amount	Change Order Amount	Previous Change Orders	Original Contra Cumulative Total of Change Orders	% of Original	\$163,465,940.00 Revised Contract Amount	Change Order Days	Orig Previous Change Orders	inal Days: Cum. Total C.O. days	1,278 Revised Total Contract Days	10/28/2016 Revised Completion Date
15	15.	Approved by General Manager Approval on July 31, 2014 1 Provide Masonry Shelf Angle at Digester Control Building (CR-031) PR	С	FBB	\$27,543.19	\$45,214.40	\$1,114,842.96	\$1,160,057.36		\$164,625,997.36	0	) 0	0	1,278	10/28/2016
		<ul><li>21146 (4286) Task 3505</li><li>2 Beam Size Increase for Monorail Runway in Solids Handling Building -</li></ul>	C	FBB	\$1,200.47						0				
	15.	<ul> <li>(CR-074) PR 21146 (4286) Task 3505</li> <li><sup>3</sup> Upsize Odor Control Circulation Pump Motor Disconnects (CR-082) PR</li> <li><sup>21146</sup> (4286) Task 2510</li> </ul>	В	FBB	\$1,184.83						0				
	15.	<ul> <li>21146 (4286) Task 3510</li> <li>4 Additional Deck Support for the Solids Handling Building Roof (CR-044)</li> <li>PR 21146 (4286) Task 3505</li> </ul>	С	FBB	\$15,285.91						0				
16	16.	Approved by E&O Committee Approved on August 19, 2014 1 Installation of Level 3 Diesel Particulate Filter (DPF) on the Standby Generator - (CR-073) PR 21146 (4286) Task 3520	В	IRWD	\$62,037.10	\$62,037.10	\$1,160,057.36	\$1,222,094.46	0.75%	\$164,688,034.46	0	) 0	0	1,278	10/28/2016
17	17.	Approved by Board of Directors Approved on August 25, 2014 1 Modifications to Switchgear 16 (CR-070A) PR 21146 (4286) Task 3510	A	FBB	(\$106,241.99)	(\$106,241.99)	\$1,222,094.46	\$1,115,852.47	0.68%	\$164,581,792.47	0	) 0	0	1,278	10/28/2016
18	10	Approved by Board of Directors Approved on August 25, 2014				\$108,087.55	\$1,115,852.47	\$1,223,940.02	0.75%	\$164,689,880.02	(	) 0	0	1,278	10/28/2016
19	18.	1 Stormwater Drainage System Modification (CR-017) PR 21146 (4286)Approved by Executive Director of Engineering & Water Quality	A	IRWD	\$108,087.55	\$72,572.86	\$1,223,940.02	\$1,296,512.88	0.79%	\$164,762,452.88	0	) 0	0	1,278	10/28/2016
17		<ul> <li>Approved on September 30, 2014</li> <li>Modification to Switchgear 16 (CR-070B) PR 21146 (4286) Task 3510</li> <li>Alluvium Removal Due to 36-inch Storm Drain Installation (CR-085) PR</li> </ul>	A B	IRWD N/A	\$1,125.75 \$14,140.00	\$ <b>72,072.00</b>	¢1,220,210.02	01,220,012.00	0.7770	¢101,702,102.00	0		, , ,	1,270	10/20/2010
	19.	<ul> <li>21146 (4286) Task 3520</li> <li>Additional Structural Support for Fats, Oils, and Grease (FOG) Grinders (CR-081) PR 21146 (4286) Task 3505</li> </ul>	C	FBB	\$8,323.99						0				
	19.	4 Portable Lift Truck for 480V ABB Breakers (CR-108) PR 21146 (4286) Task 3510	А	IRWD	\$2,625.12						0				
	19.	5 Retaining Wall North and West of Biosolids Site (CR-010) PR 21146 (4286) Task 3505	В	IRWD	\$46,358.00						0				
20	•	Approved by Executive Director of Engineering & Water Quality Approved on November 19, 2014			<b>#24.055.00</b>	\$54,485.63	\$1,296,512.88	\$1,350,998.51	0.83%	\$164,816,938.51	(	) 0	0	1,278	10/28/2016
		<ol> <li>Nitrogen Slab Modifications (CR-052) PR 21146 (4286) Task 3505</li> <li>Additional Conduits and Circuits for the Access Control Systems for the Solida Handling Building and the Digaster Control Building (CR-082) BR</li> </ol>	A A	IRWD IRWD	\$24,855.80 \$3,412.13						0				
	20.	<ul> <li>Solids Handling Building and the Digester Control Building (CR-082) PR</li> <li>Digital Power Meters Change for SWGR-14 and SWGR-15 (CR-109) PR</li> <li>21146 (4286) Task 3510</li> </ul>	Α	IRWD	\$3,863.22						0				
	20.	4 Truck Unloading Panel Modifications (CR-115) PR 21146 (4286) Task 3510	А	IRWD	\$12,843.50						0				
	20.	5 Switchgear SWGR-14 Modifications (CR-116) PR 21146 (4286) Task 3510	А	IRWD	\$9,510.98						0				
21	21.	Approved by General Manager Approved on January 30, 2015 Additional Anchorage for Methane Digesters (CR-051A) PR 21146 (4286)	В	FBB	\$92,367.44	\$ 98,506.19	\$1,350,998.51	\$1,449,504.70	0.89%	\$164,915,444.70	0	0 0	0	1,278	10/28/2016
	21.	Task 35202Additional Input/Outputs Review of Master I/O List (CR-136) PR 21146(4286) Task 3510	C	FBB	\$6,138.75						0				

					Contract Amount							Contr	ract Days		Original Completion Date:
								Original Contrac	et Amount:	\$163,465,940.00		Orig	ginal Days:	1,278	10/28/2016
Change	e Order	Description	Category	IRWD or FBB	Change Order Line Item Amount	Change Order Amount	Previous Change Orders	Cumulative Total of Change Orders	% of Original Contract Amount	Revised Contract Amount		Previous	Cum. Total	Revised Total Contract Days	Revised Completion Date
22		Approved by Board of Directors				\$964,324.51	\$1,449,504.70	\$2,413,829.21	1.48%	\$165,879,769.21	0	0 0	0 0	1,278	10/28/2016
	22 1	Approved on February 9, 2015 Electrical Conduit Overfill (CR-055) PR 21146 (4286) Task 3510	С	FBB	\$485,250.28						0				
		Heat Dryer Equipment Escalation Costs (CR-057) PR 21146 (4286) Task 3520	В	FBB	\$333,477.50						0				
	22.3	Glass-lining Sludge Density Meters (CR-067) PR 21146 (4286) Task 3510	А	IRWD	\$71,010.74						0				
	22.4	Switchgear-16 Enclosure (CR-040) PR 21146 (4286) Task 3510	С	FBB	\$56,882.30						0				
	22.5	Propane Gas Tank Foundation Demolition (CR-084) PR 21146 (4286) Task 3505	C	IRWD	\$2,004.98						0				
	22.6	Credit for travel costs related to inspection of centrifuges in Germany (CR-091) PR 21146 (4286) Task 3520	А	IRWD	(\$5,573.42)						0				
	22.7	Deletion of MMC Switchgear-14 Breaker (CR-092) PR 21146 (4286) Task 3510	A	IRWD	(\$5,032.00)						0				
	22.8	Increase of Fiber Optic Conduit Size (CR-097) PR 21146 (4286) Task 3510	C	IRWD	\$23,269.61						0				
	22.9	Overtime to perform work in the Solids Handling electrical room (CR-103) PR 21146 (4286) Task 3510	A	IRWD	\$1,384.47						0				
	22.10	Credit for modification to the Uninterruptible Power System (CR-118) PR 21146 (4286) Task 3510	A	IRWD	(\$9,771.72)						0				
	22.11	Addition of Low Voltage Compartment in SCE Switch "C" (CR-160) PR 21146 (4286) Task 3510	A	IRWD	\$2,156.20						0				
	22.12	Addition of input/output points relating to sump pumps located at the Solids Handling Building (CR-161) PR 21146 (4286) Task 3510	A	FBB	\$9,265.57						0				
23		Approved by General Manager				\$97,005.10	\$2,413,829.21	\$2,510,834.31	1.54%	\$165,976,774.31	0	) 0	0 0	1,278	10/28/2016
	23.1	Approved on February 26, 2015 Additional Steel Reinforcement the Pellet Storage Silos Anchor Bolts (CR- 094) PR 21146 (4286) Task 3505	В	FBB	\$5,514.57						0				
	23.2	Differential Pressure Transmitter (CR-094) PR 21146 (4286) Task 3510	А	IRWD	\$2,535.33						0				
	23.3	Additional Aluminum Trench Grating in Digester Control Building (CR- 107) PR 21146 (4286) Task 3520	А	IRWD	\$7,552.11						0				
	23.4	Light Weight Concrete for Electrical Conduits Underneath the Solids Handling Building Electrical Room (CR-113) PR 21146 (4286) Task 3510	А	IRWD	\$30,535.94						0				
	23.5	Adding Energyjets Weir Plates to Dewatering Centrifuges – (CR-124) PR 21146 (4286) Task 3520	А	IRWD	\$11,139.25						0				
	23.6	Provide Angle Supports for the Removable Slabs at the Solids Handling Building – (CR-137) PR 21146 (4286) Task 3520	А	IRWD	\$20,671.61						0				
	23.7	Structural Modification at Solids Handling Building – (CR-140) PR 21146 (4286) Task 3520	C	FBB	\$1,109.42						0				
		Increase of Fiber Optic Conduit Size (CR-097) PR 21146 (4286) Task 3510 Steel Joist Framing Modifications at Digester Control Building – (CR-151) PR 21146 (4286) Task 3505	A C	IRWD FBB	\$5,516.45 \$2,286.29						0 0				
	23.10	WAS Valve Vault and Piping Modifications (CR-100) PR 21146 (4286) Task 3520	А	IRWD	\$10,144.13						0				
24		Approved by General Manager Approved on March 6, 2015				\$99,122.95	\$2,510,834.31	\$2,609,957.26	1.60%	\$166,075,897.26	0	) 0	0 0	1,278	10/28/2016
	24.1	Coating of WAS/Primary Sludge Pump Stations & Sludge Wetwells per RFI-0612A (CR-127) PR 21146 (4286) Task 3505	А	FBB	\$99,122.95						0				

						Contract An	nount				Contra	act Days		Original Completion Date:
							Original Contra	et Amount:	\$163,465,940.00		Orig	inal Days	: 1,278	3 10/28/2016
Change Order	Description	Category	, IRWD or FBB	Change Order Line Item Amount	Change Order Amount	Previous Change Orders	Cumulative Total of Change Orders	% of Original Contract Amount	Revised Contract Amount	Change Order Days	Previous Change Orders	Cum. Total C.O. days	Revised Total Contract Days	Revised Completion Date
25	Approved by Board of Directors Approved on March 23, 2015				\$280,575.97	\$2,609,957.26	\$2,890,533.23	1.77%	\$166,356,473.23	0	0	0	) 1,278	10/28/2016
25.1	Lightning Protection for the Methane Digesters (CR-121) PR 21146 (4286) Task 3505	С	FBB	\$158,259.68						0				
25.2	Deflagration Quench Tubes outside of the Dryer Room (CR-143) PR 21146 (4286) Task 3505	В	FBB	\$122,316.29						0				
26	Approved by Exe. Dir. Of Engineering & Water Quality Approved on April 14, 2015				\$74,815.79	\$2,890,533.23	\$2,965,349.02	1.81%	\$166,431,289.02	0	0	(	) 1,278	10/28/2016
	UPS and Power Fail Alarms per RFI 357 (CR-056) PR 21146 (4286) Task	С	FBB	\$3,646.82						0				
26.2	I/O Points for Methane Digester Sump Pumps per RFI-356 (CR-077) PR 21146 (4286) Task 3510	С	FBB	\$6,489.00						0				
26.3	Loss of Power Alarms to the SCADA Network per RFI-0393B (CR-093)	А	FBB	\$20,297.16						0				
26.4	FOG Flushing and Rock Trap Modifications per RFI-0534 (CR-101) PR	А	IRWD	\$18,093.61						0				
26.5	Install Grounding Pig Tails in Solids Handling Building Area Electrical Room per RFI 0594 (CR-105) PR 21146 (4286) Task 3510	Α	IRWD	\$1,593.10						0				
26.6	Additional Pushbuttons, Light and Relays for the FOG Receiving Control Panel (CR-114) PR 21146 (4286) Task 3510	Α	IRWD	\$6,892.40						0				
26.7	Changes to the HMI Enclosures at the Sludge Receiving Area (CR-133) PR 21146 (4286) Task 3510	А	IRWD	\$7,114.17						0				
	Provide Storage Shelf for Keyboard and Mouse to the HMI Enclosures at the Sludge Receiving Area (CR-135) PR 21146 (4286) Task 3510	А	IRWD	\$1,163.26						0				
26.9	Dewatering Feed Pump Station Guardrail Additions (CR-142) PR 21146 (4286) Task 3520	С	FBB	\$4,204.00						0				
26.10	Additional I/O Points for PLC-4300 (CR-156) PR 21146 (4286) Task 3510	С	FBB	\$3,035.28						0				
	Shoring Revision to Roof Slab of Dewatering Feed Pump Station (CR-189) PR 21146 (4286) Task 3510	В	FBB	\$1,286.99						0				
26.12	Coating of the Sludge Receiving Bins (CR-199) PR 21146 (4286) Task 3520	А	FBB	\$1,000.00						0				

					Contract Amount								act Days		Original Completion Date:
				1				Original Contra		\$163,465,940.00		Ori	ginal Days:	1,278	10/28/2016
Chang	e Order	Description	Category	IRWD or FBB	Change Order Line Item Amount	Change Order Amount	Previous Change Orders	Cumulative Total of Change Orders	% of Original Contract Amount	Revised Contract Amount	Change Order Days	Previous Change Orders	1 10191	Revised Total Contract Days	Revised Completion Date
27		Approved by Board of Directors Approved on April 27, 2015				\$107,253.26	\$2,965,349.02	\$3,072,602.28	1.88%	\$166,538,542.28	0	0	0	1,278	10/28/2016
	27.1	Modifications to Human-Machine Interface (HMI) for the Microturbine Area (CR-078) PR 21146 (4286) Task 3510	Α	IRWD	\$29,744.43						0				
	27.2	Modifications to the Piping and Automation Features at Fats, Oils, and Grease (FOG) Facility (CR-129) PR 21146 (4286) Task 3510	А	IRWD	\$35,771.81						0				
		Structural Support to the Monorail at the Dewatering Feed Pump Station (CR-152) PR 21146 (4286) Task 3505	С	FBB	\$13,697.51						0				
	27.4	Two Additional Magnetic Flowmeters at Polymer Feed System (CR-158) PR 21146 (4286) Task 3510	А	IRWD	\$9,522.81						0				
		Modifications to PLCs at Sludge Receiving Area (CR-180) PR 21146 (4286) Task 3510	А	IRWD	\$18,516.70						0				
28		Approved by Exe. Dir. Of Eng, & Water Quality Approved on May 15, 2015				\$74,550.35	\$3,072,602.28	\$3,147,152.63	1.93%	\$166,613,092.63	0	0	0	1,278	10/28/2016
	28.1	Decanter Control Panel Modifications (CR-215) Task 3520	С	FBB	\$22,451.01						0				
		Additional Structural Support in the Solids Handling Building (CR-075) Task 3505	С	FBB	\$12,028.44						0				
	28.3	Additional Sump Pump Drain Line in the Bulk Polymer Storage Area (CR- 119) Task 3520	С	FBB	\$1,433.86						0				
		Install Three 5-inch conduits on Southwest Side of the Biosolids Site (CR- 120) Task 3510	С	FBB	\$16,033.58						0				
		Provide Power to Several Instruments Located at the Solids Handling Building and Digester Control Building (CR-154) Task 3520	С	FBB	\$3,454.91						0				
		Install Foam Separator Drain at Digester Control Building (CR-167) Task 3520	С	FBB	\$11,013.75						0				
		Install Support for 14-inch Plug Valve at Centrate Treatment Wetwell (CR- 197) Task 3520	C	FBB	\$1,715.20						0				
		Trench Modifications at the Sludge Cake Load-Out Area of the Solids Handling Building (CR-123) Task 3505	С	FBB	\$6,419.60						0				
29		Pending approval by Exe. Dir. Of Eng, & Water Quality Pending approval on May 15, 2015				\$225,971.77	\$3,147,152.63	\$3,373,124.40	2.06%	\$166,839,064.40	0	0	0	1,278	10/28/2016
	29.1	Foul Air Pipe Supports in the Solids Handling Building Basement (CR-106) PR 21146 (4286) Task 3520	С	FBB	\$119,937.87						0				
	29.2	Secondary Circuit Breaker for Transformer T-14 (CR-185) PR 21146 (4286)) Task 3510	А	IRWD	\$106,033.90						0				

Category	Total Amount	% of Original Contract
A - District Convenience/Initiation - Project Related	\$ 602,415.62	0.37%
B - Differing Site Conditions	\$ 1,642,823.77	1.00%
C - Design Oversight	\$ 1,127,885.01	0.69%
D - District Convenience/Initiation - Non-Project Related	\$ -	0.00%
E - Contractor Conveniece/Initiation	\$ -	0.00%
TOTAL (A + B + C + D)	\$ 3,373,124.40	2.06%

						Contrac
Change Order	Description	Category	IRWD or FBB	Change Order Line Item Amount	Change Order Amount	Previous Cha Orders
Category		-		Total Amount	% of Original Contract	
IRWD-Initia FBB-Initiatio Not applicab	on/Driven			<ul> <li>\$ 806,945.00</li> <li>\$ 2,395,459.18</li> <li>\$ 170,720.22</li> </ul>	0.49% 1.47% 0.10%	
TOTAL				\$ 3,373,124.40	2.06%	

act An	nount				Original Completion Date:			
	Original Contra	ct Amount:	\$163,465,940.00		Orig	inal Days:	1,278	10/28/2016
hange S	Cumulative Total of Change Orders	% of Original Contract Amount	Revised Contract Amount	-	Previous Change Orders	Lotal	Revised Total Contract Days	Revised Completion Date