AGENDA IRVINE RANCH WATER DISTRICT BOARD OF DIRECTORS REGULAR MEETING

April 24, 2017

PLEDGE OF ALLEGIANCE

CALL TO ORDER	5:00 p.m., Board Room, District Office
	15600 Sand Canyon Avenue, Irvine, California

ROLL CALL Directors LaMar, Matheis, Swan, Withers and President Reinhart

NOTICE

If you wish to address the Board on any item, including Consent Calendar items, please file your name with the Secretary. Forms are provided on the lobby table. Remarks are limited to three minutes per speaker on each subject. Consent Calendar items will be acted upon by one motion, without discussion, unless a request is made for specific items to be removed from the Calendar for separate action.

COMMUNICATIONS TO THE BOARD

- 1. A. Written:
 - B. Oral:

2. ITEMS RECEIVED TOO LATE TO BE AGENDIZED

Recommendation: Determine the need to discuss and/or take immediate action on item(s).

WO	RKSHOP Resolution	on No. 2017-10
3.	FISCAL YEAR 2017-18 OPERATING BUDGET AND PROPOSED RATES	E Res. No. 2017-
	Recommendation: That the Board adopt a Resolution by title approving the Operating Budget for Fiscal Year 2017-18 (with Rates and Charges for fiscal year 2017-18 to be adopted on June 26, 2017); and approve the Proposition 218 Notices subject to non-substantive modifications.	
CON	NSENT CALENDAR	Items 4 - 9
4.	RATIFY/APPROVE BOARD OF DIRECTORS' ATTENDANCE AT MEETINGS AND EVENTS	
	Recommendation: That the Board ratify/approve the meetings and events for Steven LaMar, Mary Aileen Matheis, Peer Swan, Douglas Reinhart and John Withers, as described.	
5.	IRVINE RANCH WATER DISTRICT STRATEGIC MEASURES	
	Receive and file.	

 MINUTES OF REGULAR BOARD MEETING Recommendation: That the minutes of the April 10, 2017 Special Board Meeting and the April 10, 2017 Regular Board Meeting be approved as presented. DYER ROAD WELLFIELD WELL NO. 18 REHABILITATION – FINAL ACCEPTANCE Recommendation: That the Board accept construction of Dyer Road Wellfield No. 18 Rehabilitation, Project 04401, authorize the General Manager to file a Notice of Completion, and authorize the release of retention 35 days after filing the Notice of Completion. MARCH 2017 TREASURY REPORTS Recommendation: That The Board receive and file the Treasurer's Investment Summary Report, the Monthly Interest Rate Swap Summary for March 2017, and Disclosure Report of Reimbursements to Board members and staff; approve the March 2017 Summary of Payroll ACH payments in the total amount of \$2,544,309 and approve the March 2017 Accounts Payable Disbursement Summary of Warrants 375075 through 376195, Workers' Compensation distributions, wire transfers, payroll withholding distributions and voided checks in the total amount of \$74,940,455. 2017 LEGISLATIVE UPDATE Recommendation: That the Board adopt a "Seek Amendments" position on SB 525 (Dodd) and authorize the District to move to an "Oppose Unless Amended" positon on the bill should suitable amendments not be obtained,
 Recommendation: That the minutes of the April 10, 2017 Special Board Meeting and the April 10, 2017 Regular Board Meeting be approved as presented. 7. <u>DYER ROAD WELLFIELD WELL NO. 18 REHABILITATION – FINAL ACCEPTANCE</u> Recommendation: That the Board accept construction of Dyer Road Wellfield No. 18 Rehabilitation, Project 04401, authorize the General Manager to file a Notice of Completion, and authorize the release of retention 35 days after filing the Notice of Completion. 8. <u>MARCH 2017 TREASURY REPORTS</u> Recommendation: That The Board receive and file the Treasurer's Investment Summary Report, the Monthly Interest Rate Swap Summary for March 2017, and Disclosure Report of Reimbursements to Board members and staff; approve the March 2017 Summary of Payroll ACH payments in the total amount of \$2,544,309 and approve the March 2017 Accounts Payable Disbursement Summary of Warrants 375075 through 376195, Workers' Compensation distributions, wire transfers, payroll withholding distributions and voided checks in the total amount of \$74,940,455. 9. <u>2017 LEGISLATIVE UPDATE</u> Recommendation: That the Board adopt a "Seek Amendments" position on SB 525 (Dodd) and authorize the District to move to an "Oppose Unless Amended" positon on the bill should suitable amendments not be obtained,
 FINAL ACCEPTANCE Recommendation: That the Board accept construction of Dyer Road Wellfield No. 18 Rehabilitation, Project 04401, authorize the General Manager to file a Notice of Completion, and authorize the release of retention 35 days after filing the Notice of Completion. MARCH 2017 TREASURY REPORTS Recommendation: That The Board receive and file the Treasurer's Investment Summary Report, the Monthly Interest Rate Swap Summary for March 2017, and Disclosure Report of Reimbursements to Board members and staff; approve the March 2017 Summary of Payroll ACH payments in the total amount of \$2,544,309 and approve the March 2017 Accounts Payable Disbursement Summary of Warrants 375075 through 376195, Workers' Compensation distributions, wire transfers, payroll withholding distributions and voided checks in the total amount of \$74,940,455. 2017 LEGISLATIVE UPDATE Recommendation: That the Board adopt a "Seek Amendments" position on SB 525 (Dodd) and authorize the District to move to an "Oppose Unless Amended" positon on the bill should suitable amendments not be obtained,
 Wellfield No. 18 Rehabilitation, Project 04401, authorize the General Manager to file a Notice of Completion, and authorize the release of retention 35 days after filing the Notice of Completion. <u>MARCH 2017 TREASURY REPORTS</u> Recommendation: That The Board receive and file the Treasurer's Investment Summary Report, the Monthly Interest Rate Swap Summary for March 2017, and Disclosure Report of Reimbursements to Board members and staff; approve the March 2017 Summary of Payroll ACH payments in the total amount of \$2,544,309 and approve the March 2017 Accounts Payable Disbursement Summary of Warrants 375075 through 376195, Workers' Compensation distributions, wire transfers, payroll withholding distributions and voided checks in the total amount of \$74,940,455. <u>2017 LEGISLATIVE UPDATE</u> Recommendation: That the Board adopt a "Seek Amendments" position on SB 525 (Dodd) and authorize the District to move to an "Oppose Unless Amended" positon on the bill should suitable amendments not be obtained,
 Recommendation: That The Board receive and file the Treasurer's Investment Summary Report, the Monthly Interest Rate Swap Summary for March 2017, and Disclosure Report of Reimbursements to Board members and staff; approve the March 2017 Summary of Payroll ACH payments in the total amount of \$2,544,309 and approve the March 2017 Accounts Payable Disbursement Summary of Warrants 375075 through 376195, Workers' Compensation distributions, wire transfers, payroll withholding distributions and voided checks in the total amount of \$74,940,455. D. 2017 LEGISLATIVE UPDATE Recommendation: That the Board adopt a "Seek Amendments" position on SB 525 (Dodd) and authorize the District to move to an "Oppose Unless Amended" positon on the bill should suitable amendments not be obtained,
 Investment Summary Report, the Monthly Interest Rate Swap Summary for March 2017, and Disclosure Report of Reimbursements to Board members and staff; approve the March 2017 Summary of Payroll ACH payments in the total amount of \$2,544,309 and approve the March 2017 Accounts Payable Disbursement Summary of Warrants 375075 through 376195, Workers' Compensation distributions, wire transfers, payroll withholding distributions and voided checks in the total amount of \$74,940,455. <u>2017 LEGISLATIVE UPDATE</u> Recommendation: That the Board adopt a "Seek Amendments" position on SB 525 (Dodd) and authorize the District to move to an "Oppose Unless Amended" positon on the bill should suitable amendments not be obtained,
Recommendation: That the Board adopt a "Seek Amendments" position on SB 525 (Dodd) and authorize the District to move to an "Oppose Unless Amended" positon on the bill should suitable amendments not be obtained,
SB 525 (Dodd) and authorize the District to move to an "Oppose Unless Amended" positon on the bill should suitable amendments not be obtained,
and adopt an "oppose" position on the budget Trailer Bill related "Water Conservation as a California Way of Life" and authorize the District to move to an "Oppose" position on other legislative proposals inconsistent with the approach outlined in AB 968 (Rubio, D-West Covina) and AB 1654 (Rubio).
54 (Kubio).

10. <u>OUT-OF-AREA SERVICE AGREEMENT WITH ORANGE COUNTY</u> <u>SANITATION DISTRICT FOR PORTION OF LAKE FOREST</u>

Recommendation: That the Board authorize the General Manager to execute an Out-of-Area Service Agreement with Orange County Sanitation District for the conveyance of sewage in two portion of IRWD's service area within the City of Lake Forest to Orange County Sanitation District's Jurisdictional boundary, subject to non-substantive changes.

ACTION CALENDAR - Continued

11. IRVINE LAKE PIPELINE NORTH CONVERSION RESERVOIR CONTRACT CHANGE ORDER

Recommendation: That the Board approve Contract Change Order No. 4 in the amount of \$351,014 and an additional 20 contract days with Pascal & Ludwig for the Irvine Lake Pipeline North Conversion Reservoir, Project 05407.

12. DYER ROAD WELLFIELD SURGE TANKS CONSTRUCTION PHASE SERVICES CONSULTANT SELECTION

Recommendation: That the Board authorize a budget increase in the amount of \$2,412,900, from \$1,213,300 to \$3,626,200, for Project 05473 and a budget increase in the amount of \$721,900, from \$528,600 to \$1,250,500 for Project 06165; authorize the General Manager to execute a construction contract in the amount of \$3,693,000 with Pascal & Ludwig; and authorize the General Manager to execute a professional services agreement with Tetra Tech for construction phase services in the amount of \$126,000 for the Dyer Road Wellfield Surge Tanks, Projects 05473 and 06165.

13. <u>AMENDMENT NO. 1 TO STOCKDALE INTEGRATED BANKING</u> PROJECT OPERATING AGREEMENT

Recommendation: That the Board authorize the General Manager to execute Amendment No. 1 to the Agreement for a Water Banking, Recovery and Exchange Program for the Stockdale West and Stockdale East Properties, subject to substantive changes or to substantive changes as approved by the Supply Reliability Programs Committe.

OTHER BUSINESS

Pursuant to Government Code Section 54954.2, members of the Board of Directors or staff may ask questions for clarification, make brief announcements, make brief reports on his/her own activities. The Board or a Board member may provide a reference to staff or other resources for factual information, request staff to report back at a subsequent meeting concerning any matter, or direct staff to place a matter of business on a future agenda. Such matters may be brought up under the General Manager's Report or Directors' Comments.

- 14. A. General Manager's Report
 - B. Directors' Comments
 - C. Closed Session: PUBLIC EMPLOYEE APPOINTMENT – Pursuant to Government Code Section 54957(b). Title: Legal Counsel
 - D. Open Session
 - E. Adjourn

IRWD Board of Directors' Meeting April 24, 2017 Page 4

Availability of agenda materials: Agenda exhibits and other writings that are disclosable public records distributed to all or a majority of the members of the Irvine Ranch Water District Board of Directors in connection with a matter subject to discussion or consideration at an open meeting of the Board of Directors are available for public inspection in the District's office, 15600 Sand Canyon Avenue, Irvine, California ("District Office"). If such writings are distributed to members of the Board less than 72 hours prior to the meeting, they will be available from the District Secretary of the District Office at the same time as they are distributed to Board Members, except that if such writings are distributed one hour prior to, or during, the meeting, they will be available at the entrance to the Board of Directors Room of the District Office. The Irvine Ranch Water District Board Room is wheelchair accessible. If you require any special disability-related accommodations (e.g., access to an amplified sound system, etc.), please contact the District Secretary at (949) 453-5300 during business hours at least seventy-two (72) hours prior to the scheduled meeting. This agenda can be obtained in alternative format upon written request to the District Secretary at least seventy-two (72) hours prior to the scheduled meeting.

April 24, 2017 Prepared by: Christopher Smithson Submitted by: Cheryl Clary C Approved Paul Cook / Cont.

WORKSHOP

PROPOSED OPERATING BUDGET AND RATES AND CHARGES FOR FISCAL YEAR 2017-18

SUMMARY:

The proposed Fiscal Year (FY) 2017-18 Operating Budget for Irvine Ranch Water District is \$148.7 million, representing an increase of \$1.7 million, or 1.2%, when compared with the Operating Budget for FY 2016-17.

Rate increases are necessary to provide for cost of service equity. In the Irvine Ranch Rate Area, the proposed adjustment to rates include a low volume increase of \$0.15 per hundred cubic feet (ccf) and a base commodity rate increase of \$0.05 per ccf, with no change per month to the service charge for water and sewer. The Los Alisos Rate Area will be transitioned onto the IRWD rates this year, utilizing a portion of the revenue generated from the future property sale to establish rate parity. The commodity rate-setting methodology continues to utilize the four tiers beginning with a low volume tier, a base rate and two over-allocation tiers.

Based on the recommendation, a typical residential customer within the Irvine Ranch rate area will experience an increase of \$1.10 or 2.2%, from \$51.10 to \$52.20 per month and the average residential customer in the Los Alisos Rate Area who will be transitioning onto the IRWD rate structure this fiscal year, will experience a decrease of \$7.52 or 12.6% from \$59.72 to \$52.20.

The Proposed Operating Budget is attached as Exhibit "A", the proposition 218 notices are attached as Exhibit "B" and the proposed resolution approving the Operating Budget for FY 2017-18 is attached as Exhibit "C". Staff is requesting Board approval of the resolution and the proposition 218 notices (subject to non-substantive changes) in order to affect the new rates that will be effective July 1, 2017.

A draft powerpoint presentation is included as Exhibit "D" as part of a Board Workshop to lead a more detailed discussion.

BACKGROUND:

The Proposed Operating Budget (Exhibit "A") includes the following:

- Projected revenues and expenses, along with the resulting net position in each rate area by system; and
- Changes to current rates and charges necessary to meet each operating systems' revenue requirements.

The proposed Operating Budget has been organized into eight major functional areas, plus separate sections for proposed general plant and labor changes. The proposed budget for FY

Board Workshop: Proposed Operating Budget and Rates and Charges for FY 2017-18 April 24, 2017 Page 2

2017-18 represents an increase of \$1.7 million over the FY 2016-17 Operating Budget. In addition, staff has budgeted non-operating sources and uses of which the primary drivers are property tax revenues, net income from real estate investments, connection fees paid by developers and interest expense on the District's debt. Total net sources and uses from non-operating sources are estimated to generate an additional net \$66.5 million. Quarterly reporting in FY 2017-18 will include a review of actual versus budget results for operating and non-operating revenue and expenses.

Page 4 of Exhibit "A" identifies the effects of the proposed rate increases for a typical residential customer within the Irvine Ranch Rate Area. The details of the tiered rate structure cost allocations were reviewed at the April 10, 2017 Board Workshop.

Attached as Exhibit "B" are the proposed Proposition 218 notices for the Irvine and Los Alisos Rate Areas. The rate impacts to the Irvine Ranch Rate Area is an increase of 2.2% for the average residential customer, as shown on page 4 of Exhibit "A". The Los Alisos Rate Area, who will be transitioning onto the IRWD rate structure this fiscal year, will experience a decrease of 12.6% as a result of the use of a portion of the proceeds from the property sale to establish rate parity. This will be the last year that the District mails separate notices to the Los Alisos rate area. Staff is recommending that the Board approve the proposed Proposition 218 notices subject to non-substantive changes, whereupon staff will proceed with the mailing of these notices to the District's customer and landowners.

Staff recommends approval of the proposed resolution approving the Operating Budget for FY 2017-18, attached as Exhibit "C".

Proposed Schedule for the Operating Budget and Rates Adoption:

April 24, 2017	Second Board Workshop to adopt the Proposed Operating Budget; Approval of Proposition 218 Notices for Customers
May 5, 2017	Mail the Proposition 218 Notices to Customers
June 23, 2017	Tabulate Responses
June 26, 2017	Board Meeting- Public hearing to review Proposition 218 responses and adopt Rates and Charges for FY 2017-18

FISCAL IMPACTS:

Planned operating expenses in the FY 2017-18 Proposed Operating Budget reflect an increase of \$1.7 million from the adopted Operating Budget for FY 2016-17.

It is expected that the proposed rates will result in a contribution to the enhancement and replacement funds of approximately \$28.6 million for the water and sewer/recycled systems.

COMMITTEE STATUS:

The Committee previously reviewed the Budget and assumptions at its Finance and Personnel Committee meetings on March 7, 2017 and April 4, 2017 and at a Special Finance and Personnel

Board Workshop: Proposed Operating Budget and Rates and Charges for FY 2017-18 April 24, 2017 Page 3

Committee meeting on March 23, 2017.

ENVIRONMENTAL COMPLIANCE:

This item is not a project as defined in the California Environmental Quality Act Code of Regulations, Title 14, Chapter 3, Section 15378.

RECOMMENDATION:

THAT THE BOARD ADOPT THE FOLLOWING RESOLUTION BY TITLE APPROVING THE OPERATING BUDGET FOR FISCAL YEAR 2017-18 (WITH RATES AND CHARGES FOR FISCAL YEAR 2017-18 TO BE ADOPTED ON JUNE 26, 2017); AND APPROVE THE PROPOSITION 218 NOTICES SUBJECT TO NON-SUBSTANTIVE MODIFICATIONS.

RESOLUTION NO. 2017 -

RESOLUTION OF THE BOARD OF DIRECTORS OF IRVINE RANCH WATER DISTRICT, ORANGE COUNTY, CALIFORNIA APPROVING DISTRICT'S OPERATING BUDGET FOR FISCAL YEAR 2017-18 AND DETERMINING COMPLIANCE WITH ARTICLE XIIIB OF THE CALIFORNIA CONSTITUTION

LISTOFEXHIBITS:

- Exhibit "A" Proposed Operating Budget Draft for Fiscal Year 2017-18
- Exhibit "B" Proposed Proposition 218 Notices

Exhibit "C" - Resolution

Exhibit "D" – Draft PowerPoint Presentation

EXHIBIT "A"

IRVINE RANCH WATER DISTRICT OPERATING BUDGET FISCAL YEAR 2017-18



"PROPOSED" April 24, 2017



Assumptions as of April 24, 2017 Fiscal Year 2017-18

The goal of the District's budgeting process remains to fund the resources required to provide services to the District's customers as cost-efficiently as possible. Over the past several years, the District's operating budget has aggressively pursued reductions in expenses to offset uncontrollable expenses such as pass-through rate increases from outside agencies on which the District depends for the purchase of water and the treatment of wastewater and biosolids. Pass through rate increases from outside agencies this year were partially offset by reductions in the cost of purchased water associated with a full year operation of the Baker Water Treatment Plant in FY 20-17-18. The FY 2017-18 recommended rate increase is primarily associated pass through rate increases from outside agencies.

This document is a preliminary summary of the major assumptions driving the development of the operating budget for FY 2017-18 for input by the Finance and Personnel Committee and the Board.

I. REVENUES

Growth Estimates:

Residential development growth included both apartments and single family homes for FY 2017-18. The unit estimate is based on the most current projections received from the major developers throughout the service area. Current estimates identify approximately 3,400 mixed units coming on line in FY 2017-18. As a result, the growth factor for residential development was estimated at 2.0% for FY 2017-18.

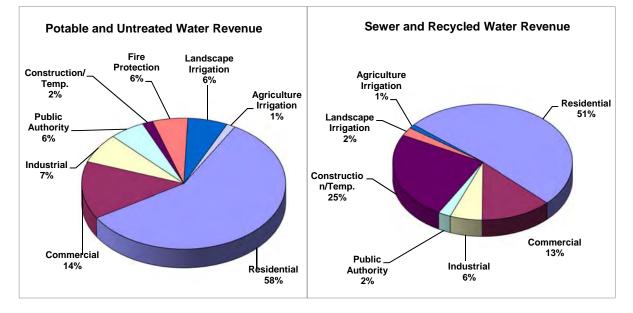
The District experienced an increase in commercial volume which is helping to meet a return of the previously lost revenue due to the economy. Current development projections for the commercial/industrial sector identify 118 acres of development occurring in FY 2017-18 as well as 98 acres developing in the current fiscal year. Staff included a 2% growth rate for commercial and industrial development for FY 2017-18. Revenue assumptions used to estimate sewer revenue match the assumptions included for potable water.



Assumptions as of April 24, 2017 Fiscal Year 2017-18

FY 2017-18 Estimate fo	r Operating Revenue	Sources, by Customer	Type (in thousands):
------------------------	---------------------	----------------------	----------------------

Customer Type	Potable	Sewer	Re	cycled	Total
Residential	\$ 43,233	\$ 36,799	\$	630	\$ 80,662
Commercial	10,583	8,671		649	19,903
Industrial	5,504	4,150		72	9,726
Public Authority	4,160	1,640		0	5,800
Construction/Temp.	1,240			798	2,038
Fire Protection	4,172			0	4,172
Landscape Irrigation	4,728			17,910	22,638
Agriculture Irrigation	1,029			1,704	2,733
Over Allocation	8,326			805	9,131
Non Rate Generated	0	 520		0	520
Total	\$ 82,975	\$ 51,780	\$	22,568	\$ 157,323



The projected revenue sources and their respective percentage of the total are presented in the graph above. Total Residential, Landscape, Commercial, and Industrial revenue constitute over 84% of the total operating revenues for both water and sewer.



Assumptions as of April 24, 2017 Fiscal Year 2017-18

The "Other" category in the chart above includes revenue from the following sources in the order of total estimated receipts:

- Construction/Temporary accounts
- United States Department of the Navy contribution for the Shallow Ground Water Unit identified as Irvine Desalter Project (IDP) Reimbursements
- Recycled water sales to the Santa Margarita Water District
- Green Acres Project (GAP) recycled water sales
- Recycled Water Conversion Loan payments

II. OPERATING EXPENSES

Notable expected changes in operating expenses are addressed below by system and function:

A. Treated Water

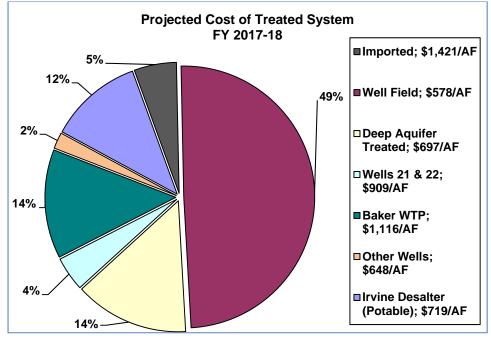
The District continues to make efforts to do its part in encouraging its customers to conserve even though the area received significant rainfall during the past winter season. The District intends to continue encouraging conservation through its rate structure, which provides an incentive for customers to limit water use to their base allocation and customers have responded well to this messaging.

The FY 2017-18 budget anticipates no increase in use from FY 2016-17. The assumption is for a normal year of rainfall, consistent with the assumption last year. The District is projecting potable and untreated sales for FY 2017-18 to be 54,340 acre feet (AF), as compared to a budget of 54,385 AF in the prior year.

The sources used to meet potable sales, their respective cost per AF, inclusive of labor, electricity, chemicals, etc., and their respective share of the total water purchased are identified in the graph:



Assumptions as of April 24, 2017 Fiscal Year 2017-18



Groundwater Production

The major assumptions associated with the respective sources of water include the following:

- The Replenishment Assessment (RA) in FY 2016-17 was \$400 per AF and the rate used in FY 2017-18 is \$445 per AF, an increase of 11%. The District's basin production percentage (BPP) is set at a maximum of 70%, per the OCWD / IRWD Annexation Agreement executed in 2013.
- The Dyer Road Well Field (DRWF) pumping costs:
 - Actual energy usage will be factored with a rate increase of 6%.
 - o Chemical expense is relatively flat.
- Primary changes in costs include a \$45 per AF estimated rate increase for RA for the Irvine Desalter Project (IDP), the Potable Treatment Plant (PTP), and the Deep Aquifer Treatment System (DATS).

<u>Treated Water – Metropolitan Water District (MWD) and Municipal Water</u> <u>District of Orange County (MWDOC)</u>

- MWD is expected to increase its treated and untreated rates again on January 1, 2018 by 4%.
- Staff assumes no substantial change to the costs associated with the IRWD Reservoir Management Systems.
- Los Alisos customers will be merged into the Irvine Ranch rate area effective July 1, 2017. Rate parity will be established through the use of a sinking fund by the sale of property initially contributed to the District which the District has then added significant value to by the recording of significant entitlements including the soon to be recorded final tract map.



Assumptions as of April 24, 2017 Fiscal Year 2017-18

Untreated Water

The sources for untreated water for FY 2017-18 will include purchased water.

- MWDOC purchases, Native Water and SAC water is expected to be used to meet all untreated demands. MWDOC purchases have significantly decreased as a result of a full year operation of the Baker Water Treatment Plant. Due to the rainfall in FY 2016-17, native water is expected to increase from 1,000 AF to 3,827 AF.
- Any MWDOC rate increases discussed above also apply to purchases for the untreated system.

B. <u>Recycled Water</u>

Customer demands for the recycled system will increase slightly from the prior year due primarily to customer usage. Total recycled demand is estimated at 28,364 AF, an increase of 1,360 AF from the FY 2016-17 budget. Sources are as follows:

- Production and storage generated from operations at the Michelson Water Recycling Plant (MWRP) and Los Alisos Water Recycling Plant (LAWRP) are expected to provide 22,300 AF.
- The Irvine Desalter will provide 3,540 AF net of water lost through treatment.
- The recycled water system is expected to purchase 3,091 acre-feet of supplemental water from the untreated system.

C. Salaries and Benefits

- Each year, staff prepares a labor budget based upon the total positions in the organization chart, expected merit and cost of living increases, and promotional allowances.
 - Each salary is identified and included in January and then projected forward adding merit increases that are based on prior review ratings where necessary in order to reach a starting July salary base.
 - New positions and promotions are added and all salaries are projected forward on a month by month basis.
 - In December, a COLA and promotional factor are applied to all salaries - Assumed at 2.0% and 0.9%, respectively.
 - Although staffing is below the current budget, staff anticipates all positions being occupied by FY 2016-17.

Regular Salaries and Wages	
FY 2016-17	\$31,258
New positions	723
COLA	453
Merit/Other	421
FY 2017-18	\$32,855



Assumptions as of April 24, 2017 Fiscal Year 2017-18

The following table identifies the current and proposed contribution of the District toward employee benefits.

Additional Contributions Provided by the District						
	FY 16-17	FY 17-18				
PERS Employer Contribution	19.3%	19.3%				
PERS in Excess of ARC	<u>5.7%</u>	<u>5.7%</u>				
Combined Total	25.0%	25.0%				
District Direct 401A Match	0.2%	0.3%				
401A Matching Contribution of 3%	2.3%	2.3%				

III. USE OF OTHER FUNDS

A. Over Allocation Revenue

Over allocation revenue is used to offset the following expenses:

- The cost associated with additional imported water purchases;
- Customers who receive the \$2 low volume capacity rebate on the fixed service charge;
- Budgeted conservation expenses; and
- Urban runoff (NTS) and San Joaquin Marsh maintenance expenses.

Total conservation expense is expected to meet over allocation revenue in FY 2017-18. The conservation fund is projected to be approximately \$10.0 million at the end of FY 2017-18.

B. Enhancement Fund User Rate Component

The current enhancement fund contribution for both the water and sewer system for FY 2016-17 was a combined \$1.45 per month (\$0.70 for water and \$0.82 for sewer) for the average residential customer. There was no increase was built into these rates for FY 2017-18. It is estimated that the fund balance will be approximately \$30.0 million at the end of FY 2017-18.

C. Replacement Fund User Rate Component

The current replacement water service charge is \$2.10. The sewer service charge is \$9.31per month for the average residential customer in FY 2017-18, no increase from the prior year. It is estimated that the fund balance will be approximately \$200 million as of the end of FY 2017-18. It is expected that the 4 years of increased funding totaling \$3.00 per month per customer will adequately cover the cost of debt associated with the project.

IRVINE RANCH WATER DISTRICT

CONSOLIDATED OPERATING BUDGET FOR ALL DEPARTMENTS FY 2017-18

(in thousands)

		2015-16 Actual	2016-17 YTD	2016-17 Original	2017-18 Proposed	Incr/(Decr)	%
Expense Category / N			12/31/16	Budget	Budget		
	Regular Labor	\$26,123	\$13,309	\$31,258	\$32,855	\$1,597	5.1%
Salaries & Benefits	Overtime Labor	1,787	936	1,758	2,037	279	15.9%
	Contract Labor	2,675	823	1,347	1,470	123	9.1%
0 I I 0 D (1) T	Employee Benefits	7,787	4,226	16,938	17,366	428	2.5%
Salaries & Benefits To		\$38,372	\$19,294	\$51,300	\$53,727	\$2,427	4.7%
	Water	29,028	18,699	36,234	35,287	(948)	-2.6%
	Electricity	11,794	6,122	14,829	14,631	(198)	-1.3%
Water & Utilities	Fuel	505	273	566	627	61	10.8%
	Telecommunication	527	257	502	566	65	12.9%
	Other Utilities	158	72	178	171	(7)	-4.0%
Water & Utilities Total	Ohaariaala	\$42,012	\$25,423	\$52,309	\$51,282	(\$1,027)	-2.0%
	Chemicals	2,101	1,105	3,133	3,074	(60)	-1.9%
	Operating Supplies	757	460	1,478	1,475	(2)	-0.2%
Matariala 8 Orașeli	Printing	211	69	265	276	12	4.4%
Materials & Supplies	Postage	596	286	579	594	15	2.7%
	Permits, Licenses and Fees	723	931	1,219	1,797	578	47.4%
	Office Supplies	77	37	128	109	(19)	-14.8%
	Duplicating Equipment	188	89	225	192	(33)	-14.7%
Matariala 0. Osmalia 7	Equipment Rental	85	30	129	114	(15)	-11.6%
Materials & Supplies T		\$4,739	\$3,007	\$7,156	\$7,632	\$476	6.7%
	Rep & Maint OCSD & Other	15,744	7,120	14,400	13,852	(548)	-3.8%
	Rep & Maint IRWD	7,531	3,675	8,726	9,683	957	11.0%
	Insurance	781	499	1,004	1,021	17	1.7%
	Legal Fees	479	647	455	1,565	1,110	244.0%
	Engineering Fees	520	217	736	980	244	33.1%
Professional Services	÷	79	86	95	95	0	0.0%
	Data Processing	2,980	1,642	3,027	2,898	(130)	-4.3%
	Personnel Training	795	394	1,101	1,225	124	11.2%
	Personnel Physicals	27	15	51	51	0	0.0%
	Other Professional Fees	3,115	1,173	4,393	4,229	(164)	-3.7%
Desta de la Combra	Directors' Fees	140	72	156	168	12	7.7%
Professional Services		\$32,190	\$15,543	\$34,144	\$35,766	\$1,622	4.8%
	Mileage Reimbursement	165	82	132	140	8	6.0%
	Collection Fees	12	1	21	12	(9)	-42.9%
	Election Expense	30	110	145	145	0	0.0%
	Safety	157	42	83	108	25	29.8%
Other	Alarm and Patrol Services	113	36	170	520	350	205.9%
Other	Biosolids Disposals	113	59 50	374	246	(128)	-34.1%
	Commuter Program	141	59	156	156	0	0.0%
	Computer Backup Storage	25	6 672	24	12	(12)	-50.0%
	Contract Meter Reading	1,319	673	1,350	1,390	40	3.0%
	Other	30	0	12	12	0	0.0%
Other Total	Conservation	2,294 \$4,398	(645) \$425	2,965 \$5,432	2,012 \$4,753	(953) (\$679)	-32.1% -12.5%
		φ1,000	ψ120	Ψ 0 , ΙΟ <u>Σ</u>	φ 1,1 00	(\$070)	/0
TOTAL		\$121,712	\$63,692	\$150,341	\$153,161	\$2,820	1.9%
Less: Reimbursemer	nt from Baker Partners			(\$3,408)	(\$4,498)	(\$1,090)	
Grand Total		\$121,712	\$63,692	\$146,933	\$148,663	\$1,730	1.2%
		÷·=·,· ·=	+ - 3 , 00	+,	÷,	÷.,	/0



REVENUES AND EXPENSES BY SYSTEM

(in thousands)

	Water	Sewer	Recycled	Coi	nsolidated
Revenue: Commodity Service Over Allocation Rate Stabilization Total Revenues Contribution to Enhancement and Replacement Funds	\$ 41,013 33,636 \$8,326 - \$ 82,975 (8,474)	\$ - 51,780 - - \$ 51,780 (18,991)	\$ 15,132 6,631 805 	\$	56,145 92,047 9,131 - 157,323 (28,586)
Net Revenues	\$74,501	\$ 32,789	\$21,448	\$	128,737
Expenses:					
Cost of Water Operations Water Banking	\$ 43,120 11,098 -	\$ - 11,284 -	\$ 9,190 6,838 -	\$	52,310 29,219 -
OCSD - O&M	-	12,580	-	<u> </u>	12,580
Total Direct	\$54,218	\$23,863	\$ 16,028	\$	94,109
Customer Records and Collections	2,435	1,107	885		4,427
General & Admin Expense	8,899	7,087	3,445		19,431
Total Indirect	\$11,334	\$ 8,194	\$ 4,330	\$	23,858
General Plant Marsh/NTS/Conservation	623 8,326	732	284 805		1,639 9,131
	0,020		000		0,101
Total Expenses	\$74,501	\$ 32,789	\$21,447	\$	128,737
Net Operating Position	\$0	\$0	\$0	\$	0



NON-OPERATING

SUMMARY OF SOURCES AND USES

(in thousands)

	FY 2016-17	FY 2017-18	Change
Non-operating Revenue:			
Property Taxes	\$47,689	\$52,500	\$4,811
Investment Income	2,686	4,200	1,514
Connection Fees	22,000	26,000	4,000
Real Estate Income	12,954	13,400	446
Other Income	6,500	8,000	1,500
Total Revenue	\$91,829	\$104,100	\$12,271
Non-operating Expenses:			
Interest Expense	\$24,606	\$28,300	\$3,694
Real Estate Expense	6,834	7,300	466
Other Expenses	1,000	2,000	1,000
Total Expense	\$32,440	\$37,600	\$5,160
Net Sources & Uses	\$59,389	\$66,500	\$7,111



CURRENT AND PROPOSED RESIDENTIAL RATES

	Irvine Ranch			
Before Rate Adjustment:	Potable		Wastewater	
Current Residential Rates:	Water (1)		Sewer (2)	
Low Volume	\$1.21	-	<u> </u>	
Commodity Rate	\$1.65			
Residential Service	\$10.30		\$23.20	
Operations	\$7.50		\$13.07	
Replacements	\$2.10		\$9.31	
Enhancements	\$0.70	_	\$0.82	
Total Service Charge	\$10.30		\$23.20	
Commodity (12 ccf's)	\$17.60	* = 1 + 2		
Current Monthly		\$51.10		
Proposed Residential Rate Adjustment:				
Low Volume	\$1.36	12%	\$1.02	
Base Commodity Rate	\$1.70	3%	\$1.38	
Operations	\$7.50		\$13.07	
Replacements	\$2.10		\$9.31	
Enhancements	\$0.70		\$0.82	
Total Service Charge	\$10.30		\$23.20	
Commodity (12 ccf's)	\$18.70			
Proposed Monthly	:	\$52.20		
Current Monthly		\$51.10		
Difference		\$1.10		
Change %		2.2%		

(1) Water - District Average usage assumes 12 ccf's per month.

(2) Sewer - District average usage assumes 6-10 ccf for lowest 3 months.



BUDGETED REVENUE SUMMARY BY SYSTEM

		Usage		Proposed				
(in thousands)	FY	2016-17	С	hange	Rat	e Inc.	FY	2017-18
Water								
Service	\$	23,517	\$	(215)	\$	-	\$	23,302
Enhancement		2,077		84		-		2,161
Replacement		6,231		82		-		6,313
Pumping Surcharge		775		(28)		-		747
Miscellaneous		975		138		-		1,113
Commodity		41,832		(1,620)		801		41,013
Over Allocation Revenue/Fund		10,092		(1,802)		36		8,326
Rate Stabilization / Non Rate Generated		-		-		-		-
	\$	85,499	\$	(3,361)	\$	837	\$	82,975
AF Sales		54,385						54,340
User Type								
Residential	\$	42,525	\$	(62)	\$	770	\$	43,233
Commercial		12,144		(1,683)		122		10,583
Industrial		5,011		390		103		5,504
Public Authority		3,659		433		68		4,160
Construction/Temp.		1,280		(40)		-		1,240
Fire Protection		4,263		(91)		-		4,172
Landscape Irrigation		5,006		(211)		(67)		4,728
Agriculture Irrigation		1,519		(295)		(195)		1,029
Over Allocation Revenue		10,092		(1,802)		36		8,326
Rate Stabilization / Non Rate Generated		-		-		-		-
	\$	85,499	\$	(3,361)	\$	837	\$	82,975



BUDGETED REVENUE SUMMARY BY SYSTEM

(in thousands)	FY 2016-17		Usage Change		Proposed Rate Inc.		FY 2017-18	
Sewer								
Service	\$	31,114	\$ 826	\$	-	\$	31,940	
Enhancement		1,332	51		-		1,383	
Replacement		17,287	321		-		17,608	
Miscellaneous Reimbursements		430 520	(101) -		-		329 520	
Rate Stabilization		551	 (551)		-		-	
	\$	51,234	\$ 546	\$	-	\$	51,780	
User Type								
Residential	\$	36,347	\$ 452	\$	-	\$	36,799	
Commercial		8,670	1		-		8,671	
Industrial		3,569	581		-		4,150	
Public Authority		1,577	63		-		1,640	
Reimbursements		520	-		-		520	
Rate Stabilization		551	 (551)		-		-	
	\$	51,234	\$ 546	\$	-	\$	51,780	



BUDGETED REVENUE SUMMARY BY SYSTEM

(in thousands)	FY	2016-17	sage nange	oposed ate Inc.	FY	2017-18
Recycled						
Service	\$	4,784	\$ 479	\$ -	\$	5,263
Enhancement		341	9	-		350
Replacement		748	22	-		770
Pumping Surcharge		446	(198)	-		248
Commodity		15,353	887	(1,108)		15,132
Over Allocation Revenue		1,929	(1,124)	-		805
Rate Stabilization		300	 (300)	 -		-
	\$	23,901	\$ (225)	\$ (1,108)	\$	22,568
AF		27,004				28,364
User Type						
Residential	\$	1,134	\$ (428)	\$ (76)	\$	630
Commercial		409	258	(18)		649
Industrial		40	32	-		72
Public Authority		-	-	-		-
Landscape Irrigation		19,531	(832)	(789)		17,910
Recycled Loans		-	-	-		-
Agriculture Irrigation		-	1,929	(225)		1,704
Construction/Temp.		557	241	-		798
Over Allocation Revenue		1,929	(1,124)	-		805
Rate Stabilization		300	 (300)	 -		-
	\$	23,901	\$ (225)	\$ (1,108)	\$	22,568



COST OF WATER

BUDGETED COST OF WATER

	FY 2016-17			FY 2017-18				Change	
(in thousands)	Acre Feet	Total	Cost / AF	Acre Feet		Total	Cost / AF	Acre Feet	Total
TREATED									
Purchased from MWDOC	7,755	\$ 9,397	\$1,212	2,960	\$	4,207	\$1,421	(4,795)	\$ (5,190)
Dyer Road Well Field	27,680	14,238	\$514	28,000		16,176	\$578	320	1,938
Other Wells	650	402	\$618	700		454	\$648	50	52
Deep Aquifer Treatment System	7,680	5,301	\$690	8,000		5,576	\$697	320	275
Lost to Production (2%)	(154)			(160)				(6)	
Wells 21 & 22 Desalter	2,400	2,432	\$1,013	2,400		2,181	\$909	-	(251)
Lost to Production (15%)	(360)			(360)				-	
Irvine Desalter Project	4,644	3,611	\$778	6,540		4,702	\$719	1,896	1,091
Lost to Production (15%)	(697)			(981)				(284)	
Baker WTP	5,783	5,338	\$923	7,611	\$	8,497	\$1,116	1,828	3,159
LA Well Water	432			432		39	\$90	-	39
Total Shrinkage	(3,309)			(2,626)				683	
Total Irvine Ranch Potable	52,504	\$ 40,719		52,516	\$	41,831		12	\$ 1,112
<u>UNTREATED</u>									
Purchased from MWDOC	4,103	\$ 2,921	\$712	1,000	\$	841	\$841	(3,103)	\$ (2,080)
Native Water	1,000	212	\$212	3,827		811	\$212	2,827	599
Santiago Aqueduct Commission	264	195	\$739	175		148	\$843	(89)	(47)
Transfer to RW System	(3,402)	(2,109)	\$620	(3,091)		(2,009)	\$650	311	100
Total Shrinkage	(84)			(87)				(3)	
Total Untreated	1,881	\$ 1,219		1,824	\$	(209)		(57)	\$ (1,428)
Total Potable and Untreated	54,385	\$ 41,938		54,340	\$	41,623		(45)	\$ (315)

Assumptions:

OCWD - replenishment assessment - \$445/acre foot.

MWDOC - Includes identified increases that will be effective January 1, 2018 from MWD.



COST OF WATER

BUDGETED COST OF RECYCLED WATER

	FY 2016-17 FY 2017-18					Change		
(in thousands)	Acre Feet	Total	Cost / AF	Acre Feet	Total	Cost / AF	Acre Feet	Total
Groundwater	0	\$-	\$-	-	\$-	\$-	-	\$-
Irvine Desalter Project	4,165	2,724	\$654	4,165	2,904	\$697	-	180
Lost to Production	(625)			(625)			-	
MWRP / LAWRP Production	22,300	4,983	\$223	22,300	4,919	\$221	-	(64)
Transfer from Untreated System	3,402	2,109	\$620	3,091	2,009	\$650	(310)	(100)
Total Shrinkage	(2,238)			(567)			1,671	
Total Recycled	27,004	\$ 9,816		28,364	\$ 9,832		1,360	\$ 16
Total Cost of Water for Billed Usage	81,389	\$ 51,754		82,704	\$ 51,455		1,316	\$ (299)

Assumptions:

OCWD - replenishment assessment - \$445/acre foot. MWDOC - Includes identified increases that will be effective January 1, 2018 from MWD.



OPERATING BUDGET SUMMARY

Program Description

The General Manager's Office implements the policies established and direction provided by the Board of Directors and, in so doing, provides overall direction to staff to complete that effort. The office also includes Government Relations which develops and advocates for policies at the federal, state and local levels that promote a reliable high quality and cost effective water supply for IRWD customers, and demonstrates the efficient use of resources. The Government Relations staff represents IRWD's policies and provides technical expertise to the legislative process, particularly on issues of water recycling, water use efficiency, water rates, water supply reliability and governance, among others.

The General Manager's office also:

- Provides direct services to and communications with the Board of Directors;
- Produces and distributes Board, Board Committee and Ad Hoc Committee meeting packets;
- Schedules all Board, Board Committee, Ad Hoc Committee and annual/special independent corporation meetings;
- Produces the minutes of all Board meetings;
- Maintains all Board resolutions;
- Schedules other meetings and functions on behalf of the Board members and makes travel arrangements, as needed;
- Maintains records of all inter-agency agreements, deeds and easements;
- Maintains records for the various independent corporations;
- Promotes beneficial inter-governmental relations;
- Manages and coordinates the legal resources utilized by the District;
- Responds to, or directs response to, all media inquiries; and,
- Responds to all public information requests.

The General Manager's Office works with the Board of Directors and staff to establish the District's strategic vision for all departments. On January 13, 2017, staff reviewed the 2017 Goals and Target Activities with the Board. The Goals and Target Activities described below reflect the *Strategic Objectives*, as well as the *Mission, Vision and Values* of Irvine Ranch Water District as adopted by the Board. The Goals (numbered) and the Target Activities (lettered) approved for calendar year 2017 are summarized as follows:

<u>Major Goals</u>

- 1. Optimize and protect local water supply utilization
 - a. Update and implement near-term recommendations from 2014 Groundwater Work Plan



- b. Prepare sensitivity analysis update to water supply reliability study
- c. Select preferred alternative and begin feasibility study to repair or replace the Irvine Lake Outlet Tower
- d. Coordinate / collaborate with Orange County Water District (OCWD) on South Basin Cleanup Project
- e. Investigate opportunities for brine recovery for potable uses
- f. Work with OCWD on Green Acres Project water supply opportunities
- g. Explore local indirect potable reuse (IRP) opportunities for aquifer and surface water storage within IRWD
- 2. Evaluate and invest in projects and programs that will enhance future long-term water supply reliability
 - a. Identify and procure property with high priority water rights
 - b. Implement agreements with Metropolitan Water District of Southern California (MWD) and Municipal Water District of Orange County (MWDOC) that will provide water supply reliability from high priority water rights during periods of drought and supply interruptions
 - c. Advocate methods for filling the Orange County Groundwater Basin
- 3. <u>Bank 90,000 AF of water for IRWD, develop 70 cfs of extraction and additional recharge and storage capacity as needed for IRWD and water banking partners</u>
 - a. Execute long-term unbalanced exchange agreements for Stockdale
 - b. Execute long-term exchange agreement to maximize benefits of non-State Water Project water
 - c. Construct Drought Relief Project recovery and conveyance facilities
 - d. Develop Framework for water banking participation by Orange County Agencies
 - e. Identify and secure additional land as needed for recharge and recovery facilities
 - f. Construct Stockdale recovery facilities
- 4. Minimize discharge of recyclable water to the ocean
 - a. Complete construction of Irvine Lake Pipeline North Conversion
 - b. Convert University of California, Irvine (UCI) Cooling Towers and other projects to recycled water for minimum potable water savings of 250 AF per year
 - c. Include IRWD's recycled water demands in OCWD's total water demand calculations
 - d. Update Sewage Treatment Master Plan, including consideration of Irvine Business Complex flows
 - e. Update the Salt Management Plan Impacts of Seawater Desalination and other issues
 - f. Perform CEQA, alternatives analysis and preliminary design for the Syphon Reservoir Expansion



- g. Prepare preliminary design for diverting Shallow Groundwater Unit discharge into the sewer system
- 5. <u>Maximize resource recovery from fully functional biosolids and other resource recovery facilities</u>
 - a. Biosolids Facilities operational
 - b. Complete marketing plan for beneficial use(s) of pellets
 - c. Develop partnerships with other agencies to utilize surplus capacity
 - d. Evaluate process and schedule to introduce fats, oils and greases (FOG) to Biosolids Facilities
- 6. Improve electric service reliability, manage demands, and control costs
 - a. Develop program to maximize generation of renewable energy through food waste addition
 - b. Secure funding from Southern California Edison (SCE) for water conservation programs in high energy intensive areas identified through Embedded Energy Program
 - c. Pursue applications for IRWD to participate in SCE's Direct Access Program
 - d. Implement Energy Storage Projects
 - e. Prepare SCE/IRWD Phase 1 Status Report for Preferred Resource Pilot Program and prioritize next steps to further reduce peak demands
 - f. Collaborate on the development of micro-grid technologies through a partnership with UCI
 - g. Evaluate site constraints and requirements for photovoltaic installation and energy storage at the Baker Water Treatment Plant
 - h. Implement steps to outsource operation and maintenance of biogas treatment and microturbine systems
- 7. Maximize watershed protection
 - a. Explore potential conversion of some natural treatment system sites to infiltrate dry weather flows
 - b. Facilitate discussions with the County of Orange to identify facilities for potential cost effective recycled water recharge and storm water infiltration
 - c. Work with the County and others on Selenium total maximum daily limit (TMDL) offset trading program
 - d. Identify projects and partners to qualify for Measure M Funding
 - e. Evaluate customer Fats, Oils and Grease (FOG) and Pre-treatment programs including assessment of implementation, billing and program requirements
 - f. Complete Local Limits Study and obtain regulatory approvals
 - g. Continue to work with OC Flood to ensure appropriate capacity in San Diego Creek
 - h. Evaluate silt removal from San Joaquin Marsh Ponds



- 8. Ensure financial and rate stability
 - a. Complete environmental and final map approval process for IRWD's Serrano Summit property
 - b. Develop plan to invest revenue generated by the Lake Forest property; establish rate parity for IRWD Lake Forest customers
 - c. Evaluate development opportunities at other IRWD properties
 - d. Complete plans, permitting, development and leasing on remaining Sand Canyon campus and other facilities
 - e. Update the Replacement Planning Model
 - f. Develop a Cost of Service Study for the IRWD sewer system that includes the Biosolids Project operating
 - g. Develop IRWD debt policy
- 9. Identify, assess and implement new technologies and systems to improve operating efficiency
 - a. Complete the Implementation of Part 1 of Phase 2 of the Enterprise Asset Management System
 - b. Document outstanding deed, access and other contractual restrictions related to real property
 - c. Implement the Operations Database Management System
 - d. Simplify and optimize financial module to incorporate new Infrastructure District structure and project management
 - e. Implement findings of IT-related existing/new technology opportunity assessment while maintaining District security
 - f. Implement Process Development Steering Committee to identify operational process improvements and explore new technologies
- 10. Enhance customer communications
 - a. Enhance customer communication through an improved customer web access portal
 - b. Develop and implement new water efficiency outreach program
 - c. Implement redesigned customer bill to improve customers' understanding of IRWD rate structure
 - d. Enhance water supply reliability outreach program
 - e. Investigate development of an IRWD customer app
- 11. Maximize water use efficiency in the community
 - a. Update Water Shortage Contingency Plan based on new State regulations
 - b. Evaluate water use efficiency programs and Water Use Efficiency Plan
 - c. Broadcast guide for implementing budget-based rate structures



- d. Review current approach to water loss management, best practices, and compliance with new regulations
- e. Evaluate remote meter monitoring program opportunities
- f. Evaluate water efficiency programs
- g. Develop automated methodologies for quantifying irrigated areas and meter locations
- 12. Recruit, develop and retain a highly skilled, motivated, and educated work force
 - a. Implement NeoGov performance evaluation on-line system
 - b. Work with Employee Development Task Force to develop and implement a staff mentoring program
 - c. Develop employee cross training and job rotation guidelines
 - d. Develop a safety training database and two-year staff training plan based on the needs of the District
 - e. Evaluate improvements to IRWD standby / first responder systems
 - f. Evaluate future building space planning needs
- 13. Guide and lead local, state and federal policies and legislation
 - a. Engage productively in legislative discussions regarding the development of a long-term conservation framework for California and related legislation
 - b. Advocate for legislation that protects local investments in water recycling and extraordinary supplies, and protects IRWD's ability to access those supplies, without penalty, during times of drought or shortage
 - c. Participate in the coalition(s) opposing legislative mandates to eliminate ocean discharges and seeking legislation to further indirect and direct potable reuse in California
 - d. Engage in discussions surrounding water and wastewater infrastructure financing including discussion related to Proposition 218 reforms consistent with Board direction
 - e. Provide input to the legislature and administration on developing water markets in California
 - f. Promote policies that encourage energy reliability and efficiency in the water industry
- 14. Engage and shape policies and regulations put forth by local, state and federal agencies
 - a. Provide input to the State Water Resources Control Board on extensions of the statewide drought regulations
 - b. Provide input to the State Water Resources Control Board on revisions to the Mercury Policy
 - c. Seek regulatory changes promoting recycled water use in decorative lakes
 - d. Promote a "fit for purpose" approach to regulation of recycled water for both potable and non-potable uses

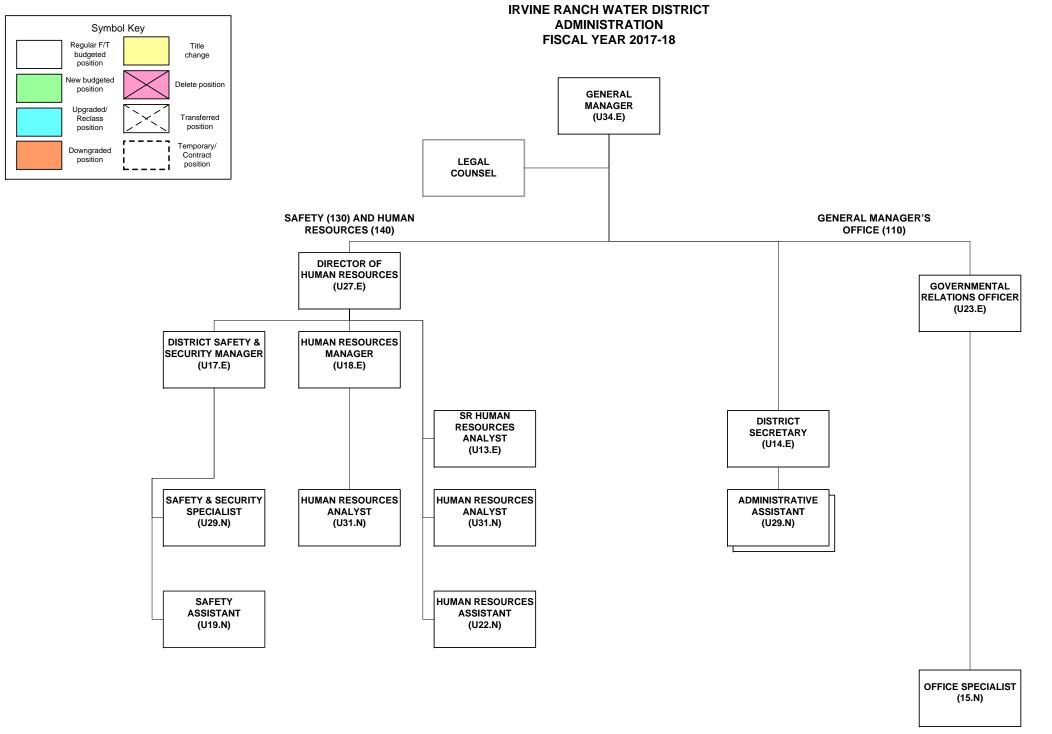


OPERATING BUDGET SUMMARY

e. Promote policies and regulations that will improve air quality and allow efficient operation of District facilities and equipment

15. Increase collaboration with other agencies and entities through leadership and innovation

- a. Update South Orange County water supply reliability policy
- b. Advocate for IRWD's Desalination Policy Principles
- c. Evaluate and promote opportunities for shared services such as third party billing for UC Irvine
- d. Participate as leaders in industry associations
- e. Advocate for regional Indirect Potable Reuse (IPR) and direct potable reuse projects including Metropolitan's Carson Regional IPR Project
- f. Evaluate opportunities for reliability sharing including Irvine Lake and updating the Irvine Lake agreement
- g. Evaluate opportunities to update South County Emergency Interconnect Agreement
- h. Work with other agencies to maximize Orange County benefits from Integrated Regional Water Management processes, including capture of urban runoff by Orange County Sanitation District (OCSD) for use in Groundwater Replenishment System (GWRS)
- i. Participate in the water efficiency data collaborative program
- j. Work with OCSD to identify mutually beneficial opportunities for use of IRWD sewer flows
- 16. Evaluate opportunities that enhance safety and emergency preparedness throughout the District
 - a. Implement facility security assessment starting with Michelson Water Recycling Plant (MWRP)
 - b. Design improvements to eliminate the use of chlorine gas at Preliminary Disinfection Facility
 - c. Update District Emergency Plan, including training for certain high-risk scenarios



Irvine Ranch Water District Consolidated Operating Expense Budget for FY 2017-18

<mark>Admini</mark>	stration	2015-16	2016-17 Actual thru	2016-17	2017-18	
Dept No	<u>Expense Name</u>	Actual	12/31/16	Orig Budget	Prop Budget	Incr/(Decr)
General	Managers Office					
110	Regular Labor	558,472	346,928	730,950	754,188	23,238
110	Overtime Labor	271	0	1,000	0	(1,000)
110	Contract Labor	2,334	0	0	0	0
110	Operating Supplies	136	64	0	0	0
110	Printing	4,921	(150)	10,000	8,000	(2,000)
110	Postage	30	118	100	100	0
110	Permits, Licenses and Fees	83,610	64,793	84,500	37,500	(47,000)
110	Office Supplies	4,197	1,970	4,000	4,000	0
110	Legal Fees	339,888	503,259	360,000	1,420,000	1,060,000
110	Personnel Training	229,909	152,987	257,000	338,500	81,500
110	Other Professional Fees	286,372	222,327	668,050	663,000	(5,050)
110	Directors Fees	140,152	72,280	156,000	168,000	12,000
110	Election Expense	30,000	110,000	145,000	145,000	0
Total G	eneral Managers Office	1,680,292	1,474,576	2,416,600	3,538,288	1,121,688



SAFETY AND SECURITY

OPERATING BUDGET SUMMARY

Program Description

The Safety and Security program provides necessary resources to promote a safe work environment for employees through mandated and pro-active training and education and to ensure the security of all District property and facilities.

With a commitment to provide on-going employee training to facilitate safe job performance and effective security programs to ensure property and facility protection, the Safety and Security function continually monitors and stays abreast of current and pending changes and improvements for safe work practices and security measures in the water industry. Appropriate policies are regularly developed or revised to ensure the constant pursuit and maintenance of a safe and secure operational environment, in compliance with all applicable laws and regulations.

Through the use of safety awareness programs, the Safety and Security function works to increase employee involvement at all organizational levels via All Hands Meetings, Tailgate Safety Meetings, classroom and on-site training sessions, workplace evaluations, industrial hygiene evaluations and employee Safety Committee meetings.

The Safety & Security program administers the Commuter Trip Reduction (Ridesharing) program, coordinates emergency preparedness and disaster response operations and oversees the maintenance and administration of the Emergency Operations Center.

<u>Major Goals</u>

- Evaluate opportunities that enhance safety and emergency preparedness throughout the District;
- Develop safety training data base and two-year staff training plan based on District needs;
- Update District Emergency Plan;
- Provide disaster response training for District staff, including high-risk scenarios; and,
- Implement facility security assessment starting with MWRP.

Irvine Ranch Water District Consolidated Operating Expense Budget for FY 2017-18

Admini	stration		2016-17	2016-17	2017-18	
Dept No	<u>Expense Name</u>	2015-16 Actual	Actual thru 12/31/16	Orig Budget	Prop Budget	Incr/(Decr)
Safety a	and Security					
130	Regular Labor	151,459	97,519	244,800	260,254	15,454
130	Overtime Labor	657	21,328	1,500	5,000	3,500
130	Contract Labor	42,635	21,903	0	0	0
130	Operating Supplies	72,780	43,442	70,500	72,500	2,000
130	Printing	1,017	0	9,300	2,000	(7,300)
130	Postage	0	153	0	500	500
130	Permits, Licenses and Fees	27,686	52,386	40,000	40,000	0
130	Office Supplies	8,339	12,318	40,000	30,000	(10,000)
130	Rep & Maint IRWD	18,069	0	0	0	0
130	Insurance	700	0	0	0	0
130	Personnel Training	90,039	52,228	114,000	115,000	1,000
130	Personnel Physicals	16,040	7,053	36,000	36,000	0
130	Other Professional Fees	48,612	122,148	125,000	125,000	0
130	Safety	129,149	37,282	25,000	45,000	20,000
130	Alarm and Patrol Services	112,838	36,117	170,000	520,000	350,000
130	Commuter Program	140,991	59,085	156,000	156,000	0
130	Other	17,250	0	0	0	0
Total S	afety and Security	878,261	562,962	1,032,100	1,407,254	375,154



HUMAN RESOURCES

OPERATING BUDGET SUMMARY

Program Description

The Human Resources function provides comprehensive organizational development and personnel management services to maximize the potential of the District's human resources and overall employee efficiency, effectiveness and satisfaction. The Human Resources program is responsible for attracting and recruiting a highly qualified work force and working in concert with the organization leadership to develop and sustain a motivated, productive organization.

Human Resources ensures the delivery of a competitive compensation and benefits package; continuous improvement through employee training; fair and consistent employee policies, procedures and guidelines; and an ongoing employee reward and recognition program tied to the achievement of stated goals and objectives. Human Resources is responsible for the employee relations and labor relations processes and facilitates communication and trust with staff through collaboration and the open exchange of ideas.

Major Goals

- Recruit, develop and retain a highly skilled and educated workforce;
- Develop and implement a staff mentoring program with input from the Employee Development Task Force;
- Implement new on-line performance evaluation system;
- Develop employee cross training and job rotation guidelines; and,
- Evaluate alternatives for standby/first responders.

Consolidated Operating Expense Budget for FY 2017-18									
	istration	2015-16 Actual	2016-17 Actual thru	2016-17 Orig Budgot	2017-18 Prop Budget				
Dept No	o <u>Expense Name</u>	Actual	12/31/16	Orig Budget	T top Dudget	Incr/(Decr)			
<u>Human</u>	Resources								
140	Regular Labor	557,789	287,278	649,880	667,174	17,294			
140	Overtime Labor	4,004	3,090	5,000	5,000	0			
140	Employee Benefits	7,786,731	4,226,121	16,937,520	17,365,620	428,100			
140	Contract Labor	0	0	2,500	2,500	0			
140	Printing	2,623	0	0	0	0			
140	Postage	54	0	100	100	0			
140	Office Supplies	3,424	538	2,500	2,500	0			
140	Rep & Maint IRWD	0	0	1,000	1,000	0			
140	Legal Fees	138,744	143,939	95,000	145,000	50,000			
140	Personnel Training	329,050	78,324	370,800	388,800	18,000			
140	Personnel Physicals	10,490	8,446	15,000	15,000	0			
140	Other Professional Fees	126,644	53,460	134,500	179,500	45,000			
Total H	luman Resources	8,959,553	4,801,196	18,213,800	18,772,194	558,394			
Total <i>i</i>	Administration	11,518,106	6,838,734	21,662,500	23,717,736	2,055,23 6			

Irvine Ranch Water District Consolidated Operating Expense Budget for FY 2017-18



FINANCE, TREASURY AND PROCUREMENT

OPERATING BUDGET SUMMARY

Program Description

The Finance Department is responsible for ensuring the financial and rate stability of the District. This includes developing rates and fees that support the long term sustainability of the District. Finance maintains the official accounting records of the Irvine Ranch Water District and provides financial management of the District's income and real estate investments, new and existing debt issues, and deferred compensation programs. The department provides a wide range of accounting and financial services including payroll, accounts payable, accounts receivable, project accounting, financial analysis, financial reporting, coordination of the District's annual operating budget and preparation of the Comprehensive Annual Financial Report (CAFR). The Finance Department also oversees risk management claims and insurance issues.

The mission of the Finance Department is to safeguard assets and provide financial and accounting services in a timely, reliable, and cost-effective manner that meet the requirements of the District's internal and external customers.

<u>Major Goals</u>

ACCOUNTING AND BUDGETING

- Prepare and submit accurate financial reports and relevant tax returns to federal, state, county and district agencies within established legal deadlines and requirements;
- Prepare and submit accurate and timely financial reports to the Finance and Personnel Committee and the District's Board of Directors;
- Coordinate the District's annual financial statement audit;
- Prepare the annual CAFR;
- Prepare the Operating Budget for Board of Director approval including setting adequate rates to ensure long term financial strength and stability;
- Ensure user rates are proportional with costs of service and support the current rate structure;
- Lead customer noticing effort for Proposition 218 compliance (operating budget, rates and charges);
- Ensure all payments and payroll checks are accurate and timely;
- Stabilize the upgraded District-wide Financial System including incorporation of the most recent improvement district consolidation structure, and project management ; and
- Identify and implement enhanced business intelligence capabilities.

LONG-TERM FINANCIAL PLANNING

- Continue to refine and update the cash flow strategic model to ensure sufficient funding for future capital needs;
- Provide analytical support and analysis to Finance, other departments and outside constituents as requested; and
- Explore financial models for financing, construction and operation of renewable and storage projects.



FINANCE, TREASURY AND PROCUREMENT

OPERATING BUDGET SUMMARY

INVESTMENTS AND CASH MANAGEMENT

- Invest District funds in a prudent and professional manner that will provide maximum security of principal, sufficient liquidity to meet working capital requirements and an optimal rate of return;
- Prepare accurate investment reports and the annual investment policy to the Board of Directors and other interested parties within established time frames; and,
- Maintain and enhance short and long-term cash flow models and cash management practices.

REAL ESTATE

- Monitor and report on the performance of all real estate investment assets;
- Manage leasing and related property management activities for all District commercial and residential real estate investments;
- Evaluate development opportunities at other District properties;
- Complete environmental and final map approval process for property located in Lake Forest and market property for sale;
- Develop plan to invest revenue generated by the Lake Forest property; establish rate parity for Lake Forest customers;
- Complete plans, permitting, development and leasing of the Sand Canyon campus in Irvine; and
- Resolve outstanding deed, access and other contractual restrictions related to real property.

DEBT ISSUANCE AND ADMINISTRATION

- Issue long-term debt to fund capital projects as needed, and evaluate and recommend refunding opportunities for current District debt issues when appropriate;
- Manage District letters of credit supporting variable rate debt; evaluate new credit support opportunities when necessary;
- Prepare and submit required continuing disclosure materials for District debt issues to appropriate parties;
- Monitor variable interest rates set by remarketing agents on District debt and make adjustments as appropriate;
- Develop District debt policy; and
- Execute, monitor and report on interest rate swap transactions as appropriate.

INSURANCE

- Ensure the District has adequate insurance to appropriately safeguard assets; and,
- Manage claims process and coordinate legal matters in a timely manner.

PENSION

- Maintain and invest Pension Benefits Trust assets and report portfolio performance and recommendations to the Retirement Board;
- Evaluate and monitor Trust Advisor performance; recommend changes in advisory services as appropriate; and,
- Review additional opportunities to optimize Pension Benefits Trust performance.

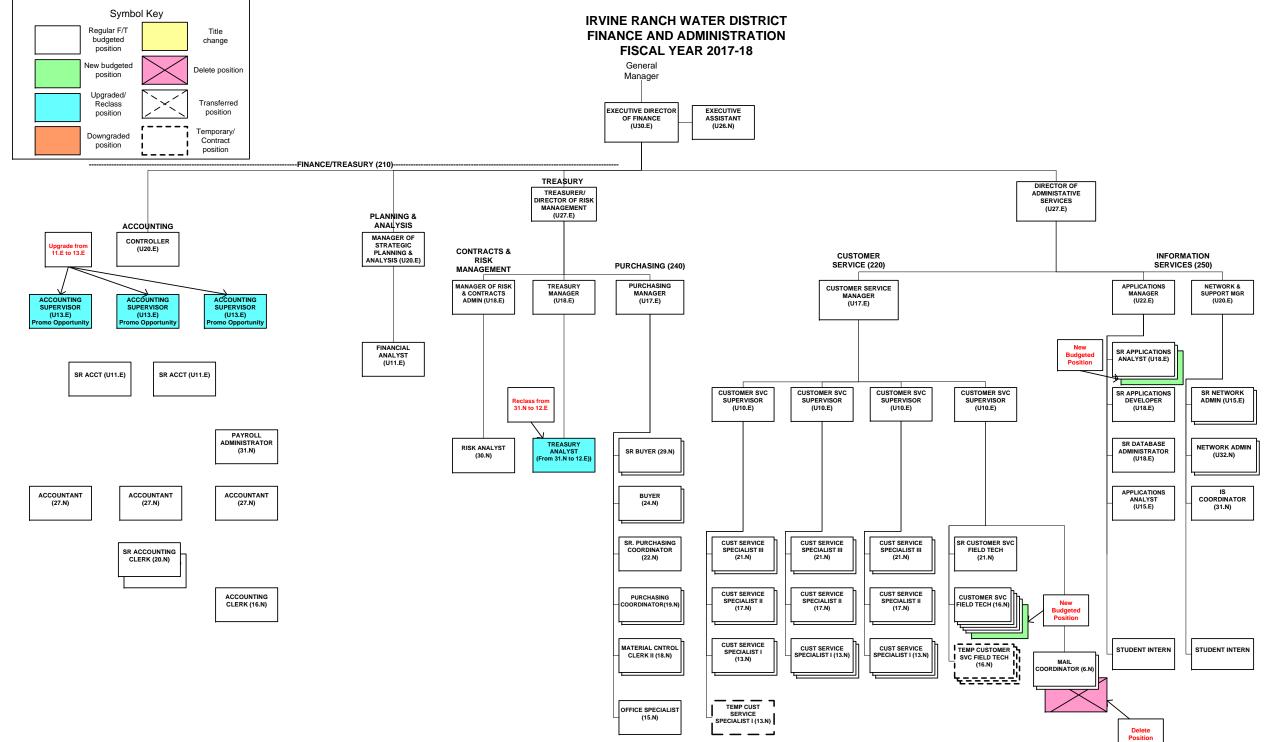


FINANCE, TREASURY AND PROCUREMENT

OPERATING BUDGET SUMMARY

PROCUREMENT

- Purchase materials, supplies and services in a timely manner with appropriate consideration given to quality and best pricing;
- Process all material/service requests timely and efficiently;
- Maintain warehouse inventory fill rate at 100% and review/adjust slow moving inventory;
- Streamline business procurement processes and documentation while ensuring appropriate controls;
- Provide ongoing customer support for procurement and inventory systems; and,
- Evaluate and expand participation in cooperative purchasing agreements as appropriate.



Financ	ce & Administrative Services	2015-16	2016-17	2016-17	2017-18	
Dept No	o <u>Expense Name</u>	Actual	Actual thru 12/31/16	Orig Budget	Prop Budget	Incr/(Decr)
Finance	<u>e and Treasury</u>					
210	Regular Labor	2,248,349	988,954	2,237,200	2,287,948	50,748
210	Overtime Labor	40,269	27,081	18,000	18,000	0
210	Contract Labor	87,925	83,149	165,800	29,000	(136,800)
210	Operating Supplies	1,115	1,458	700	2,800	2,100
210	Printing	64,453	0	70,000	70,000	0
210	Postage	8,223	4,488	8,000	9,000	1,000
210	Permits, Licenses and Fees	0	0	3,000	56,500	53,500
210	Office Supplies	3,540	1,780	5,000	5,000	0
210	Insurance	780,600	499,396	1,003,900	1,020,900	17,000
210	Accounting Fees	78,634	85,884	95,000	95,000	0
210	Data Processing	49,860	24,930	51,000	52,000	1,000
210	Personnel Training	18,570	10,238	27,500	27,000	(500)
210	Other Professional Fees	233,536	113,523	305,700	302,700	(3,000)
210	Mileage Reimbursement	90	0	100	0	(100)
210	Collection Fees	10,394	464	20,000	11,000	(9,000)
Total F	inance and Treasury	3,625,558	1,841,345	4,010,900	3,986,848	(24,052)

Finand	ce & Administrative Services	2015-16	2016-17 Actual thru	2016-17	2017-18	
<u>Dept N</u>	o <u>Expense Name</u>	Actual	12/31/16	Orig Budget	Prop Budget	Incr/(Decr)
Purcha	sing					
240	Regular Labor	706,747	351,736	787,600	792,594	4,994
240	Overtime Labor	16,596	10,128	4,000	8,000	4,000
240	Contract Labor	43,798	33,626	0	4,000	4,000
240	Operating Supplies	(494,235)	(239,233)	162,000	133,000	(29,000)
240	Printing	7,087	2,538	11,500	8,500	(3,000)
240	Postage	3,648	1,553	4,500	4,500	0
240	Office Supplies	17,416	6,736	24,000	18,000	(6,000)
240	Duplicating Equipment	187,774	89,480	225,000	192,000	(33,000)
240	Equipment Rental	14,124	0	20,000	18,000	(2,000)
240	Data Processing	277	0	0	0	0
240	Personnel Training	6,880	605	6,500	6,500	0
240	Other Professional Fees	230	32	2,000	2,000	0
Total F	Purchasing	510,342	257,201	1,247,100	1,187,094	(60,006)



ADMINISTRATIVE SERVICES

OPERATING BUDGET SUMMARY

Program Description

The Administrative Services group provides a wide range of support services that include Customer Service and Information Services.

The mission of the Customer Service Department is to provide the highest level of customer satisfaction by providing reliable, courteous and efficient service. The Customer Service Department provides utility billing, account support and mail distribution services.

The mission of the Information Services Department is to research, develop, integrate and support reliable, cost effective information systems that meet the current and future business requirements of customers and provide a high level of customer satisfaction. The Information Services Department provides implementation, management and support for the District's information systems, voice and data communications systems.

Major Goals

CUSTOMER SERVICE

- Deliver exceptional customer service both internally and externally;
- Review and resolve billing inquiries and adjustments in a timely manner including education of customers on allocation;
- Receive and process all orders for new service and discontinuation of service;
- Process new meter applications;
- Process payments for temporary construction meters, fire flow tests, and customer water bills;
- Coordinate and process all meter reads to ensure accurate billing;
- Process variance requests for additional water allocations;
- Respond to field problems (leaks, no water complaints, high/low pressure, water quality, sewer problems, line breaks, etc.) with a sense of urgency;
- Manage delinquent customer accounts and perform shut-offs as required;
- Provide customers with an accurate and effective bill;
- Streamline bill printing and distribution process;
- Distribute customer satisfaction surveys and maintain 90% customer satisfaction;
- Implement redesigned customer bill to improve customer's understanding of District rate structure;
- Investigate enhanced customer communication through an improved customer web access portal;
- Investigate development of a District customer application; and
- Receive, route and deliver all District mail;



ADMINISTRATIVE SERVICES

OPERATING BUDGET SUMMARY

INFORMATION SERVICES

- Provide helpful, courteous and timely support to all District staff;
- Provide internal and external software training that meets the needs of District staff;
- Provide a reliable network of servers, personal computers, mobile devices, printers and software applications that meet the needs of District staff;
- Provide reliable voice, data and wireless communications services;
- Implement new and improve existing software applications to meet the requirements of District staff;
- Complete scheduled hardware and software upgrades to District servers, personal computers, mobile devices, printers, network equipment and software applications;
- Begin implementation of projects identified and prioritized from the Technology Assessment;
- Complete the implementation of E-Mail Archiving; and
- Support the implementation of the Enterprise Asset Management System (EAM).

	Consolidated Operating Expense Budget for FY 2017-18							
Financ Dept No	e & Administrative Services	2015-16 Actual	2016-17 Actual thru 12/31/16	2016-17 Orig Budget	2017-18 Prop Budget	Incr/(Decr)		
Custom	er Service		·					
220	Regular Labor	1,532,656	785,408	1,972,880	1,974,544	1,664		
220	Overtime Labor	68,145	38,331	60,000	60,000	0		
220	Contract Labor	463,855	135,388	228,820	130,150	(98,670)		
220	Operating Supplies	3,512	9,129	1,000	3,000	2,000		
220	Printing	73,170	35,812	77,000	80,000	3,000		
220	Postage	577,360	275,645	555,500	570,000	14,500		
220	Office Supplies	5,373	2,249	5,500	5,500	0		
220	Equipment Rental	50,947	20,573	42,500	42,500	0		
220	Rep & Maint IRWD	71	0	0	0	0		
220	Personnel Training	1,922	183	8,000	8,000	0		
220	Other Professional Fees	3,467	1,213	2,000	2,000	0		
220	Collection Fees	1,119	512	1,000	1,000	0		
220	Contract Meter Reading	1,319,338	672,945	1,350,000	1,390,000	40,000		
Total C	Customer Service	4,100,935	1,977,388	4,304,200	4,266,694	(37,506)		

Financ	ce & Administrative Services	2015-16	2016-17	2016-17	2017-18	
Dept N	o Expense Name	Actual	Actual thru 12/31/16	Orig Budget	Prop Budget	Incr/(Decr)
Informa	ation Services					
250	Regular Labor	1,173,730	510,230	1,442,100	1,608,164	166,064
250	Overtime Labor	40,841	20,510	30,000	40,000	10,000
250	Contract Labor	802,552	111,327	255,000	230,000	(25,000)
250	Telecommunication	457,587	219,154	433,000	484,500	51,500
250	Other Utilities	11,574	0	9,500	0	(9,500)
250	Operating Supplies	17	0	0	0	0
250	Printing	6,951	1,540	5,000	5,000	0
250	Postage	124	0	500	500	0
250	Office Supplies	0	15	1,000	1,000	0
250	Rep & Maint IRWD	272,608	130,752	292,500	300,000	7,500
250	Data Processing	2,929,432	1,617,365	2,976,200	2,833,100	(143,100)
250	Personnel Training	2,608	3,012	35,800	35,800	0
250	Other Professional Fees	50,121	32,740	60,000	115,000	55,000
250	Mileage Reimbursement	29	0	0	0	0
250	Computer Backup Storage	24,843	6,324	24,000	12,000	(12,000)
Total I	nformation Services	5,773,017	2,652,969	5,564,600	5,665,064	100,464
Total	Finance & Administrative Services	14,009,852	6,728,903	15,126,800	15,105,700	(21,100)



ENGINEERING

OPERATING BUDGET SUMMARY

Program Description

The Engineering Department provides planning, design and construction coordination to develop the water, sewage and recycled water facilities necessary to provide the highest level of service to the customers of the District. The Engineering Department also provides technical support to other District departments.

<u>Planning</u>: The Planning and Technical Services group of the Department is responsible for all master planning, water, sewage and recycled water demand projections, water supply planning, preliminary facility planning studies for new facilities, and preparation of the District's annual and long-term Capital Programs. The Planning group provides GIS services to other District departments including the development and support of GIS based applications and facility and atlas maps, maintenance of the District's digital record drawings plan system, and spatial analysis. The Planning group is also responsible for managing the District's real property and rights of way.

<u>Capital Projects</u>: The Capital Projects group designs and manages construction of major water, sewage and recycled water treatment, distribution and transmission facilities necessary to provide the quality and reliability of service to existing and future customers of the District. The Capital Projects group is responsible for the expansion and improvement of water and sewage treatment facilities; the design and construction of wells, pipelines, storage facilities, pump stations, and sewage lift stations; and the design and construction of integration facilities for areas acquired through agency consolidations.

<u>Development Services</u>: The Development Services group facilitates the land development process within the District by designing and bidding the water, sewage and recycled water facilities necessary to support land development. The construction of these facilities is coordinated to ensure that the facilities are available to meet development schedule requirements. Temporary and interim facilities, when necessary, are also coordinated through this group. The Development Services group also reviews developer submittals for quality and conformance with District requirements and assesses and collects appropriate fees.

<u>Inspection Services</u>: The Inspection Services group provides construction inspection services to other groups of the Engineering Department to ensure the highest level of constructed quality. These services include constructability review, pre-construction administration, progress payment processing, field inspection, change order evaluation and processing, and final acceptance coordination. The Inspection Services group is also responsible for coordinating specialized construction support services including surveying and geotechnical testing and inspection.

<u>Operations Support</u>: The Operations Support group is responsible for providing engineering support to other District departments. The Operations Support group generally focuses on the expansion and rehabilitation of existing District facilities and provides design and construction management of small to medium size water, sewage and recycled water facilities.



ENGINEERING

OPERATING BUDGET SUMMARY

This group also includes the process control team that conducts research, develops projects and provides process control and technical support to enhance the performance of the District's domestic and recycled water supply, treatment, distribution, and storage facilities. The process control team also provides similar support to the District's sewage collection/treatment, recycled water and urban runoff treatment systems and supports District-wide regulatory compliance objectives.

<u>Michelson Water Recycling Plant (MWRP) Construction</u>: The MWRP Construction group is responsible for the construction of the MWRP Biosolids and Energy Recovery Facilities. The group ensures that sewage and biosolids treatment facilities are properly designed and constructed to meet the requirements of the MWRP Operations Department.

Major Goals

Planning

- Update Water Resources Master Plan;
- Provide Inter-agency technical support;
- Develop alternative water supplies;
- Implement Criticality Based Replacement Planning Model;
- Initiate Sewer Collections Advisory Team;
- Update Strategic Water Resources Mass Balance Model and initiate Potable Reuse Alternatives Study; and
- Expand GIS based applications and cloud infrastructure.

Capital Projects

- MWRP Biosolids and Energy Recovery Facilities construction;
- Stockdale West Integrated Water Banking construction;
- Irvine Lake Pipeline North Conversion to Recycled Water design and construction;
- Initial Disinfection Facility Chlorine Gas Removal construction;
- Energy Storage System design and construction at multiple sites;
- Water Recycling Treatment Plant Master Plan update;
- Multi-Zone Recycled Water Booster Pump Station (BPS) design and construction;
- Second Zone 1 Reservoir design and construction; and,
- Syphon Reservoir Expansion preliminary design.

Development Services

- Heritage Fields Infrastructure design and construction;
- Orchard Hills Infrastructure design and construction;
- Baker Ranch Infrastructure design and construction;
- Tustin Legacy Infrastructure design and construction; and,
- Irvine Business Complex Redevelopment Infrastructure design and construction;

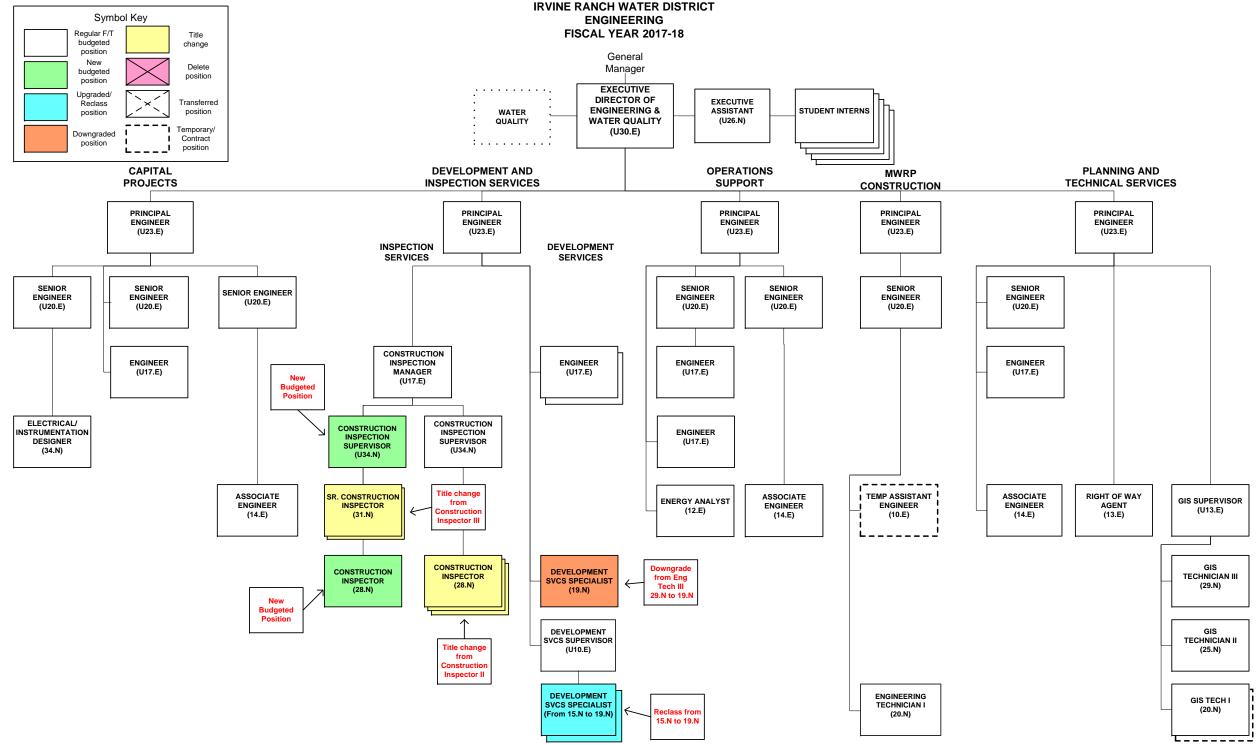


ENGINEERING

OPERATING BUDGET SUMMARY

Operations Support

- UCI Cooling Tower Recycled Water Conversion Pipeline construction;
- Newport Coast Lift Station Improvements construction;
- Michelson Sewer Force Main Rehabilitation design and construction;
- Operations Center Backup Generator Replacement construction;
- MWRP Filter Pump Station Discharge Manifold Piping Replacement construction;
- Santiago Dam Sloped Outlet Tower design;
- Well Rehabilitation design and construction;
- Dyer Road Well Field Surge Tank Replacement construction;
- Evaluate process control and water quality monitoring data to assess, correct or recommend performance improvement of membrane treatment facilities: IDP-SGU, IDP-PAP, IDP-PTP, DATS, CATS and the Wells 21/22 Desalter Plant;
- Develop test protocols, standard operating protocols and procedures, operate, perform sample collection and monitoring of bench, pilot and full-scale process facilities, including pilot and demonstration research projects;
- Act as a liaison and administer reporting IRWD groundwater extraction and treatment operations for removal of the TCE plume from the Irvine sub-basin groundwater at the IDP Principal Aquifer wells, IDP-PAP and IDP-SGU to the Department of the Navy (DON), local and state regulatory agencies; and,
- Assist in the development and coordinate district wide research, pilot and demonstration projects.



Page 36

Engine	ering	2015-16	2016-17 Actual thru	2016-17	2017-18	
Dept No	Expense Name	Actual	12/31/16	Orig Budget	Prop Budget	Incr/(Decr)
Enginee	ring					
300	Regular Labor	4,139,304	2,048,180	4,377,500	4,712,004	334,504
300	Overtime Labor	142,258	83,849	144,000	190,000	46,000
300	Contract Labor	261,121	113,550	221,000	411,000	190,000
300	Telecommunication	40	0	0	0	0
300	Operating Supplies	5,726	2,704	9,400	8,400	(1,000)
300	Printing	5,413	6,398	16,000	20,000	4,000
300	Postage	2,354	831	2,800	2,000	(800)
300	Permits, Licenses and Fees	1,606	0	2,000	2,000	0
300	Office Supplies	13,100	3,468	12,500	9,500	(3,000)
300	Rep & Maint IRWD	5,742	222	0	0	0
300	Engineering Fees	79,591	8,904	122,000	207,000	85,000
300	Personnel Training	20,271	13,774	30,000	30,000	0
300	Other Professional Fees	2,066	708	103,000	63,000	(40,000)
Total Er	ngineering	4,678,592	2,282,588	5,040,200	5,654,904	614,704
Total E	ingineering	4,678,592	2,282,588	5,040,200	5,654,904	614,704



WATER QUALITY

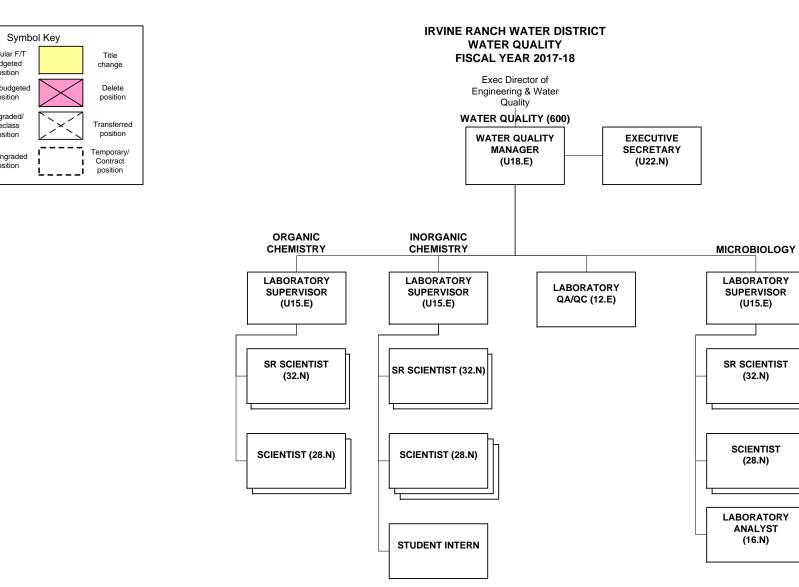
OPERATING BUDGET SUMMARY

Program Description

The Water Quality Department provides water quality related support to the operations and maintenance of the domestic and recycled water distribution and sewer collection systems and treatment facilities, and ensures that all District operations are conducted in a safe, reliable, environmentally sensitive manner to achieve a high level of customer satisfaction. The Water Quality Department provides internal and external customers with high quality data for regulatory monitoring and reporting, process control, research projects and capital projects utilizing state-of-the-art, United States Environmental Protection Agency (EPA) and State Water Resources Control Board Division of Drinking Water (DDW) approved analytical methods.

<u>Major Goals</u>

- Perform necessary analyses and ensure the District operates in full compliance with all applicable federal, state and local environmental and water quality laws and regulations;
- Monitor the development of potential future regulations that may impact District activities;
- Ensure all compliance monitoring and reporting is completed and submitted by required due dates;
- Review new technologies that may be applicable to operations;
- Provide process control data to assist operating groups in meeting their regulatory requirements;
- Complete and submit all regulatory monitoring data by the specified due dates;
- Complete analyses within specified hold times and meet quality control specifications;
- Research and implement new testing methods where justified, specifically methods routinely sent out to contract laboratories and screening methods for system security and general water quality concerns;
- Maintain the laboratory's Environmental Laboratory Accreditation Program (ELAP) certification by successfully completing the site audit and proficiency testing;
- Prepare the laboratory to implement the new EPA Method Update Rule and the developing new ELAP accreditation standard;
- Successfully complete all required water, sewage, hazardous waste and DMR proficiency testing samples and submit the data by the prescribed due date;
- Research and implement, where appropriate, improved means to communicate water quality data to internal and external customers;
- Implement to the fullest extent possible automated reporting programs;
- Reduce paperwork by maximizing electronic data collection;
- Be environmentally responsible in the selection, procurement and disposal of reagents utilized in the laboratory; and,
- Seek to improve established contacts with regulatory agencies.



Regular F/T

budgeted

position

New budgeted

position

Upgraded/

Reclass

position

Downgraded

position

Water	Quality	2015-16	2016-17	2016-17	2017-18	
Dept No	<u>o</u> <u>Expense Name</u>	Actual	Actual thru 12/31/16	Orig Budget	Prop Budget	Incr/(Decr)
Water C	<u>Quality</u>					
600	Regular Labor	1,518,599	752,795	1,726,230	1,762,174	35,944
600	Overtime Labor	49,455	24,197	26,200	33,600	7,400
600	Contract Labor	29,173	7,085	15,000	127,000	112,000
600	Operating Supplies	320,246	178,521	384,300	391,000	6,700
600	Postage	1,089	1,086	3,400	3,600	200
600	Permits, Licenses and Fees	5,975	9,003	9,000	11,250	2,250
600	Office Supplies	3,271	929	3,000	3,000	0
600	Equipment Rental	3,595	0	6,320	6,320	0
600	Rep & Maint IRWD	174,986	133,913	219,550	224,892	5,342
600	Engineering Fees	66,118	39,857	143,300	85,600	(57,700)
600	Personnel Training	10,273	28,783	25,650	34,850	9,200
600	Other Professional Fees	77,617	5,848	99,950	24,550	(75,400)
600	Mileage Reimbursement	102	0	0	0	0
600	Safety	2,255	1,163	6,400	7,200	800
Total V	Vater Quality	2,262,754	1,183,180	2,668,300	2,715,036	46,736
Total	Water Quality	2,262,754	1,183,180	2,668,300	2,715,036	46,736



WATER OPERATIONS

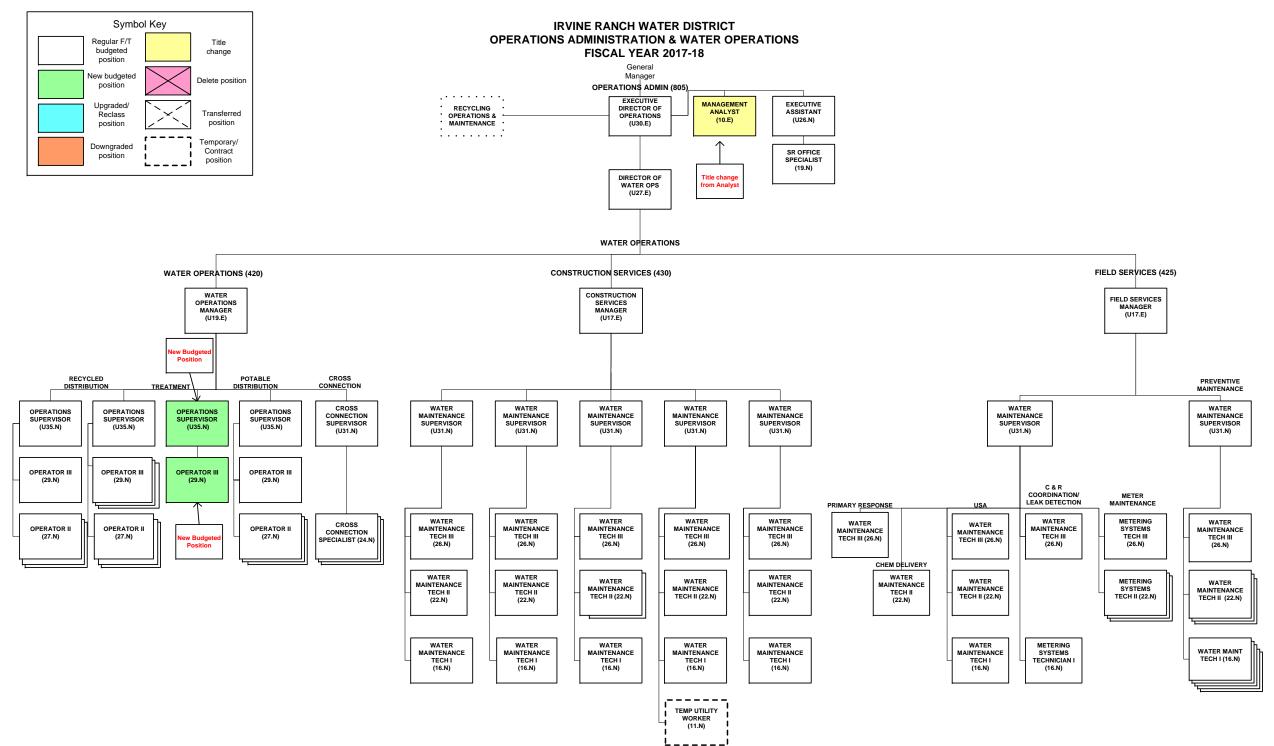
OPERATING BUDGET SUMMARY

Program Description

The mission of the Water Operations Department is to operate and maintain the District's potable water, recycled water and untreated water systems in an efficient, cost effective and environmentally safe manner that provides a high level of customer satisfaction. The Water Operations Department provides operation, maintenance and repair of the District's domestic water, recycled water and untreated water systems. These systems include the Dyer Road Wellfield, Deep Aquifer Treatment System, The Wells 21/22 Treatment Plant, Irvine Desalter Project (Potable Treatment Plant, Principal Aquifer Plant and Shallow Groundwater Unit) and Baker Water Treatment Plant (BWTP).

Major Goals

- Manage the BWTP to achieve operational and budgetary goals for IRWD and the project Partners;
- Maintain 100% compliance with all regulatory permits;
- Meet the Department's adopted Operations and Maintenance budget;
- Add one additional Water Operators at the T-5 certification level;
- Coordinate with the Finance, Engineering and Planning Departments on water supply and water banking opportunities to optimize cost effective operations;
- Achieve zero lost time accidents;
- Modify as needed and track adopted Operational Key Performance Indicators (KPI) to optimize operational efficiency and cost effectiveness;
- Maintain and develop staff competency through a combination of internal and external training;
- Operate and maintain the system to minimize energy consumption;
- Maintain the Dyer Road Well Field and Deep Aquifer Treatment System domestic water flows in accordance with the Ground Water Pumping Plan;
- Assist the Engineering Department with the design and startup of domestic and recycled water system facilities;
- Operate the Irvine Desalter Project (Potable Treatment Plant, Principal Aquifer Plant and Shallow Groundwater Unit) in accordance with the joint agency agreement and submit required reports;
- Ensure efficient operation of all District pumping and reservoir facilities;
- Ensure safe dam operation through the monitoring and surveillance program;
- Complete all Cross-Connection Control Program annual inspections and back-flow device Maintenance in accordance with the California Administrative Code, Title 17, Public Health Department Requirements;
- Provide construction and repair services to internal and external customers in a prompt, safe, efficient, cost effective and environmentally sensitive manner;
- Continue the sewer repair project to improve sewer system reliability;
- Complete all preventive maintenance programs for the distribution system;
- Replace residential and commercial meters on the recommended cycle;
- Mark the District's underground facilities in response to Underground Service Alert (USA) tickets to prevent potential damages to the facilities from construction activities;
- Set and complete annual maintenance goals in accordance with AWWA and industry standards; and,
- Respond to and resolve all customer service requests promptly. Proposed 04/24/2017



	Consolidated Operat	ing Expense i	suaget to	<u>or fy 20</u>	17-18		
Water C <u>Dept No</u>	Derations	2015-16 Actual	2016-17 Actual thru 12/31/16	2016-17 Orig Budget	2017-18 Prop Budget	Incr/(Decr)	
<u>Operation</u>	Operations Administration						
805	Regular Labor	711,320	328,505	952,450	1,005,296	52,846	
805	Telecommunication	356	919	2,000	2,000	0	
805	Operating Supplies	4,415	424	6,000	6,400	400	
805	Printing	0	756	2,500	2,500	0	
805	Postage	123	55	1,000	1,000	0	
805	Office Supplies	10,774	3,211	20,000	20,000	0	
805	Rep & Maint IRWD	38	0	0	0	0	
805	Personnel Training	42,078	15,947	164,000	164,000	0	
805	Other Professional Fees	51,036	10,030	163,500	163,500	0	
Total Op	perations Administration	820,140	359,847	1,311,450	1,364,696	53,246	
Total W	/ater Operations	46,161,787	27,722,928	58,765,850	58,094,890	(670,960)	

Water	Operations	2015-16	2016-17	2016-17	2017-18	
Dept No	<u>Expense Name</u>	Actual	Actual thru 12/31/16	Orig Budget	Prop Budget	Incr/(Decr)
Water C	Dperations					
420	Water Purchase	29,027,599	18,698,940	36,234,030	35,286,508	(947,522)
420	Regular Labor	1,630,882	733,419	1,808,890	2,013,302	204,412
420	Overtime Labor	331,708	182,048	379,700	453,300	73,600
420	Electricity	7,697,255	4,286,982	10,098,850	9,863,218	(235,632)
420	Fuel	32,769	17,289	35,600	45,800	10,200
420	Telecommunication	48,009	24,111	48,800	53,900	5,100
420	Other Utilities	30,675	10,683	33,400	34,800	1,400
420	Chemicals	925,856	526,465	1,589,910	1,465,004	(124,906)
420	Operating Supplies	62,062	34,916	47,600	64,960	17,360
420	Permits, Licenses and Fees	46,023	122,701	184,000	204,000	20,000
420	Equipment Rental	8,588	4,912	9,000	9,000	0
420	Rep & Maint OCSD & Other	266,253	380,128	873,800	824,300	(49,500)
420	Rep & Maint IRWD	543,752	111,465	1,179,420	1,274,130	94,710
420	Engineering Fees	156,722	65,179	108,000	117,360	9,360
420	Data Processing	0	0	0	12,500	12,500
420	Personnel Training	501	0	0	340	340
420	Other Professional Fees	32,290	8,780	75,500	78,000	2,500
420	Safety	0	0	3,000	3,000	0
Total W	/ater Operations	40,840,944	25,208,018	52,709,500	51,803,422	(906,078)

	Consolidated Operating Expense Budget for FY 2017-18							
Water C <u>Dept No</u>	Derations Expense Name	2015-16 Actual	2016-17 Actual thru 12/31/16	2016-17 Orig Budget	2017-18 Prop Budget	Incr/(Decr)		
Field Ser	Field Services							
425	Regular Labor	1,370,933	690,531	1,550,900	1,542,036	(8,864)		
425	Overtime Labor	182,299	97,440	150,000	166,000	16,000		
425	Contract Labor	57,249	24,842	62,400	124,800	62,400		
425	Telecommunication	631	146	0	0	0		
425	Chemicals	1,006	914	500	800	300		
425	Operating Supplies	88,756	65,300	78,000	126,430	48,430		
425	Permits, Licenses and Fees	13,461	6,268	13,000	14,800	1,800		
425	Equipment Rental	0	1,807	2,500	2,500	0		
425	Rep & Maint IRWD	266,600	58,337	250,800	209,800	(41,000)		
425	Personnel Training	0	0	0	680	680		
425	Other Professional Fees	636	124	1,000	1,000	0		
Total Fie	eld Services	1,981,571	945,709	2,109,100	2,188,846	79,746		

_ .

. .

_ __ __ _

Irvine Ranch Water District Consolidated Operating Expense Budget for FY 2017-18

- -

			uugotii			
Wate	r Operations	2015-16	2016-17 Actual thru	2016-17	2017-18	
Dept N	lo Expense Name	Actual	12/31/16	Orig Budget	Prop Budget	Incr/(Decr)
<u>Constr</u>	uction Services					
430	Regular Labor	1,569,998	695,263	1,626,000	1,646,816	20,816
430	Overtime Labor	191,517	111,246	221,000	223,000	2,000
430	Contract Labor	144,760	55,780	62,400	125,800	63,400
430	Telecommunication	205	105	0	0	0
430	Chemicals	467	228	400	400	0
430	Operating Supplies	126,111	80,623	158,000	164,520	6,520
430	Permits, Licenses and Fees	50,932	43,127	67,000	88,000	21,000
430	Equipment Rental	2,418	0	14,000	10,000	(4,000)
430	Rep & Maint IRWD	431,488	222,865	487,000	473,000	(14,000)
430	Engineering Fees	1,130	0	0	0	0
430	Personnel Training	0	0	0	6,390	6,390
430	Other Professional Fees	106	117	0	0	0
Total	Construction Services	2,519,132	1,209,354	2,635,800	2,737,926	102,126

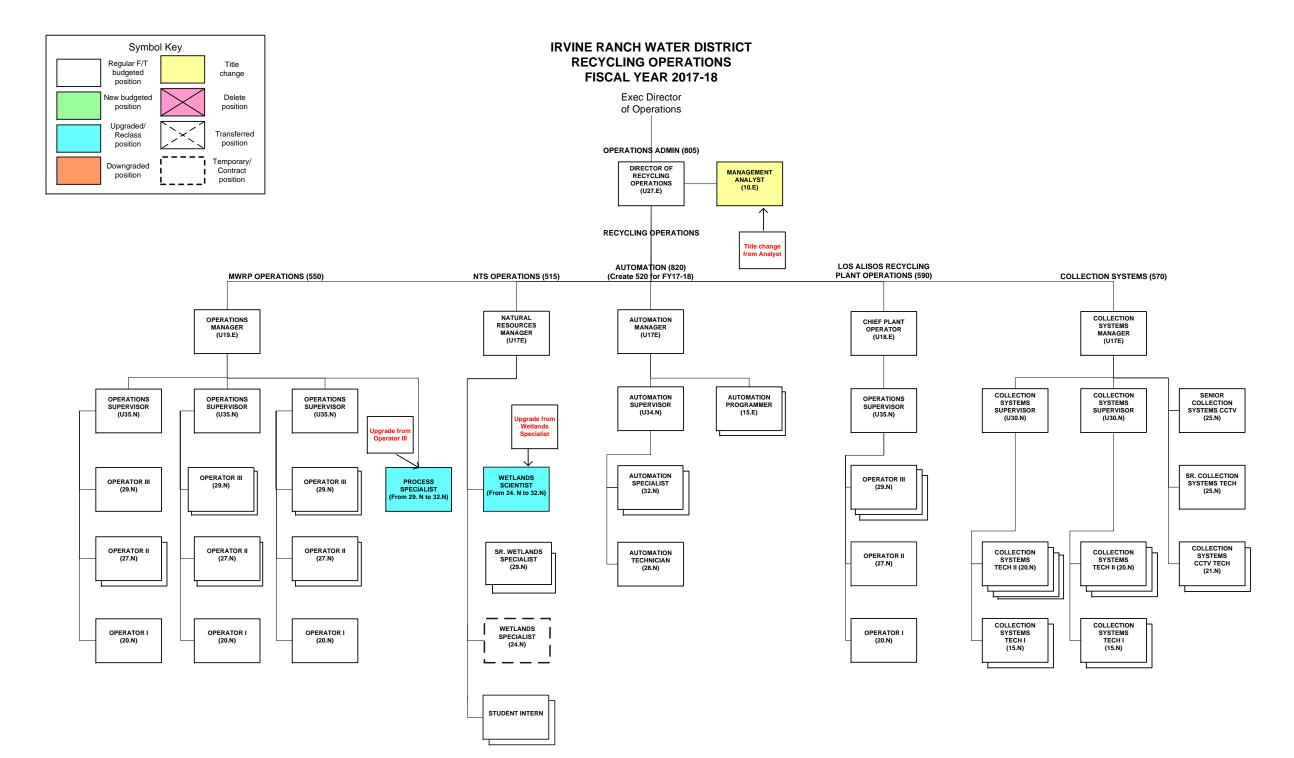


Program Description

The mission of the Recycling Operations Department is to operate the District's resource recovery systems in a regulatory compliant, efficient, and environmentally safe manner that provides the highest level of customer satisfaction. The Recycling Operations Department provides cost-effective, reliable and compliant operation of the District's Sewage Collection Systems, the Michelson Water Recycling Plant (MWRP), the Los Alisos Water Recycling Plant (LAWRP), the Natural Treatment System (NTS), and the Automation Systems.

<u>Major Goals</u>

- Coordinate with Water Operations to optimize production of recycled water and balance with system storage;
- Meet the Department's adopted Operations budget;
- Achieve zero lost time accidents;
- Maintain 100% compliance with all regulatory requirements;
- Refine operational key performance indicators (KPIs) to optimize efficiency and cost effectiveness;
- Transition operational responsibilities for the completed portions of the MWRP Biosolids and Energy Recovery Facilities milestones to Recycling Operations;
- Finalize plan for FOG integration into the Biosolids facility once its facility is online;
- Maintain and develop staff competency through a combination of internal and external training;
- Evaluate and optimize chemical usage for the collection and recycling facilities systems;
- Implement findings from the marketing and distribution of pellets from the MWRP Biosolids Project
- Develop concepts and partnerships relative to implementing a food waste addition/recycling program at the MWRP once the new solids handling facilities are completed;
- Collaborate with Encina Wastewater Authority on lessons learned, O&M, product marketing and distribution, and resource sharing opportunities related to Biosolids;
- Explore participation with other agencies in MWRP Biosolids facilities (bringing in class B solids);
- Evaluate and implement options for cleaning and inspection of large sewer lines within the IRWD service area;
- Continue to work with partners in Newport Bay Executive Committee to develop and implement the elements of the Nitrogen Selenium Management Plan; and
- Complete the upgrade of the Water Operations SCADA.



Recyc	ling Operations	2015-16	2016-17	2016-17	2017-18	
Dept No	o <u>Expense Name</u>	Actual	Actual thru 12/31/16	Orig Budget	Prop Budget	Incr/(Decr)
NTS O	<u>perations</u>					
515	Regular Labor	265,130	129,951	341,600	358,642	17,042
515	Overtime Labor	2,152	700	4,000	6,000	2,000
515	Contract Labor	72,692	29,272	30,000	85,000	55,000
515	Electricity	158,497	63,438	261,200	267,744	6,544
515	Telecommunication	425	1,854	0	3,500	3,500
515	Operating Supplies	18,418	3,550	22,000	14,000	(8,000)
515	Printing	826	81	0	1,000	1,000
515	Postage	228	0	0	0	0
515	Permits, Licenses and Fees	2,633	3,090	1,000	4,000	3,000
515	Equipment Rental	5,714	2,392	7,000	6,000	(1,000)
515	Rep & Maint OCSD & Other	24,059	6,559	24,000	26,000	2,000
515	Rep & Maint IRWD	987,916	563,073	1,043,300	1,460,000	416,700
515	Engineering Fees	43,107	17,515	92,500	192,500	100,000
515	Personnel Training	2,555	314	2,800	4,300	1,500
515	Other Professional Fees	577	0	0	0	0
515	Safety	499	0	0	0	0
515	Other	13,122	475	12,000	12,000	0
Total N	ITS Operations	1,598,550	822,264	1,841,400	2,440,686	599,286

		ing Expense		augeth		17 10	
Recyc <u>Dept N</u>	ling Operations	2015-16 Actual		2016-17 Actual thru 12/31/16	2016-17 Orig Budget	2017-18 Prop Budget	Incr/(Decr)
Automa	ation Department						
520	Regular Labor		0	0	0	657,022	657,022
520	Overtime Labor			0	0	80,500	80,500
520	Operating Supplies			0	0	8,030	8,030
520	Rep & Maint IRWD			0	0	190,600	190,600
520	Personnel Training				0	170	170
520	Other Professional Fees			0	0	120,600	120,600
520	Safety			0	0	3,000	3,000
Total A	Automation Department		0	0	0	1,059,922	1,059,922
			_				

Recycling Operations		2015-16	2016-17	2016-17	2017-18]
Dept N	o Expense Name	Actual	Actual thru 12/31/16	Orig Budget	Prop Budget	Incr/(Decr)
MWRP Operations						
550	Regular Labor	1,058,406	555,191	1,474,375	1,521,968	47,593
550	Overtime Labor	118,493	50,206	108,900	108,900	0
550	Contract Labor	38,783	0	30,000	30,000	0
550	Electricity	2,639,745	1,198,168	3,025,000	3,220,610	195,610
550	Fuel	7,481	3,145	76,400	100,617	24,217
550	Telecommunication	1,512	0	1,800	1,800	0
550	Chemicals	514,339	206,621	796,225	902,116	105,891
550	Operating Supplies	24,907	14,591	74,900	74,900	0
550	Permits, Licenses and Fees	0	0	250	250	0
550	Equipment Rental	0	0	12,000	12,000	0
550	Rep & Maint OCSD & Other	15,277,304	6,585,454	13,244,000	12,744,000	(500,000)
550	Rep & Maint IRWD	839	261	64,000	64,000	0
550	Personnel Training	1,421	0	2,000	4,020	2,020
550	Other Professional Fees	19	0	75,000	75,000	0
550	Safety	226	0	12,000	12,000	0
550	Biosolids Disposals	92,991	49,148	349,200	221,440	(127,760)
Total I	MWRP Operations	19,776,466	8,662,785	19,346,050	19,093,621	(252,429)

Consolidated Operating Expense Budget for FY 2017-18									
Recycling Operations		2015-16	2016-17 Actual thru	2016-17	2017-18 Prop Budget				
Dept No	<u>Expense Name</u>	Actual	12/31/16	Orig Budget	T TOP Dudget	Incr/(Decr)			
Collections Systems									
570	Regular Labor	1,088,119	544,200	1,223,900	1,259,522	35,622			
570	Overtime Labor	134,424	64,709	111,500	148,500	37,000			
570	Electricity	111,202	55,369	113,000	108,929	(4,071)			
570	Telecommunication	17,144	10,172	16,000	20,000	4,000			
570	Chemicals	466,410	217,699	552,000	500,000	(52,000)			
570	Operating Supplies	71,597	23,327	64,000	64,360	360			
570	Rep & Maint IRWD	293,540	117,715	439,800	439,800	0			
570	Personnel Training	50	0	0	4,720	4,720			
570	Other Professional Fees	325	0	80,000	80,000	0			
570	Mileage Reimbursement	0	1,720	0	2,000	2,000			
570	Safety	1,926	0	10,000	10,000	0			
Total Collections Systems		2,184,737	1,034,911	2,610,200	2,637,831	27,631			

Consolidated Operating Expense Budget for FY 2017-18 Recycling Operations 2016-17 2017-18 2015-16 2016-17 Actual thru Prop Budget Actual Orig Budget Dept No Expense Name 12/31/16 Incr/(Decr) LAWRP Operations 590 **Regular Labor** 605,780 273,194 615,050 611,538 (3,512)590 **Overtime Labor** 66,130 26,055 61,100 66,400 5,300 590 Electricity 860,876 358,144 932,150 763,452 (168, 698)Fuel 590 1,009 134 1,000 1,000 0 590 Chemicals 191,769 153,255 194,400 205,500 11,100 590 **Operating Supplies** 10,937 4,078 6,600 6,600 0 590 Office Supplies 471 88 0 0 0 590 Rep & Maint OCSD & Other 174,647 147,875 256,000 256,000 0 590 Rep & Maint IRWD 100,372 36,069 104,000 104,000 0 590 Other Professional Fees 300 300 1,600 940 (660)590 256 1,700 0 Safety 0 1,700 590 **Biosolids Disposals** 20,408 10,100 25,000 25,000 0 **Total LAWRP Operations** 2,032,955 1,009,292 2,198,600 2,042,130 (156, 470)

25,592,708

11,529,252

25,996,250

27,274,190

1,277,940

Irvine Ranch Water District

Total Recycling Operations



MAINTENANCE

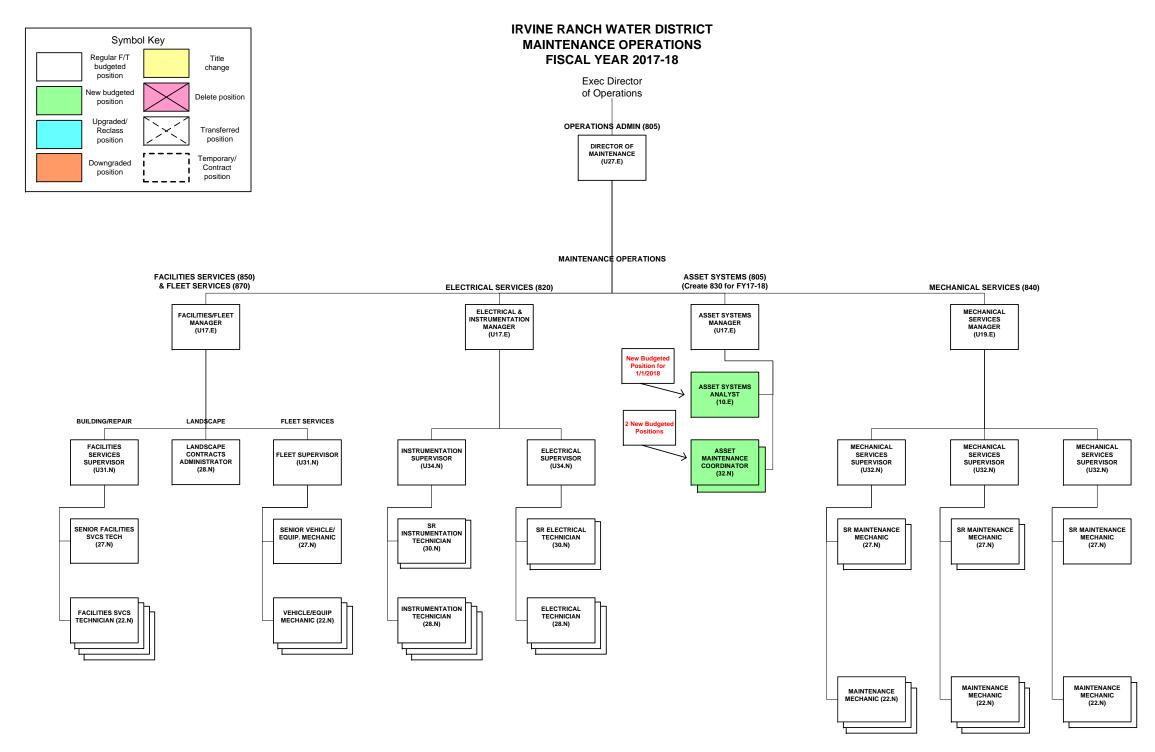
OPERATING BUDGET SUMMARY

Program Description

The mission of Maintenance Operations is to manage the District's assets to ensure optimal life expectancy, reliability, efficiency and safety goals while providing the highest level of customer satisfaction. Maintenance Operations coordinates the maintenance and repair of the District's electrical, mechanical, instrumentation, fleet and facility assets by utilizing a comprehensive enterprise asset management system to ensure safe, reliable, and cost effective operation.

<u>Major Goals</u>

- Complete part one of the IBM Maximo software implementation activities for the Enterprise Asset Management (EAM) system including the replacement of the current computerized maintenance management system (CMMS) with Maximo Asset Management and Maximo Scheduler;
- Complete the asset data collection for the MWRP Biosolids and Energy Recovery Facilities;
- Meet the Department's adopted Maintenance and General Plant budgets;
- Achieve zero lost time accidents;
- Maintain 100% compliance with all regulatory requirements;
- Identify and track operational Key Performance Indicators (KPIs) to optimize efficiency and cost effectiveness;
- Complete the request for proposal (RFP) for the operation and maintenance of the biogas cleaning facilities and microturbines. Secure the services of a contractor to perform these services;
- Develop and implement an efficient comprehensive maintenance plan for the Baker Water Treatment Facility;
- Support the District's battery energy storage systems project through the planning, construction and operational phases;
- Maintain and develop staff competency through a combination of internal and external training;
- Investigate and expand the use of new technology to enhance and increase equipment reliability and staff productivity;
- Support the design and construction of a compressed natural gas (CNG) filling station at the Operations Center to accommodate the District's growing CNG fueled fleet;
- Provide Engineering support for projects including the Biosolids and Energy Recovery Facilities, Newport Coast Lift Station improvements, Operations Center generator, San Diego Creek Pump Station improvements;
- Optimize predictive maintenance measures through pump efficiency testing, lube oil analysis, vibration analysis, ultrasound detection, and infrared thermography program;
- Maintain all District buildings and facilities to ensure longevity to include the installation of a new Operations Center roof; and,
- Perform all required maintenance on schedule to ensure safe and dependable cost effective fleet operation.



Mainter	nance	2015-16	2016-17	2016-17	2017-18	
<u>Dept No</u>	Expense Name	Actual	Actual thru 12/31/16	Orig Budget	Prop Budget	Incr/(Decr)
Electrica	al Services					
820	Regular Labor	1,346,855	715,443	1,768,350	1,202,510	(565,840)
820	Overtime Labor	163,527	74,074	158,700	161,900	3,200
820	Telecommunication	129	0	0	0	0
820	Operating Supplies	110,320	89,832	92,950	105,700	12,750
820	Rep & Maint IRWD	846,830	457,168	909,200	951,600	42,400
820	Personnel Training	145	0	0	0	0
820	Other Professional Fees	616	271	2,800	800	(2,000)
820	Safety	20,686	3,768	16,800	16,800	0
Total El	lectrical Services	2,489,108	1,340,556	2,948,800	2,439,310	(509,490)

Mainte	nance	ſ	2015-16	2016-17 Actual thru	2016-17	2017-18	
Dept No	<u> Expense Name</u>		Actual	12/31/16	Orig Budget	Prop Budget	Incr/(Decr)
Asset S	Systems						
830	Regular Labor				0	321,824	321,824
830	Overtime Labor		0	0	0	6,000	6,000
830	Operating Supplies		0	0	0	9,000	9,000
830	Other Professional Fees		0	0	0	75,000	75,000
830	Safety		0	0	0	1,000	1,000
Total A	sset Systems		0	0	0	412,824	412,824

Consolidated Operating Expense Budget for FY 2017-18							
Mainten Dept No	ance Expense Name	2015-16 Actual	2016-17 Actual thru 12/31/16	2016-17 Orig Budget	2017-18 Prop Budget	Incr/(Decr)	
			12/01/10				
Mechanic	cal Services						
840	Regular Labor	1,098,907	506,024	1,379,100	1,308,552	(70,548)	
840	Overtime Labor	72,816	34,453	99,000	93,600	(5,400)	
840	Contract Labor	43,258	140	0	40,000	40,000	
840	Telecommunication	105	0	0	0	0	
840	Chemicals	919	0	0	0	0	
840	Operating Supplies	64,566	5,897	81,200	35,500	(45,700)	
840	Equipment Rental	0	0	4,000	0	(4,000)	
840	Rep & Maint IRWD	917,160	499,808	1,006,000	910,400	(95,600)	
840	Personnel Training	103	0	0	1,690	1,690	
840	Other Professional Fees	352	0	0	0	0	
840	Safety	1,593	0	6,200	6,200	0	
Total Me	chanical Services	2,199,779	1,046,322	2,575,500	2,395,942	(179,558)	

Irvine Ranch Water District <u>Consolidated Operating Expense Budget for FY 2017-18</u> <u>Maintenance</u> <u>Dept No Expense Name</u> <u>2015-16</u> <u>Actual Dept No Expense Name</u> <u>2015-16</u> <u>2015-16</u> <u>2015-16</u> <u>2015-16</u> <u>2016-17</u> <u>0rig Budget</u> <u>2016-17</u> <u>0rig Budget</u> <u>12/31/16</u>

Dept N	o <u>Expense Name</u>	Actual	12/31/16	Orig Budget	Prop Budget	Incr/(Decr)
Facilitie	es Services					
850	Regular Labor	555,199	255,945	621,700	640,284	18,584
850	Overtime Labor	21,830	13,231	23,400	26,000	2,600
850	Contract Labor	74,031	8,400	25,000	0	(25,000)
850	Electricity	304,661	160,077	390,000	397,924	7,924
850	Fuel	20,544	43,005	30,000	30,000	0
850	Telecommunication	369	120	0	400	400
850	Other Utilities	60,954	33,025	73,400	74,400	1,000
850	Operating Supplies	68,153	38,301	83,900	83,900	0
850	Rep & Maint IRWD	1,638,838	803,181	1,574,900	1,642,100	67,200
850	Personnel Training	2,651	16,086	0	340	340
850	Other Professional Fees	244	0	0	0	0
Total F	acilities Services	2,747,474	1,371,371	2,822,300	2,895,348	73,048

	Consolidated Operating Expense Budget for FY 2017-18							
Mainte		2015-16	2016-17 Actual thru	2016-17	2017-18			
Dept No	<u>o Expense Name</u>	Actual	12/31/16	Orig Budget	Prop Budget	Incr/(Decr)		
Fleet Se	ervices							
870	Regular Labor	374,081	184,590	375,000	387,176	12,176		
870	Overtime Labor	11,247	3,010	10,300	10,300	0		
870	Fuel	443,383	209,429	423,400	450,000	26,600		
870	Other Utilities	54,914	28,563	61,600	61,600	0		
870	Operating Supplies	13,350	1,418	7,800	7,800	0		
870	Permits, Licenses and Fees	2,188	3,200	7,500	8,500	1,000		
870	Equipment Rental	0	399	12,000	8,000	(4,000)		
870	Rep & Maint IRWD	581,841	284,525	499,400	540,400	41,000		
870	Personnel Training			0	1,692	1,692		
870	Mileage Reimbursement	164,267	80,577	132,000	138,000	6,000		
Total F	leet Services	1,645,271	795,711	1,529,000	1,613,468	84,468		
Total I	Maintenance	9,081,632	4,553,960	9,875,600	9,756,892	(118,708)		



RECYCLED WATER DEVELOPMENT

OPERATING BUDGET SUMMARY

Program Description

The Water Resources and Policy Department is responsible for developing and implementing water resource supply and demand management programs to enhance the reliability of water supplies for District customers. The department is also responsible for managing the District's environmental compliance program, regulatory requirements and public affairs.

Recycled Water Development: IRWD is recognized as a national leader in recycled water based in large part on the many years of experience IRWD has with recycled water, the large number of meters served, and groundbreaking projects IRWD has completed. IRWD currently serves more than 5,300 recycled water meters including more than 65 commercial dual-plumbed buildings where recycled water is used for flushing toilets and urinals and more than 610 single-family lots where recycled water is used for irrigating both the front and back yards. The Recycled Water Group continues to pursue additional customers for recycled water in the service area which includes the conversion of dozens of untreated water customers to recycled water. IRWD is also recognized for its support of recycled water through organizations such as WateReuse, a national recycled water advocacy group. IRWD, in concert with WateReuse, is active in state-wide policy, legislation, regulation, and support for other agencies which face challenges as their programs are initiated or are being expanded. IRWD has a lead role in working with other water recycling agencies and the regulatory agencies in Orange County to establish standards for on-going inspection and testing of recycled water use sites. In fiscal year 2016-16, the Recycled Water Group will be conducting studies with key customers to determine the feasibility of using recycled water for industrial applications, expanding the use of recycled water for irrigation by retrofitting potable irrigation areas to recycled water, and using recycled water to irrigate orchards that are more sensitive to some constituents found in recycled water.

<u>Major Goals</u>

RECYCLED WATER DEVELOPMENT

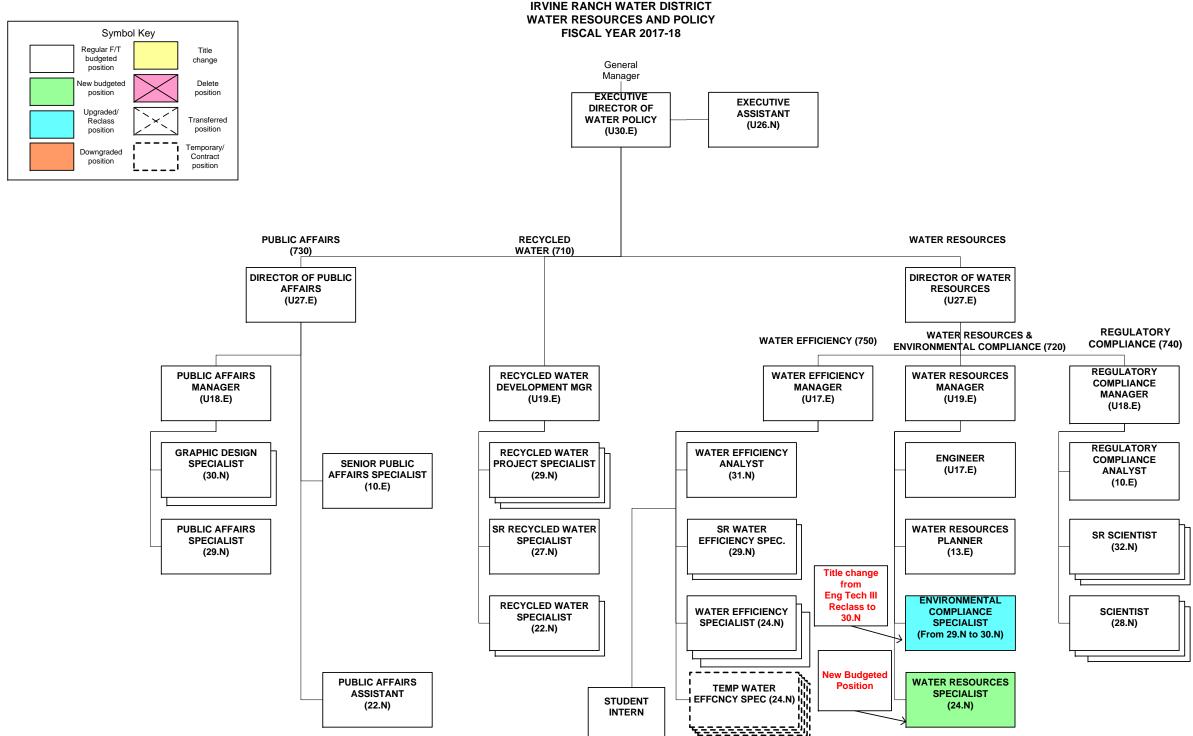
- Convert a minimum of 250 acre-feet of imported water use to recycled water;
- Apply for new *Local Resources Program* funding from MWD which provides a "per-acre foot" financial incentive to increase the use of recycled water. Projects include the North Irvine Lake Pipeline Conversion Project which will conserve approximately 2,500 acre-feet per year and the UCI Central Plant cooling tower project which will conserve 125 acre-feet per year;
- Convert the UCI Central Plant cooling towers to recycled water;
- Assist WateReuse California with its legislative agenda which includes allowing discharge of recycled water from impoundments during storm events;
- Remain active the in Orange County Chapter of WateReuse California;
- Fully develop the Recycled Water Use Site Inspection and Testing Program including at singlefamily lots;



RECYCLED WATER DEVELOPMENT

OPERATING BUDGET SUMMARY

- Work with other stakeholders in Orange County to develop standards for the on-going inspection and testing of recycled water use sites which can be a template used by other agencies throughout the state; and
- Seek opportunities to dual-plumb hotels, condominiums, and apartment properties.



Mater						
vvater	Resources and Policy	2015-16	2016-17 Actual thru	2016-17	2017-18	
Dept No	<u> Expense Name</u>	Actual	12/31/16	Orig Budget	Prop Budget	Incr/(Decr)
<u>Recycle</u>	d Water Development					
710	Regular Labor	1,268,393	625,947	897,840	611,704	(286,136)
710	Overtime Labor	44,696	(850)	0	4,000	4,000
710	Contract Labor	440,840	5,771	97,100	46,000	(51,100)
710	Operating Supplies	128,817	68,899	60,000	30,000	(30,000)
710	Printing	45	143	500	500	0
710	Postage	2,944	910	2,000	2,000	0
710	Permits, Licenses and Fees	38,100	11,060	40,000	75,000	35,000
710	Office Supplies	3,605	1,536	4,000	4,000	0
710	Rep & Maint IRWD	26,186	73	0	0	0
710	Engineering Fees	73,187	33,000	108,000	115,000	7,000
710	Personnel Training	18,015	4,430	16,000	14,000	(2,000)
710	Other Professional Fees	862,443	281,660	576,600	458,600	(118,000)
710	Mileage Reimbursement	16	0	0	0	0
710	Conservation	2,294,006	(10,949)	0	0	0
Total R	ecycled Water Development	5,201,293	1,021,630	1,802,040	1,360,804	(441,236)



WATER RESOURCES AND ENVIRONMENTAL COMPLIANCE

OPERATING BUDGET SUMMARY

Program Description

The Water Resources and Policy Department is responsible for developing and implementing water resource supply and demand management programs to enhance the reliability of water supplies for District customers. The department is also responsible for managing the District's environmental compliance program, regulatory requirements and public affairs.

<u>Water Resources and Environmental Compliance:</u> The Water Resources and Environmental Compliance Department is responsible for the development of water supply programs and banking projects primarily outside of the local Orange County area. These programs and projects are increasing the diversity and reliability of the District's water supplies by securing water supplies from sources outside of Orange County during wet periods and storing them for future use in groundwater banking projects in Kern County. The Department is also responsible for exploring and developing potential local water supply reliability opportunities. The District's efforts in the development of these programs and projects are needed in response to stressors on water supply reliability such as environmental pressures in the Delta, expanding statewide population, climate change, and expanding regulatory requirements.

This department is responsible for the planning and development of the District's water banking programs. In addition, this department is responsible for the negotiation and development of agreements with other agencies and entities throughout the State of California for water transfer and exchanges that facilitate the recharge, storage and recovery of water at the water banking projects. It is also responsible for the negotiation and the development of agreements that facilitate the delivery of water recovered from the water banking projects to IRWD's service area through facilities owned by the California Department of Water Resources, Kern County Water Agency and Metropolitan Water District of Southern California. This department is also responsible for the participation of IRWD-owned lands located in the Palo Verde Irrigation District (PVID) in MWD's existing fallowing program and any new water conservation related programs that MWD and PVID implement in the future.

Other responsibilities of the Water Resources and Environmental Compliance department include managing the District's environmental compliance programs, and overseeing the District's salt management, energy efficiency and renewable energy planning activities. The environmental compliance programs focus on fulfilling the District's compliance requirements for the operation of potable water and wastewater systems operations, facility replacements and the construction of new facilities.



WATER RESOURCES AND ENVIRONMENTAL COMPLIANCE

OPERATING BUDGET SUMMARY

<u>Major Goals</u>

WATER RESOURCES

- Bank 90,000 AF of water for IRWD, develop 70 cfs of extraction and additional recharge and storage capacity as needed for IRWD and its water banking partners;
- Negotiate a MWD Policy for the delivery of MWD system water to IRWD's Kern County Banking Projects;
- Implement long-term unbalanced exchange agreements with Central Coast Water Authority, Carpinteria Valley Water District, Castaic Lake Water Agency and/or Antelope Valley-East Kern Water Agency and others; Renew a multi-year unbalanced exchange among Dudley Ridge Water District, MWD and Kern County Water Agency that facilities exchanges of IRWD's SWP water allotment associated with
- Develop and execute a one-year exchange agreement with Buena Vista Water Storage
- Develop and execute a one-year exchange agreement with Buena Vista Water Storage Agreement for pre-1914 Kern River water to be delivered to the Stockdale Integrated Banking Project;
- Develop a business plan for IRWD's water banking projects and programs;
- Execute long term exchange agreements to facilitate exports of Kern River water to IRWD service area;
- Participate in water conservation programs implemented by MWD and Palo Verde Irrigation District, such as land fallowing, which can make water available for other uses;
- Investigate land fallowing and water transfer opportunities;
- Investigate opportunities to purchase State Water Project Table A entitlement;
- Construct Drought Relief Project recovery and conveyance facilities;
- Increase IRWD's amount of water stored in Southern California; and,
- Identify, evaluate and secure land for the additional third property under the Stockdale Integrated Banking Project for joint use with Rosedale.

ENVIRONMENTAL COMPLIANCE

- Investigate fully developing the District's rights to the use of San Diego Creek flows; Investigate developing a mitigation credit inventory for the District's San Joaquin Marsh; and,
- Fulfill the District's environmental compliance requirements for capital projects, replacements and operations including the development and approval of Mitigated Negative Declarations, Environmental Impact Reports and Notices of Exemption.

ENERGY AND OTHER PLANNING

- Implement recommendations from Embedded Energy Plan;
- Evaluate the impact varying water supplies on maintaining the District's salt balance;
- Update Energy Master Plan;
- Seek grant opportunities for District energy projects;



WATER RESOURCES AND ENVIRONMENTAL COMPLIANCE

OPERATING BUDGET SUMMARY

- Participate in SCE's Direct Access Program; and,
- Maximize participation in the Preferred Resources Program.

Water	Resources and Policy		2016			2017-18	
Dept N	o Expense Name	2015-16 Actual	Actual 12/31		2016-17 Orig Budget	Prop Budget	Incr/(Decr)
Water	Resources and Environmental Compliance						
720	Regular Labor	592,066	292	,424	603,590	992,638	389,048
720	Overtime Labor	191		65	800	400	(400)
720	Contract Labor	6,361	41	,008	23,290	0	(23,290)
720	Electricity	21,851		0	8,820	8,820	0
720	Permits, Licenses and Fees	84,440	215	,141	263,500	732,000	468,500
720	Office Supplies	198	3	0	0	0	0
720	Rep & Maint IRWD	223,042	142	,409	368,500	608,900	240,400
720	Engineering Fees	890)	0	0	0	0
720	Personnel Training	3,671		969	3,000	0	(3,000)
720	Other Professional Fees	16,33	49	,448	26,100	56,000	29,900
Total \	Nater Resources and Environmental Compliance	e 949,04 ²	741	,464	1,297,600	2,398,758	1,101,158



PUBLIC AFFAIRS

OPERATING BUDGET SUMMARY

Program Description

The Water Resources and Policy Department is responsible for developing and implementing water resource supply and demand management programs to enhance the reliability of water supplies for District customers. The department is also responsible for managing the District's environmental compliance program, regulatory requirements and public affairs.

PUBLIC AFFAIRS:

The Public Affairs Department is responsible for communicating accurate and timely information about Irvine Ranch Water District services, projects, activities and programs. The department uses multiple media platforms, including print, personal contact, education programs, publications, tours, as well as electronic and social media outlets. The IRWD communication program serves the District and our customers by:

- Creating and maintaining credibility and public trust;
- Increasing customer awareness of the services we provide ;
- Promoting the District's value, activities and events of significance;
- Ensuring that accurate and timely information is conveyed to the public regarding incidents; and issues of a controversial and/or sensitive nature; and
- Promoting transparency and easy to access information.

Major Goals

WATER EFFICIENCY OUTREACH

- Educate customers on efficient water use practices using multiple outreach platforms including resident tours of IRWD facilities, open houses, print, electronic media, and the internet;
- Educate customers about reducing outdoor water use with the RightScape program;
- Provide students in the IRWD service area with learning opportunities regarding water supply, water reliability, tap water and water use efficiency programs. Promote water education programs to schools in the IRWD service area; and
- Develop and implement next phase of customer drought outreach program.

COMMUNITY OUTREACH AND MEDIA PROGRAMS

- Refine, update and create effective multi-pronged social media outreach programs aimed at providing extended information channels for IRWD customers, the media, business partners, IRWD employees and other government entities;
- Develop and implement tap water outreach program;
- Enhance communications with customers through a targeted media outreach and public communications program including consistent and timely updates for construction and maintenance projects; and
- Provide enhanced customer outreach initiatives based on customer feedback programs.



PUBLIC AFFAIRS

OPERATING BUDGET SUMMARY

BUSINESS OUTREACH PROGRAM

• Develop strong working relationships with the business community by hosting a series of meetings for area businesses and those who are interested in working with IRWD.

	consolidated operating Expense budget for 11 2017-10							
Wate Dept	er Resources and Policy No Expense Name No Expense Name	2015-16 Actual	2016-17 Actual thru	2016-17 Orig Budget	2017-18 Prop Budget	Incr/(Decr)		
Dept		/ lotual	12/31/16	Cing Dudger				
Public	<u>> Affairs</u>							
730	Regular Labor	0	267,138	681,500	681,630	130		
730	Overtime Labor	31,212	12,651	27,000	33,000	6,000		
730	Contract Labor	63,705	0	0	0	0		
730	Operating Supplies	16	0	700	700	0		
730	Printing	44,784	21,671	62,800	78,800	16,000		
730	Postage	0	45	200	200	0		
730	Office Supplies	3,341	974	6,000	6,000	0		
730	Personnel Training	5,894	1,071	12,400	11,400	(1,000)		
730	Other Professional Fees	1,319,826	199,062	1,599,800	1,402,300	(197,500)		
730	Mileage Reimbursement	58	0	0	0	0		
Total	Public Affairs	1,468,836	502,612	2,390,400	2,214,030	(176,370)		



OPERATING BUDGET SUMMARY

Program Description

The Water Resources and Policy Department is responsible for developing and implementing water resource supply and demand management programs to enhance the reliability of water supplies for District customers. The department is also responsible for managing the District's environmental compliance program, regulatory requirements and public affairs.

<u>Regulatory Compliance:</u> The Regulatory Compliance group plans and manages District-wide programs to ensure the District complies with all environmental regulations governing water, sewage and groundwater discharges. This includes the collection of all required samples of water, sewage and recycled water from distribution systems, treatment facilities, storage reservoirs, wetland operations and customer facilities to ensure quality services and products are served to our customers. Regulatory Compliance also responds to customer service issues and concerns regarding water quality.

In addition to water-related programs, Regulatory Compliance staff manages other regulatory compliance programs such as Hazardous Waste, Underground Storage Tanks, Aboveground Petroleum Storage Tanks, Universal Waste, Biosolids Compliance and the Air Quality Program, including MWRP's Title V Permit. The regulatory mandated Fats, Oils and Grease (FOG) Program that requires the District to control FOG from entering its collections system is also managed by Regulatory Compliance staff. The FOG program consists of permitting, plan checks, inspections and enforcement of Food Service Establishments (FSE) in the District's service area. Regulatory Compliance participates with the Orange County Sanitation District and South Orange County Wastewater Authority to co-manage the implementation of the District's Industrial Pretreatment Program. Regulatory Compliance is an active participant in representing the District at the Southern California Alliance of Publicly Owned Treatment Works (SCAP) and the California Association of Sanitation Agencies Regulatory Work Group (CASA RWG) Committee meetings for Air and Water Issues.

Major Goals

REGULATORY COMPLIANCE:

- Ensure the District operates in full compliance with all applicable federal, state and local environmental, water and air quality laws and regulations;
- Respond to Water Quality Customer Contacts and investigate the customer's concern;
- Determine required monitoring programs to address all regulatory requirements for potable, sewage and recycled water;
- Coordinate with other agencies with respect to Industrial Waste Pretreatment Programs and other projects;
- Research and provide recommendations for an IRWD implemented Industrial Waste Pretreatment Program;



REGULATORY COMPLIANCE

OPERATING BUDGET SUMMARY

- Evaluate requirements and options for long-term operation of the Fats, Oils and Grease (FOG) Program;
- Plan, organize and supervise the work of the Compliance Monitoring Group;
- Collect potable system distribution and storage samples to comply with the Department of Drinking Water (DDW) monitoring plan and to proactively identify any developing quality issues in the system;
- Implement and manage the District's School Lead Sampling Program;
- Collect MWRP and LAWRP samples to assure proper operation of the treatment facilities and compliance with each facilities' NPDES permit;
- Assist and provide resources to other departments with environmental, water and air permitting issues;
- Ensure compliance with all non-major and Title V air permit requirements for testing and reporting;
- Participate in industry stakeholder groups for air, water and biosolids regulatory issues;
- Prepare and submit new and renewal permit applications for routine activities, equipment and projects; and
- Assist in the development of environmental quality projects and coordinate research activities.

Wate	r Resources and Policy	2015-16	2016-17	2016-17	2017-18	
<u>Dept</u>	No Expense Name	Actual	Actual thru 12/31/16	Orig Budget	Prop Budget	Incr/(Decr)
Regu	atory Compliance					
740	Regular Labor	0	342,367	694,485	730,756	36,271
740	Overtime Labor	52,723	29,769	76,770	73,960	(2,810)
740	Contract Labor	0	15,946	0	14,500	14,500
740	Operating Supplies	55,585	32,082	61,100	59,400	(1,700)
740	Postage	109	1,326	800	800	0
740	Permits, Licenses and Fees	366,160	400,207	504,245	523,245	19,000
740	Office Supplies	97	372	800	800	0
740	Rep & Maint OCSD & Other	2,049	0	2,000	2,000	0
740	Rep & Maint IRWD	201,442	110,532	256,500	258,000	1,500
740	Engineering Fees	99,330	52,998	162,300	262,200	99,900
740	Personnel Training	8,145	1,464	10,000	9,400	(600)
740	Other Professional Fees	1,366	625	2,400	2,400	0
740	Safety	0	0	2,000	2,000	0
Total	Regulatory Compliance	787,006	987,688	1,773,400	1,939,461	166,061



WATER EFFICIENCY

OPERATING BUDGET SUMMARY

Program Description

The Water Resources and Policy Department is responsible for developing and implementing water resource supply and demand management programs to enhance the reliability of water supplies for District customers. The department is also responsible for managing the District's environmental compliance programs and regulatory requirements and public affairs.

<u>Water Efficiency</u>: Demand management programs directly offset the need for developing additional water supplies and are a critical element in meeting the District's water resources/reliability objectives. IRWD has provided industry leadership through the development of innovative and aggressive demand management programs focusing on water use efficiency and sewage resource recycling. An updated Water Use Efficiency Plan was adopted in December 2013. The focus was shifted beginning in fiscal year 2015-16 in response to a state mandated conservation target in response to the statewide drought. As a result of significantly improved hydrologic conditions, staff anticipates transitioning back to implementing the District's long-term water efficiency programs. Water efficiency programs including the outdoor efficiency RightScape program, new data reporting technologies to engage customers, tactical incentives and participation in innovative pilots and research that maintain IRWD's leadership position are incorporated into the fiscal year 2017-18 budget. IRWD will continue to be engaged in the development and implementation of local, regional, state-wide and national water efficiency and demand management policies.

Major Goals

WATER EFFICIENCY

- Assist IRWD customers in meeting state mandated water efficiency goals through ongoing implementation of enhanced outreach and cost-effective demand management programs;
- Develop partnerships with private and public entities to leverage the effectiveness and reach of water efficiency programs;
- Research and implement, as appropriate, new technologies and innovative programs to assist customers with improving their water use efficiency with a special emphasis on the RightScape outdoor conservation program;
- Continue to partner with commercial, industrial and institutional customers to implement costeffective water use efficiency programs;
- Continue to support and expand enhanced customer engagement and reporting as a tool to motivate additional water use efficiency;
- Continue to support and expand educational programs for the professional landscape industry; Implement the use of enhanced GIS data to improve customer allocation-setting, outreach and programs targeted toward outdoor water use;
- Actively participate in statewide policy discussions addressing the water-energy nexus;



WATER EFFICIENCY

OPERATING BUDGET SUMMARY

- Actively engage in discussions with the State Water Resources Control Board, the Department
 of Water Resources and other stakeholders on implementation of state's Long Term
 Conservation Framework for efficient water use that balances local conditions and supplies,
 recycled water, prior conservation, growth and other equity adjustments;
- Establish the appropriate metrics and quantify water efficiency targets; and,
- Evaluate water use efficiency programs and Water Use Efficiency Plan.

Water Dept N	Resources and Policy <u>o Expense Name</u>		2015-16 Actual	2016-17 Actual thru 12/31/16	2016-17 Orig Budget	2017-18 Prop Budget	Incr/(Decr)	
				12/01/10				
Water I	Efficiency							
750	Regular Labor		0	0	474,200	542,316	68,116	
750	Overtime Labor		0	8,573	36,000	16,000	(20,000)	
750	Contract Labor		0	135,530	128,560	70,000	(58,560)	
750	Operating Supplies		0	271	5,000	2,500	(2,500)	
750	Office Supplies		0	390	0	0	0	
750	Rep & Maint IRWD		0	2,884	30,000	30,000	0	
750	Personnel Training		0	13,644	16,000	17,500	1,500	
750	Other Professional Fees		0	70,989	288,000	238,000	(50,000)	
750	Conservation		0	(633,607)	2,964,500	2,012,000	(952,500)	
Total V	Nater Efficiency		0	(401,326)	3,942,260	2,928,316	(1,013,944)	
Total	Water Resources and Policy		8,406,176	2,852,068	11,205,700	10,841,369	(364,331)	
GRAN	D TOTAL	12	21,711,607	63,691,613	150,341,200	153,160,718	2,819,518	



GENERAL PLANT

SUMMARY*

	F	Fiscal Year 2017-18		Fiscal Year 2016-17		ncrease Jecrease)	% Inc/(Dec)
Information Systems	\$	681,800	\$	696,700	\$	(14,900)	-2.14%
Transportation Equipment		580,000		563,000		17,000	3.02%
Laboratory Equipment		453,060		280,000		173,060	61.81%
Office Furniture and Equipment				119,500		(119,500)	-100.00%
Equipment		587,100		3,847,900	((3,260,800)	-84.74%
Structures/Improvements- Sand Canyon.MWRP		210,000		72,500		137,500	189.66%
Sub-Total	\$	2,511,960	\$	5,579,600	(\$	3,067,640)	-122.12%
Less: Vehicle Salvage Value		(22,000)		(23,500)		1,500	-
Total General Plant	\$	2,489,960	\$	5,556,100	\$ ((3,066,140)	-123.14%

Fiscal Year 2017-18

Funded by User Charges	\$1,627,910	65.38%
Funded by Capital Funds	655,300	26.32%
Funded by Overallocation Rev	206,750	8.30%
Total Fiscal Year 2017-18	\$2,489,960	100.00%
Fiscal Year 2016-17		
Funded by User Charges	\$ 4,466,200	80.38%
Funded by Capital Funds	1,009,900	18.18%
Funded by Overallocation Rev	80,000	1.44%
Total Fiscal Year 2016-17	\$5,556,100	100.00%

* General Plant is included in the Capital Budget beginning FY 2016-17. The asset listing detail is included in the Capital Budget book. Staff will continue to include a summary that identifies the funding source in the Operating Budget.



GENERAL PLANT

ANALYSIS

Description	Administratio		Finance & dministrative Services	0	eering anning	Operations	Water Policy	Total
Information Systems and Technology	\$	- \$	624,800	\$	-	\$ 57,000	\$-	\$ 681,800
Laboratory Equipment						78,000	375,060	453,060
Other General Plant								-
Office Furniture								-
Work Class Equipment						587,100		587,100
Transportation						580,000		580,000
Structures/Improvements - Sand Canyon/MWRP						210,000		210,000
Subtotal	\$	- \$	624,800	\$	-	\$ 1,512,100	\$ 375,060	\$ 2,511,960
Less Vehicle Salvage Value			-		-	(22,000)		(22,000)
Total Fiscal Year 2017-18	\$	- \$	624,800	\$	-	\$ 1,490,100	\$ 375,060	\$ 2,489,960
Total Fiscal Year 2016-17			696,700		-	4,635,400	224,000	5,556,100
Increase/(Decrease)	\$	- \$	6 (71,900)	\$	-	\$ (3,145,300)	\$ 151,060	\$ (3,066,140)



CONSOLIDATED

GENERAL PLANT BUDGET

	TASK	Item Description	Quantity	Price		roposed 2017-18
Denar	tment:	INFORMATION SERVICES				
250	8030.250.1	iPad Replacement	25	\$ 792	\$	19,800
250	8030.250.2	iPads - Water Use Efficiency Department	5	800	•	4,000
250	8031.250.1	Network Disk Storage Expansion and Replacement	1	245,000		245,000
250	8031.250.2	Audio Visual Equipment - OPS Center Biosolids Conference Room	1	6,000		6,000
250	8031.250.3	Server Replacement - Automation Department	1	22,000		22,000
250	8031.250.4	Debt and Investment Management Software	1	65,000		65,000
250	8041.250.1	PC Replacement	77	1,818		140,000
250	8041.250.2	Laptop Computer Replacement	19	2,447		46,500
250	8041.250.3	Tablet Computer Replacement	6	2,083		12,500
250	8041.250.4	Tablet Computers - Automation Department	6	3,167		19,000
250	8041.250.5	Tablet Computers - Biosolids Operations Department	7	3,143		22,000
250	8041.250.6	PC Replacement - Automation Department	7	929		6,500
250	8041.250.7	Tablet Computers - Water Quality Department	8	2,063		16,500
Sub-	Total				\$	624,800
Denar	tment:	NTS OPERATIONS				
515	8036.515.1	(3) Solar Mixers	3	\$ 26,000	\$	78,000
Sub-			Ū.	ф <u>_</u> 0,000	\$	78,000
Donor	tmont.	AUTOMATION DEPARTMENT				
Depar 520	t ment: 8033.520.1	(7) SCADA Desktop Computers-MWRP SCADA System Operation	7	\$ 1,000	\$	7,000
520 520	8033.520.2	(2) Dell Computer Servers-SCADA System	2	25,000	Ψ	50,000
Sub-			2	20,000	\$	57,000
-	<i>tment:</i>	WATER QUALITY	1	¢45.000	¢	45 000
600 600	8031.600.1 8031.600.1	Misc. Laboratory Equipment for Unplanned Projects and Regulatory Laboratory Equipment for Biosolids and Energy Recovery Project.	1	\$45,000 \$25,000	\$ ¢	45,000 25,000
600	8031.800.1	Laboratory Equipment for Biosonius and Energy Recovery Project.	I	φ25,000	\$	25,000
600	8036.600.1	Laboratory Instrumentation for Future Biosolids and Energy Recovery Project.	1	\$55,000	\$	55,000
600	8036.600.2	Existing Laboratory Equipment Replacement	1	\$162,000	\$	162,000
600	8036.600.2	Laboratory Recirculating Deionized Water System	1	\$44,000	\$	44,000
Sub-	Total				\$	331,000
Depar	tment:	REGULARTORY COMPLIANCE				
740	8031.740.1	Multi parameter water quality monitoring sondes for receiving water	1	\$ 23,060	\$	23,060
740	8031.740.2	Sigma automated samper used for sampling of LAWRP regulatory	1	\$ 8,000	\$	8,000
740	8031.740.3	Sigma automated samper used for sampling of MWRP regulatory	1	\$ 8,000	\$	8,000
740	8031.740.4	Rehabilitation/Replace of regulatory compliance sampling equipment	1	\$ 5,000	\$	5,000
Sub-	Total				\$	44,060
Depar	tment:	MECHANICAL SERVICES				
840	8030.840.1	Vibexpert II - 2 channel system (part# VIB 5.310-2)	1	\$ 20,000	\$	20,000
Sub-	Total				\$	20,000



CONSOLIDATED

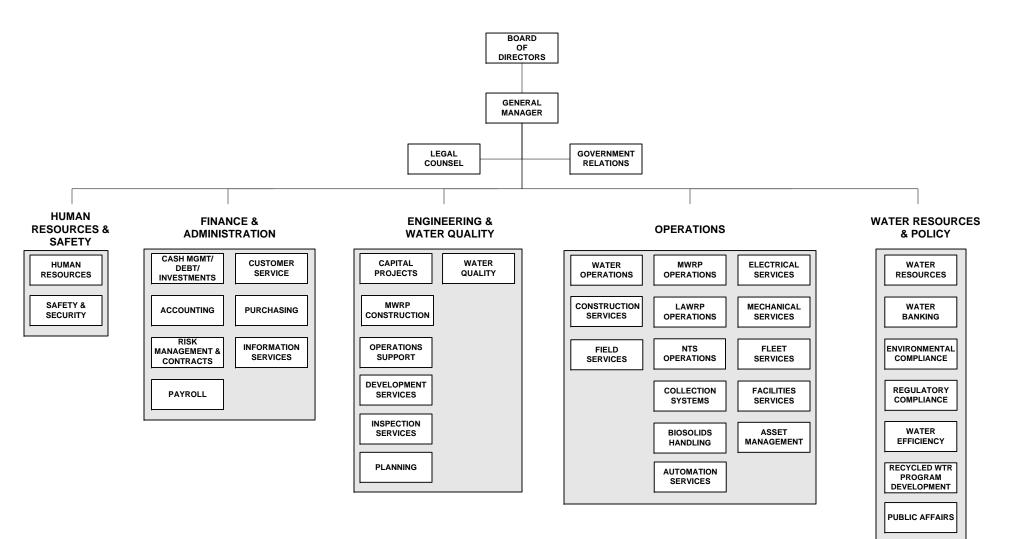
GENERAL PLANT BUDGET

					Proposed
	TASK	Item Description	Quantity	Price	2017-18
Depar	tment:	FACILITIES SERVICES			
850	8037.850.1	Michelson Operations Center Computer Room HVAC	1	\$ 185,000	\$ 185,000
850	8037.850.2	Sand Canyon HQ Central Plant HVAC Controller	1	25,000	25,000
Sub-	Total				\$ 210,000
Depar	tment:	FLEET SERVICES			
870	8037.870.1	Electric Cart (Warehouse)	1	\$ 10,500	\$ 10,500
870	8036.870.1	Boat, Controls, Engine, and Trailer	1	\$ 14,600	\$ 14,600
870	8036.870.2	(2) Amphibious ATV's and Storage Containers	1	\$ 51,500	\$ 51,500
870	8036.870.3	Forklift, Electric	1	\$ 38,400	\$ 38,400
870	8036.870.4	Utility Cart, Electric	1	\$ 13,500	\$ 13,500
870	8036.870.5	Scissor Lift, Electric	1	\$ 32,100	\$ 32,100
870	8038.870.1	Backhoe Loader	1	\$ 130,000	\$ 130,000
870	8038.870.2	CCTV Inspection Vehicle	1	\$ 199,500	\$ 199,500
870	8038.870.3	24K LB. Boom Crane (Crane Truck)	1	\$ 290,000	\$ 290,000
870	8055.870.1	Light Duty Pickup, 2WD	1	\$ 27,500	\$ 27,500
870	8055.870.10	Light Duty SUV, 2WD	1	\$ 27,000	\$ 27,000
870	8055.870.11	Medium Duty Pickup 2WD, DRW	1	\$ 37,000	\$ 37,000
870	8055.870.2	Medium Duty Pickup, 4WD w/utility bed	1	\$ 38,300	\$ 38,300
870	8055.870.3	Medium Duty Pickup, 2WD	1	\$ 27,500	\$ 27,500
870	8055.870.4	Medium Pickup, 4WD	1	\$ 31,400	\$ 31,400
870	8055.870.5	Medium Pickup, 4WD	1	\$ 31,400	\$ 31,400
870	8055.870.5	Medium Pickup, 4WD	1	\$ 31,400	\$ 31,400
870	8055.870.5	Medium Pickup, 4WD	1	\$ 31,400	\$ 31,400
870	8055.870.6	Light Duty Pickup, 2WD	1	\$ 27,500	\$ 27,500
870	8055.870.7	Light Duty SUV, 2WD	1	\$ 27,000	\$ 27,000
870	8055.870.8	Medium Duty Pickup, 2WD	1	\$ 29,600	\$ 29,600
Sub-	Total				\$1,147,100

Total General Plant

\$2,511,960

Irvine Ranch Water District Organizational Chart (By Function) Fiscal Year 2017-18





POSITIONS BY COST CENTER

THREE YEAR PERSONNEL COMPARISON

	Authorized Positions						
Department	2015-16		2016-1	17	2017-1	8	
Administration							
Number of Positions	14.0		15.0		15.0		
% change from prior year	27.3	%	7.1	%	0.0	%	
Finance and Administrative Services							
Number of Positions	75.0		80.0		81.0		
% change from prior year	5.6	%	6.7	%	1.3	%	
Engineering							
Number of Positions	40.0		42.0		44.0		
% change from prior year	5.3	%	5.0	%	4.8	%	
Water Quality							
Number of Positions	20.0		20.0		20.0		
% change from prior year	(28.6)	%	0.0	%	0.0	%	
Water Policy							
Number of Positions	34.0		36.0		37.0		
% change from prior year	25.9	%	5.9	%	2.8	%	
Water Operations							
Number of Positions	71.0		73.0		77.0		*
% change from prior year	1.4	%	2.8	%	5.5	%	
Recycling Operations							
Number of Positions	48.0		50.0		55.0		
% change from prior year	11.6	%	4.2	%	10.0	%	
Maintenance							
Number of Positions	50.0		52.0		48.0		**
% change from prior year	4.2	%	4.0	%	(7.7)	%	
Total Number of Positions	352.0		368.0		377.0		
Number of Changed Positions	16.0		16.0	-	9.0		
% Change From Prior Year	4.8	%	4.5	%	2.4	%	

* Operations Administration is part of Water Operations.

** For FY 2017-18, one position is budgeted to start January 2018.



SALARIES AND WAGES

SUMMARY OF SALARIES AND WAGES

(in thousands)

	Total	Administration	Finance & Administrative Services	Engineering	Water Quality	Water Policy	Water Operations	Recycling Operations	Maintenance
Current Authorized:									
Gross Pay	\$30,778	\$1,613	\$6,275	\$4,353	\$1,690	\$3,338	\$5,770	\$4,242	\$3,498
Annual Increase	1,354	69	280	\$193	\$72	\$154	\$266	\$167	\$153
Sub-Total Regular Salaries & Wages	32,132	1,682	6,555	4,546	1,762	3,492	6,037	4,409	3,651
New Positions: Gross Pay	723	0	109	\$166	\$0	\$68	\$171	\$0	\$210
Total Regular Salaries & Wages	32,855	1,682	6,663	4,712	1,762	3,559	6,208	4,409	3,860
Insurance and Benefits	7,768	398	1,575	1,114	417	841	1,468	1,042	913
Employment Tax & PERS Contributions	9,598	491	1,947	1,377	515	1,040	1,813	1,288	1,128
Total Regular Salaries & Wages, health Insurance and employment taxes	\$50,221	\$2,571	\$10,185	\$7,203	\$2,694	\$5,440	\$9,489	\$6,739	\$5,901
Employee Count:	377	15	81	44	20	37	77	55	48



BENEFITS AND EMPLOYMENT TAX

HEALTH INSURANCE AND EMPLOYER CONTRIBUTIONS

(in thousands)	FY 2016-17	FY 2017-18	Change
Insurance and Benefits			
Health Ins Actives	\$5,019	\$5,220	\$201
Dental Premiums	419	421	2
Wrkrs Comp Premiums	708	660	(48)
Wrkrs Comp Paid Claims	758	612	(146)
Life Ins Actives	185	150	(35)
LT Disability Premiums	104	103	(1)
Medical Premiums - Retirees	123	115	(8)
Vision Benefit Premiums	80	85	5
RHCAP Payments - OPEB	360	325	(35)
Life Ins Retirees	33	14	(19)
Other	54	63	9
	\$7,843	\$7,768	(\$75)
Employment Tax and PERS			
PERS Employer Portion	\$6,033	\$6,340	\$307
PERS In Excess Of ARC	1,781	1,872	91
401A Employer Match Portion	734	734	0
401A Employer Direct Portion	60	126	66
Medicare Tax	437	476	39
St Unemployment Tax	50	50	0
	\$9,095	\$9,598	\$503
Total Insurance, Benefits, and Taxes	\$16,938	\$17,366	\$428

FY 2017/18 Budget Summary of Proposed Budgeted Personnel Changes

	Proposed Changes to Existing Budgeted Positions							
		Current	Proposed		Proposed	Salary		
Dept	Job Title	Sal Grade	Action	Proposed Job Title	Sal Grade	Costs		
210	Treasury Analyst	31.N	Reclass 1 Position	Treasury Analyst	12.E	\$4,500		
210	Senior Accountant	U11.E	Reclass 3 Positions	Accounting Supervisor	U13.E	\$12,000		
300	Construction Inspector III	31.N	Title Change 2 positions	Senior Construction Inspector	31.N	\$C		
300	Construction Inspector II	28.N	Title Change 3 positions	Construction Inspector	28.N	\$C		
300	Development Services Specialist	15.N	Reclass 2 Positions	Development Services Specialist	19.N	\$8,100		
300	Engineering Technician III	29.N	Downgrade 1 Position	Development Services Specialist	19.N	-\$19,200		
515	Wetlands Specialist	24.N	Upgrade 1 Position	Wetlands Scientist	32.N	\$8,040		
550	Operator III	29.N	Upgrade 1 Position	Process Specialist	32.N	\$3,600		
720	Engineering Technician III	29.N	Upgrade 1 Position	Environmental Compliance Specialist	30.N	\$900		
805	Analyst	10.E	Title Change 2 positions	Management Analyst	10.E	\$0		
					Subtotal	<u>\$17,940</u>		

	Proposed Deleted Positions							
			Salary					
Dept	Job Title	Sal Grade	Costs					
220	Mail Coordinator	6.N	-\$42,000					
		Subtotal	-\$42,000					

Proposed New Positions						
Dept	Job Title	Sal Grade	Salary Costs			
220	Customer Service Field Technician	16.N	\$49,200			
250	Senior Applications Analyst	U18.E	\$109,200			
300	Construction Inspection Supervisor	U34.N	\$88,800			
300	Construction Inspector	28.N	\$74,400			
420	Operations Supervisor	U35.N	\$91,200			
420	Operator III	29.N	\$76,800			
830	Asset Maintenance Coordinator	32.N	\$84,000			
830	Asset Maintenance Coordinator	32.N	\$84,000			
830	Asset Systems Analyst	10.E	\$41,400			
720	Water Resources Specialist	24.N	\$66,000			
		Subtotal	\$765,000			

To be filled 1/2018

<u>\$740,940</u>



PROPOSED LABOR CHANGES

Proposed Personnel Budget Changes Reflected in the FY 2017/18 Operating Budget

<u>Title and Salary Grade Changes for Existing Positions/Job Titles:</u> *Finance (210):*

Treasury Analyst (From Salary Grade 31.N to Salary Grade 12.E) This reclass is being requested to more properly reflect the increased duties and new responsibilities of this position.

Senior Accountant (Salary Grade U11.E) (3 positions) \implies Accounting Supervisor (Salary Grade U13.E)

This position upgrade is being requested to more properly reflect the higher level duties and responsibilities of the position.

Engineering (300):

Construction Inspector III (Salary Grade 31.N) (2 positions) \implies Senior Construction Inspector (Salary Grade 31.N)

This title change is being requested to more properly reflect the specific duties and responsibilities of the position.

Construction Inspector II (Salary Grade 28.N) (3 positions) — Construction Inspector (Salary Grade 28.N)

This title change is being requested to more properly reflect the specific duties and responsibilities of the position.

Development Services Specialist (From Salary Grade 15.N to Salary Grade 19.N) (2 positions)

This position reclass is being requested to more properly reflect the specific duties and responsibilities of the position.

Engineering Technician III (Salary Grade 29.N) → Development Services Specialist (Salary Grade 19.N)

This position downgrade is being requested to more properly reflect the specific duties and responsibilities of this position.





PROPOSED LABOR CHANGES

Natural Treatment Systems (515):

Wetlands Specialist (Salary Grade 24.N) \implies Wetlands Scientist (Salary Grade 32.N) This position upgrade is being requested to more properly reflect the higher level duties and responsibilities of this position.

MWRP Operations (550):

Operator III (Salary Grade 29.N) \implies Process Specialist (Salary Grade 32.N) This position upgrade is being requested to more properly reflect the higher level duties and responsibilities of this position.

Water Resources and Policy (720):

Engineering Technician III (Salary Grade 29.N) — Environmental Compliance Specialist (Salary Grade 30.N)

This position upgrade and title change is being requested to more properly reflect the specific duties and responsibilities of this position.

Operations Administration (805):

Analyst (Salary Grade 10.E) \implies Management Analyst (Salary Grade 10.E) This title change is being requested to more properly reflect the specific duties and responsibilities of the position.

Eliminated Positions:

Mailroom Coordinator (Salary Grade 6.N) (one position) – This position is being eliminated due to increased efficiency in current processes and cross-training of current customer service staff.

New Positions:

Customer Service (220):

Customer Service Field Technician (Salary Grade 16.N) – one position This position is required to due to increased workload in the customer service department resulting from increased development. This position is currently staffed by temporary labor.

Information Services (250):

Senior Applications Analyst (Salary Grade 15.N) – one position This position is required to support the high level of complexity in the District's tier one Oracle Enterprise Applications. This position is currently filled by contract labor.



PROPOSED LABOR CHANGES

Engineering (300):

Construction Inspection Supervisor (Salary Grade U34.N) – one position This position is required due to an increase in workload in the inspection services group as a result of an increase in active construction projects.

Construction Inspector (Salary Grade 28.N) - one position This position is required due to an increase in workload in the inspection services group as a result of an increase in active construction projects.

Water Operations (420):

Operations Supervisor (Salary Grade U35.N) – one position This position is required to provide a high level of on-site monitoring on a daily basis to maintain uninterrupted water production at the Baker Water Treatment Plant.

Operator III (Salary Grade 29.N) - one position

This position is required to manage the increased workload in Water Operations as a result of the growth and complexity of IRWD's water system assets.

Water Resources and Policy (720):

Water Resources Specialist (Salary Grade 24.N) – one position This position is required due to the increased workload in water resources as a result of IRWD's supply reliability program which has significantly expanded over the past year.

Asset Systems (830):

Asset Maintenance Coordinator (Salary Grade 32.N) – two positions These positions are required to manage the District's new Enterprise Asset Management (EAM) program and the implementation of it's software program including the database and for planning and scheduling predictive, reactive, and preventive maintenance activities.

Asset Systems Analyst (Salary Grade 10.E) – one position

This position is required to manage the District's new Enterprise Asset Management (EAM) program and the implementation of it's software program including data management and report generation.

Exhibit "B"



Irvine Ranch Water District Notice of Proposed Water and Sewer Rate Change

Background

The Irvine Ranch Water District is a public agency that provides water and sewer service. Our rates are based on the actual cost to provide these services and are set each year during the annual budget process. The budget is adopted by the Board of Directors and goes into effect on July 1. A critical IRWD business objective is to keep costs, and therefore rates, as low as possible for our customers. When compared with other agencies providing similar services in Orange County, IRWD's rates are consistently among the lowest.

Basic Components of Residential Rates

- <u>Commodity Charge</u> is based on the amount of water used both inside and outside the home each month. It is based on the cost of local and imported water.
- Fixed Service Charges do not vary each month and include costs for operations, maintenance and infrastructure. There are separate service charges for water and sewer service.

Commodity Charge:

Commodity charges are billed monthly based on the actual volume of water used. Customers are billed in tiers based on the actual water used as a percentage of the monthly water budget. A description of how monthly water budgets are determined is described below in the section *Monthly Water Budgets, Rate Calculator & Sample Bills Available on Website.* For FY 2017-18, IRWD is proposing a commodity charge increase shown In the chart below. The Low Volume rate tier rewards customers who use the least amount of water, which reduces the need for IRWD to purchase more expensive water supplies. The Base rate tier is for customers that stay within their monthly water budget allocation. The Inefficient and Wasteful tiers are for customers that exceed their monthly water budget. The standard Billing Unit is called a ccf (hundred cubic feet) and is equal to 748 gallons of water.

	Propos	ed Residential Commodity F	Rates	
Tler	% of Monthly Water Budget Residential with Outdoor	% of Monthly Water Budget Multi- Family with No Outdoor	FY 2016-17 Rates per ccf	FY 2017-18 Rates per ccf
Low Volume	0 -40 %	0-50%	\$ 1.21	\$ 1.36
Base Rate	41 -100%	51-100%	\$ 1.65	\$ 1.70
Inefficient	101-140%	101-120%	\$ 4.01	\$ 4.09
Wasteful	141+	121+	\$12.01	\$12.06

Why Did the Cost of Water Increase?

The main reasons for the change are due to uncontrollable costs attributed to:

- Pass through charges from the Orange County Water District (OCWD) for pumping local groundwater (11% increase) which is the lowest cost of
 water and therefore has the greatest impact on the Low Volume tier
- Pass through charges from the Metropolitan Water District (MWD) for imported water (the most expensive source of water) purchased through the
 regional wholesaler, the Municipal Water District of Orange County (MWDOC) (4% increase)

Understanding the IRWD Budget Based Rate Structure

Since 1991, IRWD customer bills have been calculated using a budget based rate structure. Usage up to 100 percent of the water budget is billed at the low volume and base rate. The rate structure uses property-specific allocations and tiered pricing to provide an economic incentive to encourage efficient water use.

- Each customer receives a monthly water budget that provides for a reasonable amount of water for indoor and outdoor use. It can be adjusted by a variance for more people living in the home, medical needs, additional irrigated landscape area or other special circumstances.
- The monthly water commodity charge is calculated based upon how much water is used
- If a customer goes over their monthly water budget, the water is billed at increasingly higher tiers based on IRWD's cost to provide the water.
- Costs associated with the purchase of additional imported water (the most expensive source of water for IRWD), urban runoff programs, water banking and water conservation programs are allocated to the higher tiers.

Monthly Water Budgets, Rate Calculator & Sample Bills Available on Website

To find out more information on the rate tiers, the types of usage that determine the monthly water budget, how the monthly water budget is calculated and to use the IRWD budget based rate calculator, please visit the IRWD website at <u>www.irwd.com</u>. The calculator shows how staying within your monthly water budget or exceeding it will affect your monthly bill. Provide your account number from a recent bill and you can see how your bill will be recalculated using the proposed rates, allocations and tiers, and any variances you have on your account. Sample bills are also provided as well as technical water budget formulas. Free internet access is available Monday – Friday from 8am to 5pm in the IRWD lobby at 15600 Sand Canyon Avenue, Irvine, CA.

Water & Sewer Fixed Service Charges:

Monthly service charges are fixed monthly charges which cover IRWD's cost of operations, maintenance and infrastructure and do not change based on the amount of a customers' water or sewer use. Monthly service charges are based on a 30 day calendar month so billing cycles which are longer or shorter than 30 days are billed based on the proportional number of days. The fixed charge includes an amount set aside for the future inevitable repair and replacement of infrastructure such as pipes, pumping stations and treatment facilities. This way, the District can avoid significant one time rate spikes when the repairs and replacements are made. These charges are not used to pay for facilities that extend service to new development.

Water Fixed Service Charges: The fixed monthly water service charges for the average residential customer are used to pay for operations and maintenance costs, including inevitable infrastructure enhancements and replacements. The charge is based on the size of your meter. No changes to the current fixed monthly charges are proposed.

Residential meter size – homes, condos, apartments	Current Rates	Proposed Rates
5/8 x ¾	\$10.30/meter	No change
%" disc meter	\$15.45/meter	No change
1" disc meter	\$25.75/meter	No change
1 ½" disc meter	\$51.50/meter	No change
2" disc meter	\$82.40/meter	No change
2" turbo meter	\$108.15/meter	No change
Residential master meter (shared) apartments and condominiums 5/8 x 3/4" meter	\$10,30/meter	No change

The current amount for your meter size appears on your bill. Customers that remain in the low volume tier for most of the year will have a larger percentage of their bill made up of the fixed charge. The baseline fixed charge is calculated on the meter's maximum flow capacity and the demand on the system. Customers that remain in the low volume tier for 9 out of 12 months will receive a \$2.00 credit per month which will be itemized on each bill. New customers do not receive this credit unless they have been with the District for a full calendar year.

Sewer Fixed Service Charges: The proposed fixed monthly sewer service charges for the average residential customer are used to pay for operations and maintenance costs including inevitable infrastructure enhancements and replacements. The tiered sewer service fixed charge is based on the 3 months with the lowest potable water usage from the prior calendar year. New customers are billed at the highest tier until they have established a full calendar year of usage history.

Proposed Changes for Sewer Service Fixed Monthly Ch	arges for System Operation and Mainten	ance (No Change)
Usage	Current Rates	Proposed Rates
Average water usage exceeds 10 ccfs per month	\$25.75/month	No change
Average water usage falls between 5 and 10 ccfs	\$23.20/month	No change
Average water usage falls below 5 ccfs	\$19.30/month	No change
Collection Service Charge (based on flows)	\$8.40/month	No change
Treatment Service Charge (based on flows)		\$1.480/ccf

Pumping Surcharges: A pumping surcharge will be added to the commodity rate for those customers who reside at higher elevations and cause the District to incur additional pumping costs to supply their water. The surcharge is based on the actual prevailing energy costs and varies depending upon the elevation of the area served. If you live in an area affected by a pumping surcharge, the charge is itemized on your monthly bill. Please visit the IRWD website at www.irwd.com to see charges by zone.

Proposed Changes to Purr	ping Surcharges, Set-up and Reconnection	Fees
Component	Current Rates	Proposed Rates
Pumping Surcharges by Zone	\$0.21 to \$0.65/ccf	\$0.21 to \$0.64/ccf
One-time Setup Fee for New Accounts	\$25.00	No change
Shutoff Reconnection Fees	\$70.00 - \$95.00	No change

Automatic Pass-Through Adjustments

IRWD has used its best available information to calculate proposed increases in the cost of imported water IRWD purchases from MWD through MWDOC, the replenishment charges paid by IRWD to OCWD for pumping groundwater, and the cost for regional treatment of sewage paid by IRWD to the Orange County SanItation District (OCSD). IRWD has no control over the amounts set by MWD, MWDOC, OCWD and OCSD (the "Regional Agencies"), and must pass those costs through to IRWD customers. Should any of the Regional Agencies adopt an additional increase (or decrease) in its charges ("Pass-Through Amount"), IRWD will automatically recalculate its rates to include the Pass-Through Amount. If this occurs, the automatic IRWD rate adjustment will not require a public hearing or any additional action by the IRWD Board of Directors. At least 30 days before the effective date of the adjustment, IRWD will provide its customers with the expected adjustment(s), which will generally be calculated as the total projected cost increase divided by the projected annual water consumption or annual total sewage flow as appropriate. This calculation will vary as necessary to reflect IRWD's different service areas and service classes.

Public Hearing

Any customers or property owners within the IRWD service area may file a written protest for the proposed rate increases with IRWD by sending a letter to IRWD, P.O. Box 5149, Irvine, CA 92616. A valid protest letter must include your name, the address at which you receive service from IRWD, a statement of protest and your original signature. Protest letters received by June 26 will be tabulated and presented to the Board of Directors at a public hearing regarding the rate increase to be held on June 26, 2017 at 5 p.m. in the IRWD Board Room, 15600 Sand Canyon Ave., Irvine, CA. Any customers or property owners may appear at the hearing to make comments regarding the proposed rates. Letters may be delivered in person at the hearing, and must be received prior to the conclusion of the June 26 public hearing.

Additional Information

For more information on IRWD's water efficiency programs, rebates and tips on how you can conserve, visit www.irwd.com. If you have any additional questions, please contact IRWD Customer Service at 949-453-5300.



Background

The Irvine Ranch Water District is a public agency that provides water and sewer service. Our rates are based on the actual cost to provide these services and are set each year during the annual budget process. The budget is adopted by the Board of Directors and goes into effect on July 1. A critical IRWD business objective is to keep costs, and therefore rates, as low as possible for our customers. When compared with other agencies providing similar services in Orange County, IRWD's rates are consistently among the lowest.

Basic Components of Commercial Rates

- Commodity Charge is based on the amount of water used each month. It is based on the cost of local and imported water.
- Fixed Service Charges do not vary each month and include costs for operations, maintenance and infrastructure. There are separate service charges for water and sewer service

Commodity Charge: Proposed Changes to the Cost of Water

Commodity charges are billed monthly based on the actual volume of water used. Customers are billed in one or two tiers based on the actual water used as a percentage of the monthly water budget. A description of how monthly water budgets are determined is described below in the section *Monthly Water Budgets Information Available on Website*. For FY 2017-18, IRWD is proposing a commodity charge increase for potable shown in the chart below. The Base Rate tier rewards customers that stay within their monthly water budget allocation. The Wasteful tier is for customers that exceed their monthly water budget. The standard Billing Unit is called a ccf (hundred cubic feet) and is equal to 748 gallons of water.

Proposed Commercial Commodity Rates:

	Proposed Potable Com	mercial Commodity Rates	
Tier	% of Monthly Water Budget	FY 2016-17 Rates per ccf	FY 2017-18 Rates per ccf
Base Rate	0 -100 %	\$1.65	\$1.70
Wasteful	101+	\$12.01	\$12.06

	Proposed Recycled Water (Commercial Commodity Rates	
Tier	% of Monthly Water Budget	FY 2016-17 Rates per ccf	FY 2017-18 Rates per ccf
Base Rate	0 -100 %	\$1.03	\$0.95
Wasteful	101+	\$6.05	\$5.08

Why Did the Potable Cost of Water Increase?

The main reasons for the change are due to uncontrollable costs attributed to:

- Pass through charges from the Orange County Water District (OCWD) for pumping local groundwater (11% increase) which is the lowest cost of
 water and therefore has the greatest impact on the Low Volume tier
- Pass through charges from the Metropolitan Water District (MWD) for imported water (the most expensive source of water) purchased through the
 regional wholesaler, the Municipal Water District of Orange County (MWDOC) (4% increase)

Why Did the Recycled Cost of Water Decrease?

There were decreased equipment costs associated with supplying recycled water,

Understanding the IRWD Budget Based Rate Structure

Since 1991, IRWD customer bills have been calculated using a budget based rate structure. Usage up to 100 percent of the water budget is billed at the base rate. The rate structure uses business-specific allocations and tiered pricing to provide an economic incentive to encourage efficient water use.

- 1. Each customer receives a monthly water budget that provides for a reasonable amount for your business needs.
- 2. The monthly water commodity charge is calculated based upon how much water is used
- 3. If a customer goes over their monthly water budget, the water is billed at the highest tier based on IRWD's cost to provide the water.
- 4. Costs associated with the purchase of additional imported water (the most expensive source of water for IRWD), urban runoff programs, water banking and water conservation programs are allocated to the highest tier.

Monthly Water Budget Information Available on Website

To find out more information on the rate tiers, please visit the IRWD website at www.irwd.com. If you would like additional information regarding the monthly water budget for your property, please contact customer service at 949 453-5300.

Water & Sewer Fixed Service Charges:

Monthly service charges are fixed monthly charges which cover IRWD's cost of operations, maintenance and infrastructure and do not change based on the amount of a customers' water or sewer use. Monthly service charges are based on a 30 day calendar month so billing cycles which are longer or shorter

Irvine Ranch Rate Area - Commercial

than 30 days are billed based on the proportional number of days. The fixed charge includes an amount set aside for the future inevitable repair and replacement of infrastructure such as pipes, pumping stations and treatment facilities. This way, the District can avoid significant one time rate spikes when the repairs and replacements are made. These charges are not used to pay for facilities that extend service to new development.

Water Fixed Service Charges: The fixed monthly water service charges are used to pay for operations and maintenance costs, including inevitable infrastructure enhancements and replacements. The charge is based on the size of your meter. The proposed fixed monthly charges are proposed below. The current amount for your meter size appears on your bill. The baseline fixed charge is calculated on the meter's maximum flow capacity and the demand on the system.

	Proposed Water Service Charges	
Meter Type	FY 2016-17 Rates	FY 2017-18 Rates
5/8" x ¾" disc	\$10.30/meter	No change
¾" disc	\$15.45/meter	No change
1" disc	\$25.75/meter	No change
1 ½" disc	\$51.50/meter	No change
2" disc	\$82.40/meter	No change
3" compound	\$164.80/meter	No change
4" compound	\$309.00/meter	No change
6" compound	\$515.00/meter	No change
8" compound	\$991.40/meter	No change
10" compound	\$1,133.00/meter	No change
14" compound	\$1,802.50/meter	No change
2" turbo	\$108.15/meter	No change
3" turbo	\$247.20/meter	No change
4" turbo	\$515.00/meter	No change
6" turbo	\$1,030.00/meter	No change
8" turbo	\$1,802.50/meter	No change
10" turbo	\$2,163.00/meter	No change
2" magnetic	\$160.15/meter	No change
4" magnetic	\$640.15/meter	No change
6" magnetic	\$1,440,45/meter	No change
8" magnetic	\$2,561.60/meter	No change
6" propeller	\$695.25/meter	No change
8" propeller	\$927.00/meter	No change
10" propeller	\$1,236.00/meter	No change
12" or 14" propeller	\$1,738.15/meter	No change
16", 18" or 20" propeller	\$2,935.50/meter	No change
4" Omni F2	\$640.15/meter	No change
6" Omni F2	\$1,440.45/meter	No change
8" Omni F2	\$2,561.60/meter	No change
10" Omni F2	\$2,935.50/meter	No change

Sewer Fixed Service Charges: There is no proposed increase for the fixed monthly sewer service charge. Additional fixed monthly charges for the operation and maintenance of the system are based on the volume of water used and treated in excess of 10ccf per month and are shown in the table below.

Proposed Changes	for Sewer Quantity and Industrial Waste Ch	arges
Component	FY 2016-17 Rates	FY 2017-18 Rates
Sewer Quantity Charge	\$2.74 per ccf	No change
Collection Quantity Charge	\$0.84 per ccf	No change
Industrial Waste Charge	\$0.134 per ccf	No change
Collection Service Charge (based on flows)	\$0.840 per ccf	No change
Treatment Quantity Charge		\$1.48 per ccf
Special Purchase Discharge Charge	Up to \$1,377.56 per million gallons	Up to \$1,417.56 per million gallons

Pumping Surcharges, Set-up and Reconnection Fees: A pumping surcharge is added to the commodity rate of customers at higher elevations which requires the District to incur additional pumping costs to supply their water. The surcharge is based on the actual prevailing energy costs and varies depending upon the elevation of the area served. If your business is in an area affected by a pumping surcharge, it is itemized on your monthly bill. Please visit the IRWD website at <u>www.irwd.com</u> to see charges by zone.

Proposed Changes to Pum	ping Surcharges, Set-up and Reconnection Fei	es
Component	Current Rates	Proposed Rates
Pumping Surcharges by Zone	\$0.21 to \$0.65/ccf	\$0.21 to \$0.64/ccf
One-time Setup Fee for New Accounts	\$25.00	No change
Shutoff Reconnection Fees	\$70.00 - \$95.00	No change
Private Fire Line Service Fee	\$13.60 per diameter inch	No change
Fire Hydrant Charge	\$23.70/month per hydrant	No change

Automatic Pass-Through Adjustments

IRWD has used its best available information to calculate proposed increases in the cost of imported water IRWD purchases from MWD through MWDOC, the replenishment charges paid by IRWD to OCWD for pumping groundwater, and the cost for regional treatment of sewage paid by IRWD to the Orange County Sanitation District (OCSD). IRWD has no control over the amounts set by MWD, MWDOC, OCWD and OCSD (the "Regional Agencies"), and must pass those costs through to IRWD customers. Should any of the Regional Agencies adopt an additional increase (or decrease) in its charges ("Pass-Through Amount"), IRWD will automatically recalculate its rates to include the Pass-Through Amount. If this occurs, the automatic IRWD rate adjustment will not require a public hearing or any additional action by the IRWD Board of Directors. At least 30 days before the effective date of the adjustment, IRWD will provide its customers with the expected adjustment(s), which will generally be calculated as the total projected cost increase divided by the projected annual water consumption or annual total sewage flow as appropriate. This calculation will vary as necessary to reflect IRWD's different service areas and service classes.

Public Hearing

Any customers or property owners within the IRWD service area may file a written protest for the proposed rate increases with IRWD by sending a letter to IRWD, P.O. Box 5149, Irvine, CA 92616. A valid protest letter must include your name, the address at which youreceive service from IRWD, a statement of protest and your original signature. Protest letters received by June 26 will be tabulated and presented to the Board of Directors at a public hearing regarding the rate increase to be held on June 26, 2017 at 5 p.m. in the IRWD Board Room, 15600 Sand Canyon Ave., irvine, CA. Any customers or property owners may appear at the hearing to make comments regarding the proposed rates. Letters may be delivered in person at the hearing, and must be received prior to the conclusion of the June 26 publichearing.

Additional Information

For more information on IRWD's water efficiency programs, rebates and tips on how you can conserve, visit www.irwd.com. If you have any additional questions, please contact IRWD Customer Service at 949-453-5300.



Background

The Irvine Ranch Water District is a public agency that provides water and sewer service. Our rates are based on the actual cost to provide these services and are set each year during the annual budget process. The budget is adopted by the Board of Directors and goes into effect on July 1. A critical IRWD business objective is to keep costs, and therefore rates, as low as possible for our customers. When compared with other agencies providing similar service in Orange County, IRWD's rates are consistently among the lowest.

Basic Components of Landscape Rates

- · Commodity Charge is based on the amount of water used each month. It is based on the cost of local and imported water
- Fixed Service Charge does not vary each month and include costs for operations, maintenance and infrastructure.

Commodity Charge:

Commodity charges are billed monthly based on the actual volume of water used. Customers are billed in tiers based on the actual water used as a percentage of the monthly water budget. A description of how monthly water budgets are determined is described below in the section *Monthly Water Budgets, Rate Calculator & Sample Bills Available on Website.* For FY 2017-18 IRWD is proposing a commodity charge increase shown in the chart below. The Low Volume rate tier rewards customers who use the least amount of water, which reduces the need for IRWD to purchase more expensive water supplies. The Base rate tier is for customers that stay within their monthly water budget allocation. The Inefficient and Wasteful tiers are for customers that exceed their monthly water budget. The standard Billing Unit is called a ccf (one hundred cubic feet) and is equal to 748 gallons of water.

	Proposed Potable Non Agricult	ural/Landscape Commodity Rate	S
Tier	% of Monthly Water Budget	FY 2016-17 Rates per ccf	FY 2017-18 Rates per ccf
Low Volume	0 - 40 %	\$1.21	\$1.36
Base Rate	41 -100%	\$1.65	\$1.70
Inefficient	101-160%	\$4.01	\$4.09
Wasteful	161+	\$12.01	\$12.06

Propos	ed Non-Potable & Recycled Non	Agricultural / Landscape Comr	nodity Rates
Tier	% of Monthly Water Budget	FY 2016-17 Rates per ccf	FY 2017-18 Rates per ccf
Low Volume	0 -40 %	\$1.11	\$1.01
Base Rate	41 -100%	\$1.46	\$1.36
Inefficient	101-140%	\$2.41	\$2.33
Wasteful	141+	\$6.05	\$5.08

Proposed Agricultural Commodity Rates:

	Proposed Agricultural Potable Comm	odity Rates
Tier	FY 2016-17 Rates per ccf	FY 2017-18 Rates per ccf
Base Rate	\$2.23	\$2.36
A DESCRIPTION OF THE OWNER OF THE		
	Proposed Agricultural Non-Potable / SAC C	
Туре	Proposed Agricultural Non-Potable / SAC C	ommodity Rates FY 2017-18 Rates per cof
Type Non-Potable		

Why Did the Cost of Water Increase?

The main reasons for the change are due to uncontrollable costs attributed to:

- Pass through charges from the Orange County Water District (OCWD) for pumping local groundwater (11% increase) which is the lowest cost of
 water and therefore has the greatest impact on the Low Volume tier
- Pass through charges from the Metropolitan Water District (MWD) for imported water (the most expensive source of water) purchased through the regional wholesaler, the Municipal Water District of Orange County (MWDOC) (4% increase)

Why Did the Non-Potable and Recycled Cost of Water Decrease?

There were decreased equipment costs associated with supplying recycled water.

Understanding the IRWD Budget Based Rate Structure

Since 1991, IRWD customer bills have been calculated using a budget based rate structure. Usage up to 100 percent of the water budget is billed at the low volume and base rate. This rate structure uses property-specific allocations and tiered pricing to provide customers an economic incentive to encourage efficient water use.

- Each customer receives a monthly water budget (allocation) that provides for a reasonable amount of water based on the irrigated landscape area.
- The monthly water commodity charge is based upon how much water is used.
- If a customer goes over their monthly water budget, the water is billed at increasingly higher tiers based on IRWD's cost of service to provide the
 water.
- Costs associated with the purchase of additional imported water (the most expensive source of water for IRWD), urban runoff programs, water banking and water conservation programs are allocated to the highest tiers.

Landscape Monthly Potable & Recycled Water Allocations

Proposed Monthly Allocation Basis
60% warm-season turf + 40% drought tolerant landscape
100% warm-season turf

Please visit IRWD.com for specific details about the calculation

Proposed Efficiency Factor for Functional Turf & Recycled Water Allocations

The proposed water allocation for recycled water use and for functional turf irrigated with potable water, such as a sport field will be based on a 75% irrigation efficiency factor instead of the current 71% efficiency factor. Other components of these allocations remain unchanged. This will result in a slight reduction in your monthly water allocation. Please visit IRWD.com and use the rate calculator to see how this will affect your monthly bill.

Monthly Water Budgets, Rate Calculator & Sample Bills Available on Website

To find out more information on the rate tiers, the types of usage that determine the monthly water budget, how the monthly water budget is calculated and to use the IRWD budget based rate calculator, please visit the IRWD website at <u>www.irwd.com</u>. The calculator shows how staying within your monthly water budget or exceeding it will affect your monthly bill. Provide your account number from a recent bill and you can see how your bill will be recalculated using the proposed rates, allocations and tiers. Free internet access is available Monday – Friday from 8am to 5pm in the IRWD lobby at 15600 Sand Canyon Avenue, Irvine, CA.

Water Fixed Service Charges:

Monthly service charges are fixed monthly charges which cover IRWD's cost of operations, maintenance and infrastructure and do not change based on the amount of a customers' water use. Monthly service charges are based on a 30 day calendar month so billing cycles which are longer or shorter than 30 days are billed based on the proportional number of days. The fixed charge includes an amount set aside for the future inevitable repair and replacement of infrastructure such as pipes, pumping stations and treatment facilities. This way, the District can avoid significant one time rate spikes when the repairs and replacements are made. These charges are not used to pay for facilities that extend service to new development.

The charge is based on the size of your meter. The current amount for your meter size appears on your bill. Customers that remain in the low volume tier for most of the year will have a larger percentage of their bill made up of the fixed charge. The baseline fixed charge is calculated on the meter's maximum flow capacity and the demand on the system. Potable customers that remain in the low volume tier for 9 out of 12 months will receive a \$2.00 conservation credit per month which will be itemized on each bill. New customers do not receive this credit unless they have been with the District for a full calendar year.

Proposed Water Service Charges		
Meter Type	FY 2016-17 Rates	FY 2017-18 Rates
5/8" x ¾" disc	\$10.30/meter	No change
34" disc	\$15.45/meter	No change
1" disc	\$25.75/meter	No change
1 ½" disc	\$51.50/meter	No change
2" disc	\$82.40/meter	No change
3" compound	\$164.80/meter	No change
4" compound	\$309.00/meter	No change
6" compound	\$515.00/meter	No change
8" compound	\$991.40/meter	No change
10" compound	\$1,133.00/meter	No change
14" compound	\$1,802.50/meter	No change
2" turbo	\$108.15/meter	No change
3" turbo	\$247,20/meter	No change
4" turbo	\$515.00/meter	No change
6" turbo	\$1,030.00/meter	No change

Irvine Ranch Rate Area - Landscape

8" turbo	\$1,802.50/meter	No change
10" turbo	\$2,163.00/meter	No change
2" magnetic	\$160.15/meter	No change
4" magnetic	\$640.15/meter	No change
6" magnetic	\$1,440.45/meter	No change
8" magnetic	\$2,561,60/meter	No change
6" propeller	\$695.25/meter	No change
8" propeller	\$927.00/meter	No change
10" propeller	\$1,236.00/meter	No change
12" or 14" propeller	\$1,738.15/meter	No change
16", 18" or 20" propeller	\$2,935,50/meter	No change
4" Omni F2	\$640.15/meter	No change
6" Omni F2	\$1,440.45/meter	No change
8" Omni F2	\$2,561.60/meter	No change
10" Omni F2	\$2,935,50/meter	No change

Pumping Surcharges: A pumping surcharge will be added to the commodity rate for those customers who are located at higher elevations and cause the District to incur additional pumping costs to supply their water. The surcharge is based on the actual prevailing energy costs and varies depending upon the elevation of the area served. If your property is in an area affected by a pumping surcharge, the charge is itemized on your monthly bill. Please visit the IRWD website at <u>www.irwd.com</u> to see charges by zone.

Proposed Changes to Purr	iping Surcharges, Set-up and Reconnection	Fees
Component	Current Rates	Proposed Rates
Pumping Surcharges by Zone	\$0.21 to \$0.65/ccf	\$0.21 to \$0.64/ccf
One-time Setup Fee for New Accounts	\$25.00	No change
Shutoff Reconnection Fees	\$70.00 - \$95.00	No change

Automatic Pass-Through Adjustments

IRWD has used its best available information to calculate proposed increases in the cost of importedwater IRWD purchases from MWD through MWDOC, and the replenishment charges paid by IRWD to OCWD for pumping groundwater. IRWD has no control over the amounts set by MWD, MWDOC and OCWD (the "Regional Agencies"), and must pass those costs through to IRWD customers. Should any of the Regional Agencies adopt an additional increase (or decrease) in its charges ("Pass-Through Amount"), IRWD will automatically recalculate its rates to include the Pass-Through Amount. If this occurs, the automatic IRWD rate adjustment will not require a public hearing or any additional action by the IRWD Board of Directors. At least 30 days before the effective date of the adjustment, IRWD will generally be calculated as the total projected cost increase divided by the projected annual water consumption. This calculation will vary as necessary to reflect IRWD's different service areas and service classes.

Public Hearing

Any customers or property owners within the IRWD service area may file a written protest for the proposed rate increases with IRWD by sending a letter to IRWD, P.O. Box 5149, Irvine, CA 92616. A valid protest letter must include your name, the address at which you receive service from IRWD, a statement of protest and your original signature. Protest letters received by June 26 will be tabulated and presented to the Board of Directors at a public hearing regarding the rate increase to be held on June 26, 2017 at 5 p.m. in the IRWD Board Room, 15600 Sand Canyon Ave., Irvine, CA. Any customers or property owners may appear at the hearing to make comments regarding the proposed rates. Letters may be delivered in person at the hearing, and must be received prior to the conclusion of the June 26 publichearing.

Additional Information

For more information on IRWD's water efficiency programs, rebates and tips on how you can conserve, visit www.inwd.com. If you have any additional questions, please contact IRWD Customer Service at 949-453-5300.

1



Background

The Irvine Ranch Water District is a public agency that provides water and sewer service. Our rates are based on the actual cost to provide these services and are set each year during the annual budget process. The budget is adopted by the Board of Directors and goes into effect on July 1. A critical IRWD business objective is to keep costs, and therefore rates, as low as possible for our customers. When compared with other agencies providing similar services in Orange County, IRWD's rates are consistently among the lowest.

Basic Components of Residential Rates

Fixed Service Charges do not vary each month and include costs for operations, maintenance and infrastructure. There are separate service charges for water and sewer service.

Sewer Fixed Service Charges:

Monthly service charges are fixed monthly charges which cover IRWD's cost of operations, maintenance and infrastructure and do not change based on the amount of a customers' water or sewer use. Monthly service charges are based on a 30 day calendar month so billing cycles which are longer or shorter than 30 days are billed based on the proportional number of days. The fixed charge includes an amount set aside for the future inevitable repair and replacement of infrastructure such as pipes, pumping stations and treatment facilities. This way, the District can avoid significant one time rate splkes when the repairs and replacements are made. These charges are not used to pay for facilities that extend service to new development.

The proposed fixed monthly sewer service charges for the average residential customer are used to pay for operations and maintenance costs including inevitable infrastructure enhancements and replacements.

Proposed Changes for Sewer Service Fixed Monthly Charges for	or System Operation and M	laintenance
Usage	Current Rates	Proposed Rates
Single Family Homes, Townhouses, & Condominiums	\$25.75/month	No change
Apartments	\$19.30/month	No change

Automatic Pass-Through Adjustments

IRWD has used its best available information to calculate proposed increases in the cost of imported water IRWD purchases from MWD through MWDOC, the replenishment charges paid by IRWD to OCWD for pumping groundwater, and the cost for regional treatment of sewage paid by IRWD to the Orange County SanItation District (OCSD). IRWD has no control over the amounts set by MWD, MWDOC, OCWD and OCSD (the "Regional Agencies"), and must pass those costs through to IRWD customers. Should any of the Regional Agencies adopt an additional increase (or decrease) in its charges ("Pass-Through Amount"), IRWD will automatically recalculate its rates to include the Pass-Through Amount. If this occurs, the automatic IRWD rate adjustment will not require a public hearing or any additional action by the IRWD Board of Directors. At least 30 days before the effective date of the adjustment, IRWD will provide its customers with the expected adjustment(s), which will generally be calculated as the total projected cost increase divided by the projected annual water consumption or annual total sewage flow as appropriate. This calculation will vary as necessary to reflect IRWD's different service areas and service classes.

Public Hearing

Any customers or property owners within the IRWD service area may file a written protest for the proposed rate increases with IRWD by sending a letter to IRWD, P.O. Box 5149, Irvine, CA 92616. A valid protest letter must include your name, the address at which youreceive service from IRWD, a statement of protest and your original signature. Protest letters received by June 26 will be tabulated and presented to the Board of Directors at a public hearing regarding the rate increase to be held on June 26, 2017 at 5 p.m. in the IRWD Board Room, 15600 Sand Canyon Ave., Irvine, CA. Any customers or property owners may appear at the hearing to make comments regarding the proposed rates. Letters may be delivered in person at the hearing, and must be received prior to the conclusion of the June 26 public hearing.

Additional Information

For more information on IRWD's water efficiency programs, rebates and tips on how you can conserve, visit www.irwd.com. If you have any additional questions, please contact IRWD Customer Service at 949-453-5300.



Background

The Irvine Ranch Water District is a public agency that provides water and sewer service. Our rates are based on the actual cost to provide these services and are set each year during the annual budget process. The budget is adopted by the Board of Directors and goes into effect on July 1. A critical IRWD business objective is to keep costs, and therefore rates, as low as possible for our customers. When compared with other agencies providing similar services in Orange County, IRWD's rates are consistently among the lowest.

Basic Components of Residential Rates

- Commodity Charge is based on the amount of water used both inside and outside the home each month. It is based on the cost of local and imported water.
- Fixed Service Charges do not vary each month and include costs for operations, maintenance and infrastructure. There are separate service charges for water and sewer service.

Commodity Charge:

Commodity charges are billed monthly based on the actual volume of water used. Customers are billed in tiers based on the actual water used as a percentage of the monthly water budget. A description of how monthly water budgets are determined is described below in the section *Monthly Water Budgets, Rate Calculator & Sample Bills Available on Website.* For FY 2017-18, iRWD is proposing commodity charge changes shown in the chart below. The Low Volume rate tier rewards customers who use the least amount of water, which reduces the need for IRWD to purchase more expensive water supplies. The Base rate tier is for customers that stay within their monthly water budget allocation. The Inefficient and Wasteful tiers are for customers that exceed their monthly water budget. The standard Billing Unit is called a ccf (hundred cubic feet) and is equal to 748 gallons of water.

Proposed Residential Commodity Rates				
Tier	% of Monthly Water Budget Residential with Outdoor	% of Monthly Water Budget Multi- Family with No Outdoor	FY 2016-17 Rates per ccf	FY 2017-18 Rates per ccf
Low Volume	0 -40 %	0-50%	\$ 1.80	\$ 1.36
Base Rate	41 -100%	51-100%	\$ 2,46	\$ 1.70
Inefficient	101-140%	101-120%	\$ 4.01	\$ 4.09
Wasteful	141+	121+	\$12,01	\$12.06

Why Did the Cost of Water Change?

Due to the completion of the consolidation process, customers in the former IRWD Los Alisos Rate Area are now part of the Irvine Rate Area. Most customers will realize a savings in their monthly water bill.

Understanding the IRWD Budget Based Rate Structure

Since 1991, IRWD customer bills have been calculated using a budget based rate structure. Usage up to 100 percent of the water budget is billed at the low volume and base rate. The rate structure uses property-specific allocations and tiered pricing to provide an economic incentive to encourage efficient water use.

- Each customer receives a monthly water budget that provides for a reasonable amount of water for indoor and outdoor use. It can be adjusted by
 a variance for more people living in the home, medical needs, additional irrigated landscape area or other special circumstances.
- The monthly water commodity charge is calculated based upon how much water is used
- If a customer goes over their monthly water budget, the water is billed at increasingly higher tiers based on IRWD's cost to provide the water.
- Costs associated with the purchase of additional imported water (the most expensive source of water for IRWD), urban runoff programs, water banking and water conservation programs are allocated to the higher tiers.

Monthly Water Budgets, Rate Calculator & Sample Bills Available on Website

To find out more information on the rate tiers, the types of usage that determine the monthly water budget, how the monthly water budget is calculated and to use the IRWD budget based rate calculator, please visit the IRWD website at <u>www.irwd.com</u>. The calculator shows how staying within your monthly water budget or exceeding it will affect your monthly bill. Provide your account number from a recent bill and you can see how your bill will be recalculated using the proposed rates, allocations and tiers, and any variances you have on your account. Sample bills are also provided as well as technical water budget formulas. Free internet access is available Monday – Friday from 8am to 5pm in the IRWD lobby at 15600 Sand Canyon Avenue, Irvine, CA.

Water & Sewer Fixed Service Charges:

Monthly service charges are fixed monthly charges which cover IRWD's cost of operations, maintenance and infrastructure and do not change based on the amount of a customers' water or sewer use. Monthly service charges are based on a 30 day calendar month so billing cycles which are longer or shorter than 30 days are billed based on the proportional number of days. The fixed charge includes an amount set aside for the future inevitable repair and replacement of infrastructure such as pipes, pumping stations and treatment facilities. This way, the District can avoid significant one time rate spikes when the repairs and replacements are made. These charges are not used to pay for facilities that extend service to new development.

Water Fixed Service Charges: The fixed monthly water service charges for the average residential customer are used to pay for operations and maintenance costs, including inevitable infrastructure enhancements and replacements. The charge is based on the size of your meter. No changes to the current fixed monthly charges are proposed.

Residential meter size – homes, condos, apartments	Current Rates	Proposed Rates
5/8 x ¾"	\$10.30/meter	No change
¼" disc meter	\$15.45/meter	No change
1" disc meter	\$25.75/meter	No change
1/2" disc meter	\$51.50/meter	No change
2" disc meter	\$82.40/meter	No change
2" turbo meter	\$108.15/meter	No change
Residential master meter (shared) apartments and condominiums 5/8 x 3/4" meter	\$10.30/meter	No change

The current amount for your meter size appears on your bill. Customers that remain in the low volume tier for most of the year will have a larger percentage of their bill made up of the fixed charge. The baseline fixed charge is calculated on the meter's maximum flow capacity and the demand on the system. Customers that remain in the low volume tier for 9 out of 12 months will receive a \$2.00 conservation credit per month which will be itemized on each bill. New customers do not receive this credit unless they have been with the District for a full calendar

Sewer Fixed Service Charges: The proposed fixed monthly sewer service charges for the average residential customer are used to pay for operations and maintenance costs including inevitable infrastructure enhancements and replacements. The tiered sewer service fixed charge is based on the 3 months with the lowest potable water usage from the prior calendar year. New customers are billed at the highest tier until they have established a full calendar year of usage history.

Proposed Changes for Sewer Service Fixed Mon	thly Charges for System Operation and M	laintenance
Usage	Current Rates	Proposed Rates
Average water usage exceeds 10 ccfs per month	\$25.75/month	No change
Average water usage falls between 5 and 10 ccfs	\$23.20/month	No change
Average water usage falls below 5 ccfs	\$19.30/month	No change
Collection Service Charge (based on flows)	\$0.840/ccf	No change
Treatment Service Charge (based on flows)		\$1.48/ccf

Pumping Surcharges: A pumping surcharge will be added to the commodity rate for those customers who reside at higher elevations and cause the District to incur additional pumping costs to supply their water. The surcharge is based on the actual prevailing energy costs and varies depending upon the elevation of the area served. If you live in an area affected by a pumping surcharge, the charge is itemized on your monthly bill. Please visit the IRWD website at <u>www.irwd.com</u> to see charges by zone.

Proposed Changes to Pum	ping Surcharges, Set-up and Reconnection	Fees
Component	Current Rates	Proposed Rates
Pumping Surcharges by Zone	\$0.21 to \$0.65/ccf	\$0.21 to \$0.64/ccf
One-time Setup Fee for New Accounts	\$25.00	No change
Shutoff Reconnection Fees	\$70.00 - \$95.00	No change

Automatic Pass-Through Adjustments

IRWD has used its best available information to calculate proposed increases in the cost of imported water IRWD purchases from MWD through MWDOC and the cost for regional treatment of sewage paid by IRWD to the Orange County Sanitation District (OCSD). IRWD has no control over the amounts set by MWD, MWDOC, OCWD and OCSD (the "Regional Agencies"), and must pass those costs through to IRWD customers. Should any of the Regional Agencies adopt an additional increase (or decrease) in its charges ("Pass-Through Amount"), IRWD will automatically recalculate its rates to include the Pass-Through Amount. If this occurs, the automatic IRWD rate adjustment will not require a public hearing or any additional action by the IRWD Board of Directors. At least 30 days before the effective date of the adjustment, IRWD will provide its customers with the expected adjustment(s), which will generally be calculated as the total projected cost increase divided by the projected annual water consumption or annual total sewage flow as appropriate. This calculation will vary as necessary to reflect IRWD's different service areas and service classes.

Public Hearing

Any customers or property owners within the IRWD service area may file a written protest for the proposed rate increases with IRWD by sending a letter to IRWD, P.O. Box 5149, Irvine, CA 92616. A valid protest letter must include your name, the address at which you receive service from IRWD, a statement of protest and your original signature. Protest letters received by June 26 will be tabulated and presented to the Board of Directors at a public hearing regarding the rate increase to be held on June 26, 2017 at 5 p.m. in the IRWD Board Room, 15600 Sand Canyon Ave., Irvine, CA. Any customers or property owners may appear at the hearing to make comments regarding the proposed rates. Letters may be delivered in person at the hearing, and must be received prior to the conclusion of the June 26 publichearing.

Additional Information

For more information on IRWD's water efficiency programs, rebates and tips on how you can conserve, visit www.irwd.com. If you have any additional questions, please contact IRWD Customer Service at 949-453-5300.



Background

The Irvine Ranch Water District is a public agency that provides water and sewer service. Our rates are based on the actual cost to provide these services and are set each year during the annual budget process. The budget is adopted by the Board of Directors and goes into effect on July 1. A critical IRWD business objective is to keep costs, and therefore rates, as low as possible for our customers. When compared with other agencies providing similar services in Orange County, IRWD's rates are consistently among the lowest.

Basic Components of Commercial Rates

- Commodity Charge is based on the amount of water used each month. It is based on the cost of local and imported water.
- Fixed Service Charges do not vary each month and include costs for operations, maintenance and infrastructure. There are separate service charges for water and sewer service

Commodity Charge: Proposed Changes to the Cost of Water

Commodity charges are billed monthly based on the actual volume of water used. Customers are billed in one or two tiers based on the actual water used as a percentage of the monthly water budget. A description of how monthly water budgets are determined is described below in the section *Monthly Water Budget information Available on Website*. For FY 2017-18, IRWD is proposing commodity charge changes shown in the chart below. The Base Rate tier rewards customers that stay within their monthly water budget allocation. The Wasteful tier is for customers that stay within their monthly water budget allocation. The Wasteful tier is for customers that exceed their monthly water budget. The standard Billing Unit is called a ccf (hundred cubic feet) and is equal to 748 gallons of water.

Proposed Potable Commercial Commodity Rates			
Tier	% of Monthly Water Budget	FY 2016-17 Rates per ccf	FY 2017-18 Rates per ccf
Base Rate	0 -100 %	\$2.46	\$1.70
Wasteful	101+	\$12.01	\$12.06

	Proposed Recycled Water (Commercial Commodity Rates	
Tier	% of Monthly Water Budget	FY 2016-17 Rates per ccf	FY 2017-18 Rates per ccf
Base Rate	0 -100 %	\$1.03	\$0.95
Wasteful	101+	\$6.05	\$5.08

Why Did the Cost of Water Change?

Due to the completion of the consolidation process, customers in the former IRWD Los Alisos Rate Area are now part of the Irvine Rate Area. Most customers will realize a savings if they are within their budget in their monthly water bill.

Understanding the IRWD Budget Based Rate Structure

Since 1991, IRWD customer bills have been calculated using a budget based rate structure. Usage up to 100 percent of the water budget is billed at the base rate. The rate structure uses business-specific allocations and tiered pricing to provide an economic incentive to encourage efficient water use.

- · Each customer receives a monthly water budget that provides for a reasonable amount for your business needs.
- The monthly water commodity charge is calculated based upon how much water is used
- If a customer goes over their monthly water budget, the water is billed at the highest tier based on IRWD's cost to provide the water.
- Costs associated with the purchase of additional imported water (the most expensive source of water for IRWD), urban runoff programs, water banking and water conservation programs are allocated to the highest tier.

Monthly Water Budget Information Available on Website

To find out more information on the rate tiers, please visit the IRWD website at www.irwd.com. If you would like additional information regarding the monthly water budget for your property, please contact customer service at 949 453-5300.

Water & Sewer Fixed Service Charges:

Monthly service charges are fixed monthly charges which cover IRWD's cost of operations, maintenance and infrastructure and do not change based on the amount of a customers' water or sewer use. Monthly service charges are based on a 30 day calendar month so billing cycles which are longer or shorter than 30 days are billed based on the proportional number of days. The fixed charge includes an amount set aside for the future inevitable repair and replacement of infrastructure such as pipes, pumping stations and treatment facilities. This way, the District can avoid significant one time rate spikes when the repairs and replacements are made. These charges are not used to pay for facilities that extend service to new development.

Water Fixed Service Charges: The fixed monthly water service charges are used to pay for operations and maintenance costs, including inevitable infrastructure enhancements and replacements. The charge is based on the size of your meter. The proposed fixed monthly charges are proposed below. The current amount for your meter size appears on your bill. The baseline fixed charge is calculated on the meter's maximum flow capacity and the demand on the system.

Los Alisos Rate Area - Commercial

		LOS Alisos Hale Alea - Coli
P	roposed Water Service Charges (No Change)	
Meter Type	FY 2016-17 Pates	FY 2017-18 Rates
5/8" x ¾" disc	\$10.30/meter	No change
%" disc	\$15.45/meter	No change
1" disc	\$25.75/meter	No change
1 ½" disc	\$51.50/meter	No change
2" disc	\$82.40/meter	No change
3" compound	\$164.80/meter	No change
4" compound	\$309.00/meter	No change
6" compound	\$515.00/meter	No change
8" compound	\$991.40/meter	No change
10" compound	\$1,133.00/meter	No change
14" compound	\$1,802.50/meter	No change
2" turbo	\$108.15/meter	No change
3" turbo	\$247.20/meter	No change
4" turbo	\$515.00/meter	No change
6" turbo	\$1,030.00/meter	No change
8" turbo	\$1,802.50/meter	No change
10" turbo	\$2,163.00/meter	No change
2" magnetic	\$160.15/meter	No change
4" magnetic	\$640.15/meter	No change
6" magnetic	\$1,440,45/meter	No change
8" magnetic	\$2,561.60/meter	No change
6" propeller	\$695.25/meter	No change
8" propeller	\$927.00/meter	No change
10" propeller	\$1,236.00/meter	No change
12" or 14" propeller	\$1,738,15/meter	No change
16", 18" or 20" propeller	\$2,935.50/meter	No change
4" Omni F2	\$640.15/meter	No change
6" Omni F2	\$1,440.45/meter	No change
8" Omni F2	\$2,561.60/meter	No change
10" Omni F2	\$2,935.50/meter	No change

Sewer Fixed Service Charges: There is no proposed increase for the fixed monthly sewer service charge. Additional fixed monthly charges for the operation and maintenance of the system are based on the volume of water used and treated in excess of 10ccf per month and are shown in the table below.

Proposed Changes	for Sewer Quantity and Industrial Waste Charg	les
Component	FY 2016-17 Rates	FY 2017-18 Rates
Sewer Quantity Charge	\$2.74 per ccf	No charge
Collection Quantity Charge	\$0.84 per ccf	No change
Treatment Quantity Charge		\$1.48 per ccf
Industrial Waste Charge	\$0.134 per ccf	No change
Special Purchase Discharge Charge	Up to \$1,377.56 per million gallons	Up to \$1,417.56 per million gallons

Pumping Surcharges, Set-up and Reconnection Fees: A pumping surcharge is added to the commodity rate of customers at higher elevations which requires the District to incur additional pumping costs to supply their water. The surcharge is based on the actual prevailing energy costs and varies depending upon the elevation of the area served. If your business is in an area affected by a pumping surcharge, it is itemized on your monthly bill. Please visit the IRWD website at <u>www.irwd.com</u> to see charges by zone.

Proposed Changes to Pur	iping Surcharges. Set-up and Reconnection Fe	es
Component	Proposed Rates	
Pumping Surcharges by Zone	\$0.21 to \$0.65/ccf	\$0.21 to \$0.64/ccf
One-time Setup Fee for New Accounts	\$25.00	No change
Shutoff Reconnection Fees	\$70.00 - \$95.00	No change
Private Fire Line Service Fee	\$13.60 per diameter inch	No change
Fire Hydrant Charge	\$23.70/month per hydrant	No change

Automatic Pass-Through Adjustments

IRWD has used its best available information to calculate proposed increases in the cost of imported water IRWD purchases from MWD through MWDOC and the cost for regional treatment of sewage paid by IRWD to the Orange County Sanitation District (OCSD). IRWD has no control over the amounts set by MWD, MWDOC, OCWD and OCSD (the "Regional Agencies"), and must pass those costs through to IRWD customers. Should any of the Regional Agencies adopt an additional increase (or decrease)

3

in its charges ("Pass-Through Amount"), IRWD will automatically recalculate its rates to include the Pass-Through Amount. If this occurs, the automatic IRWD rate adjustment will not require a public hearing or any additional action by the IRWD Board of Directors. At least 30 days before the effective date of the adjustment, IRWD will provide its customers with the expected adjustment(s), which will generally be calculated as the total projected cost increase divided by the projected annual water consumption or annual total sewage flow as appropriate. This calculation will vary as necessary to reflect IRWD's different service areas and service classes.

Public Hearing

Any customers or property owners within the IRWD service area may file a written protest for the proposed rate increases with IRWD by sending a letter to IRWD, P.O. Box 5149, Irvine, CA 92616. A valid protest letter must include your name, the address at which you receive service from IRWD, a statement of protest and your original signature. Protest letters received by June 26 will be tabulated and presented to the Board of Directors at a public hearing regarding the rate increase to be held on June 26, 2017 at 5 p.m. in the IRWD Board Room, 15600 Sand Canyon Ave., Irvine, CA. Any customers or property owners may appear at the hearing to make comments regarding the proposed rates. Letters may be delivered in person at the hearing, and must be received prior to the conclusion of the June 26 public hearing.

Additional Information

For more information on IRWD's water efficiency programs, rebates and tips on how you can conserve, visit www.irwd.com. If you have any additional questions, please contact IRWD Customer Service at 949-453-5300.



Background

The Irvine Ranch Water District is a public agency that provides water and sewer service. Our rates are based on the actual cost to provide these services and are set each year during the annual budget process. The budget is adopted by the Board of Directors and goes into effect on July 1. A critical IRWD business objective is to keep costs, and therefore rates, as low as possible for our customers. When compared with other agencies providing similar service in Orange County, IRWD's rates are consistently among the lowest.

Basic Components of Landscape Rates

- · Commodity Charge is based on the amount of water used each month. It is based on the cost of local and imported water
- Fixed Service Charge does not vary each month and include costs for operations, maintenance and infrastructure.

Commodity Charge:

Commodity charges are billed monthly based on the actual volume of water used. Customers are billed in tiers based on the actual water used as a percentage of the monthly water budget. A description of how monthly water budgets are determined is described below in the section *Monthly Water Budgets, Rate Calculator & Sample Bills Available on Website.* For FY 2017-18 IRWD is proposing a commodity charge change shown in the chart below. The Low Volume rate tier rewards customers who use the least amount of water, which reduces the need for IRWD to purchase more expensive water supplies. The Base rate tier is for customers that stay within their monthly water budget allocation. The Inefficient and Wasteful tiers are for customers that exceed their monthly water budget. The standard Billing Unit is called a ccf (one hundred cubic feet) and is equal to 748 gallons of water.

	Proposed Potable Non Agricultural/Landscape Commodity Rates				
Tier	Tier % of Monthly Water Budget FY 2016-17 Rates per ccf FY 2017-18 Rates per				
Low Volume	0 - 40 %	\$1.80	\$1.36		
Base Rate	41 -100%	\$2.46	\$1.70		
Inefficient	101-160%	\$4.01	\$ 4.09		
Wasteful	161+	\$12.01	\$12.06		

Proposed Non-Potable & Recycled Non Agricultural / Landscape Commodity Rates					
Tier	Tier % of Monthly Water Budget FY 2016-17 Rates per cof FY 2017-18 Rates p				
Low Volume	0 -40 %	\$1.11	\$1.01		
Base Rate	41 -100%	\$1,46	\$1.36		
Inefficient	101-140%	\$2.41	\$2.33		
Wasteful	141+	\$6.05	\$5.08		

Proposed Agricultural Commodity Rates:

Proposed Agricultural Potable Commodity Rates			
Tier	FY 2016-17 Rates per ccf	FY 2017-18 Rates per ccf	
Base Rate	\$2.88	\$2.36	

Proposed Agricultural Non-Potable / SAC Commodity Rates				
Туре	Type FY 2016-17 Rates per ccf FY 2017-18 Rates per ccf			
Non-Potable	\$1.78	\$1.40		
SAC Water	\$2.07	\$1.66		

Why Did the Cost of Water Change?

Due to the completion of the consolidation process, customers in the former IRWD Los Alisos Rate Area are now part of the Irvine Rate Area. Most customers will realize a savings in their monthly water bill.

Understanding the IRWD Budget Based Rate Structure

Since 1991, IRWD customer bills have been calculated using a budget based rate structure. Usage up to 100 percent of the water budget is billed at the low volume and base rate. This rate structure uses property-specific allocations and tiered pricing to provide customers an economic incentive to encourage efficient water use.

- Each customer receives a monthly water budget (allocation) that provides for a reasonable amount of water based on the irrigated landscape area.
- The monthly water commodity charge is based upon how much water is used.

- If a customer goes over their monthly water budget, the water is billed at increasingly higher tiers based on IRWD's cost of service to provide the water.
- Costs associated with the purchase of additional imported water (the most expensive source of water for IRWD), urban runoff programs, water banking and water conservation programs are allocated to the highest tiers.

Landscape Monthly Potable & Recycled Water Allocations

Туре	Proposed Monthly Allocation Basis
Irrigated with Potable Water	60% warm-season turf + 40% drought tolerant landscape
Irrigated with Recycled Water	100% warm-season turf

Please visit IRWD.com for specific details about the calculation

Proposed Efficiency Factor for Functional Turf & Recycled Water Allocations

The proposed water allocation for recycled water use and for functional turf irrigated with potable water, such as a sport field will be based on a 75% irrigation efficiency factor instead of the current 71% efficiency factor. Other components of these allocations remain unchanged. This will result in a slight reduction in your monthly water allocation. Please visit IRWD.com and use the rate calculator to see how this will affect your monthly bill.

Monthly Water Budgets, Rate Calculator & Sample Bills Available on Website

To find out more information on the rate tiers, the types of usage that determine the monthly water budget, how the monthly water budget is calculated and to use the IRWD budget based rate calculator, please visit the IRWD website at <u>www.irwd.com</u>. The calculator shows how staying within your monthly water budget or exceeding it will affect your monthly bill. Provide your account number from a recent bill and you can see how your bill will be recalculated using the proposed rates, allocations and tiers. Free internet access is available Monday – Friday from 8am to 5pm in the IRWD lobby at 15600 Sand Canyon Avenue, Irvine, CA.

Water Fixed Service Charges:

Monthly service charges are fixed monthly charges which cover IRWD's cost of operations, maintenance and infrastructure and do not change based on the amount of a customers' water use. Monthly service charges are based on a 30 day calendar month so billing cycles which are longer or shorter than 30 days are billed based on the proportional number of days. The fixed charge includes an amount set aside for the future inevitable repair and replacement of infrastructure such as pipes, pumping stations and treatment facilities. This way, the District can avoid significant one time rate spikes when the repairs and replacements are made. These charges are not used to pay for facilities that extend service to new development.

The charge is based on the size of your meter. The current amount for your meter size appears on your bill. Customers that remain in the low volume tier for most of the year will have a larger percentage of their bill made up of the fixed charge. The baseline fixed charge is calculated on the meter's maximum flow capacity and the demand on the system. Potable customers that remain in the low volume tier for 9 out of 12 months will receive a \$2.00 conservation credit per month which will be itemized on each bill. New customers do not receive this credit unless they have been with the District for a full calendar year.

Proposed Water Service Charges (No Change)						
Meter Type	Meter Type FY 2016-17 Rates FY 2017-18 Rates					
5/8" x ¾" disc	\$10.30/meter	No change				
¾" disc	\$15.45/meter	No change				
1" disc	\$25.75/meter	No change				
1 ½" disc	\$51.50/meter	No change				
2" disc	\$82.40/meter	No change				
3" compound	\$164.80/meter	No change				
4" compound	\$309.00/meter	No change				
6" compound	\$515.00/meter	No change				
8" compound	\$991.40/meter	No change				
10" compound	\$1,133.00/meter	No change				
14" compound	\$1,802.50/meter	No change				
2" turbo	\$108.15/meter	No change				
3" turbo	\$247.20/meter	No change				
4" turbo	\$515.00/meter	No change				
6" turbo	\$1,030.00/meter	No change				
8" turbo	\$1,802.50/meter	No change				
10" turbo	\$2,163.00/meter	No change				
2" magnetic	\$160.15/meter	No change				
4" magnetic	\$640.15/meter	No change				
6" magnetic	\$1,440.45/meter	No change				
8" magnetic	\$2,561.60/meter	No change				
6" propeller	\$695.25/meter	No change				
8" propeller	\$927.00/meter	No change				
10" propeller	\$1,236.00/meter	No change				
12" or 14" propeller	\$1,738.15/meter	No change				
16", 18" or 20" propeller	\$2,935.50/meter	No change				

Los Alisos Rate Area - Landscape

4" Omni F2	\$640.15/meter	No change
6" Omni F2	\$1,440.45/meter	No change
8" Omni F2	\$2,561.60/meter	No change
10" Omni F2	\$2,935.50/meter	No change

Pumping Surcharges: A pumping surcharge will be added to the commodity rate for those customers who are located at higher elevations and cause the District to incur additional pumping costs to supply their water. The surcharge is based on the actual prevailing energy costs and varies depending upon the elevation of the area served. If your property is in an area affected by a pumping surcharge, the charge is itemized on your monthly bill. Please visit the IRWD website at <u>www.irwd.com</u> to see charges by zone.

Component	Current Rates	Proposed Rates
Pumping Surcharges by Zone	\$0.21 to \$0.65/ccf	\$0.21 to \$0.64/ccf
One-time Setup Fee for New Accounts	\$25.00	No change
Shutoff Reconnection Fees	\$70.00 - \$95.00	No change

Automatic Pass-Through Adjustments

IRWD has used its best available information to calculate proposed increases in the cost of importedwater IRWD purchases from MWD through MWDOC. IRWD has no control over the amounts set by MWD, MWDOC and OCWD (the "Regional Agencies"), and must pass those costs through to IRWD customers. Should any of the Regional Agencies adopt an additional increase (or decrease) in its charges ("Pass-Through Amount"), IRWD will automatically recalculate its rates to include the Pass-Through Amount. If this occurs, the automatic IRWD rate adjustment will not require a public hearing or any additional action by the IRWD Board of Directors. At least 30 days before the effective date of the adjustment, IRWD will provide its customers with the expected adjustment(s), which will generally be calculated as the total projected cost increase divided by the projected annual water consumption. This calculation will vary as necessary to reflect IRWD's different service areas and service classes.

Public Hearing

Any customers or property owners within the IRWD service area may file a written protest for the proposed rate increases with IRWD by sending a letter to IRWD, P.O. Box 5149, Irvine, CA 92616. A valid protest letter must include your name, the address at which youreceive service from IRWD, a statement of protest and your original signature. Protest letters received by June 26 will be tabulated and presented to the Board of Directors at a public hearing regarding the rate increase to be held on June 26, 2017 at 5 p.m. in the IRWD Board Room, 15600 Sand Canyon Ave., Irvine, CA. Any customers or property owners may appear at the hearing to make comments regarding the proposed rates. Letters may be delivered in person at the hearing, and must be received prior to the conclusion of the June 26 publichearIng.

Additional Information

For more information on IRWD's water efficiency programs, rebates and tips on how you can conserve, visit www.irwd.com. If you have any additional questions, please contact IRWD Customer Service at 949-453-5300.

Exhibit "C"

RESOLUTION NO. 2017 -

RESOLUTION OF THE BOARD OF DIRECTORS OF IRVINE RANCH WATER DISTRICT, ORANGE COUNTY, CALIFORNIA APPROVING DISTRICT'S OPERATING BUDGET FOR FISCAL YEAR 2017-18 AND DETERMINING COMPLIANCE WITH ARTICLE XIIIB OF THE CALIFORNIA CONSTITUTION

WHEREAS, the Board of Directors of the Irvine Ranch Water District (IRWD) has fully considered the financial needs of IRWD for purposes of operational costs during Fiscal Year 2017-18; and

WHEREAS, an Operating Budget has been prepared and reviewed by this Board of Directors; and

WHEREAS, Article XIIIB of the Constitution of the State

of California provides that the appropriations of local agencies will be limited each year to those of the previous year, adjusted for changes in population, cost of living and transfers in sources of funding; and

WHEREAS, Section 8 of Article XIIIB specifically excludes user charges or fees or regulatory fees as long as such fees and charges do not produce revenues exceeding the costs reasonably borne in providing the regulation, product or service; and

WHEREAS, IRWD's Operating Budget for Fiscal Year 2017-18 is totally funded from user charges which are excluded from the appropriations formula established by Article XIIIB.

NOW, THEREFORE, the Board of Directors of IRWD DOES HEREBY RESOLVE, DETERMINE and ORDER as follows:

Section 1. That relative to appropriations subject to limitation under Article XIIIB of the Constitution of the State of California, IRWD's Operating Budget for Fiscal Year 2017-18 is hereby determined to be funded totally by revenues other than the proceeds of taxes as defined in Section 8(c) of Article XIIIB, and that the documentation used in making such determination has been on file in the offices of IRWD for not less than fifteen days prior to the date hereof, pursuant to Section 7910 of the Government Code of the State of California.

<u>Section 2.</u> That IRWD's Operating Budget for Fiscal Year 2017-18 is in compliance with the provisions of Article XIIIB of the Constitution of the State of California.

Section 3. That pursuant to Section 21080(b) (8) of the Public Resources Code providing that the establishment, modification, structuring, restructuring or approval of rates, tolls, fares, or other charges by public agencies are exempt from the requirements of the California Environmental Quality Act (CEQA), it is hereby found that the Operating Budget for Fiscal Year 2017-18 including proposed rates and charges is within the purposes set forth in Section 21080(b) of the Public Resources Code including but not by way of limitation, the purposes of (1) meeting operating expenses, (2) purchasing or leasing supplies, equipment or materials, (3) meeting financial reserve needs and requirements, and (4) obtaining funds for capital projects necessary to maintain service within existing areas.

<u>Section 4.</u> That the proposed Operating Budget for Fiscal Year 2017-18 is consistent with the recommendations of the cost of service study approved June 8, 2015.

<u>Section 5.</u> That the Operating Budget for IRWD for Fiscal Year 2017-18 as set forth in the Summary of the Operating Budget dated April 24, 2017 which is by this reference incorporated herein, be and the same is hereby approved.

ADOPTED, SIGNED AND APPROVED this 24th day of April, 2017.

President, IRVINE RANCH WATER DISTRICT and the Board of Directors thereof

Secretary, IRVINE RANCH WATER DISTRICT and of the Board of Directors thereof

APPROVED AS TO FORM: BOWIE, ARNESON, WILES & GIANNONE Legal Counsel – IRWD

By: _____

Exhibit "D"



Schedule for Budget & Rate Adoption

FY 2017-18 Operating Budget and Rates

February 7	F&P Committee: Budget Considerations
March 7	F&P Committee: Preliminary Budget Review
March 23	Special F&P Committee: Detailed Budget Review
April 4	F&P Committee: Budget Update, Impact on Rates
April 10	First Board Workshop
April 4	Second Board Workshop: Staff recommends adoption of Budget and approval of Proposition 218 Notices
May 5	Proposition 218 Notices mailed
June 26	Adopt FY 2017-18 Rates & Charges

Irvine Ranch Water District



Agenda

First Workshop (held April 10, 2017):

- Detailed Budget Review- FY 2017-18
 - Revenues
 - Significant factors affecting rate setting
 - Operating expenses by system
- Funding Operating Increases Through Rates
- Comparison of Proposed Rates
- Schedule for Budget & Rate Adoption

Tonight's Workshop:

- Recap Budget Highlights FY 2017-18
- Updated Impact on Rates
- Detailed Review of the Proposition 218 Notices
- Staff Recommendation:
- Adopt Budget
- Approve Proposition 218 Notices

Irvine Ranch Water District

2017-18 Operating Budget					
Key drivers comparison to prior year budget (in millions)					
	Current	Proposed	Increase /		
Consolidated Budget	FY 16-17	FY 17-18	(Decrease)	%	
Salaries and Benefits	\$51.3	\$53.7	\$2.4	4.7%	
Purchased Water	\$36.2	\$35.3	(\$0.9)	-2.5%	
Repairs and Maintenance	\$23.1	\$23.5	\$0.4	1.7%	
Electricity	\$14.8	\$14.6	(\$0.2)	-1.4%	
Other Expenses	\$21.5	\$21.6	\$0.1	0.5%	
Total	\$146.9	\$148.7	\$1.8	1.2%	
livine Ranch Water District					



2017-18 Operating Budget

(in thousands)	Water	Sewer	Re	cycled C	onsolida	teo
Revenue:						
Commodity	\$41,013	\$-	\$	15,132	\$ 56,1	45
Service	33,636	51,780	7	6,631	92,0	
Over Allocation	\$8,326	-		805	9,1	
Total Revenues	\$82.975	\$51,780	\$	22,568	\$157,3	
Contribution to Enhancement and Replacement Funds	(8,474)	(18,991)	Ŧ	(1,120)	(28,5	
Net Revenues	\$74,501	\$32,789	\$	21,448	\$128,7	37
Expenses:						
Total Direct	\$54,218	\$23,863	\$	16,028	\$ 94,1	09
Total Indirect	11,334	8,194		4,330	23,8	58
General Plant	623	732		284	1,6	39
Marsh/NTS/Conservation	8,326	-		805	9,1	31
Total Expenses	\$74,501	\$32,789	\$	21,447	\$128,7	37
Net Operating Position	\$ 0	\$ 0	\$	0	\$	0





Irvine Ranch Rate Area

4			
\$1.32			
	\$1.66		
ort		\$2.95	
			\$3.40
\$0.04	\$0.04	\$0.04	\$0.04
		\$1.10	\$8.62
\$1.36	\$1.70	\$4.09	\$12.06
\$1.21	\$1.65	\$4.01	\$12.01
\$0.15	\$0.05	\$0.08	\$0.05
	\$1.75 m	illion	
	\$0.04 \$1.36 \$1.21	rt \$0.04 \$0.04 \$1.36 \$1.70 \$1.21 \$1.65 \$0.15 \$0.05	rt \$2.95 \$0.04 \$0.04 \$0.04 \$1.10 \$1.36 \$1.70 \$4.09 \$1.21 \$1.65 \$4.01

Comparison of the Irvine Ranch Rate Area Proposed Rates – FY 16-17 to FY 17-18

	Current F FY 16-1		Proposed FY 17-		Rate Char	nge	% Change
Water							
Service Charge *	\$	10.30	\$	10.30	\$	0.00	
Commodity Charge **		<u>17.60</u>		18.70		1.10	
Total Water Charge	\$	27.90	\$	29.00	\$	1.10	
Sewer							
Service Charge *	\$	23.20	\$	23.20	\$	0.00	
Total Typical Residential Monthly Bill	\$	51.10	\$	52.20	\$	1.10	2.2%

* Treated water service charge assumes a 5/8" x 3 /4" meter. Both the water and sewer service charges include components for enhancement and replacement capital. No additions have been included for either fund.

 ** Commodity charges for a typical residential customer are based on 12 ccf (District average).

 Current Rates:
 Low Volume \$1.21
 Base \$1.65

 Proposed Rates:
 Low Volume \$1.36 12% (OCWD 11%)
 Base \$1.70 3% (MWD 4%)

Irvine Ranch Water District



Comparison of the Los Alisos Rate Area Proposed Rates – FY 16-17 to FY 17-18

Typical Residential Customer

	Current Rate FY 16-17	Proposed Rate* FY 17-18	Rate Change	% Change
Water				
Service Charge **	\$ 10.30	\$ 10.30	\$ 0.00	
Commodity Charge ***	26.22	<u>18.70</u>	<u>(7.52)</u>	
Total Water Charge	\$ 36.52	\$ 29.00	\$ (7.52)	
Sewer				
Service Charge **	\$ 23.20	\$ 23.20	\$ 0.00	
Total Typical Residential Monthly Bill	\$ 59.72	\$ 52.20	\$ (7.52)	(12.6%)

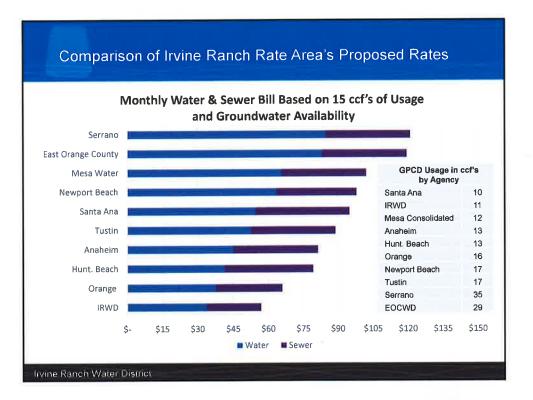
* A portion of the Serrano Summit Proceeds (\$40 million) will provide a nexus between the cost of water for the Los Alisos and Irvine Ranch rate areas.

** Treated water service charge assumes a 5/8" x 3 /4" meter. Both the water and sewer service charges include components for enhancement and replacement capital. No additions have been included for either fund.
*** Commodity charges for a typical residential customer are based on 12 ccf (District average) and utilize the now

uniform Irvine Ranch rate area commodity rates:

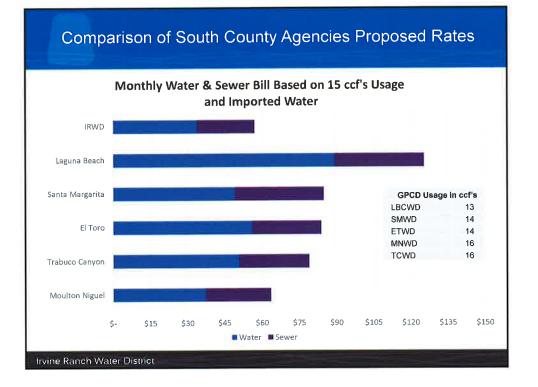
Current Rates:	Low Volume \$1.80	Base \$2.46
Proposed Rates:	Low Volume \$1.36	Base \$1.70

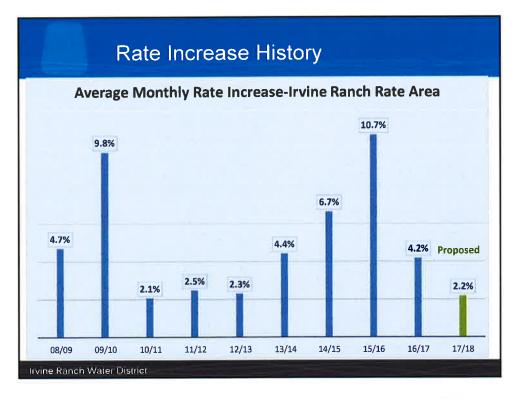
trvine Ranch Water District






D-5



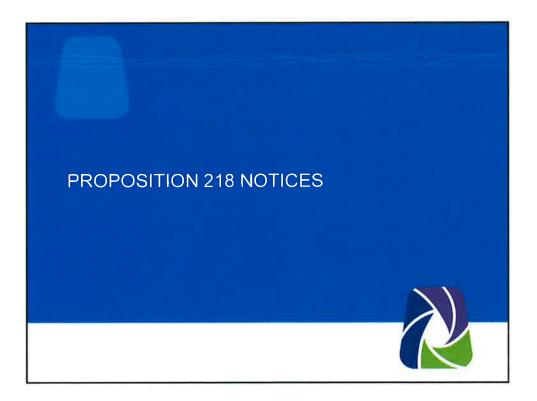


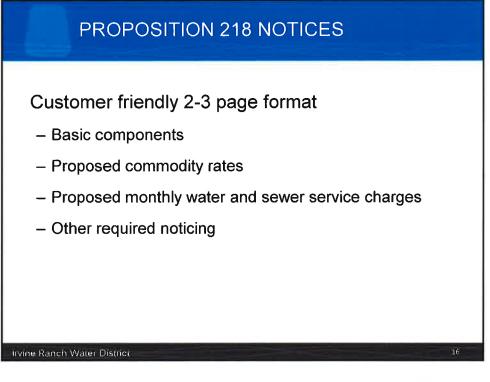




2017-18 Non-	Operatin	ig Budge	t	
NON-OPERATING	SOURCES ((in thousands)	& USES OF F	UNDS	
	FY 2016-17	FY 2017-18	Change	
Revenues: Property Taxes	\$ 47,689	\$ 52,500	\$ 4,811	
Investment Income	2,686	4,200	1,514	
Connection Fees	22,000	26,000	4,000	
Real Estate Income	12,954	13,400	446	
Other Income	6,500	8,000	1,500	
Total Revenue	\$ 91,829	\$ 104,100	\$ 12,271	
Expenses:				
Interest Expense	\$ 24,606	\$ 28,300	\$ 3,694	
Real Estate Expense	6,834	7,300	466	
Other Expenses	1,000	2,000	1,000	
Total Expense	\$ 32,440	\$ 37,600	\$ 5,160	
Net Sources and Uses	\$ 59,389	\$ 66,500	\$ 7,111	
Trvine Ranch Water District				









	% of Monthly	FY 2016-17 Rates	FY 2017-18 Rates
Tier	Water Budget	per ccf	per ccf
Low Volume	0 -40 %	\$ 1.21	\$ 1.36
Base Rate	41 -100%	\$ 1.65	\$ 1.70
Inefficient	101-140%	\$ 4.01	\$ 4.09
Wasteful	141+	\$12.01	\$12.06

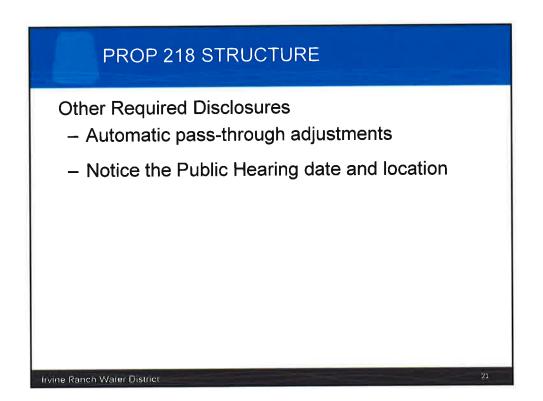
roposed Water Fixed Service Ch	narges - Irvine	Ranch Rate Area
Proposed Water Service Fixed M Operation and M		s for System
Residential meter size – homes, condos, apartments	Current Rates	Proposed Rates
5/8 x ³ / ₄ "	\$10.30/meter	No Change
³ / ₄ " disc meter	\$15.45/meter	No Change
1" disc meter	\$25.75/meter	No Change
1 ¹ / ₂ " disc meter	\$51.50/meter	No Change
2" disc meter	\$82.40/meter	No Change
2" turbo meter	\$108.15/meter	No Change
Residential master meter (shared) apartments and condominiums 5/8 x 3/4" meter	\$10.30/meter	No Change

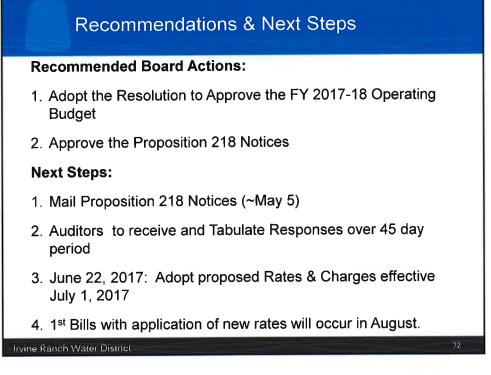


Changes to the Sewer Fixed Service C	Charges - Irvine F	Ranch Rate Area;
Proposed Changes for Sewer Servic System Operation an		Charges for
Usage	Current Rates	Proposed Rates
Average water usage exceeds 10 ccfs per month	\$25.75/month	No Change
Average water usage falls between 5 and 10 ccfs	\$23.20/month	No Change
Average water usage falls below 5 ccfs	\$19.30/month	No Change
Collection Service Charge (based on flows)	\$0.840/ccf	No Change
Treatment Service Charge (based on flows)		\$1.48/ccf

<section-header><section-header><section-header><section-header>













April 24, 2017 Prepared and Submitted by: L. Bonkowski Approved by: P. Cook

CONSENT CALENDAR

RATIFY/APPROVE BOARD OF DIRECTORS' ATTENDANCE AT MEETINGS AND EVENTS

SUMMARY:

Pursuant to Resolution 2006-29 adopted on August 28, 2006, approval of attendance of the following events and meetings are required by the Board of Directors.

	Events/Meetings
Steven LaMar	
April 20, 2017 May 6, 2017	Syphon Reservoir Tour for MWD Director Linda Ackerman IRWD Resident Tour
John Withers	
April 13, 2017 April 26, 2017 May 12, 2017 September 16, 2017	IRWD's Business Outreach Luncheon MWDOC Board and Member Agency Elected Officials' Forum ACC-OC's Golden Hub of Innovation Awards, Newport Beach IRWD Resident Tour
Douglas Reinhart	
April 26, 2017 April 28, 2017 May 23, 2017	MWDOC Board and Member Agency Elected Officials' Forum IRWD Resident Tour Monthly Discussion of District Activities with the General Manager
Mary Aileen Matheis	
April 12, 2017 April 13, 2017 April 26, 2017 April 27, 2017 April 28, 2017 May 25, 2017 June 21, 2017	Water Education Foundation Water Summit, Sacramento IRWD's Business Outreach Luncheon MWDOC Board and Member Agency Elected Officials' Forum ACWA's Meet the President Event SCWC Quarterly Luncheon, City of Industry Water Education's Santa Ana River Watershed Conference, Ontario Chapman's Annual Economic Forecast Update Conference, Orange
Peer Swan	
February 27-March 1, 2017 February 8-10, 2017 April 19, 2017 April 26, 2017	CASA Washington D.C. Policy Forum, Washington D.C. Urban Water Institute Spring Water Conference, Palm Springs OCWA April Luncheon, Irvine MWDOC Board and Member Agency Elected Officials' Forum

IRWD Resident Tour Monthly Discussion of District Activities with the General Manager

April 29, 2017

May 23, 2017

Consent Calendar: Ratify/Approve Board of Directors' Attendance at Meetings and Events April 24, 2017 Page 2

RECOMMENDATION:

THAT THE BOARD RATIFY/APPROVE THE MEETINGS AND EVENTS FOR STEVEN LAMAR, MARY AILEEN MATHEIS, PEER SWAN, DOUGLAS REINHART, AND JOHN WITHERS AS DESCRIBED.

LIST OF EXHIBITS:

None.

April 24, 2017 Prepared by: Tina Bertsch/Christopher Smithson Submitted by: Cheryl Clary CC Approved by: Paul Cook

CONSENT CALENDAR

IRVINE RANCH WATER DISTRICT STRATEGIC MEASURES

SUMMARY:

Provided as Exhibit "A" are the IRWD Strategic Measures and informational items for the Board's review. These measures are intended to reflect the critical performance measures that gauge the District's key business objectives.

BACKGROUND:

The proposed strategic measures document summarizes a number of operating performance, financial, customer and other key measures important to the ongoing operation of the District. These measures were selected and designed to provide a "snapshot" view of the measures that would be of interest to the Board.

FISCAL IMPACTS:

Not applicable.

ENVIRONMENTAL COMPLIANCE:

Not applicable.

RECOMMENDATION:

THAT THE BOARD RECEIVE AND FILE THE REPORT.

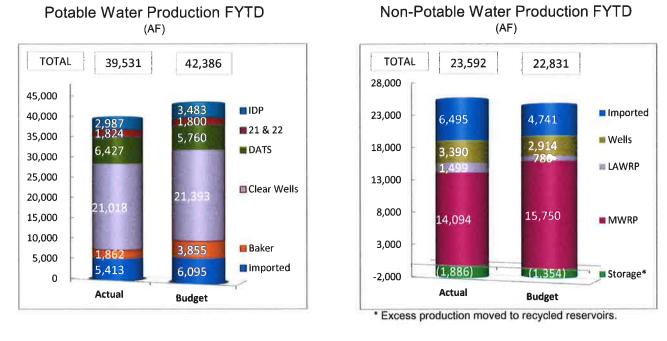
LIST OF EXHIBITS:

Exhibit "A" – March 2017 Strategic Measures

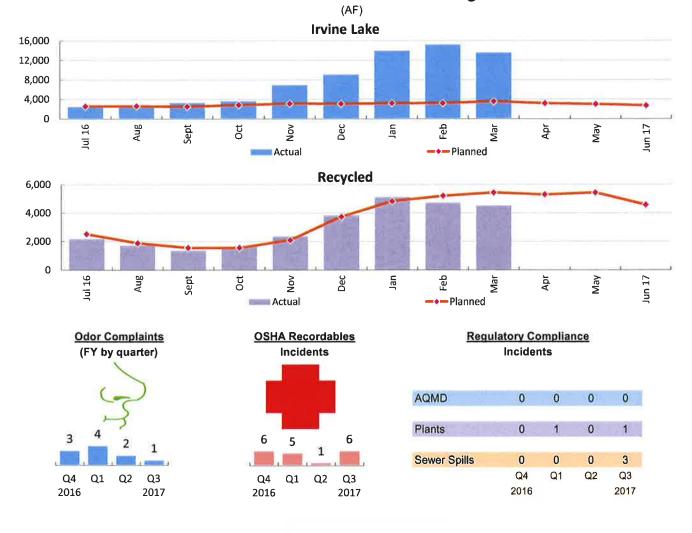
IRVINE RANCH WATER DISTRICT

Operational Performance Measures

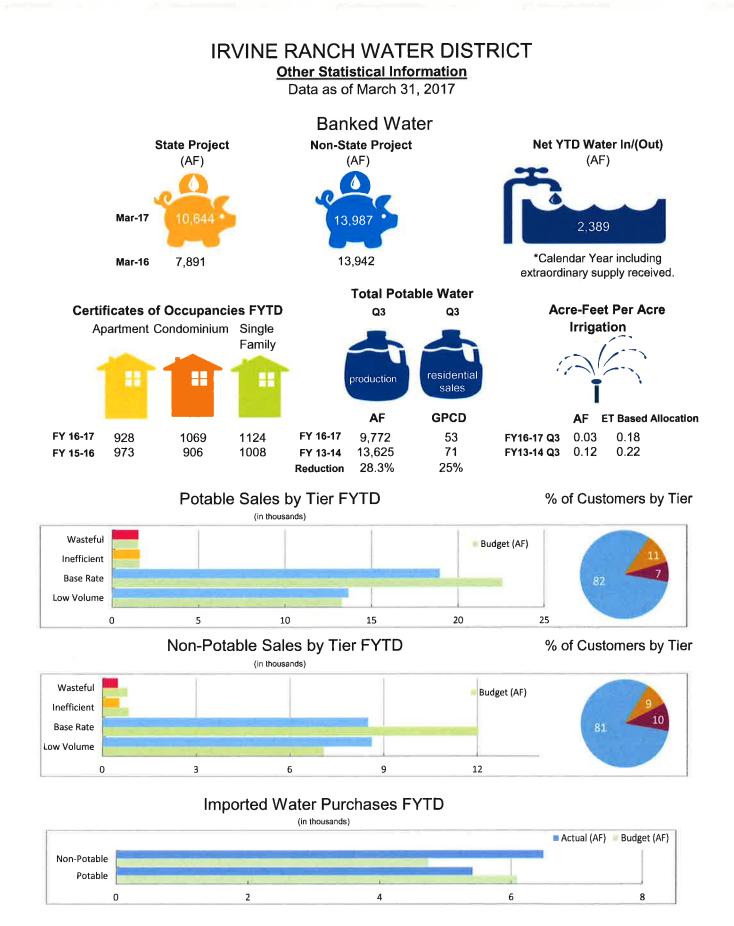
Data as of March 31, 2017







A-1



Customer Satisfaction Index**





April 24, 2017 Prepared and Submitted by: L. Bonkowski Approved by: P. Cook

CONSENT CALENDAR

MINUTES OF BOARD MEETINGS

SUMMARY:

Provided are the minutes of the April 10, 2017 Special Board Meeting and the April 10, 2017 Regular Board Meeting for approval.

FISCAL IMPACTS:

None.

ENVIRONMENTAL COMPLIANCE:

Not applicable.

COMMITTEE STATUS:

Not applicable.

RECOMMENDATION:

THAT THE MINUTES OF THE APRIL 10, 2017 SPECIAL BOARD MEETING AND THE APRIL 10, 2017 REGULAR MEETING BE APPROVED AS PRESENTED.

LIST OF EXHIBITS:

Exhibit "A" – April 10 Minutes of Special Board Meeting Exhibit "B" – April 10, 1017 Regular Board Meeting

EXHIBIT "A"

MINUTES OF SPECIAL BOARD MEETING – APRIL 10, 2017

The Special meeting of the Board of Directors of the Irvine Ranch Water District (IRWD) was called to order at 3:00 p.m. by President Reinhart on April 10, 2017 at the second Floor Committee Room, 15600 Sand Canyon Avenue, Irvine, CA 92618.

Directors Present: Matheis, Withers, Reinhart, LaMar and Swan.

Directors Absent: None.

Also Present: General Manager Cook, Executive Director of Finance Clary, Executive Director of Operations Sheilds, Executive Director of Water Policy Weghorst, Secretary Bonkowski, Scott Morris, Eric Robinson, Jon Goetz, and David Tyra from Kronik Moskovitcz, Tiedemann & Girard, (from 3 p.m. to 4 p.m.), and Alfred Smith, Bill Pellman and Mary Lynn Coffee from Nossaman (from 4 to 5 p.m.).

RECESS AND RECONVENE

At 3:00 p.m., President Reinhart recessed the Board meeting from the second Floor Committee Room to the Board Room. At 3:04 p.m., the meeting was reconvened with all Board members present.

Written and Oral Communications: None.

Items too later to be agendized: None.

CLOSED SESSION

President Reinhart said that a Closed Session would be held as follows:

PUBLIC EMPLOYEE APPOINTMENT – Pursuant to Government Code Section 54957(b) Title: Legal Counsel

OPEN SESSION

Following the Closed Session, the meeting was reconvened with Directors Reinhart, Withers, Swan, LaMar and Matheis present. President Reinhart said there was no action to report.

ADJOURNMENT

There being no further discussion, President Reinhart adjourned the meeting.

APPROVED and SIGNED this 24th day of April, 2017.

President, IRVINE RANCH WATER DISTRICT

Secretary IRVINE RANCH WATER DISTRICT

APPROVED AS TO FORM:

Legal Counsel - Bowie, Arneson, Wiles & Giannone

EXHIBIT "B"

MINUTES OF REGULAR MEETING - APRIL 10, 2017

The regular meeting of the Board of Directors of the Irvine Ranch Water District (IRWD) was called to order at 5:00 p.m. by President Reinhart on April 10, 2017 in the District office, 15600 Sand Canyon Avenue, Irvine, California.

Directors Present: Swan, LaMar, Matheis, Reinhart, and Withers.

Directors Absent: None.

Also Present: General Manager Cook, Executive Director of Finance Clary, Executive Director of Water Policy Weghorst, Executive Director of Operations Sheilds, Executive Director of Engineering and Water Quality Burton, Director of Water Resources Sanchez, Director of Public Affairs Beeman, Director of Treasury and Risk Management Jacobson, Director of Administration Services Mossbarger, Director of Maintenance Drake, Legal Counsel Arneson (via teleconference), Secretary Bonkowski, Principle Engineer Akiyoshi, Government Relations Officer Compton, Ms. Tanja Fournier, Mr. Allen Shinbashi, Mr. Alex Munoz, Ms. Debbie Kanoff, Ms. Maggie Trigueros, Mr. Jim Reed, Mr. Bruce Newell, Mr. Ed Casey, Mr. Alfred Smith, Ms. Mary Lynn Coffee, and Mr. Bill Pellman.

ORAL COMMUNICATIONS:

General Manager Cook introduced Ms. Maggie Trigueros, the District's new Payroll Administrator. He also thanked Ms. Kanoff for performing payroll duties over the last eight months.

WRITTEN COMMUNICATIONS: None.

ITEMS TOO LATE TO BE AGENDIZED: None.

CONSENT CALENDAR

On <u>MOTION</u> by Withers, seconded and unanimously carried, CONSENT CALENDAR ITEMS 4 THROUGH 7 WERE APPROVED AS FOLLOWS:

4. <u>RATIFY/APPROVE BOARD OF DIRECTORS' ATTENDANCE AT MEETINGS AND</u> <u>EVENTS</u>

Recommendation: That the Board ratify/approve the meetings and events for Steven LaMar, Mary Aileen Matheis, Peer Swan, Douglas Reinhart and John Withers, as described.

5. MINUTES OF REGULAR BOARD MEETING

Recommendation: That the minutes of the March 27, 2017 Regular Board Meeting and the March 28, 2017 Adjourned Regular Board Meeting be approved as presented.

CONSENT CALENDAR (CONTINUED

6. BAKER WATER TREATMENT PLANT LANDSCAPING

Recommendation: That the Board authorize the General Manager to execute a construction contract in the amount of \$189,356 with Tropical Plaza Nursery, Inc. for the Baker Water Treatment Plant Landscaping, project 05027.

7. PLANNING AREA 51, DISTRICT 7 CAPITAL RECYCLED WATER FACILITIES

Recommendation: That the Board authorize the General Manager to accept Heritage Hill's construction contract with FYDAQ in the amount of \$155,316 for project 07169.

ACTION CALENDAR

ANNUAL ORACLE SOFTWARE MAINTENANCE AND SUPPORT AGREEMENT RENEWAL

General Manager Cook reported that the Oracle Software Maintenance and Support Agreements, which expire in May 2017, provide for upgrades and maintenance of the District's Oracle Customer Care and Billing (CC&B) software, Oracle eBusiness Suite (EBS) Financial software, and Oracle Technology software. Mr. Cook said that these agreements provide pricing for software maintenance and licenses contained in the Unlimited License Agreement (ULA) executed with Oracle in May 2014 as well as the EBS Financial Software Agreement executed with Oracle in May 2010.

Director Swan said that this item was reviewed and approved by the Finance and Personnel Committee on April 4, 2017. On <u>MOTION</u> by Swan, seconded and unanimously carried, THE BOARD APPROVED RENEWAL OF THE DISTRICT'S ANNUAL ORACLE SOFTWARE MAINTENANCE AND SUPPORT AGREEMENTS, AND ADDITIONAL LICENSES AND SUPPORT, IN THE AMOUNT OF \$926,000 EFFECTIVE MAY 30, 2017 (ULA) AND MAY 22, 2017 (EBS), RESPECTIVELY.

AUDIT FIRM EXTENSION FOR THE FISCAL YEAR ENDING JUNE 30, 2017

General Manager Cook reported that in 2012, the Board approved a five-year professional services contract with Mayer Hoffman McCann P.C. (MHM) for financial statement audit services. Mr. Cook said that in 2015, the key principals at MHM left the firm and formed a new firm, Davis Farr LLP, and the Board approved a two-year audit services contract with them commencing with the fiscal year ended June 30, 2015. Mr. Cook said that in 2017, the District upgraded to a new version of the Oracle Financial System which included consolidation of several of the District's improvement districts. He further said that in order to maintain continuity and have a smooth transition of the changes as a result of the implementation, staff recommends the Board authorize the General Manager to execute a new audit services contract with Davis Farr LLP for the fiscal year ending June 30, 2017.

Director Swan said that this item was reviewed and approved by the Finance and Personnel Committee on April 4, 2017. On <u>MOTION</u> by Swan, seconded and unanimously carried, THE

BOARD AUTHORIZED THE GENERAL MANAGER TO EXECUTE A NEW AUDIT SERVICES CONTRACT WITH DAVIS FARR LLP FOR THE FISCAL YEAR ENDING JUNE 30, 2017 AT A COST OF \$53,040 PLUS POSSIBLE SINGLE AUDIT FEES NOT TO EXCEED \$2,600.

TURTLE RIDGE PIPELINES REHABILITATION BUDGET ADDITION AND CONSULTANT SELECTION

Executive Director of Engineering Burton reported that in August 2016, a corrosion-related leak occurred in the 16-inch ductile iron domestic water main in Turtle Ridge located in Irvine. Mr. Burton said that the District's consultant, HDR, investigated the cause of the corrosion and attributed the damage to severely corrosive soil conditions. He said that the first phase of this project includes the preparation of a Preliminary Design Report with conceptual designs for rehabilitation, replacement, or cathodic protection of the 16-inch domestic and 10-inch recycled water pipes in Turtle Ridge Drive from Bonita Canyon Drive to Summit Park Drive in Irvine.

Mr. Burton said that staff issued a Request for Proposal on January 20, 2017 to Brown and Caldwell, GHD, HDR, Michael Baker International, and Psomas for preliminary design services. He said that proposals were received on February 22, 2017 from three consultants: GHD, HDR, and Psomas. Michael Baker and Brown and Caldwell declined to submit a proposal. He further said that after evaluating the proposals, staff recommends the selection of Psomas based on its outstanding proposal, pipeline assessment methodology, project understanding, experienced team and best value.

Director LaMar said that this item was reviewed and approved by the Engineering and Operations Committee on March 28, 2017. Following discussion, on <u>MOTION</u> by LaMar, seconded and unanimously carried, THE BOARD AUTHORIZED THE ADDITION OF PROJECTS 07888 FOR \$309,000 AND 07889 FOR \$309,000 TO THE FY 2016-17 CAPITAL BUDGET; AND AUTHORIZED THE GENERAL MANAGER TO EXECUTE A PROFESSIONAL SERVICES AGREEMENT IN THE AMOUNT OF \$135,809 WITH PSOMAS FOR THE TURTLE RIDGE PIPELINES REHABILITATION, PROJECTS 07888 AND 07889.

TECHNOLOGY DRIVE AND LAGUNA CANYON ROAD CAPITAL RECYCLED WATER FACILITIES CONTRACT CHANGE ORDER

Executive Director of Engineering and Water Quality Burton reported that the Irvine Community Development Company (ICDC) is constructing the Technology Drive and Laguna Canyon Road Zone B Recycled Water pipeline as part of its Technology Drive Extension project under Master and Supplemental Reimbursement Agreements executed in May 1997 and December 2014. Mr. Burton said that this project consists of approximately 6,000 feet of 24-inch cement mortar lined and coated steel pipeline within Laguna Canyon Road and the new Technology Drive extension. Construction of the pipeline began in March 2016 and approximately 2,000 feet has been constructed. The project is scheduled to be complete in fall 2017. Mr. Burton said that the project has encountered several issues that have had substantial impacts to schedule and budget including an unforeseen Caltrans embankment repair needed at the I-5 Freeway overpass, redesign of Technology Drive grade to account for the Marshburn channel being higher than record drawings indicated, and substantially thicker than standard street sections that are as much as 13 inches of asphalt concrete over 25 inches of base within Laguna Canyon Road. He said that recently, the contractor encountered numerous conflicting utilities near the recycled water pipeline connection point at Irvine Center Drive and Laguna Canyon Road that were not on any record drawings, and as a result, additional potholing was required to resolve utility conflicts at the connection point.

Director LaMar said that this item was reviewed and approved by the Engineering and Operations Committee on March 28, 2017. On <u>MOTION</u> by LaMar, seconded and unanimously carried, THE BOARD APPROVED CONTRACT CHANGE ORDERS NOS. 3, 4 AND 5 IN THE AMOUNTS OF \$382,074.72, \$116,550.97 AND \$78,052.67, RESPECTIVELY, FOR THE TECHNOLOGY DRIVE AND LAGUNA CANYON ROAD CAPITAL RECYCLED WATER FACILITIES, PROJECT 01015.

RATIFICATION OF AGREEMENT FOR ONE-YEAR PROGRAM TO AUGMENT RECHARGE USING STOCKDALE WEST RECHARGE FACILITIES

Executive Director of Water Resources Weghorst reported that in February 2016, the Water Banking Committee approved terms for a one-year recharge program that would allow Buena Vista Water Storage District (BVWSD) to recharge high-flow Kern River water using the recharge basins at IRWD's Stockdale West Ranch. The program was not pursued in 2016 because the Kern River did not reach high-flow conditions. With the current wet year conditions BVWSD is now interested in using the Stockdale West Ranch recharge basins. Mr. Weghorst said that on March 30, BVWSD requested reasonable modifications to the proposed terms and offered to begin immediate delivery of water to the Strand and Stockdale West water banking projects. He said that in order to avoid a lost opportunity to capture high-flow Kern River water, staff worked with legal counsel to expedite the preparation of a letter agreement for the one-year program that incorporated BVWSD's requested revisions to the one-year program terms. He said that staff reviewed the revised terms and agreement with the Supply Reliability Programs Committee on March 30, 2017. The Committee concurred with the fair and equitable revisions to the term sheet and authorized the General Manager to proceed on an urgent necessity basis with the execution of the letter agreement that would facilitate the immediate delivery of BVWSD water to both the Strand and Stockdale West Ranch and to present the executed agreement for ratification by the full Board of Directors.

Director Swan reported that the revised terms and agreement with BVWSD for a one-year program to augment recharge using the Stockdale West recharge facilities was reviewed and approved by the Supply Reliability Programs Committee on March 31, 2017. Following discussion, on <u>MOTION</u> by Swan, seconded and unanimously carried, THE BOARD RATIFIED THE AGREEMENT WITH BUENA VISTA WATER STORAGE DISTRICT FOR A ONE-YEAR PROGRAM TO AUGMENT RECHARGE USING STOCKDALE WEST RECHARGE FACILITIES.

WORKSHOP

FISCAL YEAR 2017-18 OPERATING BUDGET AND PROPOSED RATES AND CHARGES

Executive Director of Finance and Administration Clary reported that the proposed Fiscal Year (FY) 2017-18 Operating Budget for Irvine Ranch Water District is \$148.7 million, representing an increase of \$1.7 million, or 1.2%, when compared to the Operating Budget for FY 2016-17. Ms. Clary said that this item had been reviewed by the Finance and Personnel Committee on four occasions. She recognized staff members Mr. Christopher Smithson and Ms. Jennifer Davis for their efforts on the budget preparation.

Using a PowerPoint presentation, Ms. Jennifer Davis reviewed the key assumptions for the Operating Budget including: 1) potable water sales in line with F 2016-17 budget; 2) customer growth of 2%; 3) no change in customer water allocations – adjust percent allocation for over allocation tiers; 4) no BEA expected – use capital offsets; 5) Los Alisos customers transition onto Irvine Ranch rates effective 7/1/2017; 6) full year of Baker Water Treatment Plant - IRWD share 24%; 7) Biosolids facility start up in 2018; 8) OCWD replenishment assessment of \$445/acre-feet; MWDOC increases of 4% treated and untreated water; and 9) PERS funding at 25% - no OPEB funding.

Ms. Davis reviewed the proposed sources of water supply from the Dyer Road Wellfield, treated groundwater, imported water, and the Baker Water Treatment Plant. She further reviewed the four key drivers comprising of 85% of the operating budget including salaries and benefits at \$53.7 million - 36.1%); purchased water at \$35.3 million at 23.7%; repairs and maintenance at \$23.5 million at 15.8%; and electricity at \$14,6 million at 9.8%, for a total of \$148.7 million. She then compared the key drivers compared to the prior year budget which is increased by 1.2% or \$1.8 million.

Using a PowerPoint presentation, Mr. Christopher Smithson reviewed the funding sources and uses, proposed rates, pumping surcharges, rate comparisons and history, and non-operating sources and uses. Following discussion, Mr. Smithson said that the second budget workshop will be held on April 24, 2017.

GENERAL MANAGER'S REPORT

General Manager Cook reported that this week's OCWD Administration and Finance Committee will be deferring further considerations on modifying how the Replenishment Assessment and additional replenishment assessments are structured pending an anticipated legal ruling by the California Supreme Court.

Mr. Cook presented the California Municipal Utilities Association award that the District received for its Battery Storage project.

DIRECTORS' COMMENTS

Director Matheis reported on her attendance at a recent ISDOC meeting where discussion was held regarding if they should be incorporated. She said that she also attended the California Water Policy Conference 26 in San Diego.

DIRECTORS' COMMENTS (CONTINUED)

Director LaMar reported on his attendance at an ACWA/CESA Energy Storage workshop in Sacramento along with a Federal Advocacy trip in Washington, D.C.

Director Withers reported that tomorrow he will be attending an NWRI Operations Committee meeting, on Wednesday a LAFCO Strategic Planning session, and on Thursday the District's Business Outreach Luncheon with vendors.

Director Swan reported that he attended a MWDOC Water Policy forum dinner, an OCWD Board meeting, a Newport Chamber of Commerce meeting, and a WACO monthly meeting relative to the Prado Dam. He also said that he is continuing to work with OCWD and OCSD relative to assembling a watershed plan as well as with SAWPA in regard to the OWOW steering committee.

Director Reinhart reported on his attendance at Federal Advocacy meetings in Washington, D.C. along with General Manager Cook, Director LaMar, and Government Relations Officer Compton.

IRWD's Consultant Bruce Newell reported that OCFA is developing a tool for red flag conditions.

IRWD's consultant Jim Reed reported on meetings he attended on behalf of the District including SOCWA, ISDOC, and WACO.

CLOSED SESSION

President Reinhart said that the following Closed Session would be held:

- CONFERENCE WITH LEGAL COUNSEL RELATIVE TO EXISTING LITIGATION Government Code Section 54956.9(d)(1) IRWD v. OCWD Case No. 30-2016-00858584-CU-WM-CJC), and
- 2) PUBLIC EMPLOYEE APPOINTMENT Pursuant to Government Code Section 54957(b). Title: Legal Counsel

OPEN SESSION

Following the Closed Session, the meeting was reconvened with Directors Reinhart, Withers, Swan, LaMar and Matheis present. President Reinhart said there was no action to report.

ADJOURNMENT

There being no further business, President Reinhart adjourned the meeting.

APPROVED and SIGNED this 24th day of April, 2017.

President, IRVINE RANCH WATER DISTRICT

Secretary IRVINE RANCH WATER DISTRICT

APPROVED AS TO FORM:

Legal Counsel - Bowie, Arneson, Wiles & Giannone

April 24, 2017 Prepared by: C. Spangenberg/M. Cortez Submitted by: K. Burton KLA Approved by: Paul Cook / (

CONSENT CALENDAR

DYER ROAD WELLFIELD WELL NO. 18 REHABILITATION FINAL ACCEPTANCE

SUMMARY:

Construction of the Dyer Road Wellfield (DRWF) Well No. 18 Rehabilitation project is complete. The contractor, Best Drilling and Pump, Inc., has completed the required work and all punch list items. The project has received final inspection and acceptance of construction is recommended.

BACKGROUND:

Richard C. Slade and Associates completed the well rehabilitation design in June 2016. Best Drilling and Pump, Inc. was awarded the construction contract on July 11, 2016 and completed construction of the improvements on April 10, 2017. Staff recommends that the Board accept the construction of DRWF Well No. 18 Rehabilitation.

Project Title:	DRWF Well No. 18 Rehabilitation
Project No.:	04401
Design Engineer:	Richard C. Slade and Associates, LLC
Construction Management by:	IRWD Staff
Contractor:	Best Drilling and Pump, Inc.
Original Contract Cost:	\$345,520.00
Final Contract Cost:	\$653,944.50
Original Contract Days:	120
Final Contract Days:	266
Final Change Order Approved On:	April 18, 2017

FISCAL IMPACTS:

Project 04401 is included in the FY 2016-17 Capital Budget. The existing budget is sufficient to fund the final payment for the project. The large change in cost between the original contract amount and the final contract cost was due to the additional work to install a stainless steel liner within the entire length of the well.

7

Consent Calendar: Dyer Road Wellfield Well No. 18 Rehabilitation Final Acceptance April 24, 2017 Page 2

ENVIRONMENTAL COMPLIANCE:

This project is exempt from the California Environmental Quality Act (CEQA) as authorized under the California Code of Regulations, Title 14, Chapter 3, Section 15301 which provides exemption for minor alterations of existing public or private structures, facilities, mechanical equipment, or topographical features, involving negligible or no expansion of use beyond that existing at the time of the lead agency's determination. A Notice of Exemption for the project was filed with the Orange County Clerk/Recorder on April 13, 2016.

COMMITTEE STATUS:

This item was not reviewed by a Committee.

RECOMMENDATION:

THAT THE BOARD ACCEPT CONSTRUCTION OF DYER ROAD WELLFIELD WELL NO. 18 REHABILITATION, PROJECT 04401; AUTHORIZE THE GENERAL MANAGER TO FILE A NOTICE OF COMPLETION; AND AUTHORIZE THE RELEASE OF RETENTION 35 DAYS AFTER FILING OF THE NOTICE OF COMPLETION.

LIST OF EXHIBITS:

None.

April 24, 2017 Prepared by: Jennifer Davis/Tanja Fournier Submitted by: Robert Jacobson/Cheryl Clary

CONSENT CALENDAR

MARCH 2017 TREASURY REPORTS

SUMMARY:

The following is submitted for the Board's information and approval:

- A. The Investment Summary Report for March 2017. This Investment Summary Report is in conformity with the 2017 Investment Policy and provides sufficient liquidity to meet estimated expenditures during the next six months, as outlined in Exhibit "A".
- B. The Monthly Interest Rate Swap Summary as of March 31, 2017, as outlined in Exhibit "B".
- C. The Summary of Payroll ACH payments in the total amount of \$2,544,309, as outlined in Exhibit "C".
- D. The March 31, 2017 Disbursement Summary of warrants 375075 through 376195, wire transfers, Workers' Compensation distributions, payroll withholding distributions, and voided checks in the total amount of \$74,940,455 as outlined in Exhibit "D".
- E. The Disclosure Report of Reimbursements to Board Members and Staff for March 2017, detailing payments or reimbursements for individual charges of \$100.00 or more per transaction, as outlined in Exhibit "E".

FISCAL IMPACTS:

As of March 31, 2017, the book value of the investment portfolio was \$367,474,850, with a 0.98% rate of return and a market value of \$366,032,115. Based on the District's March 31, 2017 quarterly real estate investment rate of return of 14.25%, the weighted average return for the fixed income and real estate investments was 3.01%.

As of March 31, 2017, the total notional amount of the interest rate swap portfolio was \$130 million of fixed payer swaps. Cash accrual in March from all swaps was negative \$615,774.

Payroll ACH payments totaled \$2,544,309, and wire transfers, all other ACH payments, and checks issued for debt service, accounts payable, payroll, and water purchases for March totaled \$74,940,455.

Consent Calendar: March 2017 Treasury Reports April 24, 2017 Page 2

ENVIRONMENTAL COMPLIANCE:

This item is not a project as defined in the California Environmental Quality Act Code of Regulations, Title 14, Chapter 3, Section 15378.

COMMITTEE STATUS:

This item was not submitted to a Committee; however, the investment and interest rate swap reports are submitted to the Finance and Personnel Committee on a monthly basis.

RECOMMENDATION:

THAT THE BOARD RECEIVE AND FILE THE TREASURER'S INVESTMENT SUMMARY REPORT, THE MONTHLY INTEREST RATE SWAP SUMMARY FOR MARCH 2017, AND DISCLOSURE REPORT OF REIMBURSEMENTS TO BOARD MEMBERS AND STAFF; APPROVE THE MARCH 2017 SUMMARY OF PAYROLL ACH PAYMENTS IN THE TOTAL AMOUNT OF \$2,544,309 AND APPROVE THE MARCH 2017 ACCOUNTS PAYABLE DISBURSEMENT SUMMARY OF WARRANTS 375075 THROUGH 376195, WORKERS' COMPENSATION DISTRIBUTIONS, WIRE TRANSFERS, PAYROLL WITHHOLDING DISTRIBUTIONS AND VOIDED CHECKS IN THE TOTAL AMOUNT OF \$74,940,455.

LIST OF EXHIBITS:

Exhibit "A" – Investment Summary Report

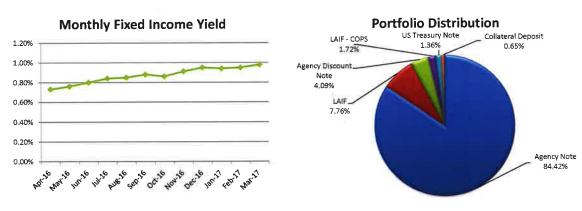
Exhibit "B" - Monthly Interest Rate Swap Summary

Exhibit "C" – Monthly Payroll ACH Summary

Exhibit "D" – Monthly Summary of District Disbursements

Exhibit "E" - Disclosure of Reimbursements to Board Members and Staff

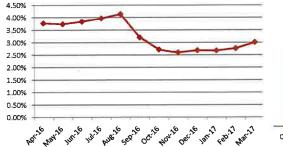
Exhibit "A" Irvine Ranch Water District Investment Portfolio Summary March 2017



Investment Summary

Туре	PAR	Book Value	Market Value
Agency Note	310,000,000	310,279,854	308,875,240
LAIF	28,500,000	28,500,000	28,476,515
Agency Discount Note	15,000,000	14,986,525	14,984,050
LAIF - COPS	6,300,000	6,300,000	6,294,808
US Treasury Note	5,000,000	5,032,770	5,025,800
Collateral Deposit	2,375,702	2,375,702	2,375,702
Grand Total	367,175,702	367,474,850	366,032,115

Weighted Average Return Including Real Estate Portfolio







Top Issuers

Issuer	PAR	% Portfolio
Fed Home Loan Bank	126,000,000	34.32%
Fed Home Loan Mortgage Corp	74,000,000	20.15%
Fed Natl Mortgage Assoc	65,000,000	17.70%
Fed Farm Credit Bank	60,000,000	16.34%
State of California Treasury - LAIF	34,800,000	9.48%
US Treasury Note	5,000,000	1.36%
Citi-Group Collateral	2,375,702	0.65%
Merrill Lynch Collateral	0	0.00%
Grand Total	367,175,702	100.00%

IRVINE RANCH WATER DISTRICT INVESTMENT SUMMARY REPORT

03/31/17

						03/31/17							
SETTLMT *	Call Schedule	Initial Call	Maturity Date	Rating	INVESTMENT TYPE	INSTITUTION / ISSUER	PAR Amount	COUPON DISCOUNT	YTELD	ORIGINAL COST	CARRY VALUE	MARKET VALUE ⁽¹⁾ 3/31/2017	UNREALIZED ⁽²⁾ GAIN/(LOSS)
02/06/117			04/01/17		LAIF	State of California Tsy	\$28,500,000		0.820%	\$28,500,000.00	\$28,500,000.00	28,476,514.60	(23,485,40)
03/06/17			04/01/17		LAIF - COPS	State of California Tsy	6,300,000		0.820%	\$6,300,000.00	\$6,300,000.00	6,294,808.49	(5,191 51)
03/06/17			04/01/17		LAIF - COF3	State of California Tsy	0,500,000		0.02070	00,000,000,000		-,	
06/16/16	N/A	N/A	04/21/17	NR	FNMA - Discount Note	Fed Natl Mortgage Assoc	5,000,000	0.530%	0.539%	4,977,254,15	4,998,527.78	4,998,300 00	(227.78)
06/16/16	N/A	N/A	04/27/17	Aaa/AA+/NR	FNMA - Note	Fed Natl Mortgage Assoc	5,000,000	1.125%	0_607%	5,022,271,95	5,001,838.32	5,001,200.00	(638,32)
06/16/16	N/A	N/A	05/12/17	NR	FNMA - Discount Note	Fed Natl Mortgage Assoc	5,000,000	0.570%	0.580%	4,973,875.00	4,996,754,17	4,996,050.00	(704,17)
08/27/15	N/A	N/A	05/30/17	NR	FHLB - Note	Fed Home Loan Bank	5,000,000	0 625%	0.642%	4,998,500.00	4,999,862,15	4,998,550.00	(1,312,15)
06/16/16	N/A	N/A	06/30/17	Aaa/AA+/NR	FHLB - Note	Fed Home Loan Bank	5,000,000	0 800%	0.614%	5,009,614.00	5,002,283.01	4,999,600.00	(2,683.01)
12/09/16	N/A	N/A	07/07/17	NR	FHLB - Discount Note	Fed Home Loan Bank	5,000,000	0.647%	0 658%	4,981,041,65	4,991,243.05	4,989,700,00	(1,543.05)
11/05/15	N/A	N/A	08/28/17	Aaa/AA+/NR	FHLB - Note	Fed Home Loan Bank	5,000,000	0.750%	0.800%	4,995,500 00	4,998,987 16	4,996,900.00	(2,087.16)
09/16/15	N/A	N/A	09/15/17	Aaa/AA+/AAA	FHLMC - Note	Fed Home Loan Mortgage Corp	5,000,000	0.900%	0.915%	4,998,500.00	4,999,656.85	5,002,650.00	2,993 15
01/30/17	N/A	N/A	10/31/17	NR	US Treasury - Note	US Treasury	5,000,000	1,875%	0.743%	5,042,154 40	5,032,769.66	5,025,800.00	(6,969.66)
12/08/16	N/A	N/A	11/21/17	AAA/NR/NR	FHLB - Note	Fed Home Loan Bank	10,000,000	0.750%	0.866%	9,989,000.00	9,992,603 45	9,982,600.00	(10,003 45)
12/18/15	Continuous after	12/13/13	12/12/17	Aaa/AA+/NR	FFCB - Note	Fed Farm Credit Bank	5,000,000	0.820%	1,132%	4,969,500,00	4,989,272,41	4,992,650.00	3,377 59
04/22/16	N/A	N/A	01/29/18	Aaa/AA+/AAA	FHLMC - Note	Fed Home Loan Mortgage Corp	4,000,000	0.850%	0.856%	3,999,600.00	3,999,812 67	3,990,840.00	(8,972 67)
03/01/16	Quarterly	05/26/16	02/26/18	NR/AA+/AAA	FHLMC - Note	Fed Home Loan Mortgage Corp	5,000,000	1.050%	1_050%	5,000,000.00	5,000,000,00	4,996,550.00	(3,450.00)
03/23/16	N/A	N/A	03/23/18	Aaa/AA+/AAA	FHLMC - Note	Fed Home Loan Mortgage Corp	5,000,000	1,100%	0.908%	5,019,000.00	5,009,265.75	4,989,300.00	(19,965.75)
04/07/16	N/A	N/A	04/09/18	NA	FHLMC - Note	Fed Home Loan Mortgage Corp	5,000,000	0.750%	0.790%	4,996,000.00	4,997,961.75	4,980,250.00	(17,711.75)
05/16/16	N/A	N/A	05/16/18	Aaa/AA+/NR	FFCB - Note	Fed Farm Credit Bank	5,000,000	0.750%	0.801%	4,995,000.00	4,997,191,78	4,979,550.00	(17,641,78)
05/13/16	N/A	N/A	05/21/18	Aaa/AA+/AAA	FNMA - Note	Fed Natl Mortgage Assoc	5,000,000	0.875%	0.768%	5,010,700.00	5,006,016.94	4,982,950.00	(23,066.94)
05/24/16	N/A	N/A	06/08/18	Aaa/AA+/NR	FHLB - Note	Fed Home Loan Bank	11,000,000	1.250%	0.995%	11,056,540.00	11,032,861,50	11,009,900.00	(22,961.50)
06/29/16	One Time	12/29/16	06/29/18	Aaa/AA+/AAA	FHLMC - Note	Fed Home Loan Mortgage Corp	10,000,000	1.000%	0.679%	10,016,000.00	10,009,950.68	9,978,500.00	(31,450.68)
09/01/16	One Time	07/27/17	07/27/18	Aaa/AA+/AAA	FNMA - Note	Fed Natl Mortgage Assoc	5,000,000	0.750%	0.928%	4,983,250,00	4,988,366.71	4,967,950.00	(20,416.71)
12/21/16	One Time	08/15/17	08/15/18	Aaa/AA+/AAA	FHLMC - Note	Fed Home Loan Mortgage Corp	5,000,000	1,000%	1.245%	4,980,000.00	4,983,355,48	4,983,500.00	144,52
09/01/16	One Time	02/28/17	08/28/18	Aaa/AA+/NR	FHLB - Note	Fed Home Loan Bank	5,000,000	1.000%	1.000%	5,000,000.00	5,000,000.00	4,977,900.00	(22,100.00)
09/01/16	NA	NA	09/14/18	Aaa/AA+/NR	FHLB - Note	Fed Home Loan Bank	5,000,000	1.125%	0,916%	5,021,000.00	5,015,008.08	4,990,350.00	(24,658.08)
12/28/16	NA	NA	09/14/18	Aaa/AA+/NR	FHLB - Note	Fed Home Loan Bank	5,000,000	1.125%	1 225%	4,991,500.00	4,992,778,40	4,990,350.00	(2,428_40)
10/12/16	N/A	N/A	09/27/18	Aaa/AA+/NR	FHLB - Note	Fed Home Loan Bank	10,000,000	0.900%	0.952%	9,990,000.00	9,992,111.89	9,958,100.00	(34,011.89)
10/12/16	N/A	N/A	09/28/18	Aaa/AA+/AAA	FFCB - Note	Fed Farm Credit Bank	5,000,000	0.880%	0.942%	4,994,000.00	4,995,265.36	4,978,150.00	(17,115,36)
09/01/16	NA	NA	10/01/18	Aaa/AA+/NR	FFCB - Note	Fed Farm Credit Bank	5,000,000	1_030%	0 925%	5,010,750.00	5,007,751.32	4,987,650.00	(20,101.32)
10/12/16	One Time	04/12/17	10/12/18	Aaa/NR/NR	FFCB - Note	Fed Farm Credit Bank	10,000,000	1.000%	1.041%	9,992,000,00	9,993,654.79	9,946,800.00	(46,854.79)
10/12/16	N/A	N/A	11/27/18	Aaa/AA+/AAA	FNMA - Note	Fed Natl Mortgage Assoc	10,000,000		0.956%	10,140,360.00		10,061,200,00	(51,847.68)
12/21/16	N/A	N/A	12/05/18	Aaa/AA+/AAA	FFCB - Note	Fed Farm Credit Bank	5,000,000		1.319%	4,978,900.00	5,068,091.85	4,987,000.00	(81,091,85)
09/01/16	NA	NA	12/14/18	Aaa/AA+/NR	FHLB - Note	Fed Home Loan Bank	5,000,000	1.750%	0.941%	5,091,300.00		5,041,850.00	5,817.20
12/27/16	NA	NA	12/14/18	Aaa/AA+/NR	FHLB - Note	Fed Home Loan Bank	5,000,000	1 750%	1.320%	5,041,536.20		5,041,850.00	59,965 27
09/01/16	One Time	07/30/18	01/30/19	Aaa/AA+/AAA	FHLMC - Note	Fed Home Loan Mortgage Corp	5,000,000	0.950%	1.009%	4,993,000.00	· · · · · · · · · · · · · · · · · · ·	4,956,850.00	(37,834.45)
10/26/16	One Time	07/30/18	01/30/19	Aaa/AA+/AAA	FHLMC - Note	Fed Home Loan Mortgage Corp	5,000,000		1.035%	4,990,500.00		4,956,850.00	(35,386.68)
10/26/16	One Time	07/30/18	01/30/19	Aaa/AA+/AAA	FHLMC - Note	Fed Home Loan Mortgage Corp	5,000,000		1_040%	4,990,000.00		4,956,850.00	(34,978.09)
10/12/16	Continuous after	02/12/18	02/12/19	Aaa/AA+/NR	FHLB - Note	Fed Home Loan Bank	10,000,000		1.093%	9,990,000.00		9,951,400.00	(40,370.22)
09/01/16	NA	NA	03/08/19	Aaa/AA+/AAA	FHLB - Note	Fed Home Loan Bank	5,000,000		0.964%	5,066,500.00			(37,942.70)
10/12/16	One Time	03/29/17	03/29/19	Aaa/AA+/AAA	FHLMC - Note	Fed Home Loan Mortgage Corp	5,000,000		1_050%	4,999,950 00		4,965,950.00	(34,008,41)
10/12/16	N/A	N/A	04/15/19	Aaa/AA+/AAA	FHLMC - Note	Fed Home Loan Mortgage Corp	10,000,000		0.992%	10,032,800.00			(75,787 10)
10/31/16	One Time	04/26/17	04/26/19	Aaa/AA+/AAA	FHLMC - Note	Fed Farm Credit Bank	5,000,000		1.060%	4,998,750.00			(31,508.10)
09/01/16	One Time	08/28/17	05/28/19	Aaa/AA+/NR	FHLB - Note	Fed Home Loan Bank	5,000,000	1:030%	1.048%	4,997,550.00	4,998,069.92	4,947,400.00	(50,669 92)

IRVINE RANCH WATER DISTRICT INVESTMENT SUMMARY REPORT

03/31/17

						03/31/17							
SETTLMT *	Call Schedule	Initial Call	Maturity Date	Rating	INVESTMENT TYPE	INSTITUTION / ISSUER	PAR Amount	COUPON	YIELD	ORIGINAL COST	CARRY VALUE	MARKET VALUE ⁽¹⁾ 3/31/2017	UNREALIZED ⁽²⁾ GAIN/(LOSS)
and the second se	and the second se		06/14/19	Aaa/AA+/NR	FHLB - Note	Fed Home Loan Bank	5,000,000	1.625%	0.987%	5,087,400 00	5,069,162.99	5,022,050 00	(47,112.99)
09/01/16	NA	NA	06/14/19	Aaa/AA+/NR	FHLB - Note	Fed Home Loan Bank	5,000,000	1.625%	1 103%	5,068,515,88	5,057,904.70	5,022,050 00	(35,854 70)
10/12/16	NA	NA	07/19/19	Aaa/AA+/AAA	FHLMC - Note	Fed Home Loan Mortgage Corp	5,000,000	0.875%	1.098%	4,969,652 90	4,974,189.94	4,939,250.00	(34,939,94)
10/12/16	NA	NA	07/26/19	Aaa/AA+/AAA	FNMA - Note	Fed Natl Mortgage Assoc	5,000,000	1 150%	1.180%	4,995,700.00	4,996,561,63	4,970,800.00	(25,761.63)
09/01/16	One Time	01/26/17	07/26/19 08/28/19		FNMA - Note	Fed Natl Mortgage Assoc	5,000,000	1.150%	1_160%	4,998,500.00	4,998,791,48	4,928,300.00	(70,491.48)
09/01/16	One Time	08/28/17		Aaa/AA+/AAA	FNMA - Note	Fed Natl Mortgage Assoc	5,000,000	1 125%	1.132%	4,999,000.00	4,999,194 32	4,958,450.00	(40,744.32)
09/01/16	One Time	02/28/17	08/28/19	Aaa/AA+/AAA	FNMA - Note	Fed Natl Mortgage Assoc	5,000,000	1 125%	1.142%	4,997,500.00	4,997,928.64	4,925,350,00	(72,578 64)
09/28/16	Quarterly	03/09/17	09/09/19	Aaa/AA+/AAA		Fed Home Loan Bank	5,000,000	1 250%	1.189%	5,001,500.00	5,001,246.34	4,952,550,00	(48,696.34)
09/28/16	Continuous after	12/27/16	09/27/19	Aaa/AA+/NR	FHLB - Note	Fed Home Loan Bank	10,000,000	1 125%	1.160%	9,989,780.00	9,991,201 01	9,901,700,00	(89,501.01)
10/12/16	Continuous after	10/03/17	10/03/19	Aaa/AA+/NR	FHLB - Note	Fed Farm Credit Bank	10,000,000	1.120%	1.205%	9,975,000,00	9,978,450,64	9,894,000.00	(84,450 64)
10/12/16	Continuous after	10/11/17	10/11/19	Aaa/AA+/NR	FFCB - Note		5,000,000	1 250%	1.245%	5,000,750.00	5,000,651 37	4,955,050.00	(45,601.37)
11/08/16	Quarterly	05/08/17	11/08/19	Aaa/AA+/NR	FNMA - Note	Fed Natl Mortgage Assoc	5,000,000	1 375%	1 440%	4,990,550,00	4,991,632,99	4,982,700 00	(8,932,99)
11/28/16	NA	NA	11/15/19	Aaa/AA+/NR	FHLB - Note	Fed Home Loan Bank	5,000,000	1.400%	1.503%	4,985,000.00	4,986,703 30	4,974,700.00	(12,003 30)
11/28/16	Quarterly	05/25/17	11/25/19	Aaa/AA+/NR	FNMA - Note	Fed Natl Mortgage Assoc		1 400%	1_30378	5,001,450,00	5,001,304.20	4,991,850.00	(9,454.20)
12/12/16	NA	NA	12/12/19	Aaa/AA+/NR	FFCB - Note	Fed Farm Credit Bank	5,000,000	1,500%	1.621%	4,982,350 00	4,983,980.97	4,994,250.00	10,269.03
12/21/16	NA	NA	12/19/19	Aaa/AA+/NR	FFCB - Note	Fed Farm Credit Bank	5,000,000	1,500%	1 02176	4,962,330 00	4,965,966,97	1,551,250.00	
SUB-TOTAL							\$364,800,000	-		\$365,166,346.13	\$365,099,148.38	\$363,656,413.09	(\$1,442,735.28)
<u>RESTRICTEE</u>	CASH (Swa	p Collateral	Deposits) ⁽⁴⁾				00 005 500		0.0109/	\$2,375,701.71	\$2,375,701 71	2,375,701,71	
03/01/17					Collateral Deposit Collateral Deposit	Citi-Group Merrill Lynch	\$2,375,702		0.910%	\$2,575,701,71	\$2,373,701,71		
SUB-TOTAL							\$2,375,702	=	-	\$2,375,701.71	\$2,375,701.71	\$2,375,701.71	
TOTAL INVE	STMENTS						\$367,175,702	(F 1)		\$367,542,047.84	\$367,474,850.09	\$366,032,114.80	
				February	Petty Cash Ck Balance	Bank of America				3,400.00 1,084,421.61 \$368,629,869.45	_		

⁽¹⁾ LAIF market value is as of the most recent quarter-end as reported by LAIF. Security market values are determined using Bank of New York ("Trading Prices"), Bloomberg and/or broker dealer pricing ⁽²⁾ Gain (loss) calculated against carry value using the trading value provided by Bank of New York/or Brokers	Outstanding Variable Rate Debt Net Outstanding Variable Rate Debt (Less \$130 million fixed-payer swaps) Investment Balance: Investment to Variable Rate Debt Ratio:				
 ⁽³⁾ Real estate rate of return is based on most recent quarter end return ⁽⁴⁾ Swap Collateral Deposits assumes 6 month maturity, dependent on interest rate changes 	Portfolio - Average Number of Days To Maturity ⁽⁴⁾ Investment Real Estate ⁽³⁾ Portfolio Portfolio	518 Weighted Avg. Return			
This Investment Summary Report is in conformity with the 2017 Investment Policy and provides sufficient liquidity to meet the next six months estimated expenditures *S - Step up	March 0.98% 14.25% February 0.95% 13.35% Change 0.03%	3.01% 2.77% 0.24%			

IRVINE RANCH WATER DISTRICT SUMMARY OF MATURITIES

03/31/17

DATE	TOTAL	%	LAIF	Agency Notes	Agency Discount Notes	Collateral Deposit	US Treasury
03/17	\$34,800,000	9.48%	\$34,800,000				
04/17	10,000,000	2.72%		5,000,000	5,000,000		
05/17	10,000,000	2.72%		5,000,000	5,000,000		
06/17	5,000,000	1.36%		5,000,000			
07/17	5,000,000	1.36%			5,000,000		
08/17	7,375,702	2.01%		5,000,000		\$2,375,702	
09/17	5,000,000	1.36%		5,000,000			
10/17	5,000,000	1.36%					\$5,000,000
11/17	10,000,000	2.72%		10,000,000			
12/17	5,000,000	1.36%		5,000,000			
01/18	4,000,000	1.09%		4,000,000		1	1
02/18	5,000,000	1.36%		5,000,000			
SUB-TOTAL	\$106,175,702	28.92%	\$34,800,000	\$49,000,000	\$15,000,000	\$2,375,702	\$5,000,000
13 Months - 3 YEARS							
3/01/18 - 5/31/18	20,000,000	5.45%		20,000,000			
6/01/18 - 8/31/2018	36,000,000	9.80%		36,000,000		1	
09/01/18 - 11/30/2018	50,000,000	13.62%		50,000,000			N
12/01/18 - 2/28/2019	40,000,000	10.89%	-	40,000,000	2		2000
3/01/2019 - 5/31/19	30,000,000	8.17%		30,000,000			
6/01/19 - 8/31/2019	30,000,000	8.17%		30,000,000			
	45,000,000	12.26%		45,000,000			
09/01/2019 - 11/30/2019				10 000 000			
	10,000,000	2.72%	1	10,000,000			
	10,000,000	2.72%		10,000,000			
09/01/2019 - 11/30/2019 12/01/2019 - 2/28/2020	10,000,000	2.72%		10,000,000			

Irvine Ranch Water District Summary of Real Estate 3/31/2017

	ACQUISITION DATE	PROPERTY TYPE	OWNERSHIP INTEREST	ORIGINAL COST	MARKE	MATED ET VALUE 0/2016	RATE OF RETURN QUARTER ENDED 3/31/2017
Sycamore Canyon	Dec-92	Apartments	Fee Simple	\$ 43,550,810	\$1	143,910,000	19.02%
Wood Canyon Villas	Jun-91	Apartments	Limited Partner	\$ 6,000,000	\$	27,296,298	8.57%
ITC (230 Commerce)	Jul-03	Office Building	Fee Simple	\$ 5,739,845	\$	9,384,000	6.68%
Waterworks Business Pk.	Nov-08	Research & Dev.	Fee Simple	\$ 8,630,577	\$	7,650,000	4.85%
Sand Canyon Professional Center	Jul-12	Medical Office	Fee Simple	\$ 8,648,594 \$ 72,569,826	\$ \$ 1	10,608,000 198,848,298	<u>8.58%</u> 14.25%

IRVINE RANCH WATER DISTRICT INVESTMENT SUMMARY REPORT INVESTMENT ACTIVITY Mar-17

MATURITIES/SALES/CALLS

PURCHASES

DATE	SECURITY TYPE	PAR	YIELD	Settlement Date	Maturity Date	SECURITY TYPE	PAR	YIELD TO MATURITY
3/30/2017 3/31/2017	FHLB - Note FHLB - Discount Note	\$5,000,000 \$5,000,000	0.73% 0.54%					

3/31/2017

Exhibit "B"

IRVINE RANCH WATER DISTRICT INTEREST RATE SWAP MONTHLY SUMMARY REPORT - DETAIL March 31, 2017

		Curr	rent Fisca	Year Active Sw	aps		100 C	Mr. The	Cash	Flow	(Since 6/06)	Mark to	Market
Effective Date	Maturity Date	Years to Maturity	Counter Party	Notional Amt	Туре	Base Index	Fixed Rate	Prior Month	Current Month	Fiscal YTD	Cumulative Cash Flow	Current Mark to Market	Notional Difference
	ixed Payer	Swans - F	By Effectiv	ve Date	1								
6/4/2006		2.2	ML	\$ 20,000,000	FXP	LIBOR	6.200%	(80,970)	(99,491)	\$ (840,423)	\$ (10,667,599)	\$ 17,300,060	\$ (2,699,94
6/4/2006		2.2	CG	20,000,000	FXP	LIBOR	6.200%	(80,970)	(99,491)		• • • •	17,008,893	(2,991,10
	6/17/2019	2.2	CG	30,000,000	FXP	LIBOR	6.140%	(120,205)	(146,890)		(15,824,433)	27,008,893	(2,991,10
3/10/2007	3/10/2029	12.0	ML	30,000,000	FXP	LIBOR	5.687%	(110,153)	(134,951)	(1,145,176)	(14,260,205)	19,397,387	(10,602,61
/10/2007	3/10/2029	12.0	CG	30,000,000	FXP	LIBOR	5.687%	(110,153)	(134,951)	(1,145,176)	(14,260,205)	19,561,901	(10,438,09
tals/Weig	hted Avgs	6.7		\$ 130,000,000			5.949%	\$ (502,451)	\$ (615,774)	\$ (5,217,180)	\$ (65,680,042)	\$ 100,277,134	\$ (29,722,8
tal Curr	ent Year												
tive Sw	aps		_	\$ 130,000,000				\$ (502,451)	\$ (615,774)	\$ (5,217,180)	\$ (65,680,042)	\$ 100,277,134	\$ (29,722,80
		Curro	t Figaal V	ear Terminated	Swapp				Cae	h Flow		Mark to	Market
ffective	Maturity	Curren	Counter	ear reminated a	Swaps	Base		Prior	Current		Cumulative	Current Mark to	Notional
Date	Date		Party	Notional Amt	Туре	Index	Fixed Rate	Month	Month	Fiscal YTD	Cash Flow	Market	Difference
minate	d Swaps			\$ -	_			\$ -	\$ +	\$ -	\$ -	\$	\$ -
					_							-	
		Curren	nt Fiscal	Year - Total S	Swaps					th Flow		Mark to	
		Curre	nt Fiscal	Year - Total S	Swaps			Prior	Current		Cumulative Cash Flow	Current Mark to	Notional
		Curre	nt Fiscal	Year - Total S	Swaps			Prior Month		h Flow Fiscal YTD	Cumulative Cash Flow		
	ent Year		nt Fiscal		Swaps			Month	Current Month	Fiscal YTD	Cash Flow	Current Mark to Market	Notional Difference
	ent Year erminated		nt Fiscal	Year - Total \$ \$ 130,000,000	ôwaps			Month	Current Month	Fiscal YTD		Current Mark to Market	Notional Difference
			nt Fiscal	\$ 130,000,000		Data S	nuan Bostfo	Month \$ (502,451)	Current Month \$ (615,774)	Fiscal YTD	Cash Flow \$ (65,680,042)	Current Mark to Market	Notional Difference
			nt Fiscal	\$ 130,000,000	terest		wap Portfo	Month \$ (502,451)	Current Month \$ (615,774)	Fiscal YTD	Cash Flow \$ (65,680,042)	Current Mark to Market \$ 100,277,134	Notional Difference \$ (29,722,8
tive & 1			nt Fiscal	\$ 130,000,000	terest		wap Portfo Comparison	Month \$ (502,451)	Current Month \$ (615,774)	Fiscal YTD \$ (5,217,180) \$ Swap/VRDO	Cash Flow \$ (65,680,042) Cash Flow	Current Mark to Market	Notional Difference \$ (29,722,8 Comparison
tive & 1			nt Fiscal	\$ 130,000,000	terest		-	Month \$ (502,451)	Current Month \$ (615,774)	Fiscal YTD	Cash Flow \$ (65,680,042) Cash Flow	Current Mark to Market \$ 100,277,134 Cash Flow 0	Notional Difference \$ (29,722,8 Comparison
tive & 1	erminated		nt Fiscal	\$ 130,000,000	terest		-	Month \$ (502,451)	Current Month \$ (615,774)	Fiscal YTD \$ (5,217,180) \$ Swap/VRDO	Cash Flow \$ (65,680,042) Cash Flow	Current Mark to Market \$ 100,277,134 Cash Flow 0	Notional Difference \$ (29,722,8 Comparison
tive & 1	0 (10,000)		nt Fiscal	\$ 130,000,000	terest		-	Month \$ (502,451)	Current Month \$ (615,774)	Fiscal YTD \$ (5,217,180) \$ Swap/VRDO	Cash Flow \$ (65,680,042) Cash Flow	Current Mark to Market \$ 100,277,134 Cash Flow 0 Synthetic Fixed vs	Notional Difference \$ (29,722,8 Comparison Fixed Rate De Cash Flow to D
tive & 1	0 (10,000) (20,000)		nt Fiscal	\$ 130,000,000	terest		-	Month \$ (502,451)	Current Month \$ (615,774)	Fiscal YTD \$ (5,217,180) \$ Swap/VRDO	Cash Flow \$ (65,680,042) Cash Flow	Current Mark to Market \$ 100,277,134 Cash Flow 0	Notional Difference \$ (29,722,8 Comparison Fixed Rate De Cash Flow to D
tive & 1	0 - (10,000) - (20,000) - (30,000) - (40,000) -		nt Fiscal	\$ 130,000,000	terest		-	Month \$ (502,451)	Current Month \$ (615,774)	Fiscal YTD \$ (5,217,180) \$ Swap/VRDO	Cash Flow \$ (65,680,042) Cash Flow	Current Mark to Market \$ 100,277,134 Cash Flow 0 Synthetic Fixed vs Synthetic Fixed =	Notional Difference \$ (29,722,8 Comparison Fixed Rate De Cash Flow to E \$91,558,75
tive & 1	0 (10,000) (20,000) - (30,000) - (40,000) - (50,000) -		nt Fiscal	\$ 130,000,000	terest		-	Month \$ (502,451)	Current Month \$ (615,774)	Fiscal YTD \$ (5,217,180) \$ Swap/VRDO	Cash Flow \$ (65,680,042) Cash Flow	Current Mark to Market \$ 100,277,134 Cash Flow 0 Synthetic Fixed vs Synthetic Fixed =	Notional Difference \$ (29,722,8 Comparison Fixed Rate De Cash Flow to D \$91,558,75
tive & 1	erminated (10,000) - (20,000) - (30,000) - (40,000) - (50,000) - (50,000) -		nt Fiscal	\$ 130,000,000	terest		-	Month \$ (502,451)	Current Month \$ (615,774)	Fiscal YTD \$ (5,217,180) \$ Swap/VRDO	Cash Flow \$ (65,680,042) Cash Flow	Current Mark to Market \$ 100,277,134 Cash Flow (Synthetic Fixed vs Synthetic Fixed = Fixed Rate =	Notional Difference \$ (29,722,8 Comparison Fixed Rate De Cash Flow to E \$91,558,75
tive & 1	0 (10,000) (20,000) - (30,000) - (40,000) - (50,000) -		nt Fiscal	\$ 130,000,000	terest		-	Month \$ (502,451)	Current Month \$ (615,774)	Fiscal YTD \$ (5,217,180) \$ Swap/VRDO	Cash Flow \$ (65,680,042) Cash Flow	Current Mark to Market 100,277,134 Cash Flow O Synthetic Fixed vs Synthetic Fixed = Fixed Rate = Assumptions:	Notional Difference (29,722,8 Comparison Fixed Rate De Cash Flow to D \$91,558,758 \$106,151,46
Net receipts/(paymennts) 8 anit; (000's) 2 8	0 (10,000) - (20,000) - (30,000) - (40,000) - (50,000) - (60,000) - (80,000) - (80,000) - (90,000) -		nt Fiscal	\$ 130,000,000	terest		-	Month \$ (502,451)	Current Month \$ (615,774)	Fiscal YTD \$ (5,217,180) \$ Swap/VRDO	Cash Flow \$ (65,680,042) Cash Flow	Current Mark to Market \$ 100,277,134 Cash Flow (Synthetic Fixed vs Synthetic Fixed = Fixed Rate =	Notional Difference (29,722,8 Comparison Fixed Rate De Cash Flow to D \$91,558,755 \$106,151,46 ued at 5,10% in
Net receipts/(paymennts) (000's)	0 (10,000) - (20,000) - (30,000) - (40,000) - (50,000) - (560,000) - (70,000) - (80,000) - (90,000) - (100,000) -			\$ 130,000,000	terest		-	Month \$ (502,451)	Current Month \$ (615,774)	Fiscal YTD \$ (5,217,180) \$ Swap/VRDO	Cash Flow \$ (65,680,042) Cash Flow	Current Mark to Market \$ 100,277,134 Cash Flow (Synthetic Fixed vs Synthetic Fixed = Fixed Rate = Assumptions: - Fixed rate debt iss	Notional Difference \$ (29,722,8 Comparison Fixed Rate De Cash Flow to D \$91,558,754 \$106,151,46 \$106,151,46 ued at 5,10% in in Mar-07
Net receipts/(paymennts) 8 anits (000's)	0 (10,000) - (20,000) - (30,000) - (30,000) - (50,000) - (50,000) - (50,000) - (80,000) - (80,000) - (100,000) - (110,000) -	Swaps		\$ 130,000,000 In	terest Cash	Flow C	Comparison	Month \$ (502,451) lio	Current Month \$ (615,774)	Fiscal YTD) \$ (5,217,180) - Swap/VRDO - Fixed Debt C	Cash Flow (65,680,042) Cash Flow ash Flow	Current Mark to Market \$ 100,277,134 Cash Flow (C Synthetic Fixed vs Synthetic Fixed vs Synthetic Fixed real Fixed Rate = Assumptions: - Fixed rate debt iss Jun-06, and 4.93% (estimated TE rate - 'Synthetic' includes	Notional Difference \$ (29,722,8 Comparison Fixed Rate De Cash Flow to E \$91,558,75 \$106,151,46 ued at 5,10% in in Mar-07 s - Bioomberg) swap cash
Net receipts/(paymennts) (000's)	0 (10,000) - (20,000) - (30,000) - (30,000) - (50,000) - (50,000) - (50,000) - (80,000) - (80,000) - (100,000) - (110,000) -	Swaps		\$ 130,000,000	terest Cash	Flow C	Comparison	Month \$ (502,451) lio	Current Month \$ (615,774)	Fiscal YTD) \$ (5,217,180) - Swap/VRDO - Fixed Debt C	Cash Flow (65,680,042) Cash Flow ash Flow	Current Mark to Market \$ 100,277,134 Cash Flow (Synthetic Fixed vs Synthetic Fixed vs Synthetic Fixed state = Fixed Rate = Assumptions: - Fixed rate debt iss Jun-06, and 4.93% (estimated TE rate	Notional Difference \$ (29,722,8 Comparison Fixed Rate De Cash Flow to D \$91,558,754 \$106,151,46 ued at 5,10% in in Mar-07 s - Bioomberg) swap cash

Exhibit "C"

MONTHLY SUMMARY OF PAYROLL ACH PAYMENTS

March 2017

	AMOUNT	VENDOR	PURPOSE
3/3/2017 3/17/2017 3/31/2017	857,267.03 847,249.42 839,792.27 \$2,544,308.72	BANK OF AMERICA BANK OF AMERICA BANK OF AMERICA	ACH Payments for Payroll ACH Payments for Payroll ACH Payments for Payroll

Page 1 of 1

Exhibit "D"

IRWD Ledger Upg Includ	de Zero Amo	unt Payments: No ayee Address: No	Void Payme	nt Register Period From: 01-MAR-17	Report Date: 17-APR Page: To: 31-MAR Date: Void D	-17
Bank: Bank of A	America N.A	Branch: L	os Angeles	Account: Che	cking AP and PR	
Bank Account Cu	irrency: US	D	Payment	Currency: USD (US Dollar)		
Payment Number			Site	Address	Payment Amount	
	ocument: IR	WD CHECK				
375075 375167 375418	02-MAR-17	COUNTY OF RIVERSIDE Tran, Jason M (Jason) ZHANG, YONGCHAO	2724 GATEWAY DR HOME PAY		172.00	01-MAR-17 15-MAR-17 22-MAR-17
				Payment Document Subtot	al 230.68	
				Bank Account Subtot	al 230.68	
Report (Count: 3			Report Tot	al 238.68	
					Total V	oids

*** End of Report ***

D - 1

Payment	Type: All	USD (US L	ch : Los Angeles Dollar)	Displ	ay Supplier Add	ress: No	US DOITAL)	
ayment Number	Sequence Num	Date	Supplier Name	Site	Payment Amount	Cleared Date	Cleared Amount	Statu
	ent : IRWD CH							
375075		01-MAR-17	COUNTY OF RIVERSIDE	2724 GATEWAY DR	50,00			Voided
375076		01-MAR-17	COUNTY OF RIVERSIDE	2724 GATEWAY DR	50.00	01-MAR-17	50.00	Cleared
375077		01-MAR-17	SOUTH COAST AIR QUALITY MANAGEMEN' DISTRICT	DIAMOND	109.10	07-MAR-17	109.10	Reconciled
375078		01-MAR-17	JCI JONES CHEMICALS INC	CINCINNATI	8,196.72	02-MAR-17	8,196.72	Reconciled
375079		01-MAR-17	SOUTHERN CALIFORNIA EDISON COMPANY	ROSEMEAD	73.02	01-MAR-17	73.02	Reconciled
375080		01-MAR-17	THE GAS COMPANY	MONTEREY PARK 1	2,970.45	02-MAR-17	2,970.45	Reconciled
375081		01-MAR-17	AT&T	CAROL STREAM 1	1,661.41	03-MAR-17	1,661.41	Cleared
375082		01-MAR-17	FRONTIER CALIFORNIA INC.	CINCINNATI	50,94	03-MAR-17	50.94	Reconciled
375083		01-MAR-17		BALTIMORE T	1,378.90	06-MAR-17	1,378.90	Cleared
375084		02-MAR-17	AAF INTERNATIONAL		1,339.39	20-MAR-17	1,339.39	Reconciled
375085			AIRGAS, INC.		290,93	20-MAR-17	290.93	Reconciled
375086			ALEXANDER'S CONTRACT SERVICES INC.	,	125.00	08-MAR-17	125.00	Reconciled
375087		02-MAR-17	ALL AMERICAN SEWE	R	382,21	14-MAR-17	382.21	Reconciled
375088		02-MAR-17	ALPHA TRAFFIC SERVICES, INC.		1,760.00	22-MAR-17	1,760.00	Reconciled
375089		02-MAR-17	ANTHEM BLUE CROSS		281.97	07-MAR-17	281.97	Reconciled
375090			ANTHEM BLUE CROSS		208.43	07-MAR-17	208.43	Reconciled
375091			ANTHEM BLUE CROSS		546.33	07-MAR-17	546.33	Reconciled
375092			ANTHEM BLUE CROSS		546.33	07-MAR-17	546.33	Reconciled
375093		02-MAR-17	AT&T		9,429.95	09-MAR-17	9,429.95	Reconciled
375094		02-MAR-17			48,57	09-MAR-17	48.57	Reconciled
375095		02-MAR-17			51.74	08-MAR-17	51.74	Reconciled
375096		02-MAR-17			3,783.65	09-MAR-17	3,783.65	Reconciled
375097			AT&T INTERNET SERVICES		2,075.61	09-MAR-17	2,075.61	Reconciled
375098		02-MAR-17	ATHENS SERVICES		8,413.85	07-MAR-17	8,413.85	Reconciled
375099			AUTOZONE PARTS, INC.		247.67	10-MAR-17	247.67	Reconciled
375100		02-MAR-17		D	231.02	06-MAR-17	231.02	Cleared

) Leager Upgrade		rayment Register	FOI OI-MAR-1	. 10	-mure T		Report Date.	1, 1111 201	T. TO . T
IK: Bank of America N.A.	Branch : Los	Angeles	Account:	Checking	AP and	l PR	Page:	2	
Bank Account Currency: USD	(US Dollar)		Payment	Currency	y: USI) (US	Dollar)		
Payment Type: All		Di	isplay Supplie	er Addres:	s: No				

Payment Number	Sequence Num Date	Supplier Name	Payment Amount		Cleared Amount	Status
	ment : IRWD CHECK					
375101	02-MAR-17	BIOMAGIC INC	12,636.91	09-MAR-17	12,636.91	Reconciled
375102	02-MAR-17	BLAIRS TOWING INC	100.00	20-MAR-17	100.00	Reconciled
375103	02-MAR-17	BROOKFIELD HOMES	235,718.45	17-MAR-17	235,718.45	Reconciled
375104	02-MAR-17	CALIFORNIA BARRICADE RENTAL, INC.	6,930.00	13-MAR-17	6,930.00	Reconciled
375105	02-MAR-17	CANON FINANCIAL SERVICES, INC	9,291.83	06-MAR-17	9,291.83	Cleared
375106	02-MAR-17	CANON SOLUTIONS AMERICA, INC.	42.32	06-MAR-17	42.32	Cleared
375107	02-MAR-17	CITY OF NEWPORT BEACH	1,079.18	07-MAR-17	1,079.18	Reconciled
375108	02-MAR-17	CITY OF SANTA ANA	171.28	06-MAR-17	171.28	Cleared
375109	02-MAR-17	CITY OF TUSTIN	499.69	06-MAR-17	499.69	Cleared
375110	02-MAR-17	COMMERCE ENERGY INC	77.37	06-MAR-17	77.37	Cleared
375111	02-MAR-17	COX COMMUNICATIONS, INC.	3,467.68	07-MAR-17	3,467.68	Reconciled
375112	02-MAR-17	CR & R INCORPORATED	282.82	08-MAR-17	282.82	Reconciled
375113	02-MAR-17	DIRECTV INC	245.06	08-MAR-17	245.06	Reconciled
375114	02-MAR-17	FEDEX	234.10	07-MAR-17	234.10	Reconciled
375115	02-MAR-17	FISHER SCIENTIFIC COMPANY LLC	1,373.44	06-MAR-17	1,373.44	Cleared
375116	02-MAR-17	FRONTIER CALIFORNIA INC.	573.97	09-MAR-17	573.97	Reconciled

375117	02-MAR-17	FULLER TRUCK	3,363.20	06-MAR-17	3,363,20	Cleared
		ACCESSORIES				
375118	02-MAR-17	GRAINGER	825.06	06-MAR-17	825.06	Cleared
375119	02-MAR-17	HAAKER EQUIPMENT	2,475.70	07-MAR-17	2,475,70	Reconciled
		COMPANY				
375120	02-MAR-17	INDUSTRIAL METAL	143.05	07-MAR-17	143.05	Reconciled
		SUPPLY CO				
375121	02-MAR-17	IRVINE COMMUNITY	250.00	08-MAR-17	250.00	Reconciled
		DEVELOPMENT				
		COMPANY LLC				
375122	02-MAR-17	IRWD-PETTY CASH	1,220.45	03-MAR-17	1,220.45	Reconciled
		CUSTODIAN				
375123	02-MAR-17	JCI JONES	7,964.40	08-MAR-17	7,964.40	Reconciled
		CHEMICALS INC				
375124	02-MAR-17	LENNAR HOMES	210.00	07-MAR-17	210.00	Reconciled
375125	02-MAR-17	LU'S LIGHTHOUSE,	6,279.82	07-MAR-17	6,279.82	Reconciled
		INC.				
375126	02-MAR-17	MARVIN GARDENS LLC	2,593.70		2,593.70	
IRWD Ledger Upgrade		Payment Register For	01-MAR-17 To	31-MAR-17	Report Date: 17.	-APR-2017 13:16
BANK: Bank of America N.A.	Branc	ch ; Los Angeles	Account: Check		Page:	3
Bank Account Currency:	USD (US I	Oollar)	Payment Curr	ency: USD (US	Dollar)	
Payment Type: All		Displ	ay Supplier Add	ress: No		

Payment Number Se	equence Num Date	Supplier Name	Site	Payment Amount	Cleared Date	Cleared Amount	Statu
Payment Document							
375127	02-MAR-17	MOORE INDUSTRIES INTERNATIONAL, INC.		3,324.37	08-MAR-17	3,324.37	Reconciled
375128	02-MAR-17	MSC INDUSTRIAL SUPPLY CO		611.78	10-MAR-17	611.78	Reconciled
375129	02-MAB-17	MUTUAL PROPANE		147.42	07-MAR-17	147.42	Reconciled
375130	02-MAR-17			35.00	31-MAR-17	35.00	Reconciled
375131	02-MAR-17	NEWPORT WINDOW MAINTENANCE INC		2,314.00	14-MAR-17	2,314.00	Reconciled
375132	02-MAR-17	OLIN CORPORATION		2,977.84	08-MAR-17	2,977.84	Reconciled
375133	02-MAR-17	ORANGE COUNTY AUTO PARTS CO		1,497.44	06-MAR-17	1,497.44	Cleared
375134	02-MAR-17	ORANGE COUNTY MOSQUITO AND		199,90	17-MAR-17	199,90	Reconciled
		VECTOR CONTROL DISTRICT					
375135	02-MAR-17	PERKINELMER HEALTH SCIENCES INC		849.83	13-MAR-17	849.83	Reconciled
375136	02-MAR-17	PILLSBURY WINTHROP SHAW PITTMAN LLP		416.50	06-MAR-17	416.50	Cleared
375137	02-MAR-17	PINNACLE TOWERS LLC		692.68	09-MAR-17	692.68	Reconciled
375138	02-MAR-17	RAINBOW DISPOSAL CO INC		357.36	09-MAR-17	357.36	Reconciled
375139	02-MAR-17	RAM AIR ENGINEERING INC		3,529.17	07-MAR-17	3,529.17	Reconciled
375140	02-MAR-17	REACH EMPLOYEE ASSISTANCE INC		954.80	14-MAR-17	954.80	Reconciled
375141		RED WING SHOES		155.15	07-MAR-17	155.15	Reconciled
375142	02-MAR-17	RELIANCE STANDARD LIFE INSURANCE COMPANY		25,413.41	10-MAR-17	25,413.41	Reconciled
375143	02-MAR-17	RINCON TRUCK CENTER INC.		1,118.95	06-MAR-17	1,118.95	Cleared
375144	02-MAR-17	SANTA MARGARITA FORD		365.99	06-MAR-17	365.99	Cleared
375145	02-MAR-17	SCHINDLER ELEVATOR CORPORATION		188.97	20-MAR-17	188.97	Reconciled
375146	02-MAR-17	SOUTH COAST ANSWERING SERVICE		538.99	07-MAR-17	538,99	Reconciled
375147	02-MAR-17			11.66	06-MAR-17	11.66	Cleared
IRWD Ledger Upgrad	A.		Register For	01-MAR-17 To	31-MAR-17	Report Date: 17	-APR-2017 1

IRWD Ledger Upgrade Payment Register For 01-MAR-17 To 31-MAR-17 Report Date: 17-APR-2017 13:16 BANK: Bank of America N.A. Branch : Los Angeles Account: Checking AP and PR Page: 4 Bank Account Currency: USD (US Dollar) Payment Currency: USD (US Dollar) Payment Type: All Display Supplier Address: No

Payment Number	Sequence Num Date	Supplier Name	Site	Payment Amount	Cleared Date	Cleared Amount	Status
Payment Docum	ent : IRWD CHECK						
375148	02-MAR-17	SOUTHERN CALIFORNIA EDISON COMPANY		575,230.38	06-MAR-17	575,230.38	Cleared
375149	02-MAR-17	SPARKLETTS		420.23	09-MAR-17	420.23	Reconciled
375150	02-MAR-17	TESTAMERICA LABORATORIES, INC		297.15	07-MAR-17	297.15	Reconciled
375151	02-MAR-17	THE GAS COMPANY		2,824.98	10-MAR-17	2,824.98	Reconciled
375152	02-MAR-17	TRUCPARCO		3,440.53	10-MAR-17	3,440.53	Reconciled
375153	02-MAR-17	ULINE INC		856.28	13-MAR-17	856.28	Reconciled
375154	02-MAR-17	UNITED PARCEL SERVICE INC		127.17	07-MAR-17	127.17	Reconciled

375155	02-MAR-17	VERIZON WIRELESS		5,552.14	07-MAR-17	5,552.14	Reconciled
		SERVICES LLC					n 11 1
375156	02-MAR-17	WALTERS WHOLESALE		98.14	07-MAR-17	98.14	Reconciled
		ELECTRIC		505 00		605 00	D
375157	02-MAR-17			685.00	10-MAR-17	685.00	Reconciled
		INC		0.016.11	07 100 17	3,016.11	Reconciled
375158	02-MAR-17	WEST COAST SAND &		3,016.11	07-MAR-17	3,016.11	Reconciled
		GRAVEL INC.		956.64	06-MAR-17	956.64	Cleared
375159	02-MAR-17	ZEE MEDICAL		956.64	06-MAR-17	956.64	Cleared
		SERVICE CO		10.07	03-MAR-17	42.27	Reconciled
375160	02-MAR-17			42.27	03-MAR-17	42.21	Reconciled
		(Malcolm)		800.05	00 100 17	700.05	Reconciled
375161	02-MAR-17			702.05	09-MAR-17	702.05	Reconciled
		Jr (James)		445 60	03-MAR-17	445.63	Reconciled
375162	02-MAR-17			445.63	03-MAR-1/	445.03	Reconcised
		(Debbie)		1,097.24	06-MAR-17	1,097.24	Cleared
375163	02-MAR-17			1,097.24	06-MAR-17	1,097,24	Cleared
		(Tim)		72.14	02-MAR-17	72,14	Reconciled
375164	02-MAR-17	Mossbarger,		/2.14	02-MAR-17	12.14	Reconcised
0.000	00 100 17	Anthony J (Tony)		302.67	06-MAR-17	302.67	Cleared
375165	02-MAR-17	Oldewage, Lars D (Lars)		302.07	00-MAR-17	502.07	Cleared
375166	02-MAR-17			134.89	06-MAR-17	134.89	Cleared
373166	02-FLAR-17	W (Carl)		124.02	00-1441-17	154.05	CICALCO
2261.62	02-MAR-17			172.00			Voided
375167	02-MAR-17	(Jason)		172.00			Voided
375168	03-MAR-17		300	383.22	06-MAR-17	383.22	Cleared
375168	03-MAR-17	CITE OF TOSTIN	CENTENNIAL	202.22	00-144-17	565.22	CIGHICU
375169	03-MAR-17	HASLER INC.	TAMPA	3,612.74	09-MAR-17	3,612.74	Reconciled
375170	03-MAR-17		PO BOX	500.00	10-MAR-17	500.00	Reconciled
575170	0.5-PIMK-17	WATER DISTRICT	30203	200,00	10 1111(17	000100	necomoriou
375171	02-MAD-17	SANTA ROSA	PAY	51,86	07-MAR-17	51.86	Reconciled
375171	0.3-MAR-17	NEIGHBORHOOD ASSO		51.00	OF THE IT	51:00	neconorica
375172	06-MAR-17		PO BOX	203,12	10-MAR-17	203.12	Reconciled
212112	00 PAR-17	THE LING	84069	200.12	10 1041 17	200112	
IRWD Ledger Upgrade		Paumont		01-MAR-17 To	31-MAR-17	Report Date: 17-	-APR-2017 13:16
BANK: Bank of America N.A.	Branc			Account: Check			5
DAWK; DAIK OF AMELICA N.A.	DI alic	. LOS Algeres		necounte, check		Idge,	0

BANK: Bank of America N.A. Branch : Los Angeles Bank Account Currency; USD (US Dollar) Payment Type; All

Account: Checking AP and PR Page: Payment Currency: USD (US Dollar) Display Supplier Address: No

Payment Number Sequence		Supplier Name	Site	Payment Amount		Cleared Amount	Status
Payment Document : IRWD							
375173	06-MAR-17	AFLAC	1932 WYNNTON RD	6,885.92	13-MAR-17	6,885.92	Reconciled
375174	06-MAR-17	COLONIAL LIFE & ACCIDENT INSURANC	COLUMBIA	1,363.58	10-MAR-17	1,363,58	Reconciled
375175	06-MAR-17	HARTFORD LIFE AND ACCIDENT INSURANCE COMPANY		168.72	10-MAR-17	168.72	Reconciled
375176	06-MAR-17	PRE-PAID LEGAL SERVICES INC	PO BOX 2629	2,319.14	14-MAR-17	2,319.14	Reconciled
375177	06-MAR-17	CLEARINGHOUSE	PHOENIX	477.67	10-MAR-17	477.67	Reconciled
375178	06-MAR-17	IRWD EMPLOYEE ASSOCIATION	15600 SC	1,330.00	08-MAR-17	1,330.00	Reconciled
375179	06-MAR-17	PERS LONG TERM CARE	PASADENA	900.50	13-MAR-17	900.58	Reconciled
375180	07-MAR-17	ASSOCIATION OF CALIFORNIA WATER AGENCIES/JPIA		32,872.07	14-MAR-17	32,872.07	Reconciled
375181	07-MAR-17	AVISTA TECHNOLOGIES, INC		8,365.84	13-MAR-17	8,365.84	Reconciled
375182	07-MAR-17	BANK OF NEW YORK MELLON TRUST COMPANY NA		100.00	13-MAR-17	100.00	Reconciled
375183	07-MAR-17			24.73	07-APR-17	24.73	Reconciled
375184	07-MAR-17	BLOOMFIELD, JAMES		39.49	15-MAR-17	39.49	Reconciled
375185	07-MAR-17	BROOKFIELD RESIDENTIAL		727.19	30-MAR-17	727.19	Reconciled
375186	07-MAR-17	C L OLSON & ASSOCIATES, INC.		3,700.00	10-MAR-17	3,700.00	Reconciled
375187	07-MAR-17	CHARLES P CROWLEY COMPANY INC		495.42	17-MAR-17	495.42	Reconciled
375188	07-MAR-17	CHEN, CHIEN LIAN		23.20			Negotiable
375189	07-MAR-17	CHEUNG, RYAN		101.75	10-MAR-17	101.75	Reconciled
375190	07-MAR-17	CHINNERY, DOROTHY		89.42	15-MAR-17	89.42	Reconciled
375191	07-MAR-17	CLA-VAL COMPANY		357.48	09-MAR-17	357.40	Reconciled
375192	07-MAR-17	COLE-PARMER INSTRUMENT CO		145.91	13-MAR-17	145.91	Reconciled
375193	07-MAR-17	COOPER, JEFF		31,57	13-MAR-17	31.57	Reconciled
375194	07-MAR-17	COREPOWER YOGA		206.08	24-MAR-17	206.08	Reconciled
375195	07-MAR-17	DUNN, MIKE		222.69	17-MAR-17	222.69	Reconciled
375196	07-MAR-17	EISEL ENTERPRISES INC		1,854.65	31-MAR-17	1,854.65	Reconciled
375197	07-MAR-17	ELABRA INC		1,500.00	14-MAR-17	1,500.00	Reconciled
375198	07-MAR-17	EMPLOYEE BENEFIT SPECIALIST, INC		1,190.00	14-MAR-17	1,190.00	Reconciled
375199	07-MAR-17			1,041.27	13-MAR-17	1,041.27	Reconciled
IRWD Ledger Upgrade		Payment	Register Fo	r 01-MAR-17 To	31-MAR-17	Report Date: 17	-APR-2017 13:1
BANK: Bank of America N.	A. Branc	h : Los Angeles		Account: Check	ing AP and PI	R Page:	6
Bank Account Curren	icy: USD (US D	ollar)		Payment Curr	ency: USD (US Dollar)	

https://ebsprod.irwd.com:4443/OA_CGI/FNDWRR.exe?temp_id=66272908

Payment Type: All

Display Supplier Address: No

Payment Number	Sequence Num Date	Supplier Name Si	te Payment Amount	Cleared Date	Cleared Amount	Status
	ent : IRWD CHECK					
375200	07-MAR-17	FFP BURBANK LLC	1,286.07	09-MAR-17	1,286.07	Reconciled
375201	07-MAR-17		6,526.39	13-MAR-17	6,526.39	Reconciled
375202	07-MAR-17	FISHER SCIENTIFIC COMPANY LLC	2,979.21	13-MAR-17	2,979.21	Reconciled
375203	07-MAR-17	FLETCHER, LAURA	12.09	14-MAR-17	12.09	Reconciled
375204	07-MAR-17		271.88	13-MAR-17	271.88	Reconciled
375205	07-MAR-17		387.90	10-MAR-17	387.90	Reconciled
375206	07-MAR-17		2,103.53	14-MAR-17	2,103.53	Reconciled
375207	07-MAR-17		94.08	13-MAR-17	94.08	Reconciled
375208	07-MAR-17		1,292.58	10-MAR-17	1,292.58	Reconciled
375209	07-MAR-17		606.28	10-MAR-17	606.28	Reconciled
375210	07-MAR-17		806.17	13-MAR-17	806,17	Reconciled
375211	07-MAR-17		1,569.12	13-MAR-17	1,569.12	Reconciled
375212	07-MAR-17	HACH COMPANY	2,990.06	13-MAR-17	2,990.06	Reconciled
375213	07-MAR-17	HARRINGTON INDUSTRIAL PLASTICS LLC	9,633.38	10-MAR-17	9,633.38	Reconciled
375214	07-MAR-17	HOU, WEI	18.75	23-MAR-17	18.75	Reconciled
375215	07-MAR-17	HUANG, BENSON	95.64	09-MAR-17	95.64	Reconciled
375216	07-MAR-17	IRVINE UNIFIED SCHOOL DISTRICT	531.06	14-MAR-17	531.06	Reconciled
375217	07-MAR-17	JOHN MICHAEL COVAS	191.70	16-MAR-17	191.70	Reconciled
375218	07-MAR-17	LOWE, IAN	63.63	06-APR-17	63.63	Reconciled
375219	07-MAR-17	LYNDE-ORDWAY CO., INC.	504.00	09-MAR-17	504.00	Reconciled
375220		MC MASTER CARR SUPPLY CO	4,227.48	13-MAR-17	4,227.48	Reconciled
375221	07-MAR-17	MCR TECHNOLOGIES	7,295.32	09-MAR-17	7,295.32	Reconciled
375222	07-MAR-17	MEASUREMENT CONTROL SYSTEMS	362.36	09-MAR-17	362.36	Reconciled
375223	07-MAR-17	MSC INDUSTRIAL SUPPLY CO	317.56	15-MAR-17	317.56	Reconciled
375224	07-MAR-17	NAPOLITANO, JAMES	4.29	13-MAR-17	4.29	Reconciled
375225	07-MAR-17	OH, BYUNG	49.56	14-MAR-17	49.56	Reconciled
375226	07-MAR-17	ONESOURCE DISTRIBUTORS LLC	82.26	13-MAR-17	82.26	Reconciled
375227	07-MAR-17	ORANGE COUNTY SHERIFF'S OFFICE	62.50	15-MAR-17	62.50	Reconciled

SHERIFF'S OFFICE IRWD Ledger Upgrade Payment Register For 01-MAR-17 To 31-MAR-17 Report Date: 17-APR-2017 13:16 BANK: Bank of America N.A. Branch : Los Angeles Account: Checking AP and PR Page: 7 Bank Account Currency: USD (US Dollar) Payment Currency: USD (US Dollar) Fayment Type: All Display Supplier Address: No

Display	Supplier	Address:	No

Payment Number	Sequence Num Date	Supplier Name	Site	Payment Amount		Cleared Amount	Status
	ent : IRWD CHECK						
375228	07-MAR-17	PACIFIC COAST BOLT CORP		395,99	10-MAR-17	395.99	Reconciled
375229	07-MAR-17	PARK PLACE MICHELSON LLC		143.78	16-MAR-17	143.78	Reconciled
375230	07-MAR-17	PESE, SILI		14.14	10-MAR-17	14.14	Reconciled
375231	07-MAR-17	PRAXAIR DISTRIBUTION INC		337.47	13-MAR-17	337.47	Reconciled
375232	07-MAR-17	RANCHO SANTA FE APTS		69.94	16-MAR-17	69.94	Reconciled
375233	07-MAR-17	RODRIGUEZ, JODY		71.93	14-MAR-17	71.93	Reconciled
375234	07-MAR-17			346.96	10-MAR-17	346.96	Reconciled
375235	07-MAR-17	SANTA MARIA APTS		423.40	16-MAR-17	423.40	Reconciled
375236	07-MAR-17	SDC TECHNOLOGIES		156.32	15-MAR-17	156.32	Reconciled
375237	07-MAR-17	SHAMROCK SUPPLY CO	1	59.33	13-MAR-17	59.33	Reconciled
375238	07-MAR-17	SONOMA APTS		30.07	16-MAR-17	30.87	Reconciled
375239	07-MAR-17			4.06	16-MAR-17	4.06	Reconciled
375240	07-MAR-17			21.76	15-MAR-17	21.76	Reconciled
375241	07-MAR-17			370.07	15-MAR-17	370.07	Reconciled
375242	07-MAR-17			241.22	15-MAR-17	241.22	Reconciled
375243	07-MAR-17			215,11	15-MAR-17	215.11	Reconciled
375244	07-MAR-17	TRIPAC MARKETING		321.72	10-MAR-17	321.72	Reconciled
375245	08-MAR-17		CARLSBAD	36,701.00	15-MAR-17	36,701.00	Reconciled

		TECHNOLOGIES LLC				
375246	09-MAR-17	AIR RESOURCES	1,240.00	14-MAR-17	1,240.00	Reconciled
		BOARD				
375247	09-MAR-17	AIR TECHNOLOGY	289.00	23-MAR-17	289.00	Reconciled
		LABORATORIES				
375248	09-MAR-17	ALEXANDER'S	113,465.79	14-MAR-17	113,465,79	Reconciled
		CONTRACT SERVICES,				
		INC.				
375249	09-MAR-17	ALPHA TRAFFIC	570.00	14-MAR-17	570.00	Reconciled
		SERVICES, INC.				
375250	09-MAR-17	ARCADIS U.S., INC.	1,983.05	15-MAR-17	1,983.05	Reconciled
375251	09-MAR-17	AT&T	4,009.10	16-MAR-17	4,009.10	Reconciled
375252	09-MAR-17	AUTOZONE PARTS,	213.01	20-MAR-17	213.01	Reconciled
		INC.				
IRWD Ledger Upgrade		Payment Register For	01-MAR-17 To	31-MAR-17	Report Date: 17-	-APR-2017 13:16
BANK: Bank of America N.A.	Branc	h : Los Angeles	Account: Check	ing AP and PR	Page:	8

BANK: Bank of America N.A. Branch : Los Angeles Bank Account Currency: USD (US Dollar) Payment Type: All

Account: Checking AP and PR Page: Payment Currency: USD (US Dollar) Display Supplier Address: No

Cleared

Payment Number	Sequence Num Date	Supplier Name	Site Payment Amount		Cleared Amount	Statu
	ent : IRWD CHECK					
375253	09-MAR-1	7 BANK OF NEW YORK MELLON TRUST COMPANY NA	1,586.00	14-MAR-17	1,586.00	Reconciled
375254	09-MAR-1	7 BILL'S SWEEPING SERVICE INC	460.00	14-MAR-17	460.00	Reconciled
375255	09-MAR-1	7 BLOOMBERG FINANCE LP	12,465.00	13-MAR-17	12,465.00	Reconciled
375256	09-MAR-1		1,107.71	13-MAR-17	1,107.71	Reconciled
375257	09-MAR-1		15,101.39	13-MAR-17	15,101.39	Reconciled
375258	09-MAR-1	7 CAMBRIA APARTMENTS	2,312.35	16-MAR-17	2,312.35	Reconciled
375259	09-MAR-1	7 CAMERON-COLE, LLC	1,525.53	14-MAR-17	1,525.53	Reconciled
375260	09-MAR-1	7 CANON FINANCIAL SERVICES, INC	1,312.40	13-MAR-17	1,312.40	Reconciled
375261	09-MAR-1	7 CANON SOLUTIONS AMERICA, INC.	1,176.48	13-MAR-17	1,176.48	Reconciled
375262	09-MAR-1	7 CAPTIVE AUDIENCE MARKETING INC.	85.12	14-MAR-17	85.12	Reconciled
375263	09-MAR-1	7 CAROLLO ENGINEERS, INC	129,247.65	17-MAR-17	129,247.65	Reconciled
375264	09-MAR-1	7 CHO DESIGN ASSOCIATES, INC	9,000.00	14-MAR-17	9,000.00	Reconciled
375265	09-MAR-1	7 CITY CIRCUIT BREAKERS	188.56	16-MAR-17	188.56	Reconciled
375266	09-MAR-1	7 CITY OF ORANGE	133.83	14-MAR-17	133.83	Reconciled
375267		7 CLEAN ENERGY	3,339,24	20-MAR-17	3,339.24	Reconciled
375268		7 COMMERCIAL DOOR OF ORANGE COUNTY, INC.	285.80	15-MAR-17	285,80	Reconciled
375269	09-MAR-1	7 CONTROLLED KEY SYSTEMS INC	1,823.63	14-MAR-17	1,823.63	Reconciled
375270	09-MAR-1	7 COUNTY OF ORANGE	2,700.00	15-MAR-17	2,700.00	Reconciled
375271	09-MAR-1	7 CULLIGAN OF SANTA ANA	6,008.55	13-MAR-17	6,008.55	Reconciled
375272	09-MAR-1	7 DATA CLEAN CORPORATION	542.00	14-MAR-17	542.00	Reconciled
375273	09-MAR-1	7 DEE JASPAR & ASSOCIATES, INC.	109,149.30	15-MAR-17	109,149.30	Reconciled
375274	09-MAR-1	7 DELL MARKETING LP	38,692.49	13-MAR-17	38,692.49	Reconciled
375275		7 DETECTION INSTRUMENTS CORP	778.49	21-MAR-17	778.49	Reconciled
375276	09-MAR-1		77.25	16-MAR-17	77.25	Reconciled
375277		7 DISCOUNT COURIER SERVICE	134.94	13-MAR-17	134.94	Reconciled
IRWD Ledger Upg	rade	Payment F	Register For 01-MAR-17 To	31-MAR-17	Report Date: 17	-APR-2017 13
BANK: Bank of		nch : Los Angeles	Account: Check			9
					TTO Delles \	

BANK: Bank of America N.A. Branch : Los Angeles Bank Account Currency: USD (US Dollar) Payment Type: All

Account: Checking AP and PR Page: Payment Currency: USD (US Dollar) Display Supplier Address: No

Payment Number Payment Docum	Sequence Num Date	Supplier Name	Site	Payment	Amount	Cleared Date	Cleared Amount	Status
375278	09-MAR-17	DISCOVERY SCIENCE CENTER OF ORANGE COUNTY		13,:	284.60	13-MAR-17	13,284.60	Reconciled
375279	09-MAR-17	EAGLE AERIAL PHOTOGRAPHY, INC.		30,3	203.25	20-MAR-17	30,203.25	Reconciled
375280	09-MAR-17	EHS INTERNATIONAL, INC		1,	300.00	13-MAR-17	1,800.00	Reconciled
375281	09-MAR-17	ENVIRONMENTAL ENGINEERING AND CONTRACTING, INC.		13,	147.50	14-MAR-17	13,147.50	Reconciled
375282	09-MAR-17	EXECUTIVE LIGHTING		з,	112,53	14-MAR-17	3,112.53	Reconciled
375283 375284	09-MAR-17 09-MAR-17	FFP BURBANK LLC FIRST CHOICE			158.92 636.42	14-MAR-17 15-MAR-17	1,158.92 1,636.42	Reconciled Reconciled

		SERVICES				
375285	09-MAR-17	FISERV	17,841.83	13-MAR-17	17,841.83	Reconciled
375286	09-MAR-17	FLEET SOLUTIONS	6,267.73	14-MAR-17	6,267.73	Reconciled
575200	05 144(17	LLC	-,		,	
375287	09-MAR-17	FORESITE ESCROW,	11,125.00	14-MAR-17	11,125.00	Reconciled
575267	05 1000 17	INC.			,	
375288	09-MAR-17	FRONTIER	269.06	16-MAR-17	269.06	Reconciled
575266	05 101(17	CALIFORNIA INC.	200100			
375289	09-MAR-17	FULLER TRUCK	7,283,90	13-MAR-17	7,283.90	Reconciled
575269	05 104(17	ACCESSORIES	.,======		.,	
375290	09-MAR-17	GANAHL LUMBER CO.	64.64	16-MAR-17	64.64	Reconciled
375291	09-MAR-17	GEORGE YARDLEY	1,224.46	13-MAR-17	1,224.46	Reconciled
575291	05 1111 17	CO., INC.	1,00,000		-,	
375292	09-MAR-17	GM SAGER	42,462.00	13-MAR-17	42,462.00	Reconciled
575252	00 1040 10	CONSTRUCTION	10, 110111			
		CO, INC.				
375293	09-MAR-17	HAAKER EQUIPMENT	75.49	14-MAR-17	75.49	Reconciled
3/3255	05 11/11 17	COMPANY	10112			
375294	09-MAR-17	HACH COMPANY	9,250.00	14-MAR-17	9,250.00	Reconciled
375295	09-MAR-17	HELPMATES STAFFING	18,643.97	13-MAR-17	18,643.97	Reconciled
515255	OD THEN I'	SERVICES	10,01010,	20 1001 21		
375296	09-MAR-17	HERC RENTALS INC.	2,837.07	15-MAR-17	2,837.07	Reconciled
375297	09-MAR-17	HOME DEPOT USA INC	1,396.92	15-MAR-17	1,396,92	Reconciled
375298	09-MAR-17	IBM CORPORATION	5,000.00	15-MAR-17	5,000.00	Reconciled
375299	09-MAR-17	INDUSTRIAL METAL	44.01	14-MAR-17	44.01	Reconciled
515255	03-PAR-17	SUPPLY CO	11:01	14 1000 27		10001101100
375300	09-MAR-17	IRON MOUNTAIN	1,653.98	13-MAR-17	1,653.98	Reconciled
212200	0.5-14241(-1.7	INFORMATION	1,000100	10 1011 11	1,000100	
		MANAGEMENT INC				
375301	09-MAR-17	IRWD-PETTY CASH	1,403.18	13-MAR-17	1,403.18	Reconciled
375301	05-PLAK-1/	CUSTODIAN	1,405.10	15 1000 17	1/100110	Reconcision
375302	00-MND-17	ISRANI, ANJADI	146 12	13-MAR-17	146.12	Reconciled
IRWD Ledger Upgrade	09-MAR-17	Payment Register H			Report Date: 17-	
BANK: Bank of America N.A.	Dwang	h : Los Angeles	Account: Check:			10
				ency: USD (US		
Bank Account Currency:	030 (05 L		splay Supplier Add		o portar 1	
Payment Type: All		DIS	shrah pubbiter woo	LC00, NO		

			ite Payment Amount		Cleared Amount	Statu
	ent : IRWD CHECK					
375303	09-MAR-	17 JAIYEN, RUDEEPORN	11.08			Negotiable
375304	09-MAR-		33.70	20-MAR-17	33.70	Reconciled
			200.00	22-MAR-17	200.00	Reconciled
375305	09-MAR-		298.68	15-MAR-17	298.68	Reconciled
375306	09-MAR-	17 JOE RHODES MAINT SERVICE INC	298.00	15-MAR-1/		
375307	09-MAR-	17 JOHN ROBINSON CONSULTING, INC.	26,307.00	20-MAR-17	26,307.00	Reconciled
375308	09-MAR-		34.76	12-APR-17	34.76	Reconciled
375309		17 KAZARIANS &	2,100.00	14-MAR-17	2,100.00	Reconciled
		ASSOCIATES, INC.		14 MAG 17	2,100.00	
375310	09-MAR-		31.51			Negotiable
375311	09-MAR-	17 KLEINFELDER, INC.	519.00	15-MAR-17	519.00	Reconciled
375312	09-MAR-	17 LA HABRA FENCE COMPANY INC	5,872.00	14-MAR-17	5,872.00	Reconciled
375313	09-MAR-	17 LADD, ANTHONY	13.46	21-MAR-17	13.46	Reconciled
375314	09-MAR-		4,897.50	13-MAR-17	4,897.50	Reconciled
075016	00 MBD		16.36			Negotiable
375315	09-MAR-			13-MAR-17	2,860.00	Reconciled
375316	09-MAR-	17 LINE-X OF SOUTH COAST	2,860.00	13-MAR-17	2,860.00	Reconciled
375317	09-MAR-	17 LUCAS, DENNIS	273.59	20-MAR-17	273.59	Reconciled
375318		17 MACCHIO, JOSEPH	17.64	21-MAR-17	17.64	Reconciled
375319		17 MAILFINANCE INC	7,489.54	16-MAR-17	7,489,54	Reconciled
375320		17 MALLEKPAFFEY, LENORE	1.99	16-MAR-17	1.99	Reconciled
375321	09-MAR-	17 MARINA LANDSCAPE MAINTENANCE, INC.	6,152.82	20-MAR-17	6,152.82	Reconciled
375322	09-MAR-		903,80	09-MAR-17	903.80	Reconciled
				20-MAR-17	1,300.00	Reconciled
375323	09-MAR-	17 MBC APPLIED ENVIRONMENTAL SCIENCES	1,300.00	20-MAR-17	1,500.00	RECONCILEO
375324	09-MAR-	<pre>17 MBF CONSULTING, INC.</pre>	6,609.54	20-MAR-17	6,609.54	Reconciled
375325	09-MAR-	17 MC MASTER CARR SUPPLY CO	319.05	13-MAR-17	319.05	Reconciled
375326	09-MAR-	17 MCBRIDE, LANCE	498.71	13-MAR-17	498.71	Reconciled
375327	09-MAR-		44.12	16-MAR-17	44.12	Reconciled
			7,762.58	15-MAR-17	7,762.58	Reconciled
375328	09-MAR-	17 MICHAEL BAKER INTERNATIONAL,	1,102.50	15-MAX-17	1,102.50	Reconcileo
		INC.	1 010 04	10 100 10	1 010 04	61
375329	09-MAR-	MANAGEMENT	1,018.24	13-MAR-17	1,018.24	Cleared
		CORPORATION				
375330	09-MAR-	<pre>17 MURALIDHAR, PRAVEEN</pre>	22.04			Negotiable
RWD Ledger Upg	rade		gister For 01-MAR-17 To	31-MAR-17	Report Date: 17	-APR-2017 13
BANK: Bank of		anch : Los Angeles	Account: Check Payment Curr	ing AP and PH	Page:	11
	unt Currenout HCD / I					

Cleared

	Sequence Num Date		ite Payment Amount			ed Amount	Status
	ent : IRWD CHECK						
375331	09-MAR-17	MYERS & SONS HI- WAY SAFETY, INC.	2,581.69	13-MAR-17		2,581.69	Reconciled
375332	09-MAR-17		1,402.50	13-MAR-17		1,402.50	Reconciled
375333	09-MAR-17		4,481.00	13-MAR-17		4,481.00	Reconciled
375334	09-MAR-17		1,700.25	14-MAR-17		1,700.25	Reconciled
375335		O'HAREN GOVERNMENT RELATIONS	6,500.00	14-MAR-17		6,500.00	Reconciled
375336	09-MAR-17	ONESOURCE DISTRIBUTORS LLC	268.08	13-MAR-17		268.08	Reconciled
375337	09-MAR-17	ORANGE COUNTY AUTO PARTS CO	479.91	13-MAR-17		479.91	Reconciled
375338	09-MAR-17	ORANGE COUNTY FIRE AUTHORITY	2,419.00	14-MAR-17		2,419.00	Reconciled
375339	09-MAR-17	ORANGE COUNTY TREASURER	332, 19	13-MAR-17		332.19	Reconciled
375340	09-MAR-17	ORRICK, HERRINGTON & SUTCLIFFE LLP	30,000.00	13-MAR-17		30,000.00	Reconciled
375341	09-MAR-17	P L HAWN CO INC	701.65	13-MAR-17		701.65	Reconciled
375342	09-MAR-17	PACIFIC EH&S SERVICES, INC.	581.35	21-MAR-17		581,35	Reconciled
375343	09-MAR-17	PAPER DEPOT DOCUMENT DESTRUCTION LLC	720.00	17-MAR-17		720.00	Reconciled
375344	09-MAR-17		1,826.36	14-MAR-17		1,826.36	Reconciled
375345	09-MAR-17		10,550.00	13-MAR-17		10,550.00	Reconciled
375346	09-MAR-17		107.31				Negotiable
375347	09-MAR-17		695.14	14-MAR-17		695.14	Reconciled
375348	09-MAR-17	PRIORITY MAILING SYSTEMS LLC	547.88	13-MAR-17		547,88	Reconciled
375349	09-MAR-17	PROJECT PARTNERS, INC.	7,717.50	14-MAR-17		7,717.50	Reconciled
375350	09-MAR-17	PRUDENTIAL OVERALL SUPPLY	4,795.06	14-MAR-17		4,795.06	Reconciled
375351	09-MAR-17		612.84	15-MAR-17		612.84	Reconciled
375352	09-MAR-17		347.97	05-APR-17		347.97	Reconciled
375353	09-MAR-17		5,945.00	14-MAR-17	- Di	5,945.00	Reconciled
375354	09-MAR-17		8,763.32	15-MAR-17		8,763.32	Reconciled
375355	09-MAR-17	R&B AUTOMATION, INC.	5,084.98	15-MAR-17		5,084.98	Reconciled
375356	09-MAR-17	REAL WATER CONSULTANTS INC.	2,370.00	13-MAR-17		2,370.00	Reconciled
		Payment Re ch : Los Angeles	gister For 01-MAR-17 To Account: Check Payment Curr Display Supplier Add	ing AP and PF ency: USD (۰.	Page:	-APR-2017 13:1 12

Payment Number	Sequence Num Date	Supplier Name	Site Payment Amount		Cleared Amount	Status
	ent : IRWD CHECK		Name(1993) - Constant (1993)	44444		
375357	09-MAR-17	REED, JAMES D	1,930.00	27-MAR-17	1,930.00	Reconciled
375358	09-MAR-17	RELIANCE SAFETY CONSULTANTS, INC.	1,886.92	21-MAR-17	1,886.92	Reconciled
375359	09-MAR-17		2,618.33	17-MAR-17	2,618.33	Reconciled
375360	09-MAR-17	RICHARD C. SLADE & ASSOCIATES LLC	96.00	15-MAR-17	96.00	Reconciled
375361	09-MAR-17	RIDGE, KRISTINA	22.34			Negotiable
375362	09-MAR-17	•	627.30	13-MAR-17	627.30	Reconciled
375363	09-MAR-17	ROCHESTER MIDLAND CORPORATION	2,154.60	14-MAR-17	2,154.60	Reconciled
375364	09-MAR-17	ROSEDALE - RIO BRAVO WATER STORAGE DISTRICT	31,936.02	24-MAR-17	31,936.02	Reconciled
375365	09-MAR-17	ROSEMOUNT INC.	8,413.33	14-MAR-17	8,413.33	Reconciled
375366	09-MAR-17	ROYAL WHOLESALE ELECTRIC	366.37	15-MAR-17	366.37	Reconciled
375367	09-MAR-17	RYAN HERCO PRODUCTS CORP	4,292.21	13-MAR-17	4,292.21	Reconciled
375368	09-MAR-17	SAFETY-KLEEN SYSTEMS, INC	246.50	14-MAR-17	246.50	Reconciled
375369	09-MAR-17	SAMSON, GRACE	158.54	29-MAR-17	158.54	Reconciled
375370	09-MAR-17	SANTA ANA BLUE PRINT	400.06	14-MAR-17	400.06	Reconciled
375371	09-MAR-17	SANTA MARGARITA FORD	8,212.46	13-MAR-17	8,212.46	Reconciled
375372	09-MAR-17	SCHOLLE	11.77	05-APR-17	11.77	Reconciled
375373		SECURTEC DISTRICT PATROL, INC.	1,600.00	20-MAR-17	1,600.00	Reconciled
375374	09-MAR-17	,	952.37	14-MAR-17	952.37	Reconciled
375375	09-MAR-17	SIMI VALLEY LANDFILL AND	1,510.65	14-MAR-17	1,510.65	Reconciled

		RECYCLING CENTER					
375376	09-MAR-17	SITEONE LANDSCAPE		213.50	14-MAR-17	213.50	Reconciled
		SUPPLY, LLC					
375377	09-MAR-17	SITMATIC		2,139.94	13-MAR-17	2,139.94	Reconciled
375378	09-MAR-17	SOLARWINDS, INC		6,779.00	16-MAR-17	6,779.00	Reconciled
375379	09-MAR-17	SONG, YUHONG		432.47			Negotiable
375380	09-MAR-17	SOUTH COAST AIR		958.42	16-MAR-17	958,42	Reconciled
		QUALITY MANAGEMENT	2				
		DISTRICT					
375381	09-MAR-17	SOUTHERN		346,741.03	13-MAR-17	346,741.03	Reconciled
		CALIFORNIA EDISON					
		COMPANY					
IRWD Ledger Upgrade		Payment	Register For	01-MAR-17 To	31-MAR-17	Report Date: 17-	-APR-2017 13:16
BANK: Bank of America N.A.	Branc	h : Los Angeles	I	Account: Check	ing AP and PR	Page: 1	13
Bank Account Currency:	USD (US E	ollar)		Payment Curr	ency: USD (U	S Dollar)	
Payment Type: All			Display	y Supplier Add	ress: No		

Payment Number			Supplier Name		Payment Amount		Cleared Amount	Status
	ent : IRWD CHE							
375382		09-MAR-17	SOUTHERN COUNTIES LUBRICANTS LLC		2,198.95	14-MAR-17	2,198.95	Reconciled
375383		09-MAR-17			2,192.07	13-MAR-17	2,192.07	Reconciled
375384		09-MAR-17			3,400.56	13-MAR-17	3,400.56	Reconciled
375385	1	09-MAR-17	STERILIZER TECHNICAL SPECIALISTS LLC		394.00	13-MAR-17	394.00	Reconciled
375386		09-MAR-17			174.00	13-MAR-17	174.00	Reconciled
375387		09-MAR-17	STRADLING YOCCA CARLSON & RAUTH		20,000.00	13-MAR-17	20,000.00	Reconciled
375388		09-MAR-17			4,865.67	13-MAR-17	4,865.67	Reconciled
375389		09-MAR-17	SUNSHINE SUPPLY COMPANY, INC.		2,734.70	13-MAR-17	2,734.70	Reconciled
375390		09-MAR-17			8,590.00	13-MAR-17	8,590.00	Reconciled
375391		09-MAR-17	TETRA TECH, INC		59,248.98	13-MAR-17	59,248.98	Reconciled
375392		09-MAR-17	THE NEW HOME COMPANY SOUTHERN CALIFORNIA LLC		418.09	29-MAR-17	418.09	Reconciled
375393		09-MAR-17	TIAN, JIA		19.79	14-APR-17	19.79	Reconciled
375394		09-MAR-17	TRAN, THANH		38.46	17-MAR-17	38.46	Reconciled
375395		09-MAR-17			1,067.91	15-MAR-17	1,067.91	Reconciled
375396		09-MAR-17	TROPICAL PLAZA NURSERY INC		54,108.69	13-MAR-17	54,108.69	Reconciled
375397		09-MAR-17	TRUCPARCO		635,71	15-MAR-17	635.71	Reconciled
375398		09-MAR-17	TU, CHIA-I		10.33	15-MAR-17	10.33	Reconciled
375399		09-MAR-17	TYCO INTEGRATED SECURITY, LLC		870.58	16-MAR-17	870.58	Reconciled
375400		09-MAR-17			1,757.09	17-MAR-17	1,757.09	Reconciled
375401		09-MAR-17	UNDERGROUND SERVICE ALERT OF SOUTHERN CALIFORNIA		1,134.00	20-MAR-17	1,134.00	Reconciled
375402		09-MAR-17	UNITED SITE SERVICES OF CALIFORNIA INC		152.29	14-MAR-17	152.29	Reconciled
375403		09-MAR-17	US BANK NAT'L ASSOC N.DAKOTA		1,800.00	14-MAR-17	1,800.00	Reconciled
375404		09-MAR-17			1,056.80	14-MAR-17	1,056.80	Reconciled
375405		09-MAR-17	VAN VU, TIEN		479.44	13-MAR-17	479.44	Reconciled
IRWD Ledger Upg				Register For	01-MAR-17 To	31-MAR-17	Report Date: 17	-APR-2017 13:
BANK: Bank of J		Bran	ch : Los Angeles		Account: Check			14
	unt Currency:					ency: USD (
	Type: All			Displa	y Supplier Add			

Payment Number	Sequence Num Date	Supplier Name	Site	Payment A		Cleared Date	Cleared Amount	Status
Payment Docum	ent : IRWD CHECK							
375406	09-MAR-17	VERANO INVESTMENTS, LLC		e	66.21	13-MAR-17	66.21	Reconciled
375407	09-MAR-17	VERIZON WIRELESS SERVICES LLC		4,43	37.12	14-MAR-17	4,437.12	Reconciled
375408	09-MAR-17	WANG, JUNJIE		1	17.31	29-MAR-17	17.31	Reconciled
375409	09-MAR-17	WASTE MANAGEMENT OF ORANGE COUNTY		2,43	35.82	13-MAR-17	2,435.82	Reconciled
375410	09-MAR-17	WAXIE'S ENTERPRISES, INC		1,23	37.36	13-MAR-17	1,237.36	Reconciled
375411	09-MAR-17	WECK LABORATORIES		3,80	65.00	14-MAR-17	3,865.00	Reconciled
375412	09-MAR-17	WESTAMERICA COMMUNICATIONS, INC.		6,79	96,95	13-MAR-17	6,796.95	Reconciled
375413	09-MAR-17	WIRELESS		55	52.00	16-MAR-17	552,00	Reconciled

		WATCHDOGS, LLC					
375414	09-MAR-17	WU, DAVID		15,65	14-MAR-17	15.65	Reconciled
375415	09-MAR-17	XU, WEN		15.58	11-APR-17	15.58	Reconciled
375416	09-MAR-17	XYLEM WATER		1,115.00	15-MAR-17	1,115.00	Reconciled
		SOLUTIONS USA INC					
375417	09-MAR-17	YP LLC		123.50	16-MAR-17	123.50	Reconciled
375418	09-MAR-17	ZHANG, YONGCHAO		16.68			Voided
375419	09-MAR-17	Bennett, Ray R		342.42	15-MAR-17	342.42	Reconciled
		(Rav)					
375420	09-MAR-17	Bowman, Brandon		83.00	15-MAR-17	83.00	Reconciled
		(Brandon)					
375421	09-MAR-17	Chaney, David		83.00	14-MAR-17	83.00	Reconciled
		(Dave)					
375422	09-MAR-17	Cho, Harry K		36,11	13-MAR-17	36.11	Reconciled
		(Harry)					
375423	09-MAR-17	Compton, Christine	\$	380.37	13-MAR-17	380.37	Reconciled
		A					
375424	09-MAR-17	Dillman, Tyler		158.00	15-MAR-17	158.00	Reconciled
375425	09-MAR-17	Donnelly, Stephen		45.69	22-MAR-17	45.69	Reconciled
		P (Stephen)					
375426	09-MAR-17	Drake, Kenneth W		59.63	13-MAR-17	59.63	Reconciled
		(Ken)					
375427	09-MAR-17	Ellison,		340.00			Negotiable
		Kristopher					
375428	09-MAR-17	Fehser, Noah		80.00	09-MAR-17	80,00	Reconciled
		(Noah)					
375429	09-MAR-17	Fites, Michael E		170.00	14-MAR-17	170.00	Reconciled
		(Michael)					
375430	09-MAR-17	Gallegos, Richard		98.00	13-MAR-17	98.00	Reconciled
		(Richard)					
IRWD Ledger Upgrade		Payment	Register For	01-MAR-17 To	31-MAR-17	Report Date: 17-	-APR-2017 13:16
BANK: Bank of America N.A.	Branc	h : Los Angeles		Account: Check		Page:	15

Bank Of America N.A. Branch , 505 Migeres Bank Account Currency: USD (US Dollar) Payment Type: All Payment Currency: USD (US Dollar) Display Supplier Address: No

ayment Number	Sequence Num Date	Supplier Name Site	Payment Amount	Date	Cleared Amount	Stat
	ent : IRWD CHECK					
375431		Guzman, Juan		20-MAR-17	66.79	Reconciled
375432	09-MAR-17	(Juan) Hayden, David M (Dave)	175.00	22-MAR-17	175.00	Reconciled
375433	09-MAR-17	(Jave) Hayes, John H (John)	30,31	27-MAR-17	30.31	Reconciled
375434	09-MAR-17	(Hoffman, Michael S (Mike)	109.83			Negotiable
75435	09-MAP-17	Kulick Michael	60.00	13-MAR-17	60.00	Reconciled
75436	00-MAR-17	Kulick, Michael Lao, Richard S Lynch, Toni Marie Malloy, Steven L	60.00 1,298.48	17-MAR-17	60.00 1,298.48	Reconciled
	09-MAR-17	Lunch Moni Maria	35.00	09-MAR-17	35.00	Reconciled
375437	09-MAR-17	Lyncn, Toni Marie	35,00	09-MAR-17 16-MAR-17	35.00	Reconciled
175438		(Steven)				
75439	09-MAR-17	Marcacci, Mark	35.00	14-MAR-17		Reconciled
975440	09-MAR-17	Mori, Richard K (Rich)	10.00	20-MAR-17		Reconciled
375441	09-MAR-17	Nash, Joel	44.94	20-MAR-17	44.94	Reconciled
375442		Nicholson, Darin	230.00	14-MAR-17	230.00	Reconciled
375443		Orozco, Linda	225.00	15-MAR-17	225.00	Reconciled
375444		Pan, Jenny W	196.55	20-MAR-17	196.55	Reconciled
		(Jenny)		15-MAR-17		Reconciled
375445		Sanchez, George (George)				
375446		Tobar, Javier M (Javier)		10-MAR-17		Reconciled
375447	09-MAR-17	Valencia, Reynaldo (Rey)	70.00	28-MAR-17	70.00	Reconciled
975448	09-MAR-17	Van Deusen, Scott A (Scott)		13-MAR-17		Reconciled
375449		A&A WIPING CLOTH	1,133.53	17-MAR-17	1,133.53	Reconciled
375450	14-MAR-17	ABC ICEHOUSE, INC.	146.20	17-MAR-17	146.20	Reconciled
375451	14_MAR=17	ACCUSOURCE, INC.	378.00	22-MAR-17	378.00	Reconciled
375452		ADVANCED AQUATIC TECHNOLOGY, INC.	941.58		941.58	Reconciled
375453	14-MAR-17	ALEXANDER'S CONTRACT SERVICES,	125.00	17-MAR-17	125.00	Reconciled
		INC.	281,97	20-MAR-17	281.97	Reconciled
375454		ANTHEM BLUE CROSS	281.97 208.43 546.33	20-MAR-17 20-MAR-17 20-MAR-17 20-MAR-17 21-MAR-17	208.43	Reconcile
175455		ANTHEM BLUE CROSS	208.43	20-MAR-1/	208.43	Reconcile
375456		ANTHEM BLUE CROSS		20-MAR-17	546.33	Reconcile
375457	14-MAR-17	ANTHEM BLUE CROSS	546.33	20-MAR-17	546.33	
375458	14-MAR-17	ANTHONY N. LARSEN	400.00	21-MAR-17	400.00	Reconciled
375459	14-MAR-17	ARIZONA INSTRUMENT	1,100.25		1,100.25	
RWD Ledger Upg	rade	Payment Regis	ter For 01-MAR-17 To	31-MAR-17	Report Date: 17	-APR-2017 13
Bank of Bank Acco	America N.A. Bran wint Currency: USD (US	ch : Los Angeles Dollar)	Payment Curr	ency: USD (US Dollar)	**
Payment	Type: All		Display Supplier Add	ress: No		
	Sequence Num Date			Cleared		

https://ebsprod.irwd.com:4443/OA_CGI/FNDWRR.exe?temp_id=66272908

Payment	Document	:	IRWD	CHECK	
---------	----------	---	------	-------	--

375460	14-MAR-17	ASSOCIATION OF CALIFORNIA WATER AGENCIES/JPIA		65,498.92	21-MAR-17	65,498.92	Reconciled
375461	14-MAR-17			48.57	21-MAR-17	48.57	Reconciled
				376.26	22-MAR-17	376.26	Reconciled
375462	14-MAR-17	AUTOZONE PARTS, INC.		570.20	22-MAR-17		
375463	14-MAR-17	AVISTA TECHNOLOGIES, INC		7,933.44	20-MAR-17	7,933.44	Reconciled
375464	14-MAR-17	BAE, YOUNG SAHM		46.05	22-MAR-17	46.05	Reconciled
375465	14-MAR-17	BATTERY		1,031.49	23-MAR-17	1,031.49	Reconciled
		SPECIALTIES					
375466	14-MAR-17	BIOMAGIC INC		16,092.82	16-MAR-17	16,092.82	Reconciled
375467	14-MAR-17	BORCHARD SURVEYING & MAPPING, INC.	i	3,000.00	16-MAR-17	3,000.00	Reconciled
375468	14-MAR-17	BURKE, WILLIAMS & SORENSEN, LLP		3,279.00			Negotiable
375469	14-MAR-17	C WELLS PIPELINE MATERIALS INC		130,623.22	22-MAR-17	130,623.22	Reconciled
375470	14-MAR-17	CAEPIPING INC		4,500.00	24-MAR-17	4,500.00	Reconciled
375471		CALIBRATE, INC.		2,332.37	20-MAR-17	2,332.37	Reconciled
375472		CALIFORNIA		3,411.88	16-MAR-17	3,411.88	Reconciled
515112	IA IMA(I)	BARRICADE RENTAL, INC.		5,111,000		-,	
375473	14-MAR-17	CALIFORNIA GATE AND ENTRY SYSTEMS		105.00	20-MAR-17	105.00	Reconciled
375474	14-MAR-17	CDW GOVERNMENT LLC	:	1,947.16	20-MAR-17	1,947.16	Reconciled
375475	14-MAR-17	CHEM TECH		15,589.02	22-MAR-17	15,589.02	Reconciled
		INTERNATIONAL INC					
375476	14-MAR-17	CLARKE MOSQUITO CONTROL PRODUCTS, INC.		10,594.08	20-MAR-17	10,594.08	Reconciled
375477	14-MAR-17	CLEAN ENERGY		3,224.83	21-MAR-17	3,224,83	Reconciled
375478	14-MAR-17	COAST PLUMBING HEATING AND AIR, INC		939.70	16-MAR-17	939.70	Reconciled
375479	14-MAR-17			368,91	17-MAR-17	368.91	Reconciled
375480	14-MAR-17			7,019.10	20-MAR-17	7,019.10	Reconciled
375481	14-MAR-17	DCSE, INC.		5,760.00	16-MAR-17	5,760.00	Reconciled
375482	14-MAR-17			1,951.63	17-MAR-17	1,951.63	Reconciled
375483	14-MAR-17	ELITE EQUIPMENT, INC.		23,71	17-MAR-17	23.71	Reconciled
375484	14-MAR-17			1,253.07	20-MAR-17	1,253.07	Reconciled
375485		EVANS-HYDRO INC		9,979.17		9,979.17	
IRWD Ledger Upgrade	13 mm 1/		Register For			Report Date: 17-	
BANK: Bank of America N.A.	Brond				ing AP and PR		17
BANK: Bank of America N.A. Bank Account Currency			1		ency: USD (U		• ·
	: 030 (03 1	Juitar (Digplay	/ Supplier Add		2 DOLLOL /	
Payment Type: All			DISPIS	, supprier Add.	1699. 10		

Payment Number	r Sequence Num Date	Supplier Name	Site Payment Amount	Cleared Date	Cleared Amount	Status
	ument : IRWD CHECK					
375486	14-MAR-17	EXECUTIVE LIGHTING & ELECTRIC	1,482.95	17-MAR-17	1,482.95	Reconciled
375487	14-MAR-17	FALCONER, ROBERT	19.64	20-MAR-17	19.64	Reconciled
375488	14-MAR-17	FEDEX	137.42	20-MAR-17	137.42	Reconciled
375489	14-MAR-17	FIRST CHOICE SERVICES	1,251.26	17-MAR-17	1,251.26	Reconciled
375490	14-MAR-17	FISHER SCIENTIFIC COMPANY LLC	13,024.95	20-MAR-17	13,024.95	Reconciled
375491	14-MAR-17	FLEET SOLUTIONS	4,664.50	17-MAR-17	4,664.50	Reconciled
375492	14-MAR-17	FLUID COMPONENTS INTERNATIONAL L.L.C.	9,699.34	20-MAR-17	9,699.34	Reconciled
375493	14-MAR-17	FLW, INC.	5,462.16	17-MAR-17	5,462.16	Reconciled
375494	14-MAR-17	FRANTZ, WILLIAM	9.09	20-MAR-17	9.09	Reconciled
375495	14-MAR-17	FRONTIER CALIFORNIA INC.	50.94	21-MAR-17	50.94	Reconciled
375496	14-MAR-17	FULLER TRUCK ACCESSORIES	1,217.58			Negotiable
375497	14-MAR-17	GANAHL LUMBER CO.	37.11	22-MAR-17	37.11	Reconciled
375498	14-MAR-17	GEORGE HILLS COMPANY, INC.	382.50	22-MAR-17	382.50	Reconciled
375499	14-MAR-17	GLADWELL GOVERNMENTAL SERVICES, INC.	250.00	17-MAR-17	250.00	Reconciled
375500	14-MAR-17	GRAINGER	9,146.43	20-MAR-17	9,146.43	Reconciled
375501	14-MAR-17	GRAYBAR ELECTRIC COMPANY	6,368.10	20-MAR-17	6,368.10	Reconciled
375502	14-MAR-17	HAAKER EQUIPMENT COMPANY	6,977.55	17-MAR-17	6,977.55	Reconciled
375503	14-MAR-17	HACH COMPANY	1,919.30	20-MAR-17	1,919.30	Reconciled
375504		HARRINGTON INDUSTRIAL PLASTICS LLC	6,034.43	17-MAR-17	6,034.43	Reconciled
375505	14-MAR-17		3,595.79	23-MAR-17	3,595.79	Reconciled
375506	14-MAR-17	HELP/SYSTEMS, LLC	3,500.00	20-MAR-17	3,500.00	Reconciled

D - 11

https://ebsprod.irwd.com:4443/OA_CGI/FNDWRR.exe?temp_id=66272908

375507	14-MAR-17	HELPMATES STAFFING	3,586.56	16-MAR-17	3,586.56	Reconciled
375508	14-MAR-17	SERVICES HILL BROTHERS	10,243.81	21-MAR-17	10,243.81	Reconciled
375509 375510 375511		CHEMICAL COMPANY HOME DEPOT USA INC HOUSER, MARIA INDUSTRIAL METAL	903.50 11.74 217.64	21-MAR-17 20-MAR-17 20-MAR-17	903.50 11.74 217.64	Reconciled Reconciled Reconciled
IRWD Ledger Upgrade		SUPPLY CO Payment Register For	01-MAR-17 To		Report Date: 17	-APR-2017 13:16

IRWD Ledger Upgrade Payment Register for UL-MAR-1/ IO SL-MAR-1/ Report Date: 1/ARR-2017 EANK: Bank of America N.A. Branch : Los Angeles Account: Checking AP and PR Page: 18 Bank Account Currency: USD (US Dollar) Payment Currency: USD (US Dollar) Payment Type: All Display Supplier Address: No

yment Number Sec	uence Num Date	Supplier Name Site	Payment Amount	Date	Cleared Amount	Statu
Payment Document		***************************************				
	14 1000 17	INDUSTRIAL	1,487.47	20-MAR-17	1,487.47	Reconciled
375512	14-MAR-17	NETWORKING SOLUTIONS	_,			
25510	14-MAR-17	INFOSYS LIMITED	28,220.00	20-MAR-17	28,220.00	Reconciled
875513 875514		INORGANIC VENTURES	400.65	21-MAR-17	400.65	Reconciled
75515	14-MAR-17	IRVINE PIPE & SUPPLY INC	7,798.68	16-MAR-17	7,798.68	Reconciled
75516	14-MAR-17	KAYUGA SOLUTION	17,490.00	17-MAR-17	17,490.00	Reconciled
75517	14-MAR-17	KAZARIANS & ASSOCIATES, INC.	4,600.00	23-MAR-17	4,600.00	Reconciled
75518	14-MAR-17	KIMBALL MIDWEST	1,237.50	20-MAR-17	1,237.50	Reconciled
375519		KIRALY, KRISTIAN	105.29	03-APR-17	105.29	Reconciled
75520		KOELLER NEBEKER CARLSON & HALUCK, LLP	1,122.60	16-MAR-17	1,122.60	Reconciled
75521	14-MAR-17		320,745.00	22-MAR-17	320,745.00	Reconciled
75522	14-MAR-17		7,012.49	20-MAR-17	7,012.49	Reconciled
375523	14-MAR-17	LANDCARE HOLDINGS, INC.	56,240.86	20-MAR-17	56,240.86	Reconciled
375524	14-MAR-17	LANDCARE HOLDINGS, INC.	8,698.19	27-MAR-17	8,698.19	Reconciled
375525	14-MAR-17	LCS TECHNOLOGIES, INC.	17,955.00	20-MAR-17	17,955.00	Reconcileo
375526	14-MAR-17	LOWE, NICHOLAS	123.82	10-APR-17	123.82	Reconciled
375527	14-MAR-17	LU, YAN	666.28		1 000 04	Negotiable Reconciled
375528	14-MAR-17	LUBRICATION ENGINEERS, INC.	4,900.34	20-MAR-17	4,900.34	Reconcileo
375529	14-MAR-17	MACKAY, JOHN	624.04	24-MAR-17	624.04	Reconcileo
375530		MARINA LANDSCAPE MAINTENANCE, INC.	976.75	21-MAR-17	976.75	Reconcileo
375531	14-MAR-17	MC FADDEN-DALE INDUSTRIAL	567.63	17-MAR-17	567.63	Reconcileo
375532		MC MASTER CARR SUPPLY CO	438.93	20-MAR-17	54.22	Reconcileo
375533	14-MAR-17	MCMURRAY STERN, INC.	54.22	17-MAR-17		
375534		MR CRANE INC	1,749.00	17-MAR-17	1,749.00 154.89	Reconcileo
375535	14-MAR-17	MSC INDUSTRIAL SUPPLY CO	154.89	21-MAR-17		Reconcileo
375536	14-MAR-17	DISTRICT OF ORANGE COUNTY	12,391.20	16-MAR-17	12,391.20	
RWD Ledger Upgrad	_	Payment Regi	ster For 01-MAR-17 To	31-MAR-17	Report Date: 17	-APR-2017 1

IRWD Ledger Upgrade Fayment Register for Original (1) of Faymer (1) for the second (1) of the second (

Рауте	ent Number	Sequence Num Date	Supplier Name	Site	Payment Amount	Cleared Date	Cleared Amount	Status
Pay	ment Docum	ent : IRWD CHECK						
3755	537	14-MAR-	7 NATIONAL READY MIXED CONCRETE CO.		4,888.94	17-MAR-17	4,888.94	Reconciled
3755	39	14-MAR-			350.00	20-MAR-17	350.00	Reconciled
3755		14-MAR-			4,000.08	17-MAR-17	4,000.08	Reconciled
3755	540	14-MAR-			17,750.52	20-MAR-17	17,750.52	Reconciled
3755		14-MAR-			5,565.97	20-MAR-17	5,565.97	Reconciled
3755	542	14-MAR-			10,745.00	20-MAR-17	10,745.00	Reconciled
3755	543	14-MAR-			220,854.56	20-MAR-17	220,854.56	Reconciled
3755	544	14-MAR-	ORANGE COUNTY MOSQUITO AND VECTOR CONTROL		2,514.88	30-MAR-17	2,514.88	Reconciled
3755	545	14-MAR-	DISTRICT 17 OUTSOURCE TECHNICAL LLC		22,778.00	16-MAR-17	22,778.00	Cleared
3755	546	14-MAR-		2	2,006.84	17-MAR-17	2,006.84	Reconciled

375547	14-MAR-17	PAULUS	5,300.00	20-MAR-17	5,300.00	Reconciled
		ENGINEERING, INC.				
375548	14-MAR-17	PELLETIER &	1,125.00	17-MAR-17	1,125.00	Reconciled
		ASSOCIATES, INC.				
375549	14-MAR-17	PHILLIPS PLYWOOD	1,198.00	24-MAR-17	1,198.00	Reconciled
		CO, INC.				
375550	14-MAR-17	PIVOT INTERIORS	648,31	17-MAR-17	648.31	Reconciled
		INC				
375551	14-MAR-17	PRUDENTIAL OVERALL	283.19	17-MAR-17	283,19	Reconciled
		SUPPLY				
375552	14-MAR-17	QWEST ENGINEERING	434.23	16-MAR-17	434.23	Reconciled
375553	14-MAR-17	RAM AIR	15,952.50	16-MAR-17	15,952.50	Reconciled
		ENGINEERING INC				
375554	14-MAR-17	RANCHO MONTEREY	12.05	22-MAR-17	12,05	Reconciled
		APTS				
375555	14-MAR-17	RESPONSE ENVELOPE,	37.71	27-MAR-17	37.71	Reconciled
		INC				
375556	14-MAR-17	RICHARD C. SLADE &	2,691.67	03-APR-17	2,691.67	Reconciled
		ASSOCIATES LLC				
375557	14-MAR-17	RINGCLEAR LLC	125.16	20-MAR-17	125.16	Reconciled
375558	14-MAR-17	SANTA ANA BLUE	311.26	16-MAR-17	311,26	Reconciled
		PRINT				
375559	14-MAR-17	SANTA MARGARITA	528.00	17-MAR-17	528.00	Reconciled
		FORD				
375560	14-MAR-17	SCHWEITZER	2,047.25	20-MAR-17	2,047.25	Reconciled
		ENGINEERING				
		LABORATORIES, INC.				
IRWD Ledger Upgrade		Payment Register For	01-MAR-17 To	31-MAR-17	Report Date: 17	-APR-2017 13:16
BANK: Bank of America N.A.	Branc	th : Los Angeles	Account: Check	ing AP and PR	Page:	20

BANK: Bank of America N.A. Branch : Los Angeles Bank Account Currency: USD (US Dollar) Payment Type: All Account: Checking AP and PR Page: 20 Payment Currency: USD (US Dollar) Display Supplier Address: No

yment Number	Sequence Num	Date	Supplier Name	Site	Payment Amount	Date	Cleared Amount	Stat
	nent : IRWD CH							A.A.T.7
75561		14-MAR-17	SEALS WEST PACKING CO.		3,120.01	20-MAR-17	3,120.01	Reconciled
75562		14-MAR-17	SHAMROCK SUPPLY CO		320.79	20-MAR-17	320,79	Reconciled
75563		14-MAR-17			1,492.48	17-MAR-17	1,492.48	Reconciled
75564		14-MAR-17	SIGMA-ALDRICH INC		58.43	20-MAR-17	58,43	Reconciled
75565		14-MAR-17	SOUTH COAST WATER CO.		151.66	21-MAR-17	151.66	Reconciled
75566		14-MAR-17	SOUTHERN CALIFORNIA EDISON COMPANY		23,740.53	17-MAR-17	23,740.53	Reconciled
75567		14-MAR-17	SOUTHERN CALIFORNIA SECURITY CENTERS, INC.		1,043.08	23-MAR-17	1,043.08	Reconcileo
75568		14-MAR-17			3,696.04	20-MAR-17	3,696.04	Reconciled
75569		14-MAR-17	SPARLING INSTRUMENTS LLC		560.32	20-MAR-17	560.32	Reconcile
75570		14-MAR-17	STANTEC CONSULTING SERVICES INC.		11,027.00	20-MAR-17	11,027.00	Reconcile
75571		14-MAR-17	SUMMIT CHEMICAL SPECIALTY PRODUCTS		10,354.10	30-MAR-17	10,354.10	Reconcile
75572		14-MAR-17	SUN-STAR ELECTRIC, INC.		263.00	21-MAR-17	263.00	Reconcile
75573		14-MAR-17	SWAINS ELECTRIC MOTOR SERVICE		10,347.49	22-MAR-17		Reconciled
75574			TAIT ENVIRONMENTAL SERVICES INC		995.00	21-MAR-17	995.00	Reconciled
75575			TEKDRAULICS		39,055.34	16-MAR-17	39,055.34	Reconcile
75576		14-MAR-17	LABORATORIES, INC		2,543.00	20-MAR-17	2,543.00	Reconciled
75577			THE GAS COMPANY		1,278.77	22-MAR-17	1,278.77	Reconcile
75578			THE PARKLANDS		181.38	22-MAR-17	181.38	Reconcile
75579		14-MAR-17	INDUSTRIAL SUPPLY		1,405.37	17-MAR-17	1,405.37	Reconcile
75580		14-MAR-17	THYSSENKRUPP ELEVATOR CORPORATION		185.84	20-MAR-17	185.84	Reconcile
75581		14-MAR-17	TIC-RETAIL PROPERTIES		5.44	20-MAR-17	5.44	Reconcile
75582		14-MAR-17	TOLL BROS., INC.		758.96			Reconciled
75583		14-MAR-17	TROPICAL PLAZA NURSERY INC		4,098.00	17-MAR-17	4,098.00	Reconciled
75584		14-MAR-17	TRUCPARCO			23-MAR-17		
WD Ledger Up	grade		Payment B	Register For	01-MAR-17 To			
Bank Acc	America N.A. ount Currency: t Type: All	Bran USD (US)	ch : Los Angeles Dollar)		Account: Check Payment Curr y Supplier Add	ency: USD (21
Paymen	t Type: All			Displa	y Supplier Add	ress: No		

Payment Number Sequence Num Date Supplier Name Site Payment Amount Date Cleared Amount Status
Payment Document : IRWD CHECK

D - 13

	14 1/10 17	NUMBER CONDUCTOR	656.61	21-MAR-17	656.61	Reconciled
375585	14-MAR-17 14-MAR-17	ULTRA SCIENTIFIC UNITED SITE	478.06	21-MAR-17 21-MAR-17	478.06	Reconciled
375586	14-MAR-17	SERVICES OF	470.00	ZI DAW IV	110:00	necomoriou
		CALIFORNIA INC				
375587	14-MAR-17	USA PORTOLA PROP	987.16	20-MAR-17	987.16	Reconciled
575507	1.1 1000 17	LLC				
375588	14-MAR-17	VIDEO APPLICATIONS	112.05	21-MAR-17	112.05	Reconciled
375589	14-MAR-17	VWR INTERNATIONAL,	1,209.06	20-MAR-17	1,209.06	Reconciled
0,0005		LLC				
375590	14-MAR-17	WACO FILTERS	5,536.22	20-MAR-17	5,536.22	Reconciled
		CORPORATION				
375591	14-MAR-17	WALTERS WHOLESALE	1,450.85	17-MAR-17	1,450.85	Reconciled
		ELECTRIC				
375592	14-MAR-17	WASTE MANAGEMENT	2,034.32	20-MAR-17	2,034.32	Reconciled
		OF ORANGE COUNTY				
375593	14-MAR-17		935.00	21-MAR-17	935.00	Reconciled
		OPTIMIZATION, INC.			0.000.07	
375594	14-MAR-17		2,929.67	17-MAR-17	2,929.67	Reconciled
		ENTERPRISES, INC		10 100 13	0 005 00	Reconciled
375595	14-MAR-17		2,035.20	17-MAR-17	2,035.20	Reconciled
		GRAVEL INC.	14 250 45	17-MAR-17	14,350.45	Reconciled
375596	14-MAR-17	WESTERN AV	14,350.45 655.50	22-MAR-17	655.50	Reconciled
375597	14-MAR-17	WESTERN	655.50	22-MAR-17	033.30	Reconciled
		EXTERMINATOR COMPANY				
275500	14-MAR-17	YORKE ENGINEERING	825.00	22-MAR-17	825.00	Reconciled
375598	14-MAR-1/	LLC	025.00	22 IMAC 17	020100	10001101100
375599	15-MAR-17	AQUA-METRIC SALES	33,251,71	21-MAR-17	33,251.71	Reconciled
373333	10 1000 17	COMPANY	,		,	
375600	15-MAR-17	BATTERIES PLUS AND	244.96	22-MAR-17	244.96	Reconciled
575000	10 100 10	BATTERIES PLUS				
		BULBS				
375601	15-MAR-17		2,106.94	17-MAR-17	2,106.94	Reconciled
		BATTERIES PLUS				
		BULBS				
375602	15-MAR-17	BOWIE, ARNESON,	11,418.33	27-MAR-17	11,418.33	Reconciled
		WILES & GIANNONE				
375603	15-MAR-17	BRITHINEE ELECTRIC	11,408.65	20-MAR-17	11,408.65	Reconciled
375604	15-MAR-17	BUSH & ASSOCIATES	8,992.00	06-APR-17	8,992.00	Reconciled
		INC				
375605	15-MAR-17		5,290.00	16-MAR-17	5,290.00	Reconciled
		BARRICADE RENTAL,				
		INC.	500 M	00 100 17	E07 11	Reconciled
375606		CHOO, DANIEL	587.11	20-MAR-17 20-MAR-17	587.11 477.67	Reconciled
375607	15-MAR-17	CLEARINGHOUSE	477.67		Report Date: 17	
IRWD Ledger Upgrade		Payment Register F	or 01-MAR-17 To Account: Check	JI-MAK-I/		-APR-2017 13:10 22
BANK: Bank of America N.A.		ch : Los Angeles		ency: USD (U		
Bank Account Currency	; USD (US I	Dis	play Supplier Add		D DOTTAL /	
Payment Type: All		DIS	bral pubbiter Woo	1000, 110		

Payment Number	Sequence Num Date	Supplier Name	Site	Payment Amount	Cleared Date	Cleared Amount	Status
	ent : IRWD CHECK						
375608	15-MAR-17	CR & R INCORPORATED		282.82	20-MAR-17	282.82	Reconciled
375609	15-MAR-17	DAVID WILSON'S FORD OF ORANGE		24,778.09	27-MAR-17	24,778.09	Reconciled
375610	15-MAR-17	DELL MARKETING LP		19,049.50	20-MAR-17	19,049.50	Reconciled
375611		ENVIRONMENTAL RESOURCE CENTER INC		4,251.16	23-MAR-17	4,251.16	Reconciled
375612	15-MAR-17	EXECUTIVE LIGHTING		1,695.18	17-MAR-17	1,695.18	Reconciled
375613	15-MAR-17	FEDEX NATIONAL LTL, INC		1,151.76	20-MAR-17	1,151.76	Reconciled
375614	15-MAR-17	FERGUSON ENTERPRISES, INC.		1,525.74	20-MAR-17	1,525.74	Reconciled
375615	15-MAR-17	GARZA INDUSTRIES,		1,292.58	17-MAR-17	1,292.58	Reconciled
375616	15-MAR-17	GEIGER BROS		1,257,43	20-MAR-17	1,257,43	Reconciled
375617		GRAINGER		3,387.64	20-MAR-17	3,387.64	Reconciled
375618		GRAYBAR ELECTRIC		1,642.58	20-MAR-17	1,642.58	Reconciled
375619	15-MAR-17	HACH COMPANY		1,116.70	20-MAR-17	1,116.70	Reconciled
375620		HARMSWORTH ASSOCIATES		2,540.00	17-MAR-17	2,540.00	Reconciled
375621	15-MAR-17	HELPMATES STAFFING SERVICES		1,384.02	16-MAR-17	1,384.02	Reconciled
375622	15-MAR-17	HILL BROTHERS CHEMICAL COMPANY		2,875.70	21-MAR-17	2,875.70	Reconciled
375623	15-MAR-17	HUNSAKER & ASSOCIATES IRVINE		1,120.00	17-MAR-17	1,120.00	Reconciled
375624	15-MAR-17	INDUSTRIAL SHOE CO		4,100.83	20-MAR-17	4,100.83	Reconciled
375625		IRWD EMPLOYEE ASSOCIATION		1,330.00	07-APR-17	1,330.00	Reconciled
375626	15-MAR-17	L. G. SUPPLY COMPANY		8,792.41	31-MAR-17	8,792.41	Reconciled
375627	15-MAR-17	LU'S LIGHTHOUSE, INC.		1,066.72	23-MAR-17	1,066.72	Reconciled
375628	15-MAR-17	MADSEN, KNEPPERS & ASSOCIATES, INC.		385.00	17-MAR-17	385,00	Reconciled
375629	15-MAR-17	MC MASTER CARR		553.07	20-MAR-17	553.07	Reconciled

		SUPPLY CO					
375630	15-MAR-17	MONTBURY HOA		980.00			Negotiable
375631	15-MAR-17	MUTUAL PROPANE		45.00	17-MAR-17	45.00	Reconciled
375632	15-MAR-17	NEWAGE INDUSTRIES		522.96	20-MAR-17	522,96	Reconciled
		INC					
375633	15-MAR-17	OLSON, HAGEL &		889.50	20-MAR-17	889.50	Reconciled
		FISHBURN, LLP					
IRWD Ledger Upgrade		Payment	Register For	01-MAR-17 To	31-MAR-17	Report Date: 17	-APR-2017 13:16
BANK: Bank of America N.A.	Branc	h : Los Angeles		Account: Check			23
Bank Account Currency:	USD (US E	ollar)			ency: USD (U	S Dollar)	
Payment Type: All			Displa	ay Supplier Add	ress: No		

yment Number :	Sequence Num Date	Supplier Name Site	Payment Amount	Date	Cleared Amount	Stat
	nt : IRWD CHECK	***************************************				
75634	15-MAR-17	OMEGA INDUSTRIAL SUPPLY, INC.	367.54	17-MAR-17	367.54	Reconciled
75635	15-MAR-17		694.50	16-MAR-17	694.50	Reconciled
75636	15-MAR-17		247.30	16-MAR-17	247.30	Reconciled
75637	15-MAR-17	ORANGE COUNTY SHERIFF'S OFFICE	62.50	21-MAR-17	62.50	Reconciled
75638	15-MAR-17	ORANGE COUNTY WATER DISTRICT	3,820.80	16-MAR-17	3,820.80	Reconciled
75639	15-MAR-17	PERS LONG TERM CARE	900.58	17-MAR-17	900,58	Reconcile
75640	15-MAR-17	PRAXAIR DISTRIBUTION INC	223.71	20-MAR-17	223.71	Reconcile
75641	15-MAR-17	RAINBOW DISPOSAL CO INC	362.72	21-MAR-17	362.72	Reconcile
375642	15-MAR-17	RED WING SHOES	458,44	20-MAR-17	458.44	Reconcile
75643	15-MAR-17	RED WING SHOES	498.62	17-MAR-17	498.62	Reconcile
75644	15-MAR-17	RED WING SHOES	2,331.34	16-MAR-17	2,331.34	Reconcile
375645	15-MAR-17	RELIANCE SAFETY CONSULTANTS, INC.	7,288.32	21-MAR-17	7,288.32	Reconcile
375646	15-MAR-17	RINCON TRUCK CENTER INC.	406.92	16-MAR-17	406.92	Reconcile
375647	15-MAR-17	SANTA MARGARITA FORD	1,118.66	17-MAR-17	1,118.66	Reconcile
375648	15-MAR-17	SANTIAGO AQUEDUCT COMMISSION	100,821.20	16-MAR-17	100,821.20	Reconcile
375649	15-MAR-17	SEPARATION PROCESSES INC	788.75	21-MAR-17	788.75	Reconcile
75650	15-MAR-17	SHAMROCK SUPPLY CO INC	2,124.75	20-MAR-17	2,124.75	Reconcile
375651	15-MAR-17	SHOETERIA	7,528.60	20-MAR-17	7,528.60	Reconcile
375652	15-MAR-17	SOUTH COAST WATER CO.	151.66	21-MAR-17	151.66	Reconcile
375653	15-MAR-17	SPARKLETTS	245.03	21-MAR-17	245.03	Reconcile
375654	15-MAR-17	SERVICES INC.	13,465.00	20-MAR-17	13,465.00	Reconcile
75655	15-MAR-17	TESTAMERICA LABORATORIES, INC	89.25	20-MAR-17	89,25	Reconcile
375656	15-MAR-17	TRUCPARCO	317.30	23-MAR-17	317.30	Reconcile
375657	15-MAR-17	TUTTLE-CLICK FORD LINCOLN	299,628.24	22-MAR-17	299,628.24	Reconcile
375658	15-MAR-17	VRIDE INC	11,685.00	20-MAR-17	11,685.00	Reconcile
375659		Tran, Jason M HOME (Jason)	172.00 r For 01-MAR-17 To	17-MAR-17	172.00 Report Date: 17	Reconcile

: Bank OI America N.A. Branch : Los Bank Account Currency: USD (US Dollar) Payment Type: All

Payment Currency: USD (US Dollar) Display Supplier Address: No

Payment Number	Sequence Num Date	Supplier Name	Site	Payment Amount	Cleared Date	Cleared Amount	Status
Payment Docum	ent : IRWD CHECK						
375660	16-MAR-17	A STITCH ON TIME.COM		2,510.81	22-MAR-17	2,510.81	Reconciled
375661	16-MAR-17	AGILENT TECHNOLOGIES, INC.		1,918.81	20-MAR-17	1,918.81	Reconciled
375662	16-MAR-17	AIRGAS, INC.		5,183.58	20-MAR-17	5,183.58	Reconciled
375663	16-MAR-17	ARB INC.		944.70	21-MAR-17	944.70	Reconciled
375664	16-MAR-17	BAY AREA TRENCHERS, INC.		121.01	20-MAR-17	121.01	Reconciled
375665	16-MAR-17	BEHRENS AND ASSOCIATES, INC.		2,262.75	21-MAR-17	2,262.75	Reconciled
375666	16-MAR-17	BIGWIG MONSTER, LLC		9,000.00	24-MAR-17	9,000.00	Reconciled
375667	16-MAR-17	BORCHARD SURVEYING & MAPPING, INC.		1,940.00	23-MAR-17	1,940.00	Reconciled
375668	16-MAR-17	CALIFORNIA BARRICADE RENTAL, INC.		4,901.16	22-MAR-17	4,901.16	Reconciled
375669	16-MAR-17	CERVANTES, YADIRA		27.67	21-MAR-17	27.67	Reconciled
375670	16-MAR-17	CHEN, CHEN		36.97			Negotiable
375671	16-MAR-17	CITY OF IRVINE		608.00	20-MAR-17	608.00	Reconciled
375672	16-MAR-17	CITY SERVICE		990.90	22-MAR-17	990.90	Reconciled

		CONTRACTING INC				
375673	16-MAR-17	CLA-VAL COMPANY	2,215.52	17-MAR-17	2,215.52	Reconciled
375674	16-MAR-17	CNC ENGINEERING	1,338.75	20-MAR-17	1,338.75	Reconciled
375675	16-MAR-17	CONTROLLED KEY	92.00	21-MAR-17	92.00	Reconciled
		SYSTEMS INC				
375676	16-MAR-17	D & G SIGNS	9,473.41	21-MAR-17	9,473.41	Reconciled
375677	16-MAR-17	DANGELO CO	969.75	20-MAR-17	969.75	Reconciled
375678	16-MAR-17	DEE JASPAR &	1,272.06	31-MAR-17	1,272.06	Reconciled
		ASSOCIATES, INC.				
375679	16-MAR-17	DMS FACILITY	17,756.93	21-MAR-17	17,756.93	Reconciled
		SERVICES, INC.				
375680	16-MAR-17	DREYFUSS, LAWRENCE	206.80	20-MAR-17	206,80	Reconciled
375681	16-MAR-17	DRIVER URBAN	886,46	20-MAR-17	886.46	Reconciled
375682	16-MAR-17	EHS	5,400.00	21-MAR-17	5,400.00	Reconciled
		INTERNATIONAL, INC				
375683	16-MAR-17	ELECTRONIC	202,650.00	20-MAR-17	202,650.00	Reconciled
		RESTORATION				
		SERVICES, INC.				
375684	16-MAR-17	ENVIRONMENTAL	620.00	21-MAR-17	620.00	Reconciled
		SCIENCE ASSOCIATES				
375685	16-MAR-17	FARRELL &	691.06	17-MAR-17	691.06	Reconciled
		ASSOCIATES				
375686	16-MAR-17	FEDEX NATIONAL	667.67	21-MAR-17	667.67	Reconciled
		LTL, INC				
IRWD Ledger Upgrade		Payment Register For				
BANK: Bank of America N.A.	Branc	h : Los Angeles		ing AP and PR		25
Bank Account Currency:	USD (US D			ency: USD (US	Dollar)	

Payment Type: All

Display Supplier Address: No

ayment Number Sequen	ce Num Date	Supplier Name Site	Payment Amount		Cleared Amount	Stati
Payment Document : I				********		
375687	16-MAR-17	FISHER SCIENTIFIC	908.14	20-MAR-17	908.14	Reconciled
375688	16-MAR-17	COMPANY LLC FOOTHILL BUSINESS	1,756.19			Negotiable
		ASSN			141 50	
375689	16-MAR-17	GANAHL LUMBER CO.	141.58	24-MAR-17	141.58	Reconciled
375690	16-MAR-17	GUPTA, MEGHA	32.91	03-APR-17	32.91	Reconciled
375691	16-MAR-17	HACH COMPANY	638.51	20-MAR-17	638.51	Reconciled
375692	16-MAR-17	HILL BROTHERS CHEMICAL COMPANY	10,845.06	21-MAR-17	10,845.06	Reconciled
375693	16-MAR-17	HOME DEPOT USA INC	142.01			Negotiable
375694	16-MAR-17	HUANG, PIN-PIN	84.58	20-MAR-17	84.58	Reconciled
375695	16-MAR-17	IRVINE COMPANY	1,457.57	21-MAR-17	1,457.57	Reconciled
375696	16-MAR-17	IRVINE UNIFIED SCHOOL DISTRICT	3,301.09	22-MAR-17	3,301.09	Reconciled
375697	16-MAR-17	JHUNJHUNWALA, SURESH	8,41	24-MAR-17	8.41	Reconciled
375698	16-MAR-17	JOHN ROBINSON CONSULTING, INC.	22,752.00	31-MAR-17	22,752.00	Reconciled
375699	16-MAR-17	KANA PIPELINE INC	906,68	28-MAR-17	906.68	Reconciled
375700	16-MAR-17		46.21	27-MAR-17	46.21	Reconciled
375701		KENT & AMY DAHLBERG	7,723.08	21-MAR-17	7,723.08	Reconciled
375702	16-MAR-17	LA STRADA CONTRACTING CO.	261.99	28-MAR-17	261.99	Reconciled
375703	16-MAR-17		7,800.00	22-MAR-17	7,800.00	Reconciled
375704	16-MAR-17 16-MAR-17	LABWORKS LANDCARE HOLDINGS, INC.	184.00	20-MAR-17	184.00	Reconciled
375705	16-MAR-17	LIU, XIN	24.76			Negotiable
375706	16-MAR-17	LONG-SHORTS, DARLENE	285.88			Negotiable
225202	16 MAD 17		134.59	21-MAR-17	134.59	Reconciled
375707	16-MAR-17		2,565.00	20-MAR-17	2,565.00	Reconciled
375708	16-MAR-17	MICHAEL BAKER INTERNATIONAL, INC.	2,565.00	20-MAR-17	2,303.00	Neconcile
277200	16 100 17	MODERN WATER INC	720.04	28-MAR-17	720.04	Reconciled
375709			14.67	20 1111 17	120104	Negotiable
375710 375711	16-MAR-17 16-MAR-17	MORRISON, BRANDON NATIONAL READY	1,060.46	20-MAR-17	1,060.46	Reconcileo
375712	16-MAR-17	MIXED CONCRETE CO. OC PARKS RESERVATIONS AND	200.00			Negotiable
		PERMITS UNIT				
375713	16-MAR-17	OLIN CORPORATION	2,985.16	20-MAR-17	2,985.16	Reconciled
375714	16-MAR-17	ORANGE COUNTY FIRE AUTHORITY	466.00	07-APR-17	466.00	Reconciled
375715	16-MAR-17	ORANGE COUNTY TREASURER	281.21	17-MAR-17	281.21	Reconciled
RWD Ledger Upgrade BANK: Bank of America Bank Account Cur	N.A. Branc rency: USD (US I	Payment Regist h ; Los Angeles	er For 01-MAR-17 To Account: Check Payment Curr		***	-APR-2017 13 26
Payment Type:		,	Display Supplier Add			

	Sequence Num Date	Supplier Name	Site	Payment Amount		Cleared Amount	Status
Payment Docume	ent : IRWD CHECK 16-MAR-17	PATHE, JAMIE		6.56	20-MAR-17	6.56	Reconciled
375718 375717 375718	16-MAR-17 16-MAR-17 16-MAR-17	PENHALL COMPANY PROCARE WORK		515.00 230.00	17-MAR-17 21-MAR-17	515.00 230.00	Reconciled Reconciled

		INJURY CENTER							
225210	IC MAD 17	OUINN RENTAL	819,227.13	20-MAR-17	819,227,13	Reconciled			
375719	16-MAR-17	SERVICES	019,227.13	20 144 17	015,227,15	neconorrea			
	16 MBD 17		465.61	20-MAR-17	465.61	Reconciled			
375720	16-MAR-17		403.01	20 11111 17	405.01	Reconstruct			
	16 100 17	INC. RAM AIR	2,659.45	17-MAR-17	2,659.45	Reconciled			
375721	16-MAR-17		2,039.45	17-PAR-17	2,039.43	RECONCILCO			
	1.6 3/30 1.7	ENGINEERING INC	588.80	20-MAR-17	588,80	Reconciled			
375722	16-MAR-17		300.49	20-MAR-17 20-MAR-17	300.49	Reconciled			
375723	16-MAR-17	ROYAL WHOLESALE	300.49	20-PIAK-17	500.45	Reconcilied			
		ELECTRIC	418.68	21-MAR-17	418.68	Reconciled			
375724	16-MAR-17	SANTA ANA BLUE	410.00	ZI-PAR-I/	410.00	Reconcised			
	1.6 1/20 1.7	PRINT	1,612.51	27-MAR-17	1,612.51	Reconciled			
375725	16-MAR-17	SEAL ANALYTICAL	1,612.51	2/-PIMA-1/	1,012.51	Reconcilied			
	16 Map 17	INC SPARKLETTS	72.59	23-MAR-17	72.59	Reconciled			
375726	16-MAR-17		24,779.18	22-MAR-17	24,779.18	Reconciled			
375727	16-MAR-17	STANDARD	24,779.10	ZZ-PIAK-17	24,779.10	Reconcilied			
		AUTOMATION AND							
	1.6 100 13	CONTROL LP STANTEC CONSULTING	8,000,00	20-MAR-17	8,000.00	Reconciled			
375728	16-MAR-17		8,000.00	20-1441-17	8,000.00	Reconciled			
	16 MRD 17	SERVICES INC.	7,834.18	29-MAR-17	7,834,18	Reconciled			
375729	16-MAR-17	SWAINS ELECTRIC	1,004.10	23-PPAK-17	7,054.10	Reconciled			
	16 Map 17	MOTOR SERVICE SZETO, STANLEY	344.30	24-MAR-17	344.30	Reconciled			
375730	16-MAR-17		192.15	21-MAR-17	192.15	Reconciled			
375731	16-MAR-17	TESTAMERICA LABORATORIES, INC	192.15	ZI-MAK-I/	192,15	Reconcilica			
	16 MAD 17	TETRA TECH, INC	235.00	20-MAR-17	235.00	Reconciled			
375732			1,118.83	27-MAR-17	1,118.83	Reconciled			
375733	16-MAR-17	THE GAS COMPANY	6,174.12	20-MAR-17	6,174.12	Reconciled			
375734	16-MAR-17	TORAY MEMBRANE	0,1/4.12	20-MAR-17	0,1/4.12	Reconcised			
0.75.705	1 C MAD 17	USA, INC. TROPICAL PLAZA	791.00	20-MAR-17	791.00	Reconciled			
375735	16-MAR-17	NURSERY INC	751.00	20 1141 17	/51100	10001100			
	16-MAR-17		641.66	21-MAR-17	641.66	Reconciled			
375736 375737	16-MAR-17	UNITED PARCEL	372.18	20-MAR-17	372.18	Reconciled			
3/5/3/	10-MAR-1/	SERVICE INC	572.10	20 1000 17	072110	1000011000			
275720	16-MAR-17		133,871,36	22-MAR-17	133,871.36	Reconciled			
375738	10-MAR-17	ASSOCIATION NORTH	135,071.50	22 1011 17	100/071100	1000101100			
		DAKOTA							
225222	16-MAR-17		19,817.74	20-MAR-17	19,817.74	Reconciled			
375739	T0-MAK-I	INDUSTRIAL REPAIR	15,017.74	20 114 1,	19701777	necomoriou			
		CO INC							
225240	16 MMD 17	VULCAN MATERIALS	1,862.17	20-MAR-17	1,862.17	Reconciled			
375740	16-MAR-17	COMPANY	1,002.17	20-1448-17	1,002.17	Reconcilion			
TRUP To doors We see do		COMPAN I	Register For 01-MAR-17 To	31-MAR-17	Report Date: 17	-APR-2017 13:16			
IRWD Ledger Upgrade BANK: Bank of America N.A	Dwon		Account: Check			27			
BANK: Bank OI America N.A Bank Account Currenc									
Bank Account Currenc	y: USD (US I	JOILAE)		Payment Currency: USD (US Dollar)					

Payment Type: All

Display

Supplier	Address:	No	
----------	----------	----	--

ayment Number Seque	nce Num Date	Supplier Name	Site	Payment Amount	Date	Cleared Amount	Stat
Payment Document : 3							
375741	16-MAR-17	WESTERN NATIONAL CONTRACTORS		1,862.31	21-MAR-17	1,862.31	Reconciled
375742	16-MAR-17	XYLEM WATER SOLUTIONS USA INC		2,165.52	22-MAR-17	2,165.52	Reconcile
375743	16-MAR-17		PURCHASE	1,100.00	05-APR-17	1,100.00	Reconciled
375744	16-MAR-17		PURCHASE	2,484.00	05-APR-17	2,484.00	Reconcile
375745	16-MAR-17	Bystrom, Brian V (Brian)		88.00	20-MAR-17	88.00	Reconcile
375746	16-MAR-17	(Bridar) Degortari, Enrique (Henry)		300.00	10-APR-17	300.00	Reconcile
375747	16-MAR-17	Duffert, Dominic		172.00	10-APR-17	172.00	Reconcile
375748		Garcia, Alejandro (Alex)		172.00	21-MAR-17	172.00	Reconcile
375749	16-MAR-17	Lynch, Toni Marie		105.00	16-MAR-17	105.00	Reconcile
375750		Matheis, Mary Aileen		186,25	23-MAR-17	186.25	Reconcile
375751	16-MAR-17	Oldewage, Lars D (Lars)		2,031.83	20-MAR-17	2,031.83	Reconcile
375752	16-MAR-17	Perez, Rodolfo (Rudv)		88.00			Negotiabl
375753	16-MAR-17	Pulles, Margaret M (Margaret)	ſ	68.49	16 -MAR -17	68.49	Reconcile
375754	16-MAR-17	Reinhart, Douglas J		149.89	04-APR-17	149.89	Reconcile
375755	16-MAR-17	Silva, Jose A (Jose)		172.00	20-MAR-17	172.00	Reconcile
375756	16-MAR-17			1,077.67	22-MAR-17	1,077.67	Reconcil
375757	17-MAR-17			1,936.50	24-MAR-17	1,936.50	Reconcil
375758		ASSURED FLOW SALES	5	415.31	27-MAR-17	415.31	Reconcile
375759	17-MAR-17	BARTEL ASSOCIATES, LLC		970.50	20-MAR-17	970.50	Reconcile
375760	17-MAR-17			10,834.53	23-MAR-17	10,834.53	Reconcile
375761	17-MAR-17	BEST DRILLING AND PUMP, INC.		35,292.50	22-MAR-17	35,292.50	Reconcile
375762	17-MAR-17			4,725.00	24-MAR-17	4,725.00	Reconcil

375763		17-MAR-17	CALIFORNIA BARRICADE RENTAL,		785.00	22-MAR-17	785.00	Reconciled
	rade	Branc	ch : Los Angeles	Register For	29,655.00 01-MAR-17 To Account: Checki Payment Curre ay Supplier Adda	31-MAR-17 ing AP and PR ency: USD (U		Reconciled -APR-2017 13:16 28
Payment Number	Sequence Num	Date	Supplier Name	Site	Payment Amount		Cleared Amount	Status
	ent : IRWD CHI							
375765		17_MAP=17	CLEARINGHOUSE		477.67	23-MAR-17	477.67	Reconciled
375766			COSOLIDATED CONTRACTING		2,291.81	30-MAR-17	2,291.81	Reconciled
375767		17-MAR-17	SERVICES, INC DBA AGUA DULCE WATER TRUCK &		1,227.05	21-MAR-17	1,227.05	Reconciled
375768		17-MAR-17	TRANSPORTATION DISCOVERY SCIENCE CENTER OF ORANGE COUNTY		22,077.68	23-MAR-17	22,077.68	Reconciled
375769		17-MAR-17	DMS FACILITY SERVICES, INC.		35.00	21-MAR-17	35.00	Reconciled
375770		17-MAR-17	ELITE EARTHWORKS & ENG	k	1,322.26	21-MAR-17	1,322.26	Reconciled
375771		17-MAR-17			1,196.77	03-APR-17	1,196.77	Reconciled
375772		17-MAR-17	EXCHANGE CLUB OF IRVINE		250.00			Negotiable
375773		17-MAR-17	FRONTIER CALIFORNIA INC.		117.58	22-MAR-17	117.58	Reconciled
375774		17-MAR-17	GCI CONSTRUCTION, INC.		87,033.59	22-MAR-17	87,033.59	Reconciled
375775		17-MAR-17	GENERAL PUMP COMPANY INC		25,906.50	22-MAR-17	25,906.50	Reconciled
375776		17-MAR-17	GRAINGER		1,067.14	20-MAR-17	1,067.14	Reconciled
3757 77		17-MAR-17	HARRINGTON INDUSTRIAL PLASTICS LLC		921.26	20-MAR-17	921.26	Reconciled
375778		17-MAR-17	HILL BROTHERS CHEMICAL COMPANY		13,311.65	23-MAR-17	13,311.65	Reconciled
375779		17-MAR-17	IRVINE PIPE & SUPPLY INC		933.71	20-MAR-17	933.71	Reconciled
375780		17-MAR-17	IRWD EMPLOYEE ASSOCIATION		1,385.00	07-APR-17	1,385.00	Reconciled
375781			JOHNSON-PELTIER		129,237.57	23-MAR-17	129,237.57	Reconciled
375782			KLEINFELDER, INC.		21,459.35	22-MAR-17	21,459.35	Reconciled
375783		17-MAR-17	KOREAN CULTURAL CENTER		2,500.00			Negotiable
375784		17-MAR-17	LA HABRA FENCE COMPANY INC		6,046.00	27-MAR-17	6,046.00	Reconciled
375785		17-MAR-17	LGC GEOTECHNICAL, INC.		700.00	20-MAR-17	700.00	Reconciled
375786			MC MASTER CARR SUPPLY CO		293.28	20-MAR-17	293.28	Reconciled
375787		17-MAR-17	NORMAN A. OLSSON CONSTRUCTION, INC.		346,596.58	24-MAR-17	346,596.58	Reconciled
			ch : Los Angeles		r 01-MAR-17 To Account: Check Payment Curr Lay Supplier Add	ing AP and PR ency: USD ()		2-APR-2017 13:1 29

Payment Number		Supplier Name	Site	Payment Amount	Cleared Date	Cleared Amount	Status
Payment Docum	ent : IRWD CHECK						
375788	17-MAR-17	ORANGE COUNTY SHERIFF'S OFFICE		62.50	27-MAR-17	62.50	Reconciled
375789	17-MAR-17	ORANGE COUNTY WATER DISTRICT		7,600.00	21-MAR-17	7,600.00	Reconciled
375790	17-MAR-17	PARKHOUSE TIRE INC		2,311.78	21-MAR-17	2,311.78	Reconciled
375791	17-MAR-17	PASCAL & LUDWIG CONSTRUCTORS		3,255.50	23-MAR-17	3,255.50	Reconciled
375792	17-MAR-17	PASCAL & LUDWIG		61,854.50	24-MAR-17	61,854.50	Reconciled
375793	17-MAR-17	PAULUS ENGINEERING, INC.		69,101.68	22-MAR-17	69,101.68	Reconciled
375794	17-MAR-17	PAYNE & FEARS LLP		4,266.10	21-MAR-17	4,266.10	Reconciled
375795	17-MAR-17	PERS LONG TERM CARE		900.58	03-APR-17	900.58	Reconciled
375796	17-MAR-17	PINNACLE TOWERS		692.68	21-MAR-17	692.68	Reconciled
375797	17-MAR-17	PIVOT INTERIORS INC		303.07	20-MAR-17	303,07	Reconciled
375798	17-MAR-17	PROCARE WORK INJURY CENTER		1,378.27	21-MAR-17	1,378.27	Reconciled
375799	17-MAR-17	QUICKEL PAVING INC		8,880.00	20-MAR-17	8,880.00	Reconciled
375800	17-MAR-17	-		10,682.10	22-MAR-17	10,682.10	Reconciled
375801	17-MAR-17	RYAN HERCO		2,389.34	20-MAR-17	2,389.34	Reconciled

375802	17-MAR-17	PRODUCTS CORP SANTA ANA BLUE	746.52	21-MAR-17	746.52	Reconciled
575002	1, 1944 1,	PRINT				
375803	17-MAR-17	SOUTH COAST AIR	271.02	27-MAR-17	271.82	Reconciled
		QUALITY MANAGEMEN	r			
		DISTRICT				
375804	17-MAR-17	SOUTHLAND WATER	410.44	24-MAR-17	410.44	Reconciled
		TECHNOLOGIES LLC				
375805	17-MAR-17	SS MECHANICAL	2,215.00	22-MAR-17	2,215.00	Reconciled
		CORPORATION	1 000 00	00 MAR 17	1 000 00	De ese et la d
375806	17-MAR-17	STATE BOARD OF	1,032.00	22-MAR-17	1,032.00	Reconciled
	17 100 17	EQUALIZATION	476.00	20-MAR-17	476.00	Reconciled
375807	17-MAR-17	STRADLING YOCCA CARLSON & RAUTH	476.00	20-MAR-17	476.00	Reconciled
375808	17-MAR-17	SUPPORT PRODUCT	4,638,28	21-MAR-17	4,638.28	Reconciled
375808	1/-MAR-1/	SERVICES, INC	4,030.20	ZI-MAN-I/	4,000.20	Reconciled
375809	17-MAR-17	TROPICAL PLAZA	9,446.00	20-MAR-17	9,446.00	Reconciled
575605	1/-PIMC-1/	NURSERY INC	5/110.00	20 100 11	5/110100	
375810	17-MAR-17	UCT, LLC	642.77	21-MAR-17	642.77	Reconciled
375811	17-MAR-17	WAXIE'S	2,041.17	22-MAR-17	2,041.17	Reconciled
5,0011		ENTERPRISES, INC				
IRWD Ledger Upgrade			Register For 01-MAR-17 To	31-MAR-17	Report Date: 17-	-APR-2017 13:16
BANK: Bank of America N.A.	Branc	h : Los Angeles	Account: Check			30
Bank Account Currency:	USD (US D	ollar)	Payment Curr	ency; USD (US	Dollar)	
Payment Type: All			Display Supplier Add	ress: No		

yment Number Sec	uence Num Date	Supplier Name S	ite Payment Amount		Cleared Amount	Stat
Payment Document						
375812	17-MAR-17		399.00	22-MAR-17	399.00	Reconciled
		EXTERMINATOR				
		COMPANY				
975813	17-MAR-17	ZEE MEDICAL	113.44	20-MAR-17	113.44	Reconciled
		SERVICE CO	1 205 00	02 102 17	1 705 00	Deservile
75814	20-MAR-17	ALEXANDER'S CONTRACT SERVICES, INC.	1,795.00	23-MAR-17	1,795.00	Reconciled
75815	20-MAR-17		325.00	28-MAR-17	325.00	Reconciled
10010	20-MAR-17	SERVICES, INC.	525:00	20 1000 17	020100	
75816	20-MBR-17	AMERICAN WATER	9,910.00	27-MAR-17	9,910.00	Reconcile
/3010	20-MAR-17	WORKS ASSOC	5,510.00	27 1111 17	57510100	neconorro
75817	20-MAR-17	BATTERIES PLUS AND	290.82	27-MAR-17	290,82	Reconciled
/201/	20-MAR-17	BATTERIES PLUS BULBS	290.02	27 1233 17	230.02	Reconciaci
75818	20-MAR-17		428.65	03-APR-17	428,65	Reconcile
75819	20-MAR-17	BLACK & VEATCH CORPORATION	343,651.04	24-MAR-17	343,651.04	Reconcile
75820	20-MAR-17		64.30	05-APR-17	64.30	Reconcile
75821	20-MAR-17		11.62	05-APR-17	11.62	Reconcile
10021	20 144(2)	APTS				
75822	20-MAR-17	COUNTY OF ORANGE	6,175.88	22-MAR-17	6,175.88	Reconcile
75823	20-MAR-17		14,900.00	22-MAR-17	14,900.00	Reconcile
75824	20-MAR-17	DUDEK	3,187.50	24-MAR-17	3,187.50	Reconcile
75825	20-MAR-17	DUDLEY RIDGE WATER	8,708.91	24-MAR-17	8,708.91	Reconcile
		DISTRICT				
75826	20-MAR-17	EAST ORANGE COUNTY WATER DISTRICT	2,153.85	23-MAR-17	2,153.85	Reconcile
75827	20-MAR-17	ENVIRONMENTAL RESOURCE ASSOCIATES	158.79	24-MAR-17	158.79	Reconcile
75828	20-MAR-17	FEDEX	268,56	22-MAR-17	268.56	Reconcile
75829	20-MAR-17		146.60	27-MAR-17	146.60	Reconcile
		CALIFORNIA INC.				
75830	20-MAR-17		5,858.73	22-MAR-17	5,858.73	Reconcile
75831	20-MAR-17	HOME DEPOT USA INC	460.78	27-MAR-17	460.78	Reconcile
75832	20-MAR-17	INDUSTRIAL METAL SUPPLY CO	411.32	23-MAR-17	411.32	Reconcile
75833	20-MAR-17	INGOLD FAMILY INVESTMENTS, LLC	1,450.00	03-APR-17	1,450.00	Reconcile
75834	20-MAR-17	IRVINE UNIFIED SCHOOL DISTRICT	3,214.68	24-MAR-17	3,214.68	Reconcile
75835	20-MAR-17	L&S CONSTRUCTION INC	1,245.27			Negotiable
WD Ledger Upgrade	2	Payment Re	gister For 01-MAR-17 To		Report Date: 17	
ANK: Bank of Amei		ch : Los Angeles pollar)	Account: Check Payment Curr	ency: USD (31
Payment Typ			Display Supplier Add	ress: No		

	Sequence Num Date ent : IRWD CHECK	Supplier Name	Site	Payment Amount		Cleared Amount	Status
375836	20-MAR-17	LAM, TRAN		2,508.09			Negotiable
375837	20-MAR-17	LANDCARE HOLDINGS, INC.		552.00	23-MAR-17	552.00	Reconciled
375838	20-MAR-17	LI, STEPHEN		18.37	28-MAR-17	18.37	Reconciled
375839	20-MAR-17	LINKEDIN CORPORATION		6,131.25	24-MAR-17	6,131.25	Reconciled

D - 19

					500.05	D
375840	20-MAR-17	MATHER, TODD C	500.25	22-MAR-17	500.25	Reconciled
375841	20-MAR-17	METRO LINK	970.99	23-MAR-17	970.99	Reconciled
375842	20-MAR-17	MUNICIPAL WATER	23,531.63	22-MAR-17	23,531.63	Reconciled
		DISTRICT OF ORANGE				
		COUNTY				
375843	20-MAR-17	NGO, VINCENT	262.13	23-MAR-17	262.13	Reconciled
375844	20-MAR-17	NORTHWOOD PARK	1,564.36	05-APR-17	1,564.36	Reconciled
212044	20 1000 27	APTS				
225045	20-MAR-17	ONESOURCE	665.79	22-MAR-17	665.79	Reconciled
375845	20-PIAK-1/	DISTRIBUTORS LLC				
075046	20-MAR-17	PASCAL & LUDWIG	15,239.81	23-MAR-17	15,239.81	Reconciled
375846	20-MAR-17		10/200101	LO MART N.		
		CONSTRUCTORS	289,556.49	24-MAR-17	289,556.49	Reconciled
375847	20-MAR-17		289, 530.45	ZA-INK I/	2007000110	
		CONSTRUCTORS	26,65	05-APR-17	26.65	Reconciled
375848	20-MAR-17		20.05	05-APR-17	20.05	Reconcilea
		MARCELA		00 MND 17	1,702.66	Reconciled
375849	20-MAR-17	PICOCO LLC	1,702.66	29-MAR-17	1,192.17	Reconciled
375850	20-MAR-17	PREMIER PAVING	1,192.17	22-MAR-17	1,192.17	Reconcilied
		INC.				m 11.4
375851	20-MAR-17	PROCARE WORK	150.00	24-MAR-17	150.00	Reconciled
		INJURY CENTER				
375852	20-MAR-17	RMS ENGINEERING &	1,960.00	22-MAR-17	1,960.00	Reconciled
		DESIGN, INC.				
375853	20-MAR-17	SAN PAULO APTS	1,627.40	05-APR-17	1,627.40	Reconciled
375854	20-MAR-17	SANTA MARGARITA	215.13	27-MAR-17	215.13	Reconciled
575001		WATER DISTRICT				
375855	20-MAR-17		1.67	05-APR-17	1.67	Reconciled
313633	20 100 1	APARTMENTS				
375856	20-MAR-17		23,398.30	24-MAR-17	23,398.30	Reconciled
3/3030	20 11111 17	SOLUTIONS INC	_ , , ,			
005050	20-MAR-17		141,343.92	21-MAR-17	141,343.92	Reconciled
375857	20-MAR-1/	CALIFORNIA EDISON	141/010102			
		COMPANY				
	00 3477 17		435.70	23-MAR-17	435.70	Reconciled
375858	20-MAR-17		455,70	ZD-MAN-I/	100170	10001101104
		SERVICES INC.	825,36	24-MAR-17	825.36	Reconciled
375859	20-MAR-17			22-MAR-17	2,191.51	Reconciled
375860	20-MAR-17		2,191.51	22-MAR-1/	2,191.51	Reconcised
		RESTORATION			1 074 04	Reconciled
375861		THE GAS COMPANY	1,974.94		1,974.94 847.27	Reconciled
375862	20-MAR-17	TIC-IPG-COMMON	847.27	28-MAR-17		
IRWD Ledger Upgrade			gister For 01-MAR-17 To	31-MAR-17	Report Date: 17	
BANK: Bank of America N.A.		ch : Los Angeles	Account: Check			32
Bank Account Currency	USD (US)	Dollar)		ency: USD (U	S Dollar)	
Payment Type: All			Display Supplier Add	ress: No		

ayment Number	Sequence Num	Date	Supplier Name	Site	Payment Amount	Cleared Date	Cleared Amount	Status
Payment Docum	ent : IRWD CHI	ECK						
375863		20-MAR-17	TIC-OFFICE PROPERTIES		889.06	28-MAR-17	889.06	Reconciled
375864		20-MAR-17	TIC-RETAIL PROPERTIES		88.14	28-MAR-17	88.14	Reconciled
375865		20-MAR-17			1,068.69	28-MAR-17	1,068.69	Reconciled
375866		20-MAR-17 20-MAR-17			35,086.99	22-MAR-17	35,086.99	Reconciled
2750/7		20-MAR-17			1,164.19	23-MAR-17	1,164.19	Reconciled
375867 375868		20-MAR-17			2,803.00	05-APR-17	2,803.00	Reconciled
5/5806		20 124(1)	EXTERMINATOR					
375869		20-MAR-17	YORKE ENGINEERING		3,008.83	28-MAR-17	3,008.83	Reconciled
375870		21-MAR-17	AKM CONSULTING ENGINEERS, INC.		4,617.80	22-MAR-17	4,617.80	Reconciled
375871		21-MAR-17	ALPHA TRAFFIC SERVICES, INC.		1,395.00	28-MAR-17	1,395.00	Reconciled
375872		21-MAR-17	ALSTON & BIRD LLP		17,940.21	27-MAR-17	17,940.21	Reconciled
375873		21-MAR-17			3,783.65	30-MAR-17	3,783.65	Reconciled
375874		21-MAR-17			4,366.58	27-MAR-17	4,366.58	Reconciled
375875			AUTOZONE PARTS, INC.		282.99	27-MAR-17	282.99	Reconciled
375876		21-MAR-17	BIGWIG MONSTER, LLC		12,600.00	24-MAR-17	12,600.00	Reconciled
375877		21-MAR-17	BILL'S SWEEPING SERVICE INC		460.00	27-MAR-17	460.00	Reconciled
375878		21-MAR-17			1,050.00	23-MAR-17	1,050.00	Reconciled
375879		21-MAR-17			9,291.83	24-MAR-17	9,291.83	Reconciled
375880		21-MAR-17	CAROLLO ENGINEERS, INC		73,503.80	27-MAR-17	73,503.80	Reconciled
375881		21-MAR-17			162.00	24-MAR-17	162.00	Reconciled
375882		21-MAR-17			1,110.33	22-MAR-17	1,110.33	Reconciled
375883		21-MAR-17	COMMERCE ENERGY		167.92	23-MAR-17	167.92	Reconciled
375884		21-MAR-17			2,087.80	23-MAR-17	2,087.80	Reconciled
375885		21-MAR-17	DATA CLEAN CORPORATION		855.00	27-MAR-17	855.00	Reconciled
375886		21-MAR-17			128.23	27-MAR-17	128.23	Reconciled
375887		21-MAR-17 21-MAR-17			32,352.89	27-MAR-17	32,352.89	Reconciled
212001			FIRE EXTINGUISHING		779.24	24-MAR-17	779.24	Reconciled

375889	21-MAR-17					23-MAR-17		Reconciled
IRWD Ledger Upgrade			Payment		01-MAR-17 To			7-APR-2017 13:16
BANK: Bank of America N.A.	Branc	h : Los	Angeles		Account: Check			33
Bank Account Currency:	USD (US D	ollar)			Payment Curr	ency: USD (US	S Dollar)	
Payment Type: All				Displ	ay Supplier Add	ress: No		

yment Number Seque	nce Num Date	Supplier Name Site	Payment Amount		Cleared Amount	Stat
						Collins.
Payment Document :	IRWD CHECK					
75890	21-MAR-17	FRONTIER CALIFORNIA INC.	210.66	28-MAR-17	210.66	Reconciled
75891	21-MAR-17		81.58	24-MAR-17	81.58	Reconciled
375892	21-MAR-17	GRAYBAR ELECTRIC COMPANY	275.46	23-MAR-17	275.46	Reconciled
75893	21-MAR-17	HELPMATES STAFFING SERVICES	3,312.97	22-MAR-17	3,312.97	Reconciled
75894	21-MAR-17	INDUSTRIAL METAL SUPPLY CO	143.62	24-MAR-17	143.62	Reconciled
75895	21-MAR-17	IRVINE PIPE & SUPPLY INC	2,449.69	22-MAR-17	2,449.69	Reconciled
75896	21-MAR-17	MAG-TROL	1,228.37	23-MAR-17	1,228.37	Reconciled
75897	21-MAR-17	MARVIN GARDENS LLC	2,593.70	23-MAR-17	2,593.70	Reconciled
75898	21-MAR-17	MUNICIPAL WATER DISTRICT OF ORANGE COUNTY	96,884.09	24-MAR-17	96,884.09	Reconcileo
75899	21-MAR-17		24,356.57	23-MAR-17	24,356.57	Reconciled
375900	21-MAR-17		4,176.00	24-MAR-17	4,176.00	Reconcile
375901	21-MAR-17		12,550.00	28-MAR-17	12,550.00	Reconcile
375902	21-MAR-17	UNITED PARCEL SERVICE INC	50.02	24-MAR-17	50.02	Reconcile
375903	21-MAR-17	OFFICE	25,000.00	27-MAR-17	25,000.00	Reconcile
75904	21-MAR-17	VAUGHAN'S INDUSTRIAL REPAIR CO INC	13,601.46	27-MAR-17	13,601.46	Reconcile
375905	21-MAR-17	WALTERS WHOLESALE ELECTRIC	723.86	23-MAR-17	723.86	Reconcile
375906	21-MAR-17	WAXIE'S ENTERPRISES, INC	280.47	23-MAR-17	280.47	Reconcile
375907	22-MAR-17		692.60	24-MAR-17	692.60	Reconcile
175908	22-MAR-17	PARTNERS, INC.	11,210.00	27-MAR-17	11,210.00	Reconcile
375909	22-MAR-17		1,461.41	29-MAR-17	2,050.53	Reconcile
375910	22-MAR-17	AT&T	2,050.53	28-MAR-17	2,050.53	Reconcile
375911	22-MAR-17	AUTOZONE PARTS, INC.	29,89	27-MAR-17	5,313.90	Reconcile
75912	22-MAR-17	CALIFORNIA BARRICADE RENTAL, INC.	5,313,90	28-MAR-17		
375913	22-MAR-17	COMPANY INC	865.83	24-MAR-17	865.83	Reconcile
RWD Ledger Upgrade			er For 01-MAR-17 To		Report Date: 17	
BANK: Bank of Americ	ca N.A. Brand urrency: USD (US I	ch : Los Angeles Dollar)	Account: Check Payment Curr		·	34

Payment Number	Sequence Num Date	Supplier Name	Site	Payment Amount	Cleared Date	Cleared Amount	Status
Payment Docum	ent : IRWD CHECK						
375914 375915	22-MAR-17 22-MAR-17	CITY OF ORANGE CLEAN WATER AND JOBS FOR		57.00 2,500.00	28-MAR-17 03-APR-17	57.00 2,500.00	Reconciled Reconciled
375916	22-MAR-17	CALIFORNIA COMMERCIAL ROOFING SYSTEMS INC		7,332.00	28-MAR-17	7,332.00	Reconciled
375917	22-MAR-17	CULLIGAN OF SANTA		6,017.10	27-MAR-17	6,017.10	Reconciled
375918	22-MAR-17	ANA DISCOUNT COURIER SERVICE		73.45	24-MAR-17	73.45	Reconciled
375919	22-MAR-17	EAGLE PRINT		12,842.33	27-MAR-17	12,842.33	Reconciled
375920	22-MAR-17	DYNAMICS EI&C ENGINEERING INC		68,010.00	27-MAR-17	68,010.00	Reconciled
375921	22-MAR-17	ENVIRONMENTAL SCIENCE ASSOCIATES		2,577.78	27-MAR-17	2,577.78	Reconciled
375922	22-MAR-17	FISHER SCIENTIFIC COMPANY LLC		930.63	27-MAR-17	930.63	Reconciled
375923	22-MAR-17	FRANCHISE TAX		10.00	07-APR-17	10.00	Reconciled
375924	22-MAR-17	BOARD FRANCHISE TAX BOARD		10.00	07-APR-17	10.00	Reconciled
375925	22-MAR-17	GRAYBAR ELECTRIC		1,928.21	27-MAR-17	1,928.21	Reconciled
375926	22-MAR-17			48.43	27-MAR-17	48.43	Reconciled

375927	22-MAR-17	HAMILTON, KURT	451.49 1,140.00	29-MAR-17 11-APR-17	451.49 1,140.00	Reconciled Reconciled
375928	22-MAR-17	HARPER & ASSOCIATES ENGINEERING INC	1,140.00	11-Art-17	1,140.00	Reconcilion
375929	22-MAR-17	HILL BROTHERS CHEMICAL COMPANY	2,096.60	24-MAR-17	2,096.60	Reconciled
375930	22-MAR-17	I. KRUGER INC.	728.80	27-MAR-17	728.80	Reconciled
375931	22-MAR-17	IRON MOUNTAIN	1,319.33	24-MAR-17	1,319.33	Reconciled
		INFORMATION				
		MANAGEMENT INC				
375932	22-MAR-17	IRVINE PIPE &	112.06	24-MAR-17	112.06	Reconciled
		SUPPLY INC				
375933	22-MAR-17	JCI JONES	5,921.16	27-MAR-17	5,921.16	Reconciled
		CHEMICALS INC				
375934	22-MAR-17	KENT & AMY	7,960.00	29-MAR-17	7,960.00	Reconciled
		DAHLBERG				
375935	22-MAR-17	KOELLER NEBEKER	2,174.00	27-MAR-17	2,174.00	Reconciled
		CARLSON & HALUCK,				
		LLP				
375936	22-MAR-17	LABELLE-MARVIN INC	3,012.50			Negotiable
IRWD Ledger Upgrade		Payment Register	For 01-MAR-17 To		Report Date: 17-	
BANK: Bank of America N.A.	Branc	h : Los Angeles	Account: Check			35
Bank Account Currency:	USD (US D	ollar)		ency: USD (US	Dollar)	
Payment Type: All		Di	splay Supplier Add	ress: No		

Payment Number Seq	uence Num Date	Supplier Name	Site I	Payment Amount	Cleared Date	Cleared Amount	Status
Payment Document							
375937	22-MAR-17	LGC GEOTECHNICAL, INC.		1,750.00	24-MAR-17	1,750.00	Reconciled
375938	22-MAR-17	LU'S LIGHTHOUSE, INC.		3,105.70	28-MAR-17	3,105.70	Reconciled
375939	22-MAR-17	MCMURRAY STERN, INC.		392.10	24-MAR-17	392.18	Reconciled
375940	22-MAR-17			3,328.41	24-MAR-17	3,328.41	Reconciled
375941	22-MAR-17	OLIN CORPORATION		26,397.99	27-MAR-17	26,397.99	Reconciled
		ORANGE COUNTY AUTO		751.09	24-MAR-17	751,09	Reconciled
375942		PARTS CO			13-APR-17	1,156.96	Reconciled
375943	22-MAR-17	PACIFIC EH&S SERVICES, INC.		1,156.96			
375944	22-MAR-17	PARKHOUSE TIRE INC		2,334.40	24-MAR-17	2,334.40	Reconciled
375945	22-MAR-17	PURE EFFECT INC		5,945.00	28-MAR-17	5,945.00	Reconciled
375946	22-MAR-17	RAM AIR ENGINEERING INC		13,565.64	28-MAR-17	13,565.64	Reconciled
375947	22-MAR-17	RED WING SHOES		3,073.04	24-MAR-17	3,073.04	Reconciled
375948	22-MAR-17			198,25	27-MAR-17	198.25	Reconciled
375949		RELIANCE SAFETY CONSULTANTS, INC.		735.00	03-APR-17	735.00	Reconciled
375950	22-MAR-17	RESPONSE ENVELOPE, INC		2,674.23	27-MAR-17	2,674.23	Reconciled
375951	22-MAR-17	ROYAL WHOLESALE		998.20	24-MAR-17	998.20	Reconciled
375952	22-MAR-17	SANTA ANA BLUE PRINT		341.70	31-MAR-17	341.70	Reconciled
375953	22-MAR-17			112.23	27-MAR-17	112.23	Reconciled
375954	22-MAR-17			935.26	27-MAR-17	935,26	Reconciled
375955	22-MAR-17			9,100.00	27-MAR-17	9,100.00	Reconciled
375956	22-MAR-17			11.49	24-MAR-17	11.49	Reconciled
375957	22-MAR-17	SOUTHERN CALIFORNIA SECURITY CENTERS,		1,807.13	06-APR-17	1,807.13	Reconciled
	00 100 10	INC.		2,723.46	11-APR-17	2,723.46	Reconciled
375958		TIC-IPG-COMMON		39,000.00	TI-MEN I/	2,723.40	Negotiable
375959	22-MAR-17			430.87	27-MAR-17	430,87	Reconciled
375960	22-MAR-17	TRUCPARCO		430.87	27-MAR-17 27-MAR-17	911.06	Reconciled
375961	22-MAR-17	TYCO INTEGRATED SECURITY, LLC					
TRND Lodger Ungrade		Paymont P	ogieter For	01-MAR-17 To	31-MAR-17	Report Date: 17	-APR-201/ 13:10

 IRWD Ledger Upgrade
 Payment Register For 01-MAR-17 To 31-MAR-17
 Report Date: 17-APR-2017 13:16

 BANK: Bank of America N.A.
 Branch : Los Angeles
 Account: Checking AP and PR
 Page: 36

 Bank Account Currency: USD (US Dollar)
 Payment Currency: USD (US Dollar)
 Display Supplier Address: No

Payment Number Payment Docum	Sequence Num Date	Supplier Name	Site	Payment Amount	Cleared Date	Cleared Amount	Status
375962	22-MAR-17	VULCAN MATERIALS COMPANY		1,428.25	27-MAR-17	1,428.25	Reconciled
375963	22-MAR-17	WASTE MANAGEMENT		629.59	27-MAR-17	629,59	Reconciled
375964	22-MAR-17	OF ORANGE COUNTY WECK LABORATORIES		985.00	28-MAR-17	985.00	Reconciled
375965	22-MAR-17	INC COSTCO WHOLESALE CORPORATION	ISSAQUAH	8,400.60	23-MAR-17	8,400.60	Reconciled

375966	23-MAR-17	Duffert, Dominic	88,00	10-APR-17	88,00	Reconciled
375967	23-MAR-17	Escalante,	780.00	03-APR-17	780.00	Reconciled
		Alexander				
375968	23-MAR-17	Fites, Michael E	170.00	29-MAR-17	170.00	Reconciled
		(Michael)				
375969	23-MAR-17	Garcia, Alejandro	88,00			Negotiable
		(Alex)				
375970	23-MAR-17	LaMar, Steven E	326.96	24-MAR-17	326.96	Reconciled
375971	23-MAR-17	Malloy, Steven L	30,00	27-MAR-17	30.00	Reconciled
		(Steven)				
375972	23-MAR-17	McGehee, Joseph M	115.00	23-MAR-17	115.00	Reconciled
		(Joe)				
375973	23-MAR-17	Moeder, Jacob J	11.00	28-MAR-17	11.00	Reconciled
		(Jacob)				
375974	23-MAR-17	Orozco, Linda	50.86	03-APR-17	50.86	Reconciled
375975	23-MAR-17	Robinson, Mitchell	35.00	24-MAR-17	35.00	Reconciled
		S				
375976	23-MAR-17	Velardes, Mattias	80.00	27-MAR-17	80.00	Reconciled
		J (Matt)				
375977	23-MAR-17	ALEXANDER'S	5,317.50	28-MAR-17	5,317.50	Reconciled
		CONTRACT SERVICES,				
		INC.				
375978	23-MAR-17	ANDERSON JR,	298.75			Negotiable
		VICTOR				
375979	23-MAR-17	ANDERSONPENNA	55,318.00	29-MAR-17	55,318.00	Reconciled
		PARTNERS, INC.				
375980	23-MAR-17	APEX LIFE	7,378.00	28-MAR-17	7,378.00	Reconciled
		SCIENCES, LLC				
375981	23-MAR-17	ARCADIS U.S., INC.	178,628.00	03-APR-17	178,628.00	Reconciled
375982	23-MAR-17	ATHENS SERVICES	1,979.81	27-MAR-17	1,979.81	Reconciled
375983	23-MAR-17	AUSTIN HARDWOODS,	419.52	28-MAR-17	419.52	Reconciled
		INC				
375984	23-MAR-17	AUTOZONE PARTS,	3.08	30-MAR-17	3.08	Reconciled
		INC.				
375985	23-MAR-17	BAAHMADI, GHOLAM	19.45	12-APR-17	19.45	Reconciled
375986	23-MAR-17	BARBARA AND DAVID	1.88	04-APR-17	1.88	Reconciled
		TOLBERT-KP				
IRWD Ledger Upgrade		Payment Register For	01-MAR-17 To	31-MAR-17	Report Date: 17	-APR-2017 13:16

IRWD Ledger Upgrade Payment 1 BANK: Bank of America N.A. Branch : Los Angeles Bank Account Currency: USD (US Dollar) Payment Type: All Ler ror UI-MAR-17 To 31-MAR-17 Report Date: 17-APR-2017 Account: Checking AP and PR Page: 37 Payment Currency: USD (US Dollar) Display Supplier Address: No

Payment Document :		Supplier Name Site				
-						
375987	23-MAR-17	BATTERIES PLUS AND BATTERIES PLUS BULBS	244.96	27-MAR-17	244.96	Reconciled
375988	23-MAR-17		4,932.50	12-APR-17	4,932.50	Reconciled
375989	23-MAR-17	BOYD & ASSOCIATES	125.00	27-MAR-17	125.00	Reconciled
375990	23-MAR-17		3,753.00	27-MAR-17	3,753.00	Reconciled
375991	23-MAR-17		3,403.29	27-MAR-17	3,403.29	Reconciled
375992	23-MAR-17		2,500.00	28-MAR-17	2,500.00	Reconciled
375993	23-MAR-17		690.00			Negotiable
375994	23-MAR-17	CALIFORNIA PACIFIC HOMES	208.67			Negotiable
375995	23-MAR-17	CHEMTRADE CHEMICALS CORPORATION	456.00	28-MAR-17	456.00	Reconciled
375996	23-MAR-17	CHEN, SUSAN	19.10			Negotiable
75997	23-MAR-17	COUNTY OF RIVERSIDE	5,922.10	30-MAR-17	5,922.10	Reconciled
75998	23-MAR-17	COX COMMUNICATIONS, INC.	3,243.36	28-MAR-17	3,243.36	Reconciled
75999	23-MAR-17	D & G SIGNS	480.15	29-MAR-17	480.15	Reconciled
76000	23-MAR-17	ENVIRONMENTAL EQUIPMENT SUPPLY, INC	273.01	29-MAR-17	273.01	Reconciled
376001	23-MAR-17	EVANS-HYDRO INC	6,384.18	04-APR-17	6,384.18	Reconciled
76002	23-MAR-17		69.42	28-MAR-17	69.42	Reconciled
76003	23-MAR-17		580.28	27-MAR-17	580.28	Reconcile
76004	23-MAR-17	FRONTIER CALIFORNIA INC.	99.13	30-MAR-17	99.13	Reconcile
76005	23-MAR-17	GRAINGER	604.75	28-MAR-17	604.75	Reconciled
376006	23-MAR-17	HACH COMPANY	6,729.65	28-MAR-17	6,729.65	Reconciled
376007	23-MAR-17	HAO, JINGWEI	23.07			Negotiable
76008	23-MAR-17	HARMSWORTH ASSOCIATES	1,190.00	28-MAR-17	1,190.00	Reconcile
76009	23-MAR-17	HILL BROTHERS CHEMICAL COMPANY	3,686.37	29-MAR-17	3,686.37	Reconcile
376010	23-MAR-17	HWANG, SOO	50.89	27-MAR-17	50.89	Reconciled
376011	23-MAR-17		4,075.00	27-MAR-17	4,075.00	Reconciled
376012	23-MAR-17		107.62	30-MAR-17	107.62	Reconciled
76013	23-MAR-17		1,088.18	28-MAR-17	1,088.18	Reconcile
376014	23-MAR-17	JCI JONES CHEMICALS INC	4,782.79 r For 01-MAR-17 To	03-APR-17	4,782.79 Report Date: 17	Reconciled

			:h : Los Angeles Dollar)	Disp	Account: Check Payment Curr Lay Supplier Add	ency: USD (
Payment Number	Sequence Num	Date	Supplier Name	Site	Payment Amount	Cleared Date	Cleared Amount	Statu
	ent : IRWD CHE							
376015		23-MAR-17	JOYA-LUQUE, GUSTAVO		21,37			Negotiable
376016		23-MAR-17	KILL-N-BUGS TERMITE AND PEST CONTROL SERVICES		4,130.00	28-MAR-17	4,130.00	Reconciled
376017		23-MAR-17	LANDCARE HOLDINGS, INC.		3,173.80	27-MAR-17	3,173.80	Reconciled
376018		23-MAR-17	LU'S LIGHTHOUSE, INC.		16.77	29-MAR-17	16.77	Reconciled
376019		23-MAR-17	MC MASTER CARR SUPPLY CO		190.86	20-MAR-17	190.86	Reconciled
376020		23-MAR-17	MISSION COMMUNICATIONS LLC		15,630.60	30-MAR-17	15,630.60	Reconciled
376021 376022			MUTUAL PROPANE NORTHERN TOOL & EQUIPMENT CATALOG COMPANY, INC		132.68 159.00	28-MAR-17 27-MAR-17	132.68 159.00	Reconciled Reconciled
376023		23-MAR-17	ORANGE COUNTY AUTO PARTS CO		12.43	27-MAR-17	12.43	Reconciled
376024		23-MAR-17	PACIFIC COAST BOLT CORP		1,494.51	28-MAR-17	1,494.51	Reconciled
376025 376026		23-MAR-17 23-MAR-17	PSOMAS REACH EMPLOYEE ASSISTANCE INC		2,273.19 960.40	29-MAR-17 31-MAR-17	2,273.19 960.40	Reconciled Reconciled
376027		23-MAR-17	REAL WATER CONSULTANTS INC.		17,992.25	30-MAR-17	17,992.25	Reconciled
376028		23-MAR-17	RESA POWER SOLUTIONS - TRANSFORMER SERVICES, LLC		6,930.00	27-MAR-17	6,930.00	Reconciled
376029		23-MAR-17	RICHARD C. SLADE & ASSOCIATES LLC		11,763.00	03-APR-17	11,763.00	Reconciled
376030		23-MAR-17	RICHMOND AMERICAN HOMES OF MARYLAND INC		134.56	07-APR-17	134.56	Reconciled
376031		23-MAR-17	RINCON TRUCK CENTER INC.		242.41	27-MAR-17	242.41	Reconciled
376032		23-MAR-17	SANTA MARGARITA FORD		111.45	27-MAR-17	111.45	Reconciled
376033		23-MAR-17	SOUTH COAST AIR QUALITY MANAGEMENT DISTRICT		36.48	31-MAR-17	36.48	Reconciled
376034		23-MAR-17	SOUTH COAST ANSWERING SERVICE		512.78	27-MAR-17	512.78	Reconciled
376035 IRWD Ledger Upg BANK: Bank of Bank Acco	grade	Bran	SPX CORP Payment ch : Los Angeles		1,280.36 r 01-MAR-17 To Account: Check Payment Curr lay Supplier Add	31-MAR-17 ting AP and Pl tency: USD (

Payment Number	Sequence Num Date	Supplier Name	Site	Payment Amount		Cleared Amount	Status
Payment Docum	ment : IRWD CHECK						
376036	23-MAR-17	STANTEC CONSULTING SERVICES INC.		13,657.50	30-MAR-17	13,657.50	Reconciled
376037	23-MAR-17	SUN, JING		385.57	03-APR-17	385.57	Reconciled
376038	23-MAR-17	T.E. ROBERTS, INC.		318,459.60	31-MAR-17	318,459.60	Reconciled
376039	23-MAR-17	TROPICAL PLAZA NURSERY INC		3,409.00	27-MAR-17	3,409.00	Reconciled
376040	23-MAR-17	TRUCPARCO		95.65	03-APR-17	95.65	Reconciled
376041	23-MAR-17	URS CORPORATION		7,495.76	28-MAR-17	7,495.76	Reconciled
376042	23-MAR-17	VWR INTERNATIONAL, LLC		492,21	27-MAR-17	492.21	Reconciled
376043	23-MAR-17	W.M. LYLES CO		26,527.52	29-MAR-17	26,527.52	Reconciled
376044	23-MAR-17	W.M. LYLES CO		504,022.96	29-MAR-17	504,022.96	Reconciled
376045	23-MAR-17	WANG, LIQUIN		27.49			Negotiable
376046	23-MAR-17	WATERWISE CONSULTING, INC.		3,330.00	27-MAR-17	3,330.00	Reconciled
376047	23-MAR-17	WESTAMERICA COMMUNICATIONS, INC.		1,080.26	27-MAR-17	1,080.26	Reconciled
376048	23-MAR-17	WU, JUN		41.33			Negotiable
376049	23-MAR-17	PHD 01101111	BAKERSFIEL D	47,459.90	31-MAR-17	47,459.90	Reconciled
376050	27-MAR-17	JCI JONES CHEMICALS INC	TAMPA	5,255.25	04-APR-17	5,255.25	Reconciled
376051	30-MAR-17	Compton, Christine A		43.30			Negotiable
376052	30-MAR-17	Justice, Jack L (Jack)		172.00			Negotiable
376053	30-MAR-17			325,56	03-APR-17	325.56	Reconciled
376054	30-MAR-17	Morabito, Chadd		199.33	03-APR-17	199.33	Reconciled

376055	30-MAR-17	Parsons, Sheryl	56.04	03-APR-17	56.04	Reconciled
376056	30-MAR-17	Sarabia, Mark S	200.00	03-APR-17	200.00	Reconciled
		(Mark)				
376057	30-MAR-17	Silva, Jose A	88.00	03-APR-17	88.00	Reconciled
		(Jose)			4.5. 0.0	
376058	30-MAR-17	Vargas, Gabriel A	15.00	05-APR-17	15.00	Reconciled
		(Gabriel)				
376059	30-MAR-17	Zaragoza, Anthony	193.86	12-APR-17	193.86	Reconciled
376060	30-MAR-17	A STITCH ON	148.16			Negotiable
		TIME.COM				
376061	30-MAR-17	AFLAC	6,885.92	05-APR-17	6,885.92	Reconciled
376062	30-MAR-17	AFLAC	203.12	04-APR-17	203.12	Reconciled
376063	30-MAR-17	AIR TECHNOLOGY	289.00	11-APR-17	289.00	Reconciled
		LABORATORIES				
376064	30-MAR-17	AIRGAS, INC.	903.48	03-APR-17	903.48	Reconciled
376065	30-MAR-17	AMERICAN WATER	16,053.32	07-APR-17	16,053.32	Reconciled
		CHEMICALS, INC.				
IRWD Ledger Upgrade		Payment Register For	01-MAR-17 To	31-MAR-17	Report Date: 17-	-APR-2017 13:16
	Branc		Account: Check		Page: 4	10
BANK: Bank of America N.A.	Branc	h : Los Angeles	Account: Check	ing AP and PR	Page: 4	10

BANK: Bank of America N.A. Branch : Los Angeles Bank Account Currency: USD (US Dollar) Payment Type: All Account: Checking AP and PR Pag Payment Currency: USD (US Dollar) Display Supplier Address: No

	Sequence Num Date	Supplier Name		Payment Amount		Cleared Amount	Statu
	ent : IRWD CHECK						
376066	30-MAR-1	7 AMERICAN WATER COLLEGE		11,976.00	04-APR-17	11,976.00	Reconciled
376067	30-MAR-1			50.97	04-APR-17	50,97	Reconciled
376068	30-MAR-1			246.55	05-APR-17	246.55	Reconciled
376069	30-MAR-1			197.21	05-APR-17	197.21	Reconciled
376070	30-MAR-1	7 BILL'S SWEEPING SERVICE INC		825.00	04-APR-17	825.00	Reconciled
376071	30-MAR-1	7 BIOMAGIC INC		17,760.65	06-APR-17	17,760.65	Reconciled
376072	30-MAR-1	7 BOYD & ASSOCIATES		370.00	04-APR-17	370.00	Reconciled
376073	30-MAR-1	7 BRAY, JEANIE		345,37	10-APR-17	345.37	Reconciled
376074	30-MAR-1	7 BRENNTAG PACIFIC INC		4,811.58	03-APR-17	4,011.58	Reconciled
376075	30-MAR-1	7 BRITHINEE ELECTRIC	;	4,018.07	03-APR-17	4,018.07	Reconciled
376076	30-MAR-1			3,539.02	05-APR-17	3,539.02	Reconciled
376077	30-MAR-1	7 BURLINGTON SAFETY LABORATORY OF CALIFORNIA INC		579.00	03-APR-17	579.00	Reconciled
376070	30-MAR-1	7 C WELLS PIPELINE MATERIALS INC		10,651.11	07-APR-17	10,651.11	Reconciled
376079	30-MAR-1	7 CALIFORNIA BARRICADE RENTAL, INC.		650.00	06-APR-17	650.00	Reconciled
376080	30-MAR-1	7 CALSENSE		387.13	04-APR-17	387.13	Reconciled
376081	30-MAR-1			2,152.36	05-APR-17	2,152.36	Reconciled
376082	30-MAR-1			433.56	03-APR-17	433.56	Reconciled
376083	30-MAR-1	7 CAROLLO ENGINEERS, INC		29,042.50	10-APR-17	29,042.50	Reconciled
376084	30-MAR-1	7 CHEM TECH INTERNATIONAL INC		25,865.01	07-APR-17	25,865.01	Reconciled
376085	30-MAR-1	7 CITY OF IRVINE		1,120.93	06-APR-17	1,120.93	Reconciled
376086	30-MAR-1	7 CITY OF SANTA ANA		83.72	03-APR-17	83.72	Reconciled
376087	30-MAR-1	7 CITY OF TUSTIN		6,903.26	03-APR-17	6,903.26	Reconciled
376088	30-MAR-1	7 CLEARINGHOUSE		477.67	04-APR-17	477.67	Reconciled
376089	30-MAR-1	7 COLONIAL LIFE & ACCIDENT INSURANCE CO.	6	1,363.58	05-APR-17	1,363.58	Reconciled
376090	30-MAR-1			1,131.15			Negotiable
376091	30-MAR-1			531.75	10-APR-17	531.75	Reconciled
376092	30-MAR-1			9,973.62	04-APR-17	9,973.62	Reconciled
RWD Ledger Upg	Trade		Register For	01-MAR-17 To	31-MAR-17	Report Date: 17	-APR-2017 13
BANK: Bank of		nch : Los Angeles		Account: Check		R Page:	41

BANK: Bank of America N.A. Branch : Los Angeles Bank Account Currency: USD (US Dollar) Payment Type: All

Payment Currency: USD (US Dollar) Display Supplier Address: No

Payment Number Payment Docum		Supplier Name	Site	Payment Amount	Cleared Date	Cleared Amount	Status
376093	30-MAR-17	COUNTY OF RIVERSIDE		5,922.10	06-APR-17	5,922.10	Reconciled
376094	30-MAR-17	COX COMMUNICATIONS, INC.		114.15	03-APR-17	114.15	Reconciled
376095	30-MAR-17	CRESCENT CHEMICAL		1,137.36	03-APR-17	1,137.36	Reconciled
376096 376097 376098 376099	30-MAR-17 30-MAR-17 30-MAR-17 30-MAR-17	CS-AMSCO DENNIS, DONALD DIRECTV INC DONG, GEGE		13,706.35 297.28 120.53 34.37	05-APR-17 10-APR-17 04-APR-17	13,706.35 297.28 120.53	Reconciled Reconciled Reconciled Negotiable

376100	30-MAR-17	ECKLUND, MARIELLE	16.44			Negotiable
376101	30-MAR-17	ENETCENTRIC	769.08	05-APR-17	769.08	Reconciled
376102	30-MAR-17	FEDEX	2,146.50	04-APR-17	2,146.50	Reconciled
376103	30-MAR-17	FISERV	282.45	03-APR-17	282.45	Reconciled
376104	30-MAR-17	FISHER SCIENTIFIC	2,995.39	03-APR-17	2,995.39	Reconciled
		COMPANY LLC				
376105	30-MAR-17	FRONTIER	269.06	06-APR-17	269.06	Reconciled
		CALIFORNIA INC.				
376106	30-MAR-17	GENERAL MONITORS	1,017.16	03-APR-17	1,017.16	Reconciled
		INC.				
376107	30-MAR-17	GIERLICH-MITCHELL,	150.35	03-APR-17	150.35	Reconciled
		INC.				
376108	30-MAR-17	GRAINGER	743.20	03-APR-17	743.20	Reconciled
376109	30-MAR-17	GUNNARSON, LES	895.23	06-APR-17	895.23	Reconciled
376110	30-MAR-17	HACH COMPANY	40,083.44	03-APR-17	40,083.44	Reconciled
376111	30-MAR-17	HAGGINS, CASSANDRA	12.44			Negotiable
376112	30-MAR-17	HARN R/O SYSTEMS,	6,500.00	03-APR-17	6,500.00	Reconciled
		INC.				
376113	30-MAR-17	HARTFORD LIFE AND	112.48	03-APR-17	112.48	Reconciled
		ACCIDENT INSURANCE				
		COMPANY				
376114	30-MAR-17	HDR ENGINEERING	40,498.68	07-APR-17	40,498.68	Reconciled
		INC				
376115	30-MAR-17	HELPMATES STAFFING	6,258.91	04-APR-17	6,258.91	Reconciled
		SERVICES				
376116	30-MAR-17	HILL BROTHERS	5,453.17	04-APR-17	5,453.17	Reconciled
		CHEMICAL COMPANY				
376117	30-MAR-17	HOME DEPOT USA INC	389.38	05-APR-17	389.38	Reconciled
376118	30-MAR-17	IDEXX	1,184.80	03-APR-17	1,184.80	Reconciled
		DISTRIBUTION, INC				
376119	30-MAR-17	INDUSTRIAL METAL	16.10	04-APR-17	16.10	Reconciled
		SUPPLY CO				
376120	30-MAR-17	INORGANIC VENTURES	179.41	04-APR-17	179.41	Reconciled
		INC				
					Dement Deter 17	

IRWD Ledger Upgrade BANK: Bank of America N.A. Branch : Los Bank Account Currency: USD (US Dollar) Branch : Los Angeles

Payment Type: All

Payment Register For 01-MAR-17 To 31-MAR-17 Report Date: 17-APR-2017 13:16 ngeles Account: Checking AP and PR Page: 42 Payment Currency: USD (US Dollar) Display Supplier Address: No

ayment Number	Sequence Num Date		Site Payment A	mount		Cleared Amount	Stat
	and a second s						
Payment Docume	nt : IRWD CHECK						
376121	30-MAR-17	IRVINE COMMUNITY	55	0.90	05-APR-17	550,90	Reconciled
		DEVELOPMENT					
		COMPANY LLC					
376122	30-MAR-17	IRVINE PIPE &	3,83	5.77	03-APR-17	3,835.77	Reconciled
		SUPPLY INC					
376123	30-MAR-17	IRWD EMPLOYEE	1,38	5.00	07-APR-17	1,385.00	Reconciled
		ASSOCIATION					27 · · · · 6 / · b 2 ·
376124	30-MAR-17	JPI DEVELOPMENT	70	2.53			Negotiable
	20 100 17	GROUP INC.	22 72	7 40	05-APR-17	22,737.40	Reconciled
376125	30-MAR-17 30-MAR-17	KLEINFELDER, INC.	22,73 51,46		05-APR-17	51,462.00	Reconcileo
376126	30-MAR-17	L&S CONSTRUCTION INC	51,40	2.00	03-AFK-17	51,402.00	Reconcilier
376127	30-MAR-17		6,20	0 00	10-APR-17	6,200.00	Reconciled
376128	30-MAR-17	LAGUNA BEACH	3,26		07-APR-17	3,261.00	Reconciled
70120	50 mm 17	COUNTY WATER	-,			-,	
		DISTRICT					
376129	30-MAR-17		4	6.39	06-APR-17	46.39	Reconciled
376130	30-MAR-17		79	1.69	04-APR-17	791.69	Reconciled
376131	30-MAR-17		1,30	0.00	03-APR-17	1,300.00	Reconciled
		ENVIRONMENTAL					
		SCIENCES					
376132	30-MAR-17	MC FADDEN-DALE	39	4.52	04-APR-17	394.52	Reconciled
		INDUSTRIAL					
376133	30-MAR-17	MC MASTER CARR	1,82	7.91	03-APR-17	1,827.91	Reconciled
		SUPPLY CO	5.05			5 9 51 49	
376134	30-MAR-17		5,86	1.40	04-APR-17	5,861.40	Reconciled
		COMMUNICATIONS,					
276125	20 100 17	LLC MR CRANE INC	2 35	3.20	03-APR-17	2,353.20	Reconcile
376135 376136		NINYO & MOORE		8.25	04-APR-17	8,288.25	Reconcile
376137	30-MAR-17		18,03		04-APR-17	18,034.93	Reconcile
376138	30-MAR-17 30-MAR-17			0.00	06-APR-17	6,500.00	Reconcile
570150	50 111(1)	RELATIONS	0,00			.,	
376139	30-MAR-17	OLIN CORPORATION	5,85	6.94	05-APR-17	5,856.94	Reconciled
376140		ORANGE COUNTY		2.50			Negotiable
		SHERIFF'S OFFICE					
376141	30-MAR-17	PARK, ESTÈLLE	2	2.87			Negotiable
376142	30-MAR-17	PERS LONG TERM	90	0,58	05-APR-17	900.58	Reconcile
		CARE					
376143		PFAFFLY, LARRY		7.33	10-APR-17	597.33	Reconciled
376144	30-MAR-17			0.18	04-APR-17	3,200.18	Reconciled
376145	30-MAR-17	PRE-PAID LEGAL	1,51	8.21	10-APR-17	1,518.21	Reconciled
		SERVICES INC					
376146	30-MAR-17	PRO MOBILE AUTO	30	0.00	04-APR-17	300.00	Reconcile
		DETAILING				D	300 0017 1
WD Ledger Upgr			legister For 01-MAR-1			Report Date: 17	-APR-2017 1. 43
BANK: Bank of A	umerica N.A. Brand int Currency: USD (US)	ch : Los Angeles	Account: Payment		ing AP and PR		10

Bank Account Currency: USD (US Dollar) Payment Type: All

Payment Currency: USD (US Dollar) Display Supplier Address: No

wment Number S	equence Num Date	Supplier Name	Site	Payment Amount	Date	Cleared Amount	Stat
Payment Documen							
376147	30-MAR-	17 R & S SOIL PRODUCTS INC		840.45	06-APR-17	840.45	Reconciled
376148	30-MAR-	17 RED WING SHOES		129.29	04-APR-17	129.29	Reconciled
376149	30-MAR-	17 RED WING SHOES		12,951.49	04-APR-17	12,951.49	Reconciled
376150	30-MAR-	17 RELIANCE STANDARD LIFE INSURANCE COMPANY		25,496.54	10-APR-17	25,496.54	Reconciled
376151	30-MAR-	17 RICHARD C. SLADE & ASSOCIATES LLC	ž.	8,025.00	10-APR-17	8,025.00	Reconciled
376152	30-MAR-	17 RICHMOND AMERICAN HOMES		93.89			Negotiable
376153	30-MAR-	17 RODRIGUEZ, LIZZETTE		18,58			Negotiable
376154	30-MAR-	17 ROSEMOUNT INC.		440.48	04-APR-17	440.48	Reconciled
376155	30-MAR-	17 ROYAL WHOLESALE ELECTRIC		22,359.27	05-APR-17	22,359.27	Reconciled
376156	30-MAR-	17 RYAN HERCO PRODUCTS CORP		12,918.69	05-APR-17	12,918.69	Reconciled
376157	30-MAR-	17 SEALS WEST PACKING CO.	3	395.80	05-APR-17	395,00	Reconciled
376158	30-MAR-)	1,137.64	05-APR-17	1,137.64	Reconciled
376159	30-MAR-			6.25	03-APR-17	6,25	Reconciled
376160	30-MAR-			727.99	05-APR-17	727.99	Reconciled
376161	30-MAR-		3	1,411.99	04-APR-17	1,411.99	Reconciled
376162	30-MAR-			1,201.71	04-APR-17	1,201.71	Reconciled
376163	30-MAR-			83,183.77	03-APR-17	83,183.77	Reconciled
376164	30-MAR-			1,562.47	04-APR-17	1,562.47	Reconcile
376165	30-MAR-	17 SPATIAL WAVE, INC.		11,670.00	06-APR-17	11,670.00	Reconciled
376166	30-MAR-	17 SPECTRA EQUIPMENT, INC	,	12,876.13	07-APR-17	12,876.13	Reconcile
376167	30-MAR-	17 STEEL UNLIMITED INC		2,839.21	04-APR-17	2,839.21	Reconciled
376168	30-MAR-	<pre>17 STICE COMPANY, INC.</pre>		2,848.79	05-APR-17	2,848.79	Reconciled
376169	30-MAR-	17 SUEZ TREATMENT SOLUTIONS INC.		328.82	03-APR-17	328,82	Reconcile
376170	30-MAR	17 SUN-STAR ELECTRIC, INC.	,	43,503.00	07-APR-17	43,503.00	Reconciled
376171	30-MAR-			4,482.20			Negotiable
376172 RWD Ledger Upgra	30-MAR	17 THURNER, ANDREAS	Register For	41.58 01-MAR-17 To	31-MAR-17	Report Date: 17	Negotiable -APR-2017 13
www neader obdra		anch : Los Angeles		Account: Check			44

Payment Type: All

Display Supplier Address: No

	Sequence Num Date	Supplier Name	Site	Payment Amount		Cleared Amount	Status
Payment Docum	ent : IRWD CHECK						
376173	30-MAR-17	TOTAL RESOURCE MANAGEMENT, INC.		31,950.00	06-APR-17	31,950.00	Reconciled
376174	30-MAR-17	TRIPAC MARKETING		2,283.99	04-APR-17	2,283.99	Reconciled
376175	30-MAR-17	TRUCPARCO		330.38	10-APR-17	330.38	Reconciled
376176	30-MAR-17	TYCO INTEGRATED SECURITY, LLC		2,793.41	04-APR-17	2,793.41	Reconciled
376177	30-MAR-17			395.00	03-APR-17	395.00	Reconciled
376178	30-MAR-17			37.39	05-APR-17	37,39	Reconciled
376179	30-MAR-17	UNITED WATER WORKS, INC.		4,089.76	04-APR-17	4,089.76	Reconciled
376180	30-MAR-17	USA BLUEBOOK		391.85	04-APR-17	391.85	Reconciled
376181	30-MAR-17			7,407.14	05-APR-17	7,407.14	Reconciled
376182	30-MAR-17	VRIDE INC		11,685.00	10-APR-17	11,685.00	Reconciled
376183	30-MAR-17	VULCAN MATERIALS COMPANY		1,452.70	03-APR-17	1,452.70	Reconciled
376184	30-MAR-17	W DESIGN ASSOCIATES INC		2,600.00	03-APR-17	2,600.00	Reconciled
376185	30-MAR-17	WALTERS WHOLESALE ELECTRIC		1,253.22	03-APR-17	1,253.22	Reconciled
376186	30-MAR-17	WASTE MANAGEMENT OF ORANGE COUNTY		2,032.09	04-APR-17	2,032.09	Reconciled
376187	30-MAR-17	WATERLINE TECHNOLOGIES INC		3,737.60	03-APR-17	3,737.60	Reconciled
376188	30-MAR-17	WAXIE'S ENTERPRISES, INC		1,029.54	05-APR-17	1,029.54	Reconciled
376189	30-MAR-17			229.73	10-APR-17	229.73	Reconciled

376190	30-MAR-17	WEST COAST SAND &		964.51	04-APR-17	964.51	Reconciled
376191	30-MAR-17	GRAVEL INC. WILMINGTON INSTRUMENT COMPANY		7,148.31	04-APR-17	7,148.31	Reconciled
376192 376193	30-MAR-17 30-MAR-17	INC YSI, INC ZEE MEDICAL		28,510.66 1,447.58	05-APR-17 03-APR-17	28,510.66 1,447.58	Reconciled Reconciled
376194 376195	30-MAR-17 31-MAR-17	SERVICE CO ZHANG, YI	PO BOX	25.99 83,559.61	13-APR-17	83,559,61	Negotiable Reconciled
	51-MAR-17	ASSOCIATION NORTH DAKOTA	790428		21 MAD 17	Report Date: 17	-100-2017 13.16
IRWD Ledger Upgrade BANK: Bank of America N.A. Bank Account Currency Payment Type: All		Payment ch : Los Angeles pollar)	-	01-MAR-17 To Account: Check Payment Curr y Supplier Add	ing AP and PR ency: USD (US	Page:	45

ayment Number Sequer	ce Num Date	Supplier Name	Site	Payment Amount	Cleared Date	Cleared Amount	Status
Payment Document : I				**********	********		
Payment Document . 1	INWD CHEEK						-
	Payment Docu	ment Subtotal:		10,717,806.74		10,650,818.94	
Payment Document :]	RWD Wire						
11947	01-MAR-17	EMPLOYEE BENEFIT SPECIALIST, INC	PAY	20,085.53			Negotiable
11948	01-MAR-17	U.S. BANK NATIONA ASSOCIATION	LST. LOUIS	8,835.82			Negotiable
11949	01-MAR-17	YORK INSURANCE SERVICES GROUP IN - CA	PAY	7,469.92			Negotiable
11950	01-MAR-17	YORK INSURANCE SERVICES GROUP IN ~ CA	PAY IC	8,677.33			Negotiable
11951	01-MAR-17	YORK INSURANCE SERVICES GROUP IN - CA	PAY IC	13,091.74			Negotiable
11952	03-MAR-17	MUNICIPAL WATER DISTRICT OF ORANG COUNTY	FOUNTAIN EVALLEY	764,901.07			Negotiable
11953	03-MAR-17	MUNICIPAL WATER DISTRICT OF ORANG COUNTY	FOUNTAIN EVALLEY	150,282.00			Negotiable
11954	03-MAR-17	INTERNAL REVENUE SERVICE	FRESNO	195,502.07			Negotiable
11955	03-MAR-17	FRANCHISE TAX BOARD	SACRAMENTO	54,218.16			Negotiable
11956	03-MAR-17	EMPLOYMENT DEVELOPMENT DEPARTMENT	W SACRAMENTO	11,721.53			Negotiable
11957	03-MAR-17	ORDONEZ, CYNTHIA MARIE	DESERT HOT SPR	500.77			Negotiable
11958	03-MAR-17		SACRAMENTO	2,312.75			Negotiable
11959	03-MAR-17	EMPLOYEE BENEFIT SPECIALIST, INC	PAY	11,723.74			Negotiable
11960	03-MAR-17	GREAT-WEST LIFE (ANNUITY INSURANCE COMPANY		114,848.82			Negotiable
11961	07-MAR-17	YORK INSURANCE SERVICES GROUP IN - CA	PAY VC	2,490.17			Negotiable
TRUD I - Joon Ungrada			- Register For	01-MAR-17 To	31-MAR-17	Report Date: 1	7-APR-2017 13

- CA IRWD Ledger Upgrade Payment Register For 01-MAR-17 To 31-MAR-17 Report Date: 17-APR-2017 13:16 BANK: Bank of America N.A. Branch: Los Angeles Account: Checking AP and PR Page: 46 Bank Account Currency: USD (US Dollar) Payment Currency: USD (US Dollar) Payment Type: All Display Supplier Address: No

**************		Supplier Name	Site	Payment Amount	Cleared Date	Cleared Amount	Status
Payment Docum	ent : IRWD Wire						
11962	07-MAR-17	CALPERS	SACRAMENTO	459,143.63			Negotiable
11963	07-MAR-17	FILANC-BALFOUR BEATTY JV	ACT 4427724347	2,555,302.64			Negotiable
11964	07-MAR-17	CITIGROUP GLOBAL MARKETS INC.	NEW YORK	171,068.58			Negotiable
11965	15-MAR-17	U.S. BANK NATIONA ASSOCIATION	LST. LOUIS	8,568.76			Negotiable
11966	17-MAR-17	FILANC-BALFOUR BEATTY JV	ACT 4427724347	1,881,995.28			Negotiable
11967	20-MAR-17	YORK INSURANCE SERVICES GROUP INC - CA	PAY	9,005.06			Negotiable
11968	21-MAR-17	INTERNAL REVENUE SERVICE	FRESNO	191,627.15			Negotiable
11969	21-MAR-17	FRANCHISE TAX	SACRAMENTO	52,434.61			Negotiable

		BOARD				
11970	21-MAR-17	EMPLOYMENT	W	11,784.08		Negotiable
		DEVELOPMENT	SACRAMENTO			
		DEPARTMENT				
11971	21-MAR-17	ORDONEZ, CYNTHIA	DESERT HOT	500.77		Negotiable
		MARIE	SPR			
11972	21-MAR-17	CALIFORNIA	SACRAMENTO	2,312.75		Negotiable
		DEPARTMENT OF				
		CHILD SUPPORT				
		SERVICES				
11973	21-MAR-17	EMPLOYEE BENEFIT	PAY	12,307.08		Negotiable
		SPECIALIST, INC				
11974	21-MAR-17	GREAT-WEST LIFE &	DENVER	117,297.00		Negotiable
		ANNUITY INSURANCE				
		COMPANY				
11975	22-MAR-17	FLOWERS, TAMARA	PAY	18.95		Negotiable
11976	22-MAR-17	SLOAN, TOMMY	PAY	10.00		Negotiable
11977	22-MAR-17	DIMAANO, CAROL	PAY	20.74		Negotiable
11978	23-MAR-17	EMPLOYEE BENEFIT	PAY	8,288.14		Negotiable
		SPECIALIST, INC				
11979	28-MAR-17	BANK OF NEW YORK	NEWARK	8,260.52		Negotiable
		MELLON TRUST				
		COMPANY NA				
11980	28-MAR-17	BANK OF NEW YORK	NEWARK	5,507.01		Negotiable
		MELLON TRUST				
		COMPANY NA				
11981	28-MAR-17	GOLDMAN, SACHS &	PO BOX	64,425.00		Negotiable
		CO	9081			
11982	28-MAR-17	FIDELITY	CINCINNATI	11,000,000.00		Negotiable
		INVESTMENTS				
IRWD Ledger Upgrade		Payment	Register For	01-MAR-17 To 31-MAR		L7-APR-2017 13:16
BANK: Bank of America N.A.	Branc	h : Los Angeles		Account: Checking AP		47
Bank Account Currency:	USD (US D	ollar)		Payment Currency:		
Payment Type: All			Displa	ay Supplier Address:	No	

Payment Number Sequence	Num Date	Supplier Name	Site	Payment Amount		Cleared Amoun	
Payment Document : IRWE							
11983	28-MAR-17	MORGAN STANLEY & CO LLC	SAN FRANCISCO	42,950.00			Negotiable
11984	28-MAR-17	MUNICIPAL WATER DISTRICT OF ORANG COUNTY	FOUNTAIN	372,184.56			Negotiable
11985	28-MAR-17	BANK OF NEW YORK MELLON TRUST COMPANY NA	NEWARK	7,418,124.63			Negotiable
11986	28-MAR-17		CHARLOTTE	758,113.99			Negotiable
11987	28-MAR-17		NEW YORK	758,113.99			Negotiable
11988	28-MAR-17		NEWARK	33,748.11			Negotiable
11989	28-MAR-17	SUMITOMO MITSUI BANKING CORPORATION	NEW YORK	23,823.29			Negotiable
11990	29-MAR-17	U.S. BANK NATIONA ASSOCIATION	LST. LOUIS	11,598.60			Negotiable
11991	29-MAR-17		NEW YORK	4,784.55			Negotiable
11992	29-MAR-17	U.S. BANK NATIONA ASSOCIATION	LST. LOUIS	22,345.85			Negotiable
11993	29-MAR-17	BANK OF AMERICA	SAN FRANCISCO	22,003.42			Negotiable
11994	30-MAR-17	FORESITE ESCROW, INC.		1,246,524.00			Negotiable
11995	30-MAR-17			12,711,611.00			Negotiable
11996	30-MAR-17	FORESITE ESCROW, INC.		10,701,038.00			Negotiable
11997	30-MAR-17		BARDEEN PT/PVID	2,502,804.85			Negotiable
11998	30-MAR-17			6,359,203.18			Negotiable
11999	30-MAR-17		DENVER	116.11			Negotiable
12000	30-MAR-17	INTERNAL REVENUE SERVICE	FRESNO	192,360.56			Negotiable
12001	30-MAR-17	FRANCHISE TAX BOARD	SACRAMENTO	52,033.77			Negotiable
IRWD Ledger Upgrade BANK: Bank of America N Bank Account Curren Payment Type: All	ncy: USD (US I	Payment ch : Los Angeles		01-MAR-17 To Account: Check Payment Curr ay Supplier Add	ing AP and PR ency: USD (U	Page:	17-APR-2017 13:1 48
					Cleared		

Payment Number	Sequence Num Date	Supplier Name	Site	Payment Amount	Cleared Amount	Status

Payment Document : 1	IRWD Wire					
12002	30-MAR-17	EMPLOYMENT DEVELOPMENT DEPARTMENT	W SACRAMENTO	11,740.68		Negotiable
12003	30-MAR-17	ORDONEZ, CYNTHIA MARIE	DESERT HOT SPR	500.77		Negotiable
12004	30-MAR-17	CALIFORNIA DEPARTMENT OF CHILD SUPPORT SERVICES	SACRAMENTO	2,312.75		Negotiable
12005	30-MAR-17	EMPLOYEE BENEFIT SPECIALIST, INC	PAY	11,723.74		Negotiable
12006	30-MAR-17	GREAT-WEST LIFE & ANNUITY INSURANCE COMPANY		117,962.19		Negotiable
12007	31-MAR-17	U.S. BANK NATIONA ASSOCIATION	LST. LOUIS	2,918,625.00		Negotiable
	Payment Docu	ment Subtotal:		64,222,886.76		

 Bank Account Subtotal :
 74,940,693.50
 10,650,818.94

 Report Count : 1182
 Report Total:
 74,940,693.50
 10,650,818.94

Total Disbursement

*** End of Report ***

\$ 74,940,693.50 Disbursement 238.68> Voids
 74,940,454.82 Total Voids and Disbursements

IRWD Gov Code 53065.5 Disclosure Report

Payment or Reimbursements for Individual charges of \$100 or more per transaction for services or product received 01-MAR-17 to 31-MAR-17

Bennett, Ray 375419 9-Mar.17 163.71 [Mileage Progress Meeting at Rosefale & Tour Construction of DRP Project - Retrum, Bennett, Ray Bennett, Ray 375419 9-Mar.17 380.37 [Mineage Progress Meeting at Rosefale & Tour Construction of DRP Project - March Construction Compton, Christine 375424 9-Mar.17 380.37 [Mineage Califoroia Step Bar reseval Ee Doctate, Enclose Bar Reseval Doctate, Enclose Bar Reseval Doctate, Enclose Bar Reseval Doctate, Enclose Bar Reseval Enclose Bar Res	NAME	CHECK NO.	CHECK DATE	AMOUNT	ITEM DESCRIPTION	EXPENSE JUSTIFICATION
Constant, Christinne 37.423 9.4Mar.17 380.37 Membership Renewal California State Bar renewal fee Dilman, Tyler 37.574 1.6.Mar.17 158.00 Certification Renewal SWRG Waster Water Distribution Grade 2. Dilman, Tyler 37.574 1.6.Mar.17 130.00 Certification Renewal SWRG Waster Water Distribution Grade 2. Dilman, Tyler 37.574 1.6.Mar.17 130.00 Certification Renewal SWRG Wasterwater Treatment Plant Operator Grade V Scalante, Alexand 37.557 2.4.Mar.17 170.00 Certification Renewal SWRG Wasterwater Treatment Plant Operator Grade V Scalante, Alexand 37.5748 1.6.Mar.17 170.00 Certification Renewal SWRG Wasterwater Treatment Plant Operator Grade V Scalante, Alexand 37.5748 1.6.Mar.17 100.80 OthertMitsc) SMRG Wasterwater Treatment Plant Operator Grade V Scalante, Alexand 37.5748 1.6.Mar.17 100.80 OthertMitsc) SMRG Wasterwater Treatment Plant Operator Grade V Scalante, Alexand 37.5748 1.6.Mar.17 100.80 OthertMitsc) SMRG Wasterwater Treatment Plant Operator Intraining	Bennett, Ray	375419	9-Mar-17	163.71	Mileage	Progress Meeting at Rosedale & Tour Construction of DRP Project - February
Department Instruct (Henny)	Bennett, Ray	375419	9-Mar-17	163.71	Mileage	Progress Meeting at Rosedale & Tour Construction of DRP Project - March
Dillman, Tyler 37542 9-Mar-17 135800 Certification Reneval SWRER Waster Distribution Grade 2 Ullion, Kistopher 375427 16-Mar-12 21200 Membership Reneval SWRER Wastewater Treatment Plant Operator Grade V Ellion, Kistopher 375427 9-Mar-17 780.00 Certification and Exam Fee SWRER Wastewater Treatment Plant Operator Grade V Eites, Michael 375562 25-Mar-17 170.00 Certification Reneval SWRER Wastewater Treatment Plant Operator In Training Eites, Michael 375543 9-Mar-17 100.00 Cherrification Reneval CWRE Maendewater Treatment Plant Operator In Training Garcia, Alex 375543 9-Mar-17 100.00 Cherrification Reneval CWRE Membership Varide, Jack 375632 9-Mar-17 110.00 Cherrification Reneval CWRE Membership Varide, Jack 375632 2-Mar-17 110.00 Cherrification Maerias Supplies Garcia, Alex 375436 9-Mar-17 246.81 Lodging 19.41 Annual CACUPA Training Conf. San Diego, CA - Feb. 5. 2017 Labar, Steven 375435 <td>Compton, Christine</td> <td>375423</td> <td>9-Mar-17</td> <td>380.37</td> <td>Membership Renewal</td> <td>Califronia State Bar renewal fee</td>	Compton, Christine	375423	9-Mar-17	380.37	Membership Renewal	Califronia State Bar renewal fee
Outffert, Dominic 375/47 16-Mar-17 212:00 Membership Renewal CWLA Membership Eigen, Kristopher 375/57 23-Mar-17 780:00 Certification and stam Fee SWRGB Wastewater Treatment Plant Operator Grade V Eise, Michael 375/57 23-Mar-17 170:00 Certification Renewal SWRGB Wastewater Treatment Plant Operator Grade V Sites, Michael 375/58 23-Mar-17 170:00 Certification Renewal SWRGB Wastewater Treatment Plant Operator Grade I Sites, Michael 375/58 18-Mar-17 100:00 Cherification Renewal CVFA Membership Harden, Dave 375/43 9-Mar-17 100:00 Cherification Safery Shoe Allowance Ustice, Jack 370562 2-Mar-17 110:00 Cherification Meeting supplies Martin 275/54 2-Mar-17 110:00 Cherification Meeting supplies Martin 275/54 2-Mar-17 110:00 Cherification Meeting supplies Martin 2-Mar-17 110:00 Cherification Meeting supplies Martof <	Degortari, Enrique (Henry)	375746	16-Mar-17	300.00	Certification Renewal	SWRCB Wastewater Treatment Plant Operator Grade III
Billson, Kistopher 375427 9-Mar-17 240,00 Certification and Exam SWRCB Wastewater Treatment Plant Operator Grade V. Scalanta, Alexander 375429 9-Mar-17 700.00 Certification Renewal SWRCB Wastewater Treatment Plant Operator Grade I. Sires, Michael 375429 9-Mar-17 170.00 Certification Renewal SWRCB Wastewater Treatment Plant Operator Grade I. Sarcia, Alex 375428 16-Mar-17 100.00 ChernerMisci. SARSE Amar.	Dillman, Tyler	375424	9-Mar-17	158.00	Certification Renewal	SWRCB Water Distribution Grade 2
Scalantz, Alexander 375967 23-Mar-17 78000 certification and Exam Free SWRCB Wastewater Treatment Plant Operator Grade I Sires, Michael 375920 9-Mar-17 17000 certification Renewal SWRCB Wastewater Treatment Plant Operator Grade I Sires, Michael 375788 16-Mar-17 17000 Certification Renewal CWFA Membership Hayden, Dave 375432 9-Mar-17 10000 Other(Misc) SARBS Annual Awards Banquet and Board Meeting Event Hoffman, Mice 375432 9-Mar-17 10000 Other(Misc) Safery Shoe Allowance Sanoff, Debbie 375162 2-Mar-17 11000 Other(Misc) Meeting supplies Sanoff, Debbie 375162 2-Mar-17 120.00 Other(Misc) Meeting supplies Sanoff, Debbie 375436 9-Mar-17 246.81 Lodging 19th Annual CalCUPA Training Conf., San Diego, CA - Feb. 2, 2017 Lao, Richard 375436 9-Mar-17 246.81 Lodging 19th Annual CalCUPA Training Conf., San Diego, CA - Feb. 2, 2017 Lao, Richard 375436 9-Mar-17 246.81 Lo	Duffert, Dominic	375747	16-Mar-17	172.00	Membership Renewal	CWEA Membership
Files. Michael 375429 9-Mar-17 170.00 Certification Renewal SWRCB Wastewater Treatment Plant Operator In Training Steise, Michael 37598 13-Mar-17 170.00 SWRCB Wastewater Treatment Plant Operator Grade I Sarcia, Alex 375748 14-Mar-17 100.00 SRRBS Anazewater Treatment Plant Operator Grade I Surge, Alex 375420 9-Mar-17 100.00 SRRBS Anaul AwardS Banout and Board Meeting Event Surge, Alex 375432 9-Mar-17 100.00 CWFA Membership Surge, Alex 37562 2-Mar-17 110.00 Other/Miscl Meeting supplies Surge, Debbie 375162 2-Mar-17 110.00 Other/Miscl Meeting supplies Jas, Richard 375466 9-Mar-17 24681 Iodrign 10th Annual CalCUPA Training Conf. San Dieso, CA - Feb. 2.017 Jas, Richard 375469 9-Mar-17 24681 Iodrign 10th Annual CalCUPA Training Conf. San Dieso, CA - Feb. 2.017 Jas, Richard 375469 9-Mar-17 24681 Iodrign 10th Annual CalCUPA Training Conf. San Dieso, CA - Feb. 8.2017 Jas, Richa	Ellison, Kristopher	375427	9-Mar-17	340.00	Certification Renewal	SWRCB Wastewater Treatment Plant Operator Grade V
Files, Michael 37598. 22-Mar.17 170.00 Certification Renewal CWEA Wastevater Treatment Plant Operator Grade I. Handen, Dave 37548. 16-Mar.17 1100.00 Other(Misc) SARBS Annual Awards Banouet and Board Meeting Event. Hoffman, Mike 37543. 9-Mar.17 1100.00 Other(Misc) SARBS Annual Awards Banouet and Board Meeting Event. Hoffman, Mike 37543. 9-Mar.17 110.00 Other(Misc) SARBS Annual Awards Banouet and Board Meeting. Kanoff, Debbie 375162. 2-Mar.17 110.00 Other(Misc) Meeting subplies. LaMar, Streven 375910. 2-Mar.17 111.00 Other(Misc) Meeting subplies. LaN, Richard 37543. 9-Mar.17 246.81 Lodging 19th Annual CaCUPA Training Conf., San Diego, CA - Feb. 5, 2017 Lao, Richard 37543. 9-Mar.17 246.81 Lodging 19th Annual CaCUPA Training Conf., San Diego, CA - Feb. 8, 2017 Lao, Richard 37543. 9-Mar.17 246.81 Lodging 19th Annual CaCUPA Training Conf., San Diego, CA - Feb. 8, 2017 Lao, Richard 37543.5 9-Ma	Escalante, Alexander	375967	23-Mar-17	780.00	Certification and Exam Fee	SWRCB Wastewater Treatment Plant Operator Grade V
Garcia, Mer. 375748 16-Mar-17 172.00 Membership Renewal CWEA Membership Hauden, Dave 375432 9-Mar-17 1000 OtherMisci Safety Shoe Allowance Maytice, Lack 376432 9-Mar-17 1102 00 Membership Renewal CWEA Membership Kanoff, Deblie 375162 2-Mar-17 11000 OtherMisci Meeting supplies Kanoff, Deblie 375162 2-Mar-17 11000 OtherMisci Meeting supplies Kanoff, Deblie 375162 2-Mar-17 11000 OtherMisci Meeting supplies Kanoff, Deblie 375162 2-Mar-17 246.81 Lodging 13th Annual CalCUPA Training Conf., San Diego, CA - Feb. 5, 2017 Lao, Richard 375436 9-Mar-17 246.81 Lodging 13th Annual CalCUPA Training Conf., San Diego, CA - Feb. 8, 2017 Lao, Richard 375436 9-Mar-17 246.81 Lodging 13th Annual CalCUPA Training Conf., San Diego, CA - Feb. 8, 2017 Marcaci, Mar 375638 9-Mar-17 125.356 Lodging Watteleware Annual ColFerence, Jam Diego, CA - Feb. 8, 2017	Fites, Michael	375429	9-Mar-17	170.00	Certification Renewal	SWRCB Wastewater Treatment Plant Operator In Training
Hayden, Dave 375432 9-Mar-17 100.00 Other(Misc) SARBS Annual Awards Banouet and Board Meeting Event Hoffman, Mile 375434 9-Mar-17 109.80 Other(Misc) Safety Shoe Allowance Kanoff, Debbie 375522 2-Mar-17 110.00 Other(Misc) Meeting supplies Kanoff, Debbie 375562 2-Mar-17 110.00 Other(Misc) Meeting supplies Kanoff, Debbie 375562 2-Mar-17 110.00 Other(Misc) Meeting supplies Kanoff, Debbie 375563 9-Mar-17 246.81 Lodging 19th Annual CalCUPA Training Conf., San Diego, CA - Feb. 5, 2017 Lao, Richard 375483 9-Mar-17 246.81 Lodging 19th Annual CalCUPA Training Conf., San Diego, CA - Feb. 7, 2017 Lao, Richard 375484 9-Mar-17 246.81 Lodging 19th Annual CalCUPA Training Conf., San Diego, CA - Feb. 7, 2017 Marcacd, Mark 375634 9-Mar-17 246.81 Lodging UPta Annual CalCUPA Training Conf., San Diego, CA - Feb. 8, 2017 Marcacd, Mark 375635 3-Mar-17 253.56 Lodging UPateRuse Annual Conference, San Diego, CA - Mar. 20, 2017 Marcacd, Mark 375653 3-Mar-17	Fites, Michael	375968	23-Mar-17	170.00	Certification Renewal	SWRCB Wastewater Treatment Plant Operator Grade
Indfman, Mike 37534 9-Mar-17 109.83 Other/Misc) Safety Shee Allowance Visite, Jack 375052 20-Mar-17 110.00 Other/Misc) Meeting supplies Kanoff, Debbie 375162 2-Mar-17 110.00 Other/Misc) Meeting supplies Kanoff, Debbie 375162 2-Mar-17 110.00 Other/Misc) Meeting supplies Lade, Steven 375507 2-Mar-17 246.81 Lodging 19th Annual CalCUPA Training Conf., San Diego, CA - Feb. 2, 2017 Lao, Richard 375436 9-Mar-17 246.81 Lodging 19th Annual CalCUPA Training Conf., San Diego, CA - Feb. 7, 2017 Lao, Richard 375436 9-Mar-17 246.81 Lodging 19th Annual CalCUPA Training Conf., San Diego, CA - Feb. 7, 2017 Log, Richard 375436 9-Mar-17 246.81 Lodging 19th Annual CalCUPA Training Conf., San Diego, CA - Feb. 8, 2017 Marcaci, Mark 375605 30-Mar-17 253.50 Lodging Watership Renewal ASCE Membership Marcaci, Mark 375507 16-Mar-17 15.00 Membership Renewal Professinal Engineers and Land Synters and Longynters and Longynters and Longynters and Longynterynteryneerysitems and Longynters and Longynters and Longynteryn	Garcia, Alex	375748	16-Mar-17	172.00	Membership Renewal	CWEA Membership
Indfman, Mike 37543 9-Mar-17 109.83 Other(Misc) Safety Shee Allowance Watto, Lack 375652 2-Mar-17 110.00 Other(Misc) Meeting supplies Kanoff, Debble 375162 2-Mar-17 110.00 Other(Misc) Meeting supplies Kanoff, Debble 375162 2-Mar-17 110.00 Other(Misc) Meeting supplies Labe, Etchard 375463 9-Mar-17 246.81 Lodging 19th Annual CalCUPA Training Conf., San Diego, CA - Feb. 5, 2017 Lao, Richard 375436 9-Mar-17 246.81 Lodging 19th Annual CalCUPA Training Conf., San Diego, CA - Feb. 7, 2017 Lao, Richard 375436 9-Mar-17 246.81 Lodging 19th Annual CalCUPA Training Conf., San Diego, CA - Feb. 8, 2017 Lynch, Toni Marie 375739 16-Mar-17 205.00 Membership Renewal ASCE Membership Marcaci, Mark 375605 30-Mar-17 155.00 Membership Renewal Portesional Engineers and Land Synce Conference, Palm Springs, CA - Feb. 8, 2017 Marcabi, Mark 375653 30-Mar-17 193.30 Chertifikich Rene	Havden, Dave	375432	9-Mar-17	100.00	Other(Misc)	SARBS Annual Awards Banquet and Board Meeting Event
Justice, Jack 376052 30-Mar-17 172.00 [Membership Renewal CWEA Membership Kanoff, Debbie 375162 2-Mar-17 110.00 [Other/Misc] Meeting supplies Kanoff, Debbie 375162 2-Mar-17 110.00 [Other/Misc] Meeting supplies LaMar, Steven 375970 23-Mar-17 124.68 [Iodging 19th Annual CalCUPA Training Conf., San Diego, CA - Feb. 5, 2017 Lao, Richard 375436 9-Mar-17 246.68 [Iodging 19th Annual CalCUPA Training Conf., San Diego, CA - Feb. 5, 2017 Lao, Richard 375436 9-Mar-17 246.58 [Iodging 19th Annual CalCUPA Training Conf., San Diego, CA - Feb. 8, 2017 Lao, Richard 375436 9-Mar-17 246.58 [Iodging 19th Annual CalCUPA Training Conf., San Diego, CA - Feb. 8, 2017 Lao, Richard 375436 9-Mar-17 253.66 [Iodging WateReuse Annual Conference, San Diego, CA - Feb. 8, 2017 Marcaci, Mark 376593 30-Mar-17 253.66 [Iodging WateReuse Annual Conference, San Diego, CA - Feb. 8, 2017 Matchard 375572 23-Mar-17 115.00 Membership Renewal Professional Engineers and Land Surveyors license renewa <						Safety Shoe Allowance
Kanoff, Debbie 375162 2-Mar:17 110.00 Other(Misc) Meeting supplies Kanoff, Debbie 375162 2-Mar:17 110.00 Other(Misc) Meeting supplies Ladar, Steven 375460 9-Mar:17 124.6.81 Lodging 19th Annual CalCUPA Training Conf., San Diego, CA - Feb. 5, 2017 Lao, Richard 375436 9-Mar:17 246.81 Lodging 19th Annual CalCUPA Training Conf., San Diego, CA - Feb. 6, 2017 Lao, Richard 375436 9-Mar:17 246.81 Lodging 19th Annual CalCUPA Training Conf., San Diego, CA - Feb. 8, 2017 Lao, Richard 375436 9-Mar:17 246.81 Lodging 19th Annual CalCUPA Training Conf., San Diego, CA - Feb. 8, 2017 Marcaci, Mark 376053 30-Mar-17 235.56 Lodging WateReuse Annual Conference, San Diego, CA - Mar. 20, 2017 Marcaci, Mark 376054 376054 30-Mar-17 195.30 Lodging Urban WateReuse Annual Conference, San Diego, CA - Mar. 20, 2017 Marcaci, Mark 376054 30-Mar-17 195.30 Lodging Professional Engineers and Land Surveyors license reveva Morabito, Chadd <td>Justice, Jack</td> <td></td> <td>30-Mar-17</td> <td>172.00</td> <td>Membership Renewal</td> <td>CWEA Membership</td>	Justice, Jack		30-Mar-17	172.00	Membership Renewal	CWEA Membership
Kandf, Debbie 375122 2-Mar-17 110.00 Other/Misc. Meeting supplies LaMar, Steven 375970 23-Mar-17 171.64 Lodging ACWA AG Initiative Advisory Group Meeting, Sacramento, CA - Feb. 5, 2017 Lao, Richard 375436 9-Mar-17 246.81 Lodging 19th Annual CalCUPA Training Conf., San Diego, CA - Feb. 6, 2017 Lao, Richard 375436 9-Mar-17 246.81 Lodging 19th Annual CalCUPA Training Conf., San Diego, CA - Feb. 7, 2017 Lao, Richard 375436 9-Mar-17 246.81 Lodging 19th Annual CalCUPA Training Conf., San Diego, CA - Feb. 8, 2017 Lao, Richard 375436 9-Mar-17 245.81 Lodging 19th Annual CalCUPA Training Conf., San Diego, CA - Feb. 8, 2017 Marcaci, Mark 376053 30-Mar-17 125.36 Lodging Water Conference, Pain Springs, CA - Feb. 8, 2017 Marcaci, Mark 376054 30-Mar-17 195.30 Lodging Water Conference, Pain Springs, CA - Feb. 8, 2017 Michibion, Chaud 376054 30-Mar-17 190.30 Carefineation Renewal Professional Engineers and Land Surveyors license renewa M					+	Meeting supplies
LaMar, Steven 375970 23.Mar-17 171.64 (odging ACWA AG Initiative Advisory Group Meeting, Sarcamento, CA - Feb. 2, 2017 Lao, Richard 375436 9-Mar-17 246.81 (odging 19th Annual CalCUP A Training Conf., San Diego, CA - Feb. 5, 2017 Lao, Richard 375436 9-Mar-17 246.81 (odging 19th Annual CalCUP A Training Conf., San Diego, CA - Feb. 7, 2017 Lao, Richard 375436 9-Mar-17 246.81 (odging 19th Annual CalCUP A Training Conf., San Diego, CA - Feb. 8, 2017 Lao, Richard 375436 9-Mar-17 246.81 (odging 19th Annual CalCUP A Training Conf., San Diego, CA - Meb. 8, 2017 Marcaci, Mark 376053 30-Mar-17 105.00 MembershipRenewal ASCE Membership Marcaci, Mark 375507 16-Mar-17 175.90 Iodging Urban Water Institute Spring Water Conference, Palm Springs, CA - Feb. 8, 2017 Morabito, Chadd 376054 30-Mar-17 195.00 Idembership Renewal Professional Engineers and Land Surveyors license renewa Morabito, Chadd 376054 30-Mar-17 129.00 Certification Renewal CWEA Electrical/Instrumentation Grade II Oldewage, Lars 375751						Meeting supplies
Lao, Richard 375336 9-Mar-17 246.81 Lodging 19th Annual CalCUPA Training Conf., San Diego, CA - Feb. 5, 2017 Lao, Richard 375336 9-Mar-17 246.81 Lodging 19th Annual CalCUPA Training Conf., San Diego, CA - Feb. 7, 2017 Lao, Richard 375436 9-Mar-17 246.81 Lodging 19th Annual CalCUPA Training Conf., San Diego, CA - Feb. 7, 2017 Lao, Richard 375436 9-Mar-17 246.81 Lodging 19th Annual CalCUPA Training Conf., San Diego, CA - Feb. 7, 2017 Lao, Richard 375739 16-Mar-17 253.56 Lodging WateReuse Annual Conference, San Diego, CA - Mar. 20, 2017 Matheis, Mary Aileen 375750 16-Mar-17 253.56 Lodging Urban WateReuse Annual Conference, San Diego, CA - Feb. 8, 2017 Morabito, Chadd 376054 30-Mar-17 19.30 Diddring Urban WateReuse Annual Conference, 8an Diego, CA - Feb. 7, 2017 Oldewage, Lars 375755 2-Mar-17 19.00 Mergistration Reewal CWEA Electrical/Instrumentation Grade II Oldewage, Lars 375751 16-Mar-17 20.00 Certification Renewal AWWA Annual Membership						
Lab. Richard 375436 9-Mar-17 246 81 lodging 19th Annual CalCUPA Training Conf., San Diego, CA - Feb. 6, 2017. Lao, Richard 375436 9-Mar-17 246 81 lodging 19th Annual CalCUPA Training Conf., San Diego, CA - Feb. 7, 2017. Lao, Richard 375436 9-Mar-17 246 81 lodging 19th Annual CalCUPA Training Conf., San Diego, CA - Feb. 8, 2017. Marcacci, Mark 37550 16-Mar-17 105:00 Membership Renewal ASCE Membership Matneis, Mary Alleen 37550 16-Mar-17 178:00 Mombership Renewal Professional Engineers and Land Surveyors license renewa Morabito, Chadd 376054 30-Mar-17 199:33 Other(Misc) Safety Shoe Allowance Nicholson, Darin 375442 9-Mar-17 23:000 Certification Renewal CWEA Electrical/Instrumentation Grade II Oldewage, Lars 37551 16-Mar-17 190:00 Registration Fees PITTCON 2017 Conference & Exposition, Chicago, Li - Mar. 5-9, 2017 Oldewage, Lars 375751 16-Mar-17 180:80 lodging PITTCON 2017 Conference & Exposition, Chicago, Li - Mar. 5, 2017 Oldewage, Lars </td <td></td> <td></td> <td></td> <td></td> <td>and the state of t</td> <td></td>					and the state of t	
Lao, Richard 375436 9-Mar-17 246.81 Lodging 19th Annual CalCUPA Training Conf., San Diego, CA - Feb. 7, 2017 Lao, Richard 375436 9-Mar-17 246.81 Lodging 19th Annual CalCUPA Training Conf., San Diego, CA - Feb. 8, 2017 Lynch, Toni Marie 375749 16-Mar-17 105.00 MembershipRenewal ASCE Membership Marcacci, Mark 376053 30-Mar-17 253.56 Lodging WateReuse Annual Conference, San Diego, CA - Mar. 20, 2017 Mateis, Mary Aileen 375757 15-Mar-17 178.90 Lodging What Net Institute Spring Water Conference, Palm Springs, CA - Feb. 8, 2017 Microbio, Oradi 376054 30-Mar-17 199.33 Other (Misc) Safety Shoe Allowance Morabio, Chadd 375451 30-Mar-17 280.00 Certification Renewal CWEA Electrical/Instrumentation Grade II Oldewage, Lars 375751 16-Mar-17 280.00 Gering Benewal AWWA Annual Membership Oldewage, Lars 375751 16-Mar-17 180.80 Lodging PITTCON 2017 Conference & Exposition, Chicago, IL - Mar. 5-9, 2017 Oldewage, Lars 375751	Concernance and the second			and the second second	the state of the s	
Lao, Richard 375436 9-Mar-17 246.81 Lodging 19th Annual CalCUPA Training Conf., San Diego, CA - Feb. 8, 2017 Marcacci, Mark 375749 16-Mar-17 105.00 Membership ASCE: Membership ASCE: Membership Matersci, Mark 376053 30-Mar-17 123.56 Lodging Wathesis, Mary Aileen 375750 16-Mar-17 178.90 Lodging Urban Water: Institute Spring Water Conference, Palm Springs, CA - Feb. 8, 2017 Morabito, Chadd 376054 30-Mar-17 199.30 Other(Misc) Safetv Shoe Allowance Nicholson, Darin 375442 9-Mar-17 230.00 Certification Renewal CWEA Electrical/Instrumentation Grade II Oldewage, Lars 375151 16-Mar-17 190.00 Registration Fees PITTCON 2017 Conference & Exposition, Chicago, IL - Mar. 5-9, 2017 Oldewage, Lars 375751 16-Mar-17 42.88 Airfare PITTCON 2017 Conference & Exposition, Chicago, IL - Mar. 5, 2017 Oldewage, Lars 375751 16-Mar-17 180.80 Lodging PITTCON 2017 Conference & Exposition, Chicago, IL - Mar. 5, 2017 Oldewage, Lars 375751 16-Mar-17					and the state	
Lynch, Toni Marie 375749 16-Mar-17 105.00 MembershipRenewal ASCE Membership Marcacci, Mark 376053 30-Mar-17 253.56 Lodging WateReuse Annual Conference, San Diego, CA - Mar. 20, 2017 Matheis, Mary Alieen 375750 16-Mar-17 178.90 Lodging Urban Water Institute Spring Water Conference, Palm Springs, CA - Feb. 8, 2017 Morabito, Chadd 376054 30-Mar-17 199.33 Other(Misc) Safety Shoe Allowance Nicholson, Darin 375454 9-Mar-17 290.00 Certification Renewal CWKA Electrical/Instrumentation Grade II Oldewage, Lars 375515 2-Mar-17 202.00 Membership Renewal AWWA Annual Membership Oldewage, Lars 375751 16-Mar-17 190.00 Registration Fees PITTCON 2017 Conference & Exposition, Chicago, IL - Mar. 5-9, 2017 Oldewage, Lars 375751 16-Mar-17 180.80 Lodging PITTCON 2017 Conference & Exposition, Chicago, IL - Mar. 5, 2017 Oldewage, Lars 375751 16-Mar-17 180.80 Lodging PITTCON 2017 Conference & Exposition, Chicago, IL - Mar. 8, 2017 Oldewage, Lars<						
Marcacci, Mark 376053 30-Mar-17 253.56 Lodging WateReuse Annual Conference, San Diego, CA - Mar. 20, 2017 Matheis, Mary Aileen 375750 16-Mar-17 178.90 Lodging Urban Water Institute Spring Water Conference, Palm Springs, CA - Feb. 8, 2017 McGehee, Joe 375972 23-Mar-17 119.00 Membership Renewal Professional Engineers and Land Surveyors license renewa Morabito, Chadd 376054 30-Mar-17 230.00 Certification Renewal CWEA Electrical/Instrumentation Grade II Oldewage, Lars 375155 2-Mar-17 260.00 Membership Renewal AWWA Annual Membership Oldewage, Lars 375751 16-Mar-17 190.00 Registration Fees PITTCON 2017 Conference & Exposition, Chicago, IL - Mar. 5-9, 2017 Oldewage, Lars 375751 16-Mar-17 180.80 Lodging PITTCON 2017 Conference & Exposition, Chicago, IL - Mar. 5, 2017 Oldewage, Lars 375751 16-Mar-17 180.80 Lodging PITTCON 2017 Conference & Exposition, Chicago, IL - Mar. 5, 2017 Oldewage, Lars 375751 16-Mar-17 180.80 Lodging PITTCON 2017 Conference & Exposition, Chi						
Matheis, Mary Aileen 375750 16-Mar-17 178.90 Lodging Urban Water Institute Spring Water Conference, Palm Springs, CA - Feb. 8, 2017 McGehee, Joe 375972 23-Mar-17 115.00 Membership Renewal Professional Engineers and Land Surveyors license renewa Morabito, Chadd 376042 30-Mar-17 193.31 Other(Misc) Safety Shoe Allowance Nicholson, Darin 375442 9-Mar-17 230.00 Certification Renewal CWEA Electrical/Instrumentation Grade II Oldewage, Lars 375751 16-Mar-17 262.00 Membership Renewal AWWA Annual Membership Oldewage, Lars 375751 16-Mar-17 422.88 Airfare PITTCON 2017 Conference & Exposition, Chicago, IL - Mar. 5-9, 2017 Oldewage, Lars 375751 16-Mar-17 180.80 Lodging PITTCON 2017 Conference & Exposition, Chicago, IL - Mar. 5, 2017 Oldewage, Lars 375751 16-Mar-17 180.80 Lodging PITTCON 2017 Conference & Exposition, Chicago, IL - Mar. 7, 2017 Oldewage, Lars 375751 16-Mar-17 180.80 Lodging PITTCON 2017 Conference & Exposition, Chicago, IL - Mar. 9, 2017	and the second					
McGehee, Joe 375972 23-Mar-17 115.00 Membership Renewal Professional Engineers and Land Surveyors license renewa Morabito, Chadd 376054 30-Mar-17 199.33 Other(Misc) Safety Shoe Allowance Nicholson, Darin 375424 9-Mar-17 280.00 Certification Renewal CWEA Electrical/Instrumentation Grade II Oldewage, Lars 375155 2-Mar-17 262.00 Membership Renewal AWWA Annual Membership Oldewage, Lars 375751 16-Mar-17 190.00 Registration Fees PITTCON 2017 Conference & Exposition, Chicago, IL - Mar. 5-9, 2017 Oldewage, Lars 375751 16-Mar-17 180.80 Lodging PITTCON 2017 Conference & Exposition, Chicago, IL - Mar. 6, 2017 Oldewage, Lars 375751 16-Mar-17 180.80 Lodging PITTCON 2017 Conference & Exposition, Chicago, IL - Mar. 6, 2017 Oldewage, Lars 375751 16-Mar-17 180.80 Lodging PITTCON 2017 Conference & Exposition, Chicago, IL - Mar. 8, 2017 Oldewage, Lars 375751 16-Mar-17 180.80 Lodging PITTCON 2017 Conference & Exposition, Chicago, IL - Mar. 9, 2017						
Morabito, Chadd 376054 30-Mar-17 199.33 Other(Misc) Safety Shoe Allowance Nicholson, Darin 375442 9-Mar-17 230.00 Certification Renewal CWEA Electrical/Instrumentation Grade II Oldewage, Lars 375155 2-Mar-17 262.00 Membership Renewal AWWA Annual Membership Oldewage, Lars 375751 16-Mar-17 190.00 Registration Fees PITTCON 2017 Conference & Exposition, Chicago, IL - Mar. 5-9, 2017 Oldewage, Lars 375751 16-Mar-17 422.88 Airfare PITTCON 2017 Conference & Exposition, Chicago, IL - Mar. 5-9, 2017 Oldewage, Lars 375751 16-Mar-17 180.80 Lodging PITTCON 2017 Conference & Exposition, Chicago, IL - Mar. 5, 2017 Oldewage, Lars 375751 16-Mar-17 180.80 Lodging PITTCON 2017 Conference & Exposition, Chicago, IL - Mar. 7, 2017 Oldewage, Lars 375751 16-Mar-17 180.80 Lodging PITTCON 2017 Conference & Exposition, Chicago, IL - Mar. 9, 2017 Oldewage, Lars 375751 16-Mar-17 180.80 Lodging PITTCON 2017 Conference & Exposition, Chicago, IL - Mar. 9, 2017	and the second sec					
Nicholson, Darin 375442 9-Mar-17 230.00 Certification Renewal CWEA Electrical/Instrumentation Grade II Oldewage, Lars 375165 2-Mar-17 262.00 Membership Renewal AWWA Annual Membership Oldewage, Lars 375751 16-Mar-17 190.00 Registration Fees PITICON 2017 Conference & Exposition, Chicago, IL - Mar. 5-9, 2017 Oldewage, Lars 375751 16-Mar-17 422.88 Airfare PITICON 2017 Conference & Exposition, Chicago, IL - Mar. 5. 2017 Oldewage, Lars 375751 16-Mar-17 180.80 Lodging PITICON 2017 Conference & Exposition, Chicago, IL - Mar. 5. 2017 Oldewage, Lars 375751 16-Mar-17 180.80 Lodging PITICON 2017 Conference & Exposition, Chicago, IL - Mar. 5. 2017 Oldewage, Lars 375751 16-Mar-17 180.80 Lodging PITICON 2017 Conference & Exposition, Chicago, IL - Mar. 9. 2017 Oldewage, Lars 375751 16-Mar-17 180.80 Lodging PITICON 2017 Conference & Exposition, Chicago, IL - Mar. 9. 2017 Oldewage, Lars 375751 16-Mar-17 180.80 Lodging PITICON 2017 Conference & Exposition, Chicago, IL - Mar.						
Oldewage, Lars 375165 2-Mar-17 262.00 Membership Renewal AWWA Annual Membership Oldewage, Lars 375751 16-Mar-17 190.00 Registration Fees PITTCON 2017 Conference & Exposition, Chicago, IL - Mar. 5-9, 2017 Oldewage, Lars 375751 16-Mar-17 422.88 Airfare PITTCON 2017 Conference & Exposition, Chicago, IL - Mar. 5-9, 2017 Oldewage, Lars 375751 16-Mar-17 180.80 Lodging PITTCON 2017 Conference & Exposition, Chicago, IL - Mar. 5, 2017 Oldewage, Lars 375751 16-Mar-17 180.80 Lodging PITTCON 2017 Conference & Exposition, Chicago, IL - Mar. 6, 2017 Oldewage, Lars 375751 16-Mar-17 180.80 Lodging PITTCON 2017 Conference & Exposition, Chicago, IL - Mar. 8, 2017 Oldewage, Lars 375751 16-Mar-17 180.80 Lodging PITTCON 2017 Conference & Exposition, Chicago, IL - Mar. 8, 2017 Oldewage, Lars 375751 16-Mar-17 180.80 Lodging PITTCON 2017 Conference & Exposition, Chicago, IL - Mar. 8, 2017 Oldewage, Lars 375751 16-Mar-17 120.00 Parking Fee John Wayne Airport Overnight parking for						
Oldewage, Lars 375751 16-Mar-17 190.00 Registration Fees PITCON 2017 Conference & Exposition, Chicago, IL - Mar. 5-9, 2017 Oldewage, Lars 375751 16-Mar-17 422.88 Airfare PITTCON 2017 Conference & Exposition, Chicago, IL - Mar. 5-9, 2017 Oldewage, Lars 375751 16-Mar-17 180.80 Lodging PITTCON 2017 Conference & Exposition, Chicago, IL - Mar. 5, 2017 Oldewage, Lars 375751 16-Mar-17 180.80 Lodging PITTCON 2017 Conference & Exposition, Chicago, IL - Mar. 6, 2017 Oldewage, Lars 375751 16-Mar-17 180.80 Lodging PITTCON 2017 Conference & Exposition, Chicago, IL - Mar. 6, 2017 Oldewage, Lars 375751 16-Mar-17 180.80 Lodging PITTCON 2017 Conference & Exposition, Chicago, IL - Mar. 7, 2017 Oldewage, Lars 375751 16-Mar-17 180.80 Lodging PITTCON 2017 Conference & Exposition, Chicago, IL - Mar. 9, 2017 Oldewage, Lars 375751 16-Mar-17 180.80 Lodging PITTCON 2017 Conference & Exposition, Chicago, IL - Mar. 9, 2017 Oldewage, Lars 375751 16-Mar-17 120.00 Parking Fee John Wayne						
Oldewage, Lars 375751 16-Mar-17 422.88 Airfare PITTCON 2017 Conference & Exposition, Chicago, IL - Mar. 5-9, 2017 Oldewage, Lars 375751 16-Mar-17 180.80 Lodging PITTCON 2017 Conference & Exposition, Chicago, IL - Mar. 5, 2017 Oldewage, Lars 375751 16-Mar-17 180.80 Lodging PITTCON 2017 Conference & Exposition, Chicago, IL - Mar. 5, 2017 Oldewage, Lars 375751 16-Mar-17 180.80 Lodging PITTCON 2017 Conference & Exposition, Chicago, IL - Mar. 5, 2017 Oldewage, Lars 375751 16-Mar-17 180.80 Lodging PITTCON 2017 Conference & Exposition, Chicago, IL - Mar. 8, 2017 Oldewage, Lars 375751 16-Mar-17 180.80 Lodging PITTCON 2017 Conference & Exposition, Chicago, IL - Mar. 9, 2017 Oldewage, Lars 375751 16-Mar-17 180.80 Lodging PITTCON 2017 Conference & Exposition, Chicago, IL - Mar. 9, 2017 Oldewage, Lars 375751 16-Mar-17 180.80 Lodging PITTCON 2017 Conference & Exposition, Chicago, IL - Mar. 9, 2017 Oldewage, Lars 375751 16-Mar-17 120.00 Parking Fee John Wayne Airport Ov						
Oldewage, Lars 375751 16-Mar-17 180.80 Lodging PITTCON 2017 Conference & Exposition, Chicago, IL - Mar. 5, 2017 Oldewage, Lars 375751 16-Mar-17 180.80 Lodging, PITTCON 2017 Conference & Exposition, Chicago, IL - Mar. 6, 2017 Oldewage, Lars 375751 16-Mar-17 180.80 Lodging, PITTCON 2017 Conference & Exposition, Chicago, IL - Mar. 6, 2017 Oldewage, Lars 375751 16-Mar-17 180.80 Lodging, PITTCON 2017 Conference & Exposition, Chicago, IL - Mar. 7, 2017 Oldewage, Lars 375751 16-Mar-17 180.80 Lodging, PITTCON 2017 Conference & Exposition, Chicago, IL - Mar. 8, 2017 Oldewage, Lars 375751 16-Mar-17 180.80 Lodging, PITTCON 2017 Conference & Exposition, Chicago, IL - Mar. 9, 2017 Oldewage, Lars 375751 16-Mar-17 120.00 Parking Fee John Wayne Airport Overnight parking for 5 nights, PITTCON 2017 Conference & Exposition, Chicago, IL - Mar. 9, 2017 Pan, Jenny 375754 16-Mar-17 117.70 Lodging Urban Water Institute Conf., Palm Springs, CA - Feb. 8, 2017 Sanchez, George 375755 16-Mar-17 120.00 <td< td=""><td></td><td></td><td></td><td></td><td></td><td></td></td<>						
Oldewage, Lars 375751 16-Mar-17 180.80 Lodging PITTCON 2017 Conference & Exposition, Chicago, IL - Mar. 6, 2017 Oldewage, Lars 375751 16-Mar-17 180.80 Lodging PITTCON 2017 Conference & Exposition, Chicago, IL - Mar. 6, 2017 Oldewage, Lars 375751 16-Mar-17 180.80 Lodging PITTCON 2017 Conference & Exposition, Chicago, IL - Mar. 8, 2017 Oldewage, Lars 375751 16-Mar-17 180.80 Lodging PITTCON 2017 Conference & Exposition, Chicago, IL - Mar. 8, 2017 Oldewage, Lars 375751 16-Mar-17 180.80 Lodging PITTCON 2017 Conference & Exposition, Chicago, IL - Mar. 8, 2017 Oldewage, Lars 375751 16-Mar-17 120.00 Parking Fee John Wayne Airport Overnight parking for 5 nights, PITTCON 2017 Conf. & Expo Pan, Jenny 37544 9-Mar-17 125.88 Other(Misc) Meeting supplies Reinhart, Douglas 375754 16-Mar-17 117.70 Lodging Urban Water Institute Conf., Palm Springs, CA - Feb. 8, 2017 Sarabia, Mark 376056 30-Mar-17 200.00 Other(Misc) Safety Shoe Allowance S						
Oldewage, Lars 375751 16-Mar-17 180.80 Lodging PITTCON 2017 Conference & Exposition, Chicago, IL - Mar. 7, 2017 Oldewage, Lars 375751 16-Mar-17 180.80 Lodging PITTCON 2017 Conference & Exposition, Chicago, IL - Mar. 8, 2017 Oldewage, Lars 375751 16-Mar-17 180.80 Lodging PITTCON 2017 Conference & Exposition, Chicago, IL - Mar. 9, 2017 Oldewage, Lars 375751 16-Mar-17 120.00 Parking Fee John Wayne Airport Overnight parking for 5 nights, PITTCON 2017 Conf. & Expo, Pan, Jenny 375754 16-Mar-17 125.88 Other (Misc) Meeting supplies Reinhart, Douglas 375754 16-Mar-17 117.70 Lodging Urban Water Institute Conf., Palm Springs, CA - Feb. 8, 2017 Sanchez, George 375445 9-Mar-17 120.00 Certification Renewal SWRCB Water Distribution Operator Grade III Sarabia, Mark 376056 30-Mar-17 200.00 Other (Misc) Safety Shoe Allowance Silva, Jose 375755 16-Mar-17 172.00 Membership Renewal CWEA Membership Swan, Peer 375756						
Oldewage, Lars 375751 16-Mar-17 180.80 Lodging PITTCON 2017 Conference & Exposition, Chicago, IL - Mar. 8, 2017 Oldewage, Lars 375751 16-Mar-17 180.80 Lodging PITTCON 2017 Conference & Exposition, Chicago, IL - Mar. 9, 2017 Oldewage, Lars 375751 16-Mar-17 120.00 Parking Fee John Wayne Airport Overnight parking for 5 nights, PITTCON 2017 Conf. & Expo, Pan, Jenny 375744 9-Mar-17 125.88 Other(Misc) Meeting supplies Reinhart, Douglas 375754 16-Mar-17 117.70 Lodging Urban Water Institute Conf., Palm Springs, CA - Feb. 8, 2017 Sanchez, George 375445 9-Mar-17 120.00 Certification Renewal SWRCB Water Distribution Operator Grade III Sarabia, Mark 376056 30-Mar-17 120.00 Certification Renewal CWEA Membership Silva, Jose 375755 16-Mar-17 172.00 Membership Renewal CWEA Membership Swan, Peer 375756 16-Mar-17 169.12 Lodging colorado River Water Users Assoc. Annual Conf., Las Vegas, NV - Dec. 15, 2016 Tran, Jason 37516						
Oldewage, Lars37575116-Mar-17180.80LodgingPITTCON 2017 Conference & Exposition, Chicago, IL - Mar. 9, 2017Oldewage, Lars37575116-Mar-17120.00Parking FeeJohn Wayne Airport Overnight parking for 5 nights, PITTCON 2017 Conf. & Expo,Pan, Jenny3754449-Mar-17125.88Other(Misc)Meeting suppliesReinhart, Douglas37575416-Mar-17117.70LodgingUrban Water Institute Conf., Palm Springs, CA - Feb. 8, 2017Sanchez, George3754459-Mar-17120.00Certification RenewalSWRCB Water Distribution Operator Grade IIISarabia, Mark37605630-Mar-17200.00Other(Misc)Safety Shoe AllowanceSilva, Jose37575516-Mar-17172.00Membership RenewalCWEA MembershipSwan, Peer37575616-Mar-17169.12Lodgingcolorado River Water Users Assoc. Annual Conf., Las Vegas, NV - Dec. 14-16, 201Swan, Peer37575915-Mar-17172.00Membership RenewalCWEA MembershipTran, Jason37516715-Mar-17172.00Membership RenewalCWEA MembershipTran, Jason37516715-Mar-17172.00Membership RenewalCWEA MembershipTran, Jason3751672-Mar-17172.00Membership RenewalCWEA MembershipVan Deusen, Scott3754489-Mar-17120.00Certification RenewalCWEA MembershipVan Deusen, Scott3754715-Mar-17120.00Certification RenewalCWEA Membership <td></td> <td></td> <td></td> <td></td> <td></td> <td></td>						
Oldewage, Lars37575116-Mar-17120.00Parking FeeJohn Wayne Airport Overnight parking for 5 nights, PITTCON 2017 Conf. & Expo,Pan, Jenny3754449-Mar-17125.88Other(Misc)Meeting suppliesReinhart, Douglas37575416-Mar-17117.70LodgingUrban Water Institute Conf., Palm Springs, CA - Feb. 8, 2017Sanchez, George3754459-Mar-17120.00Certification RenewalSWRCB Water Distribution Operator Grade IIISarabia, Mark37605630-Mar-17200.00Other(Misc)Safety Shoe AllowanceSilva, Jose37575516-Mar-17172.00Membership RenewalCWEA MembershipSwan, Peer37575616-Mar-17169.12Lodgingcolorado River Water Users Assoc. Annual Conf., Las Vegas, NV - Dec. 14-16, 201Swan, Peer37575615-Mar-17172.00Membership RenewalCWEA MembershipTran, Jason37516715-Mar-17172.00Membership RenewalCWEA MembershipTran, Jason37516715-Mar-17172.00Membership RenewalCWEA MembershipVan Deusen, Scott3754489-Mar-17120.00Certification RenewalCWEA MembershipVan Deusen, Scott37516715-Mar-17172.00Membership RenewalCWEA Membership					the second descent des	
Pan, Jenny3754449-Mar-17125.88Other(Misc)Meeting suppliesReinhart, Douglas37575416-Mar-17117.70LodgingUrban Water Institute Conf., Palm Springs, CA - Feb. 8, 2017Sanchez, George3754459-Mar-17120.00Certification RenewalSWRCB Water Distribution Operator Grade IIISarabia, Mark37605630-Mar-17200.00Other(Misc)Safety Shoe AllowanceSilva, Jose37575516-Mar-17172.00Membership RenewalCWEA MembershipSwan, Peer37575616-Mar-17583.96AirfareColorado River Water Users Assoc. Annual Conf., Las Vegas, NV - Dec. 14-16, 201Swan, Peer37575616-Mar-17169.12Lodgingcolorado River Water Users Assoc. Annual Conf., Las Vegas, NV - Dec. 15, 2016Tran, Jason37516715-Mar-17172.00Membership RenewalCWEA MembershipTran, Jason37516715-Mar-17172.00Membership RenewalCWEA MembershipTran, Jason3751672-Mar-17172.00Membership RenewalCWEA MembershipTran, Jason3751672-Mar-17172.00Membership RenewalCWEA MembershipVan Deusen, Scott3754489-Mar-17120.00Certification RenewalSWRCB Water Distribution Operator Grade 1						
Reinhart, Douglas37575416-Mar-17117.70LodgingUrban Water Institute Conf., Palm Springs, CA - Feb. 8, 2017Sanchez, George3754459-Mar-17120.00Certification RenewalSWRCB Water Distribution Operator Grade IIISarabia, Mark37605630-Mar-17200.00Other(Misc)Safety Shoe AllowanceSilva, Jose37575516-Mar-17172.00Membership RenewalCWEA MembershipSwan, Peer37575616-Mar-17583.96AirfareColorado River Water Users Assoc. Annual Conf., Las Vegas, NV - Dec. 14-16, 201Swan, Peer37575616-Mar-17169.12Lodgingcolorado River Water Users Assoc. Annual Conf., Las Vegas, NV - Dec. 15, 2016Tran, Jason37516715-Mar-17172.00Membership RenewalCWEA MembershipTran, Jason37516715-Mar-17172.00Membership RenewalCWEA MembershipTran, Jason3751672-Mar-17172.00Membership RenewalCWEA MembershipVan Deusen, Scott3754489-Mar-17120.00Certification RenewalSWRCB Water Distribution Operator Grade 1						
Sanchez, George3754459-Mar-17120.00Certification RenewalSWRCB Water Distribution Operator Grade IIISarabia, Mark37605630-Mar-17200.00Other(Misc)Safety Shoe AllowanceSilva, Jose37575516-Mar-17172.00Membership RenewalCWEA MembershipSwan, Peer37575616-Mar-17583.96AirfareColorado River Water Users Assoc. Annual Conf., Las Vegas, NV - Dec. 14-16, 201Swan, Peer37575616-Mar-17169.12Lodgingcolorado River Water Users Assoc. Annual Conf., Las Vegas, NV - Dec. 15, 2016Tran, Jason37516715-Mar-17172.00Membership RenewalCWEA MembershipTran, Jason37516715-Mar-17172.00Membership RenewalCWEA MembershipTran, Jason3751672-Mar-17172.00Membership RenewalCWEA MembershipVan Deusen, Scott3754489-Mar-17120.00Certification RenewalSWRCB Water Distribution Operator Grade 1						
Sarabia, Mark37605630-Mar-17200.00Other(Misc)Safety Shoe AllowanceSilva, Jose37575516-Mar-17172.00Membership RenewalCWEA MembershipSwan, Peer37575616-Mar-17583.96AirfareColorado River Water Users Assoc. Annual Conf., Las Vegas, NV - Dec. 14-16, 201Swan, Peer37575616-Mar-17169.12Lodgingcolorado River Water Users Assoc. Annual Conf., Las Vegas, NV - Dec. 15, 2016Tran, Jason37565915-Mar-17172.00Membership RenewalCWEA MembershipTran, Jason37516715-Mar-17172.00Membership RenewalCWEA MembershipTran, Jason3751672-Mar-17172.00Membership RenewalCWEA MembershipVan Deusen, Scott3754489-Mar-17120.00Certification RenewalSWRCB Water Distribution Operator Grade 1					and the second data and the se	
Silva, Jose37575516-Mar-17172.00Membership RenewalCWEA MembershipSwan, Peer37575616-Mar-17583.96AirfareColorado River Water Users Assoc. Annual Conf., Las Vegas, NV - Dec. 14-16, 201Swan, Peer37575616-Mar-17169.12Lodgingcolorado River Water Users Assoc. Annual Conf., Las Vegas, NV - Dec. 15, 2016Tran, Jason37565915-Mar-17172.00Membership RenewalCWEA MembershipTran, Jason37516715-Mar-17172.00Membership RenewalCWEA MembershipTran, Jason3751672-Mar-17172.00Membership RenewalCWEA MembershipVan Deusen, Scott3754489-Mar-17120.00Certification RenewalSWRCB Water Distribution Operator Grade 1						
Swan, Peer37575616-Mar-17583.96AirfareColorado River Water Users Assoc. Annual Conf., Las Vegas, NV - Dec. 14-16, 201Swan, Peer37575616-Mar-17169.12Lodgingcolorado River Water Users Assoc. Annual Conf., Las Vegas, NV - Dec. 15, 2016Tran, Jason37565915-Mar-17172.00Membership RenewalCWEA MembershipTran, Jason37516715-Mar-17172.00Membership RenewalCWEA MembershipTran, Jason3751672-Mar-17172.00Membership RenewalCWEA MembershipTran, Jason3751672-Mar-17172.00Membership RenewalCWEA MembershipVan Deusen, Scott3754489-Mar-17120.00Certification RenewalSWRCB Water Distribution Operator Grade 1						
Swan, Peer37575616-Mar-17169.12Lodgingcolorado River Water Users Assoc. Annual Conf., Las Vegas, NV - Dec. 15, 2016Tran, Jason37565915-Mar-17172.00Membership RenewalCWEA MembershipTran, Jason37516715-Mar-17172.00Membership RenewalCWEA MembershipTran, Jason3751672-Mar-17172.00Membership RenewalCWEA MembershipTran, Jason3751672-Mar-17172.00Membership RenewalCWEA MembershipVan Deusen, Scott3754489-Mar-17120.00Certification RenewalSWRCB Water Distribution Operator Grade 1						
Tran, Jason 375659 15-Mar-17 172.00 Membership Renewal CWEA Membership Tran, Jason 375167 15-Mar-17 172.00 Membership Renewal CWEA Membership Tran, Jason 375167 2-Mar-17 172.00 Membership Renewal CWEA Membership Tran, Jason 375167 2-Mar-17 172.00 Membership Renewal CWEA Membership Van Deusen, Scott 375448 9-Mar-17 120.00 Certification Renewal SWRCB Water Distribution Operator Grade 1						
Tran, Jason 375167 15-Mar-17 172.00 Membership Renewal CWEA Membership Tran, Jason 375167 2-Mar-17 172.00 Membership Renewal CWEA Membership Van Deusen, Scott 375448 9-Mar-17 120.00 Certification Renewal SWRCB Water Distribution Operator Grade 1					- dladla	
Tran, Jason 375167 2-Mar-17 172.00 Membership Renewal CWEA Membership Van Deusen, Scott 375448 9-Mar-17 120.00 Certification Renewal SWRCB Water Distribution Operator Grade 1						
Van Deusen, Scott 375448 9-Mar-17 120.00 Certification Renewal SWRCB Water Distribution Operator Grade 1						
		. 570055	1 50 100 17	199.00	To the future	

April 24, 2017 Prepared and submitted by: C. Compton Approved by: Paul Cook

CONSENT CALENDAR

2017 LEGISLATIVE UPDATE

SUMMARY:

This report provides an update on the 2017-2018 legislative session and IRWD priorities. As legislation develops, staff will provide updates and recommendations to the Water Resources Policy and Communications Committee and the Board, as appropriate.

Staff recommends that the Board consider the following actions/positions:

- SB 252 (Dodd, D-Napa): Water Wells "SEEK AMENDMENTS" and authorize the District to move to an "OPPOSE UNLESS AMENDED" position should suitable amendments not be obtained; and
- *"Water Conservation as a California Way of Life" Budget Trailer Bill* "OPPOSE" and authorize the District to move to an "OPPOSE" position on other legislative proposals inconsistent with the approach outlined in AB 968 (Rubio, D-West Covina) and AB 1654 (Rubio).

BACKGROUND:

Over the last few weeks, many of the spot bills, which were introduced, have been amended as their authors seek to have the bills heard in the appropriate policy committee. This year, the last day for policy committees to hear fiscal bills is April 28, while May 12 is the policy committee deadline for non-fiscal bills. The last day for fiscal committees to meet and act on bills introduced in their house is May 26.

As authors have moved their bills forward, they have had to keep in mind the Legislative Spring Recess. This year, the Legislature recessed for the spring break on April 6. It reconvened on April 17.

A copy of the 2017 Legislative Matrix is attached as Exhibit "A". Exhibit "B" is the 2017 Legislative Update Report Links to Bill Texts, which contains links to the bills discussed below, unless a separate exhibit is noted.

State Budget Update:

March State Revenue Numbers Released:

Given the political implications that State revenues and the State's fiscal outlook can have on local government, staff continues to monitor the State's revenue and budget situation. During the month of March, the State received revenues of \$6.52 billion, which were \$772.7 million less than the budget projects contained in Governor's proposed Fiscal Year 2017-2018 budget. "For

the first eight months of the 2016-17 fiscal year that began in July, total revenues of \$73.28 billion are \$663.9 million below last summer's budget estimates, and \$888.1 million short of January's revised fiscal year-to-date predictions."

2017 State Legislation and Regulatory Actions:

SB 252 (Dodd, D-Napa)- Water Wells:

SB 252, authored by Senator Bill Dodd (D-Napa), would require a city or county overlying a critically overdrafted groundwater basin to establish a well permitting process for new groundwater wells. Specifically, the bill would require that certain information about the well, as outlined below, be provided to the city or county as part of the permitting process, and that a public notice, comment period and public hearing be held prior to the city or county issuing a well permit.

Under SB 252, an applicant for a new well permit in a critically overdrafted basin would be required to:

- Verify that the applicant understands, and has informed its lenders, that the extraction of groundwater from the well may not be used as evidence of or in defense against any claim of prescription in the groundwater basin between January 1, 2015, and the date a groundwater sustainability plan has been adopted for the basin;
- Agree that if the basin's groundwater sustainability agency finds that the new well contributes to an undesirable result that the applicant will cease production of groundwater from the well unless it contributes to an offset or takes another course of action as determined by the groundwater sustainability agency;
- Notify all adjacent landowners of the application for the well permit, where the application can be reviewed, the details of the public hearing and of the opportunity to provide public comment on the application;
- Include all of the following information about the new well in the application:
 - A map of the location, as well as information including, but not limited to, the global positioning system coordinates and elevation of the proposed well;
 - The proposed well depth;
 - The proposed well's capacity, estimated pumping rate, anticipated pumping schedule, and estimated annual extraction volume;
 - The geologic siting information, including, but not limited to, water table depth, seasonal fluctuations, recharge area and rate, if known, and location to the flood plain;
 - The distance from structures onsite and on adjacent properties;
 - o Distance of the well from ponds, lakes, streams, and wetlands;

- Any existing wells on the property, including well use, depth, diameter, screen interval, pumping rate, estimated or measured annual extraction volume, and, if available, information on specific capacity or other pumping tests completed;
- For a well below Corcoran clay, the location of infrastructure sensitive to subsidence within two miles, including, but not limited to, canals, ditches, pipelines, utility corridors, and roads;
- The estimated cumulative extraction volume before January 1, 2020, and after a period of 20 years;
- The size in acres of the area to be served by the well and the size in acres of the contiguous owned property on which the well is located; and
- The planned category of water use, such as irrigation, stock, domestic, municipal, industrial, or other.

SB 252 would be applicable to the 21 critically overdrafted groundwater basin in California. The Kern County sub-basin of the San Joaquin Valley Groundwater Basin, the basin in which IRWD's water banking facilities are located, is one of the 21 critically overdrafted basin. If SB 252 were enacted, the cities and counties in the Kern County sub-basin would be required to follow the new well permitting process outlined in SB 252.

Currently, IRWD is required to obtain a well permit for the wells it proposes to drill in Kern County. Additionally, the District complies with the requirements of the California Environmental Quality Act (CEQA) and has completed an Environmental Impact Report for its water banking operations. The CEQA process requires the District to evaluate the information required by SB 252, among other things, and requires that adjacent landowners, interested parties, public agencies, and the general public be notified and provided an opportunity to comment on the CEQA document prior to the document being approved at a public hearing.

SB 252 would require the District to complete a second evaluation and undergo a second public notice, comment period and public hearing for any new wells associated with its water banking activities. As a result, staff has sought an amendment to SB 252, which would eliminate the need for water banking and conjunctive use projects to duplicate the analysis, information and public review processes already in place for such projects. As of the writing of this report, an amendment to this effect has not yet been obtained.

Staff recommends that the Board adopt a "seek amendments" position on the bill, and authorize the District to move to an "oppose unless amended" positon should suitable amendments not be obtained.

Long-Term Water-Use Efficiency Framework:

Since the beginning of the year staff has continued to work with various stakeholders and the Association of California Water Agencies (ACWA) on the long-term water use efficiency framework. Because legislation will be needed to implement significant portions of the long-term water use efficiency framework, the ACWA State Legislative Committee developed a working group on the framework, which was assigned the task of drafting legislative language to

implemented framework as supported by ACWA and the 113 signatories of the December 19 coalition letter.

As reported to the Board last month, AB 968 and AB 1654, authored by Assemblymember Blanca Rubio (D-West Covina) and co-sponsored by the Sacramento Regional Water Authority and IRWD, are the two legislative vehicles for the long-term water use efficiency framework language developed by ACWA. AB 968 seeks to implement portions of the framework related to establishing water use efficiency targets for 2025, and AB 1654 seeks to implement the portions of the framework related to drought planning, Urban Water Management Plans and Water Shortage Contingency Plans. Both bills have been referred to the Assembly Water, Parks and Wildlife Committee and are expected to be heard on April 25.

In addition to the two bill discussed above, there are also several other bills that may be vehicles for legislation related to the long-term water use efficiency framework. Those bills are AB 869 (Rubio, D-West Covina), AB 1041 (Levine, D-Santa Rosa), AB 1323 (Weber, D-San Diego), AB 1668 (Friedman, D- Burbank), and AB 1669 (Friedman, D-Burbank). These will have also been referred to the Assembly Water, Parks and Wildlife Committee and are expected to be heard on April 25.

Additionally, on April 7, 2017, the Administration released the final report on "Making Water Conservation a Way of Life in California" and released budget trailer bill language seeking to implement the framework in the final report. While the framework is similar to the draft framework proposed and commented on by the coalition of water agencies in December, the report and budget trailer bill go farther than the December draft and seek to give full authority to the State Water Resources Control to establish water use efficiency targets for urban water suppliers along with the ability to enforce those targets, amongst other times. This approach is the opposite of what the District has advocated for in AB 968 and AB 1654. As a result, staff recommends that the Board adopt an "oppose" position on the budget trailer bill and authorize the District to move to an "oppose" position on other legislative proposals inconsistent with the approach outlined in AB 968 (Rubio, D-West Covina) and AB 1654 (Rubio), if appropriate.

Staff continues to engage on the long-term water use efficiency framework and will provide an update on its efforts related to the long-term water use efficiency framework and the ongoing discussions taking place within the State Capitol regard the framework as new developments occur.

A copy of the final report on "Making Water Conservation a Way of Life in California" can be viewed at http://www.water.ca.gov/wateruseefficiency/conservation/ docs/20170407_EO_B-37-16_Final_Report.pdf.

Proposition 218 Reform Efforts:

Since *Capistrano Taxpayers Association, Inc. v. City of San Juan Capistrano*, there has been significant discussion in Sacramento regarding Proposition 218 and tiered water rates. Most recently, Senator Bob Hertzberg (D-Van Nuys) has introduced SCA 4, a constitutional amendment, which is sponsored by ACWA and meant to put forth a constitutional amendment related to lifeline and tiered water rates.

Over the last month, ACWA has continued to work to develop language for SCA 4 and those efforts are ongoing. Additionally, discussions between ACWA and Senator Hertzberg's office are ongoing. Staff will provide an oral update on any new developments related to these discussion and SCA 4.

As in the past, IRWD will continue to communicate the District's concern over any water rate legislation which is not consistent with the California Constitution, not voluntary in nature, or that does not provide sufficient clarity or flexibility to water agencies. Staff will also continue to work with interested parties on issues related to tiered water rates.

Public Goods Charge for Water:

Discussions surrounding the implementation of a public goods charge for water have resurfaced. Building off of the Administration's and the environmental justice community's interests in such a fee, Senator Bill Monning (D- San Luis Obispo) and Senator Bob Hertzberg have authored SB 623 and SB 778, respectively.

SB 623 would establish the Safe and Affordable Drinking Water Fund in the State Treasury. Additionally, SB 623 and would provide that moneys in the fund are continuously appropriated to the State Water Resources Control Board for grants, loans, contracts, or services to assist those without access to safe and affordable drinking water consistent with a fund implementation plan to be adopted annually by the State Board. SB 778 would create the Safe Drinking Water Fund in the State Treasury, and would continuously appropriate moneys in the fund for the purposes of contracting with an administrator to provide administrative and managerial services to designated public water systems. The bill would also order the designated public water system to accept the administrative and managerial services.

While neither SB 623 nor SB 778 proposed a public goods charge on water, as currently drafted, both authors have indicated their interest in enacting a public goods charge on water. If legislation proposing a public goods charge for water moves forward during the current legislative year, staff will advocate on behalf of the District using the following Board-adopted policy, which was included in the August 1, 2013, Water Resources Funding Policy Principles:

"A statewide user fee should not be imposed. A "user fee" or "beneficiary pays" program should never be a statewide program. If such a fee is necessary, it should only be regionally administered, collected and distributed. Any such fee should be equitably and proportionally based on the project benefits derived by those who are subject to the fee, and "beneficiary" must be clearly defined to ensure a clear legal nexus between financial responsibility and benefits.

• If a statewide water fee or public goods charge is established, it should include an exemption for water providers that have implemented a rate structure that provides a method for collecting revenue dedicated to water conservation projects such as IRWD's allocation-based conservation rate structure.

• If a statewide fee is established, the challenges local water providers face in setting rates, including Proposition 218 requirements, should be taken into account."

Staff will continue to update the Board on any developments related to a public goods charge for water.

FISCAL IMPACTS:

Not applicable.

ENVIRONMENTAL COMPLIANCE:

Not applicable.

COMMITTEE STATUS:

This item was reviewed by the Water Resources Policy and Communications Committee on April 11, 2017.

RECOMMENDATION:

THAT THE BOARD ADOPT A "SEEK AMENDMENTS" POSITION ON SB 525 (DODD) AND AUTHORIZE THE DISTRICT TO MOVE TO AN "OPPOSE UNLESS AMENDED" POSITON ON THE BILL SHOULD SUITABLE AMENDMENTS NOT BE OBTAINED, AND ADOPT AN "OPPOSE" POSITION ON THE BUDGET TRAILER BILL RELATED "WATER CONSERVATION AS A CALIFORNIA WAY OF LIFE" AND AUTHORIZE THE DISTRICT TO MOVE TO AN "OPPOSE" POSITION ON OTHER LEGISLATIVE PROPOSALS INCONSISTENT WITH THE APPROACH OUTLINED IN AB 968 (RUBIO, D-WEST COVINA) AND AB 1654 (RUBIO).

LIST OF EXHIBITS:

Exhibit "A" – IRWD Legislative Matrix Exhibit "B" – 2017 Legislative Update Report Links to Bill Texts

EXHIBIT "A" IRWD 2016 LEGISLATIVE MATRIX Updated 04/04/2017

Bill No. Author	Title	IRWD Position	Summary/Effects	Status
<u>AB 18</u> Garcia E (D)	Clean Water, Climate, and Coastal Protection Act		Enacts the California Clean Water, Climate, Coastal Protection and Outdoor Access For All Act, which would authorize the issuance of bonds to finance a clean water, climate, and coastal protection and outdoor access for all program. Provides for the submission of these provisions to the voters at the statewide direct primary election.	03/20/2017 - In ASSEMBLY. Read third time, urgency clause adopted. Passed ASSEMBLY. *****To SENATE.
AB 52 Cooper (D)	Public Employee: Orientation And Informational Programs		Requires the public employers regulated by specified acts to provide all employees an orientation and to permit an exclusive representative to participate.	01/19/2017 - To ASSEMBLY Committee on PUBLIC EMPLOYEES, RETIREMENT AND SOCIAL SECURITY.
<u>AB 151</u> Burke (D)	California Global Warming Solutions Act of 2006		Amends the Global Warming Solutions Act of 2006. Requires the air resources board to prepare and approve a scoping plan for achieving the maximum technologically feasible and cost-effective reductions in greenhouse gas emissions and to update the scoping plan. Requires the state board to report to the Legislature on the need for increased education, career technical education, job training, and workforce development in ensuring that statewide greenhouse gas emissions are reduced by a specified level.	03/02/2017 - To ASSEMBLY Committee on NATURAL RESOURCES.;03/02/2017 - From ASSEMBLY Committee on NATURAL RESOURCES with author's amendments.;03/02/2017 - In ASSEMBLY. Read second time and amended. Re-referred to Committee on NATURAL RESOURCES.
<u>AB 161</u> Levine (D)	Department of Finance: Infrastructure Investment		Authorizes the Department of Finance to identify infrastructure projects in the state for which the department will guarantee a rate of return on investment for an investment made in that infrastructure project by the Public Employees' Retirement System.	03/29/2017 - From ASSEMBLY Committee on PUBLIC EMPLOYEES, RETIREMENT AND SOCIAL SECURITY: Do pass to Committee on APPROPRIATIONS.
<u>AB 166</u> Salas (D)	Safe Drinking Water: Household Filtration Systems		Requires the State Water Resources Control Board to conduct a study on the feasibility and financial stability of a rebate program that would provide a household that is served by a water system that does not meet primary drinking water standards with a rebate for the purchase of a household water filtration system.	03/23/2017 - To ASSEMBLY Committee on ENVIRONMENTAL SAFETY AND TOXIC MATERIALS.;03/23/2017 - From ASSEMBLY Committee on ENVIRONMENTAL SAFETY AND TOXIC MATERIALS with author's amendments.;03/23/2017 - In

Bill No. Author	Title	IRWD Position	Summary/Effects	Status
				ASSEMBLY. Read second time and amended. Re-referred to Committee on ENVIRONMENTAL SAFETY AND TOXIC MATERIALS.
<u>AB 176</u> Salas (D)	Water Project: Friant-Kern Canal		Appropriates a specified sum from the General Fund for the Reverse Flow Pump-back Facilities on the Friant-Kern Canal Restoration Project. Makes legislative findings and declarations as to the necessity of a special statute for the Friant-Kern Canal.	03/30/2017 - In ASSEMBLY. Coauthors revised.
AB 196 Bigelow (R)	Greenhouse Gas Reduction Fund: Water Supply		Amends the Global Warming Solutions Act, which creates the Greenhouse Gas Reduction Fund and authorizes specified investments, including water use and supply. Authorizes the use of the moneys in the fund for electric pump efficiency, water and wastewater systems, pump and pump motor efficiency improvements, and drinking water transmission and distribution systems' water loss if the investment furthers the regulatory purposes of the act and is consistent with law.	03/21/2017 - From ASSEMBLY Committee on WATER, PARKS AND WILDLIFE: Do pass to Committee on NATURAL RESOURCES.
AB 241 Dababneh (D)	Personal Information: Privacy: State and Local Breach		Relates to state and local breaches of privacy. Requires a state or local agency, if it was the source of a computer breach of information, to provide appropriate identity theft prevention and mitigation services at no cost to a person whose personal information, including social security number, driver license or identification card number.	03/14/2017 - From ASSEMBLY Committee on PRIVACY AND CONSUMER PROTECTION: Do pass to Assembly Committee on APPROPRIATIONS.
<u>AB 277</u> Mathis (R)	Water and Wastewater Loan and Grant Program		Authorize the State Water Resources Control Board to establish the Water and Wastewater Loan and Grant Program to provide funding to eligible applicants for specified purposes relating to drinking water and wastewater treatment. Authorizes a county or qualified nonprofit organization to apply to the board for a grant to award loans or grants, or both, to an eligible applicant, Authorizes the board to use a specified funding source.	03/27/2017 - From ASSEMBLY Committee on APPROPRIATIONS with author's amendments.;03/27/2017 - In ASSEMBLY. Read second time and amended. Re-referred to Committee on APPROPRIATIONS.

Bill No. Author	Title	IRWD Position	Summary/Effects	Status
<u>AB 305</u> Arambula (D)	School Accountability Report Card: Drinking Water		Amends the Classroom Instructional Improvement and Accountability Act to require a specified school accountability report card to include an assessment of the drinking water access points at each school site. Requires the State Department of Education to compile the assessments and transmit them to the State Water Resources Control Board.	02/13/2017 - To ASSEMBLY Committees on EDUCATION and ENVIRONMENTAL SAFETY AND TOXIC MATERIALS.
<u>AB 313</u> Gray (D)	Water		Revises the qualifications for the membership to the State Water Resources Control Board by eliminating specified requirements for qualification in the field of water rights. Transfers authority over water rights matters from the board to the Department of Water Resources.	02/21/2017 - To ASSEMBLY Committee on WATER, PARKS AND WILDLIFE.
<u>AB 321</u> Mathis (R)	Groundwater Sustainability Plans		Requires a groundwater sustainability agency to solicit the participation of farmers, ranchers, and other qualified professionals within a groundwater basin prior to and during the development and implementation of a specified plan.	02/21/2017 - To ASSEMBLY Committee on WATER, PARKS AND WILDLIFE.
<u>AB 408</u> Chen (R)	Eminent Domain: Final Offer of Compensation		Provides that if a court finds, that the offer of the plaintiff was a certain percentage of the compensation awarded in the eminent domain proceeding, then the court would be required to include the defendant's litigation costs in the costs allowed.	03/20/2017 - From ASSEMBLY Committee on JUDICIARY without further action pursuant to JR 62(a).
<u>AB 429</u> Grayson (D)	State Water Policy: Water Rights: Use/Transferability		Makes nonsubstantive changes to existing law concerning water policy, water use, rights and transferability of those rights.	02/13/2017 - INTRODUCED.
AB 472 Frazier (D)	Water Transfers: Idled Agricultural Land: Wildlife		Requires the Department of Water Resources to allow nonirrigated cover crops or natural vegetation to remain on idled agricultural lands without penalty to the landowner, unless it is determined that it causes injury to another legal user of water. Requires the Department to establish an incentive program for landowners who cultivate or retain nonirrigated cover crops or natural vegetation on idled agricultural lands to provide waterfowl, upland game bird, and other wildlife habitat.	04/04/2017 - From ASSEMBLY Committee on WATER, PARKS AND WILDLIFE: Do pass to Committee on APPROPRIATIONS.

Bill No. Author	Title	IRWD Position	Summary/Effects	Status
<u>AB 474</u> Garcia E (D)	Hazardous Waste: Spent Brine Solutions		Exempts spent brine solutions that are byproducts of the treatment of groundwater to meet California drinking water standards from Hazardous Waste Control Law requirements if certain conditions are met, including that the spent brine solutions are transferred for dewatering via a closed piping system to lined surface impoundments regulated by the California regional water quality control boards.	03/21/2017 - From ASSEMBLY Committee on ENVIRONMENTAL SAFETY AND TOXIC MATERIALS: Do pass to Committee on APPROPRIATIONS.
<u>AB 494</u> Bloom (D)	Land Use: Accessory Dwelling Units		Amends the Planning and Zoning Law to provide that an accessory dwelling unit may be rented separately from the primary residence. Requires that parking requirements for accessory dwelling units not exceed a certain number. Removes the prohibition on specified offstreet parking where that parking is not allowed anywhere else in the jurisdiction.	03/28/2017 - From ASSEMBLY Committee on HOUSING AND COMMUNITY DEVELOPMENT with author's amendments.;03/28/2017 - In ASSEMBLY. Read second time and amended. Re-referred to Committee on HOUSING AND COMMUNITY DEVELOPMENT.
AB 524 Bigelow (R)	Personal Income Tax: Deduction: Remove Dead/Dying Trees		Allows a personal income tax deduction for expenses paid or incurred by a taxpayer in the taxable year in connection with the removal of a dead or dying tree on real property owned by the taxpayer.	04/03/2017 - From ASSEMBLY Committee on REVENUE AND TAXATION: Do pass as amended to Committee on APPROPRIATIONS.
<u>AB 530</u> Cooper (D)	Local Public Employee Labor Relations		Makes nonsubstantive changes to provisions of the Meyers-Milias- Brown Act, which authorizes local public employees to join activities of employee organizations of their own choosing to represent themselves on matters of employer-employee relations.	04/03/2017 - To ASSEMBLY Committee on PUBLIC EMPLOYEES, RETIREMENT AND SOCIAL SECURITY.
AB 551 Levine (D)	Political Reform Act of 1974: Postemployment		Amends the Political Reform Act, which prohibits certain elected officials from acting as agents or attorneys for certain persons, and which excludes from that prohibition certain appearances and communications. Removes the exclusion, thereby making an appearance or communication on behalf of an individual's agency subject to a specified one-year prohibition.	03/13/2017 - From ASSEMBLY Committee on ELECTIONS AND REDISTRICTING with author's amendments.;03/13/2017 - In ASSEMBLY. Read second time and amended. Re-referred to Committee on ELECTIONS AND REDISTRICTING.

Bill No. Author	Title	IRWD Position	Summary/Effects	Status
<u>AB 554</u> Cunningham (R)	Desalination: Statewide Goal		Relates to desalination projects and opportunities for state assistance and funding. Establishes a goal to desalinate a specified acre-feet of drinking water per year.	03/27/2017 - In ASSEMBLY. Read second time and amended. Re-referred to Committee on APPROPRIATIONS.
<u>AB 567</u> Quirk-Silva (D)	School Facilities: Drinking Water Fountains		Requires a school district to ensure that every drinking water fountain at each school under its jurisdiction is equipped with both a water fountain and a spigot, or a combination water fountain and spigot, for filling water bottles.	03/14/2017 - From ASSEMBLY Committee on EDUCATION with author's amendments.;03/14/2017 - In ASSEMBLY. Read second time and amended. Re-referred to Committee on EDUCATION.
<u>AB 574</u> Quirk (D)	Potable Reuse	SUPPORT	Requires the State Water Resources Control Board to adopt uniform water recycling criteria for potable reuse through raw water augmentation.	03/23/2017 - From ASSEMBLY Committee on ENVIRONMENTAL SAFETY AND TOXIC MATERIALS with author's amendments.;03/23/2017 - In ASSEMBLY. Read second time and amended. Re-referred to Committee on ENVIRONMENTAL SAFETY AND TOXIC MATERIALS.
AB 577 Caballero (D)	Disadvantaged Communities		Amends existing law which defines a disadvantaged community as a community with an annual median household income that is less than a certain percentage of the statewide annual median household income for various purposes, that include, but are not limited to, the Water Quality, Supply, and Infrastructure Improvement Act of 2014. Expands the definition of disadvantaged community.	03/09/2017 - From ASSEMBLY Committee on ENVIRONMENTAL SAFETY AND TOXIC MATERIALS with author's amendments.;03/09/2017 - In ASSEMBLY. Read second time and amended. Re-referred to Committee on ENVIRONMENTAL SAFETY AND TOXIC MATERIALS.
<u>AB 594</u> Irwin (D)	Water Supply Planning: Photovoltaic Energy Facility		Amends existing law which requires a city or county that determines that a project is subject to the California Environmental Quality Act to identify any public water system that may supply water for the project and to request those public water systems to prepare a specified water supply assessment.	02/27/2017 - To ASSEMBLY Committees on WATER, PARKS AND WILDLIFE and LOCAL GOVERNMENT.
<u>AB 672</u>	Utility Services		Amends existing law which authorizes an electrical, gas, or water corporation, or any electrical, gas, or water system operated by a	03/02/2017 - To ASSEMBLY Committee on JUDICIARY.

Bill No. Author	Title	IRWD Position	Summary/Effects	Status
Jones-Sawyer (D)			public agency, to bring a civil action for damages against any person who commits, authorizes, solicits, aids, abets, or attempts, among other things, the diversion of utility services by any means. Authorizes the prevailing party to recover actual damages, plus the cost of the suit and reasonable attorney's fees.	
AB 732 Frazier (D)	Levee Maintenance		Extends indefinitely the operation of the authorization to advance funds to reimburse local agencies under a program for the maintenance or improvement of project or nonproject levees. Repeals certain related provisions.	03/23/2017 - To ASSEMBLY Committee on WATER, PARKS AND WILDLIFE.;03/23/2017 - From ASSEMBLY Committee on WATER, PARKS AND WILDLIFE with author's amendments.;03/23/2017 - In ASSEMBLY. Read second time and amended. Re-referred to Committee on WATER, PARKS AND WILDLIFE.
<u>AB 791</u> Frazier (D)	Sacramento-San Joaquin Delta: Conveyance Facility	OPPOSE	Relates to the State Water Project and federal Central Valley Project. Require, before a water contractor enters into a contract to pay for these costs, that the lead agency provide the breakdown of costs for each water contractor entering into a contract and what benefits each contractor will receive based on the proportion it has financed of the proposed conveyance project.	03/21/2017 - From ASSEMBLY Committee on WATER, PARKS AND WILDLIFE with author's amendments.;03/21/2017 - In ASSEMBLY. Read second time and amended. Re-referred to Committee on WATER, PARKS AND WILDLIFE.
AB 792 Frazier (D)	Sacramento-San Joaquin Delta Plan: Certification	OPPOSE	Prohibits the Delta Stewardship Council from granting a certification of consistency with the Sacramento-San Joaquin Delta Plan until the State Water Resources Control Board has completed its update of a specified water quality control plan.	03/28/2017 - From ASSEMBLY Committee on WATER, PARKS AND WILDLIFE with author's amendments.;03/28/2017 - In ASSEMBLY. Read second time and amended. Re-referred to Committee on WATER, PARKS AND WILDLIFE.
AB 793 Frazier (D)	Sacramento-San Joaquin Delta: Financing	OPPOSE	States that the maintenance and repair of the Sacramento-San Joaquin Delta are eligible for the same forms of financing as other water collection and treatment infrastructure and would specify the maintenance and repair activities that are eligible are limited to	03/27/2017 - From ASSEMBLY Committee on WATER, PARKS AND WILDLIFE with author's amendments.;03/27/2017 - In ASSEMBLY. Read second time and

Bill No. Author	Title	IRWD Position	Summary/Effects	Status
			certain cleanup and abatement-related restoration and conservation activities.	amended. Re-referred to Committee on WATER, PARKS AND WILDLIFE.
<u>AB 851</u> Caballero (D)	Local Agency Design- Build Projects		Amends existing law which authorizes a local agency to use the design-build procurement process when contracting for specified public works. Modifies the definition of local agency to include special districts that provide specified types of services, or that operate specified types of facilities. Authorizes the Santa Clara Valley Water District to use the design-build procurement process described above when contracting for the construction of a building or buildings and certain improvements.	03/22/2017 - From ASSEMBLY Committee on LOCAL GOVERNMENT with author's amendments.;03/22/2017 - In ASSEMBLY. Read second time and amended. Re-referred to Committee on LOCAL GOVERNMENT.
<u>AB 869</u> Rubio (D)	Sustainable Water Use: Recycled Water		Requires recycled water delivered in the service area of an urban retail water supplier or its urban wholesale water supplier for either nonpotable or potable use or that replenishes a groundwater basin and supplements the groundwater supply available to an urban retail water supplier be excluded from the calculation of any urban water use target or reduction in urban per capita water use. States that for these purposes recycled water use is an efficient use of water and would require recycled water use.	03/30/2017 - Re-referred to ASSEMBLY Committees on ENVIRONMENTAL SAFETY AND TOXIC MATERIALS and WATER, PARKS AND WILDLIFE.
<u>AB 884</u> Levine (D)	Dams and Reservoirs: Inspections		Requires the Department of Water Resources to make annual physical inspections of dams and reservoirs at state expense for the purpose of determining their safety.	03/21/2017 - From ASSEMBLY Committee on WATER, PARKS AND WILDLIFE with author's amendments.;03/21/2017 - In ASSEMBLY. Read second time and amended. Re-referred to Committee on WATER, PARKS AND WILDLIFE.
<u>AB 891</u> Garcia E (D)	California Communities Environmental Health Screening		Require the State Air Resources Board to include data from certain local air monitoring studies, including certain data on ozone and diesel particulate matter, in a certain report. Requires funds to be allocated to the board and the office to support the continued collection of this data. Requires the board to add air monitoring	03/21/2017 - From ASSEMBLY Committee on ENVIRONMENTAL SAFETY AND TOXIC MATERIALS: Do pass to Committee on APPROPRIATIONS.

Bill No. Author	Title	IRWD Position	Summary/Effects	Status
			stations at additional locations in the California-Mexico border region and to submit a report concerning cross-border pollution.	
<u>AB 898</u> Frazier (D)	Property Taxation: Revenue Allocation		Reallocates property tax revenue to fire protection services.	04/03/2017 - To ASSEMBLY Committees on LOCAL GOVERNMENT and WATER, PARKS AND WILDLIFE.
AB 947 Gallagher (R)	Fish and Wildlife: Streambed Alteration Agreements		Relates to streambed alteration agreements of the Department of Fish and Wildlife. Defines bank, bed, channel, and river and stream for purposes of provisions requiring certain notification.	04/04/2017 - From ASSEMBLY Committee on WATER, PARKS AND WILDLIFE: Do pass as amended to Committee on APPROPRIATIONS.
<u>AB 967</u> Gloria (D)	Human Remains Disposal: Alkaline Hydrolysis		Requires a specified bureau to license and regulate hydrolysis facilities. Enacts requirements applicable to hydrolysis facilities substantially similar to those applicable to crematoria. Requires a local registrar of births or deaths to issue permits for the disposition of hydrolyzed remains.	03/02/2017 - To ASSEMBLY Committee on BUSINESS AND PROFESSIONS.
<u>AB 968</u> Rubio (D)	Retail Water Use: Water Efficiency Targets	CO- SPONSOR & SUPPORT	Requires the Department of Water Resources to submit a report that states preliminary water efficiency targets for each of the state's hydrologic regions with per capita daily water use targets based on and considering specified factors. Requires the department to consult with a representative task force with members designated by the Department.	03/28/2017 - From ASSEMBLY Committee on WATER, PARKS AND WILDLIFE with author's amendments.;03/28/2017 - In ASSEMBLY. Read second time and amended. Re-referred to Committee on WATER, PARKS AND WILDLIFE.
<u>AB 975</u> Friedman (D)	Natural Resources: Wild and Scenic Rivers	1	Specifies that certain rivers that possess scenic, recreational, fishery, wildlife, historical, cultural, geological, ecological, hydrological, botanical, or other similar values shall be preserved in their free-flowing state, together with their immediate environments, for the benefit and enjoyment of the people of the state.	03/23/2017 - In ASSEMBLY. Read second time and amended. Re-referred to Committee on APPROPRIATIONS.
<u>AB 1000</u> Friedman (D)	Water Conservation: Certification		Requires the State Energy Resources Conservation and Development Commission to certify innovative water conservation	03/02/2017 - To ASSEMBLY Committee on WATER, PARKS AND WILDLIFE.

Bill No. Author	Title	IRWD Position	Summary/Effects	Status
			and water loss detection and control technologies that meet certain criteria.	
AB 1008 McCarty (D)	Employment Discrimination: Prior Criminal History		Provides that it is an unlawful employment practice for an employer to include on any application for employment any question that seeks the disclosure of an applicant's criminal history, to inquire into or consider the conviction history of an applicant until that applicant has received a conditional offer. Sets forth certain requirements for an employer who intends to deny an application solely or in part because of the applicant's prior conviction of a crime.	03/09/2017 - To ASSEMBLY Committee on LABOR AND EMPLOYMENT.
<u>AB 1030</u> Ting (D)	Energy Storage Systems		Establishes energy policy goals of the state with respect to energy storage. Requires the Public Utility Commission to undertake specified actions with respect to customer- and load-sited energy storage systems in order to achieve those energy policy goals, including a rebate program dedicated to energy storage that carves out a portion of funding for low-income customers and disadvantaged communities.	03/30/2017 - From ASSEMBLY Committee on UTILITIES AND ENERGY with author's amendments.;03/30/2017 - In ASSEMBLY. Read second time and amended. Re-referred to Committee on UTILITIES AND ENERGY.
<u>AB 1041</u> Levine (D)	Urban Water Suppliers: Urban Water Shortage		Requires an estimate of the minimum water supply available during each of the following 5 years to be based on the driest 5-year historic sequence for the agency's water supply. Requires stages of action to be undertaken by the urban water supplier in response to specified percentage reductions in water supply.	03/06/2017 - To ASSEMBLY Committee on WATER, PARKS AND WILDLIFE.
AB 1050 Allen T (R)	Endangered Species Act: Delta Smelt		Requires the Fish and Game Commission to remove the Delta smelt from the endangered species list.	03/28/2017 - From ASSEMBLY Committee on WATER, PARKS AND WILDLIFE with author's amendments.;03/28/2017 - In ASSEMBLY. Read second time and amended. Re-referred to Committee on WATER, PARKS AND WILDLIFE.

Bill No. Author	Title	IRWD Position	Summary/Effects	Status
AB 1066 Aguiar-Curry (D)	Public Works: Definition		Specifies that the term demolition within the definition of public works, with respect to the payment of prevailing wages, includes tree removal.	03/29/2017 - From ASSEMBLY Committee on LABOR AND EMPLOYMENT: Do pass to Committee on APPROPRIATIONS.
<u>AB 1089</u> Mullin (D)	Local Elective Offices: Contribution Limitations		Prohibits a person from making to a candidate for local elective office any a contribution totaling more than a certain amount. Authorizes a county, city, special district, or school district to impose a different limitation.	03/22/2017 - From ASSEMBLY Committee on ELECTIONS AND REDISTRICTING: Do pass to Committee on APPROPRIATIONS.
<u>AB 1132</u> Garcia (D)	Nonvehicular Air Pollution: Order of Abatement		Relates to the emission of air pollutants by stationary sources. Relates to an order for abatement after notice and a hearing. Authorizes the air pollution control officer to issue an order for abatement pending a hearing before the hearing board of the air district. Requires the air pollution control officer to notify the alleged violator of the order.	04/03/2017 - In ASSEMBLY Committee on NATURAL RESOURCES: Not heard.
<u>AB 1133</u> Dahle (R)	California Endangered Species Act		Provides that the California Endangered Species Act (CESA) prohibits the taking of an endangered or threatened species. Authorizes the take of listed species if the take is incidental to an otherwise lawful activity. Provides that a person who obtains a federal enhancement of survival permit requires no further authorization under CESA for that person to take that species as identified in the enhancement of survival permit.	03/06/2017 - To ASSEMBLY Committee on WATER, PARKS AND WILDLIFE.
<u>AB 1235</u> Daly (D)	Santa Ana River Conservancy Program		appropriates a specified sum from the General Fund to the conservancy to be expended for the purposes of the the Santa Ana River Conservancy Program.	03/28/2017 - From ASSEMBLY Committee on NATURAL RESOURCES with author's amendments.;03/28/2017 - In ASSEMBLY. Read second time and amended. Re-referred to Committee on NATURAL RESOURCES.
AB 1271 Gallagher (R)	Dams and Reservoirs		Amends the existing law which requires the Department of Water Resources supervise the maintenance and operation of dams and reservoirs as necessary to safeguard life and property. Requires the	03/21/2017 - From ASSEMBLY Committee on WATER, PARKS AND WILDLIFE with author's

Bill No. Author	Title	IRWD Position	Summary/Effects	Status
			department to order the owner to take action to remove the resultant danger to life and property. Provides for continuously appropriate the moneys in the fund to the department for the administration of the dam safety program.	amendments.;03/21/2017 - In ASSEMBLY. Read second time and amended. Re-referred to Committee on WATER, PARKS AND WILDLIFE.
<u>AB 1323</u> Weber (D)	Sustainable Water Use and Demand Reduction		Requires the Department of Water Resources to convene a stakeholder workgroup. Requires the workgroup to develop, evaluate, and recommend proposals for establishing new water use targets for urban water suppliers and report to the Governor and the Legislature. Requires all expenses to be the responsibility of the nonstate agency stakeholders.	03/13/2017 - To ASSEMBLY Committee on WATER, PARKS AND WILDLIFE.
<u>AB 1333</u> Dababneh (D)	Political Reform Act: Local Government Agency Notices		Requires every local government agency to prominently post on its Internet Web site a notice of any upcoming election in which voters will vote on a tax measure or proposed bond issuance of the agency. Requires every local government agency that publishes an electronic newsletter to include the notice in the electronic newsletter.	03/13/2017 - To ASSEMBLY Committees on ELECTIONS AND REDISTRICTING and LOCAL GOVERNMENT.
<u>AB 1342</u> Flora (R)	Greenhouse Gas Reduction Fund: Appropriations		Appropriates from the fund to the Department of Forestry and Fire Protection for healthy forest programs that reduce greenhouse gas emissions causes by uncontrolled wildfires. Appropriates from the fund to the Department Resources Recycling and Recovery for instate organic waste recycling projects that reduce greenhouse gas emissions.	03/13/2017 - To ASSEMBLY Committee on NATURAL RESOURCES.
<u>AB 1369</u> Gray (D)	Water Quality and Storage		Requires the Department of Water Resources to increase statewide water storage capacity by a certain percent by a specified year. Provides for the appropriation of moneys from the Greenhouse Gas Reduction Fund. Requires all groundwater basins designated as high- or medium-priority basins by the department that are designated as basins subject to critical conditions of overdraft to be managed under a groundwater sustainability plan.	03/27/2017 - To ASSEMBLY Committees on WATER, PARKS AND WILDLIFE and NATURAL RESOURCES.

Bill No. Author	Title	IRWD Position	Summary/Effects	Status
AB 1420 Aguiar-Curry (D)	Water Rights: Small Irrigation Use		Requires State Water Resources Control Board to give priority to adopting general conditions that permit a registrant to store water for small irrigation use during times of high streamflow in exchange for the registrant reducing diversions during periods of low streamflow. Exempts an entity from the requirement to enter into a lake or streambed alteration agreement with the department under specified circumstances.	03/13/2017 - To ASSEMBLY Committee on WATER, PARKS AND WILDLIFE.
<u>AB 1427</u> Eggman (D)	Water: Underground Storage		Revises the declaration to additionally provide that certain uses of storage water while underground constitute beneficial use. Provides that the forfeiture periods of a water right do not apply to water being beneficially used or being held in storage for later beneficial use.	03/21/2017 - From ASSEMBLY Committee on WATER, PARKS AND WILDLIFE with author's amendments.;03/21/2017 - In ASSEMBLY. Read second time and amended. Re-referred to Committee on WATER, PARKS AND WILDLIFE.
AB 1438 Env Safety & Toxic Material Cmt	State Water Resource Control Board		Amends the Environmental Laboratory Accreditation Act. Updates obsolete references. Authorizes the state board to require an owner of a laboratory under these provisions to provide certain information or records to the state board. Amends the California Safe Drinking Water Act. Authorizes the state board to suspend or revoke a permit if the state board determines that the permittee is in violation of the act.	03/21/2017 - From ASSEMBLY Committee on ENVIRONMENTAL SAFETY AND TOXIC MATERIALS: Do pass to Committee on APPROPRIATIONS.
<u>AB 1490</u> Gray (D)	State Water Resources Control Board: School Water		Requires the State Water Resources Control Board, before adopting or approving a water quality control plan, water quality objectives, or a program of implementation, to evaluate impacts on primary drinking water standards and secondary drinking water standards for, and impacts on groundwater basins that provide drinking water to, impacted local education agencies located in whole or in part in a disadvantaged community.	03/30/2017 - From ASSEMBLY Committee on ENVIRONMENTAL SAFETY AND TOXIC MATERIALS with author's amendments.;03/30/2017 - In ASSEMBLY. Read second time and amended. Re-referred to Committee on ENVIRONMENTAL SAFETY AND TOXIC MATERIALS.
AB 1524 Brough (R)	Political Reform Act: Mass Mailing Prohibitions		Amends the Political Reform Act of 1974 which prohibits the sending of a mass mailing by either a candidate or an agency.	03/16/2017 - To ASSEMBLY Committee on ELECTIONS AND REDISTRICTING.

Bill No. Author	Title	IRWD Position	Summary/Effects	Status
			States violation of the act's provisions is punishable as a misdemeanor.	
<u>AB 1529</u> Thurmond (D)	Cross-Connection or Backflow Prevention Devices		Requires a person who performs maintenance or testing of a cross- connection or backflow prevention device to be certified. Requires the California Building Standards Commission to publish a list of approved statewide certification providers.	03/16/2017 - To ASSEMBLY Committee on ENVIRONMENTAL SAFETY AND TOXIC MATERIALS.
<u>AB 1548</u> Fong (R)	Occupational Safety and Health: Penalties		Expands the application of an existing law which authorizes certain entities to apply for a refund of civil penalties assessed against them if specified conditions are met and which requires moneys in a certain fund to be expended to assist schools in establishing effective occupational injury and illness prevention programs.	03/16/2017 - To ASSEMBLY Committee on LABOR AND EMPLOYMENT.
AB 1605 Caballero (D)	Maximum Contaminant Levels: Replacement Water		Deems a person that causes or permits, or threatens to cause or permit, any waste to be discharged that contributes to the exceedance of the maximum contaminant level for nitrate in drinking water to not have caused pollution or a nuisance or to not be liable for negligence or trespass, if the person or entity takes certain actions relating to replacement water until the maximum contaminant level for nitrate is no longer exceeded.	03/28/2017 - From ASSEMBLY Committee on ENVIRONMENTAL SAFETY AND TOXIC MATERIALS with author's amendments.;03/28/2017 - In ASSEMBLY. Read second time and amended. Re-referred to Committee on ENVIRONMENTAL SAFETY AND TOXIC MATERIALS.
<u>AB 1654</u> Rubio (D)	Water Shortage: Urban Water Management Planning	CO- SPONSOR & SUPPORT	Requires urban retail water suppliers to report the status of its water supplies, including whether supplies will be adequate to meet projected demand. Requires the implementation of mandatory demand reduction measures if the supplier determines its supply is not adequate. Prohibits an urban water supplier, during a water shortage, from being required to reduce its use or reliance on any water supply available for its use or from being required to take actions beyond its water shortage contingency plan.	03/28/2017 - From ASSEMBLY Committee on WATER, PARKS AND WILDLIFE with author's amendments.;03/28/2017 - In ASSEMBLY. Read second time and amended. Re-referred to Committee on WATER, PARKS AND WILDLIFE.
<u>AB 1667</u> Friedman (D)	Urban Water Supplier: Landscape Water Meters	OPPOSE	Requires urban water supplier install dedicated landscape water meters on commercial, instructional, industrial, and multifamily service connections located in service area if property has greater	03/16/2017 - To ASSEMBLY Committee on WATER, PARKS AND WILDLIFE.

Bill No. Author	Title	IRWD Position	Summary/Effects	Status
			than certain amount of square feet of irrigated landscape. Requires an urban water supplier install dedicated landscape water meters on single-family residential service connections that are located in service area. Provides for water consumption data.	
<u>AB 1668</u> Friedman (D)	Water Conservation: Guidelines		Requires the State Water Resources Control Board to develop new water use targets as a part of a permanent framework for urban water agencies. Adopts water conservation guidelines that are consistent with a specified report issued in response to Executive Order B-37-16.	03/16/2017 - To ASSEMBLY Committee on WATER, PARKS AND WILDLIFE.
AB 1669 Friedman (D)	Urban Water Use Efficiency		Requires the State Water Resources Control Board to establish and adopt a process to increase urban water use efficiency through incremental urban water use efficiency standards regard to an urban water use efficiency standard to be achieved by the state. Requires the state board to review and consider updates to its urban water use efficiency standard every 5 years.	03/22/2017 - From ASSEMBLY Committee on WATER, PARKS AND WILDLIFE with author's amendments.;03/22/2017 - In ASSEMBLY. Read second time and amended. Re-referred to Committee on WATER, PARKS AND WILDLIFE.
<u>AB 1671</u> Caballero (D)	Backflow Prevention Assemblies		Require a certification program that is determined by the state board to demonstrate competency in cross-connection control and backflow prevention assembly testing to be approved for statewide certification unless approval is rescinded by the state board.	03/28/2017 - From ASSEMBLY Committee on ENVIRONMENTAL SAFETY AND TOXIC MATERIALS with author's amendments.;03/28/2017 - In ASSEMBLY. Read second time and amended. Re-referred to Committee on ENVIRONMENTAL SAFETY AND TOXIC MATERIALS.
AB 1673 Aguiar-Curry (D)	The California Water Plan		Makes technical, nonsubstantive changes to existing law which requires the Department of Water Resources to update every five years, the plan for the orderly and coordinated control,protection, conservation, development and use of the water resources of the state.	02/17/2017 - INTRODUCED.

Bill No. Author	Title	IRWD Position	Summary/Effects	Status
<u>SB 5</u> de Leon (D)	California Drought, Water, Parks, Climate		Enacts the California Drought, Water, Parks, Climate, Coastal Protection, and Outdoor Access For All Act of 2018. Authorizes the issuance of bonds in an amount of \$3,000,000,000 pursuant to the State General Obligation Bond Law to finance a drought, water, parks, climate, coastal protection, and outdoor access for all program.	03/28/2017 - In SENATE. Read second time and amended. Re-referred to Committee on APPROPRIATIONS.
<u>SB 24</u> Portantino (D)	Political Reform Act of 1974: Economic Interest		Amends the Political Reform Act which requires certain disclosures to include a statement indicating the fair market value of investments or interests in real property and the aggregate value of income received from each reportable source. Revises the dollar amounts associated with these ranges.	04/04/2017 - In SENATE. Read second time. To third reading.
<u>SB 49</u> de Leon (D)	Environmental and Workers Defense Act of 2017		Relates to the California Environmental, Public Health, and Workers Defense Act of 2017. Relates to clean air, drinking water, discharge of pollutants into the atmosphere and waters and endangered species. Prohibits state or local agencies from amending or revising their rules and regulations implementing these state laws to be less stringent than the baseline federal standards. Prohibits a state agency from amending rules to be less stringent in protection of worker rights and worker safety.	03/14/2017 - From SENATE Committee on NATURAL RESOURCES AND WATER: Do pass to Committee on ENVIRONMENTAL QUALITY.
<u>SB 62</u> Jackson (D)	Affordable Senior Housing Act of 2017		Establishes the Affordable Senior Housing Program within GO- Biz, for the purpose of guiding and serving as a catalyst for the development of affordable senior housing dwelling units. Requires the director of GO-Biz to undertake various actions in implementing the program, including establishing and implementing a process for identifying and convening public and private stakeholders and assisting participants in identifying locations and funding sources, obtaining permits, and other matters.	03/29/2017 - Re-referred to SENATE Committees on TRANSPORTATION AND HOUSING and BUSINESS, PROFESSIONS AND ECONOMIC DEVELOPMENT.
<u>SB 72</u> Mitchell (D)	Budget Act of 2017		Makes appropriations for the support of state government for the 2017-18 fiscal year.	01/11/2017 - To SENATE Committee on BUDGET AND FISCAL REVIEW.

Bill No. Author	Title	IRWD Position	Summary/Effects	Status
<u>SB 80</u> Wieckowski (D)	California Environmental Quality Act: Notices		Amends the California Environmental Quality Act. Requires a lead agency to post certain notices on the agency's Internet Web site and to offer to provide those notices by e-mail. Requires a county clerk to post notices regarding an environmental impact report or a negative declaration on the county's Internet Web site. Requires the filing of a notice in certain cases.	03/29/2017 - From SENATE Committee on ENVIRONMENTAL QUALITY: Do pass to Committee on APPROPRIATIONS.
<u>SB 146</u> Wilk (R)	Water Resources: Permit To Appropriate		Amends an existing law which prohibits the taking or possession of a fully protected fish, except as provided, and designates the unarmored threespine stickleback as a fully protected fish. Prohibits the issuance of a new permit to appropriate water from any river source or stream that has, or is reasonably suspected to have, a population of unarmored threespine stickleback.	03/28/2017 - In SENATE Committee on NATURAL RESOURCES AND WATER: Not heard.
SB 205 Governance and Finance Cmt	Local Government Omnibus Act of 2017		Requires an officer to take an oath following any election or appointment and before entering the duties of his or her office. Authorizes the County of Merced to enter into a lease, concession, or managerial contract involving a specified area of county property, by a four-fifths vote of the board of supervisors. Makes changes relating to the Committee on County Auditing Procedures, sexual harassment prevention training, certain appointments lists, and certain flood control facilities.	03/30/2017 - In SENATE. Read second time. To Consent Calendar.
SB 206 Governance and Finance Cmt	Validations		Enacts the First Validating Act of 2017, which validates the organization, boundaries, acts, proceedings, and bonds of the state and counties, cities, and specified districts, agencies, and entities.	03/23/2017 - In SENATE. Read third time, urgency clause adopted. Passed SENATE. *****To ASSEMBLY.
SB 207 Governance and Finance Cmt	Validations		Enacts the Second Validating Act of 2017, which validates the organization, boundaries, acts, proceedings, and bonds of the state and counties, cities, and specified districts, agencies, and entities.	03/23/2017 - In SENATE. Read third time, urgency clause adopted. Passed SENATE. *****To ASSEMBLY.
<u>SB 208</u>	Validations		Enacts the Third Validating Act of 2017, which validates the organization, boundaries, acts, proceedings, and bonds of the state and counties, cities, and specified districts, agencies, and entities.	03/23/2017 - In SENATE. Read third time. Passed SENATE. *****To ASSEMBLY.

Bill No. Author	Title	IRWD Position	Summary/Effects	Status
Governance and Finance Cmt				
<u>SB 210</u> Leyva (D)	Pupil Health: Drinking Water		Requires a school district that has drinking water fixtures with drinking water that does not meet the U.S. EPA drinking water standards for lead or any other contaminant to close access to those drinking water fixtures, to provide alternative drinking water sources and to notify specified persons if the school district is required to provide those alternative drinking water sources.	03/15/2017 - In SENATE. Read second time and amended. Re-referred to Committee on ENVIRONMENTAL QUALITY.
<u>SB 224</u> Jackson (D)	Environmental Quality Act: Baseline Conditions		Relates to the California Environmental Quality Act. Prohibits a lead agency, in determining the baseline physical conditions by which a lead agency determines whether a project has a significant effect on the environment, from considering the effects of certain actions on the environment.	02/16/2017 - To SENATE Committee on ENVIRONMENTAL QUALITY.
<u>SB 229</u> Wieckowski (D)	Accessory Dwelling Units		Authorizes an ordinance creating accessory dwelling units in single-family and multi-family residential zones to include more permissive maximums of increased floor area and total floor space. Prohibits a special district from considering an accessory dwelling unit a new residential use for purposes of calculating connection fees or capacity charges for utilities.	03/28/2017 - From SENATE Committee on TRANSPORTATION AND HOUSING: Do pass to Committee on GOVERNANCE AND FINANCE.
<u>SB 231</u> Hertzberg (D)	Local Government: Fees and Charges		Relates to a provision of the California Constitution that requires that assessments, fees, and charges be submitted to property owners for approval or rejection after the provision of written notice and the holding of a public hearing. Defines the term sewer for these purposes. Makes findings and declarations relating to the definition of the term sewer for these purposes.	02/16/2017 - To SENATE Committee on GOVERNANCE AND FINANCE.
<u>SB 252</u> Dodd (D)	Wells		Requires an applicant for a new well permit in a city or county overlying a critically overdrafted basin to comply with certain requirements as part of an application for a permit. Requires a city or county to make certain information included in the application	03/28/2017 - From SENATE Committee on NATURAL RESOURCES AND WATER: Do pass

Bill No. Author	Title	IRWD Position	Summary/Effects	Status
			publicly available. Provides for state funding for groundwater recharge or other water supply projects. Makes changes concerning actions alleging liability for interference with a well used primarily for domestic use.	to Committee on GOVERNANCE AND FINANCE.
<u>SB 372</u> Cannella (R)	San Joaquin River Exchange Contractors Groundwater		Creates the San Joaquin River Exchange Contractors Groundwater Sustainability Agency as the exclusive groundwater sustainability agency and successor agency. Establishes the initial boundaries of the agency and authorizes the agency's boundaries to be changed after a noticed public hearing.	03/30/2017 - In SENATE. Read second time and amended. Re-referred to Committee on APPROPRIATIONS.
<u>SB 423</u> Cannella (R)	Indemnity: Design Professionals		Amends an existing law which provides, with respect to certain contracts and amendments to contracts with a public agency for design professional services, that all provisions, clauses, covenants, and agreements contained in, collateral to, or affecting these contracts or amendments that purport to require the professional to defend the agency under an indemnity agreement are unenforceable, except for certain cases. Makes such provisions applicable to all design professional services.	03/29/2017 - Re-referred to SENATE Committee on JUDICIARY.
<u>SB 427</u> Leyva (D)	Public Water Systems: Lead User Service Lines		Requires a public water system to provide the timeline for replacement of known lead user service lines in use in its distribution system to the State Water Resources Board. Requires certain public water systems to provide related findings. Provides that if a specified compromise timeline is not developed within a certain number of days, a public water system must comply with a revised timeline. Authorizes the application and enforcement of these provisions under the Safe Drinking Water Act.	03/22/2017 - From SENATE Committee on ENVIRONMENTAL QUALITY with author's amendments.;03/22/2017 - In SENATE. Read second time and amended. Re- referred to Committee on ENVIRONMENTAL QUALITY.
<u>SB 450</u> Hertzberg (D)	Public Bodies: Bonds: Public Notice		Requires the governing body of a public body to obtain and disclose specified information regarding the issuance of bonds in a meeting open to the public. Requires the information to be obtained as a good faith estimate from an underwriter, financial advisor, or private lender or from a third party borrower, as specified, if the	03/22/2017 - From SENATE Committee on GOVERNANCE AND FINANCE with author's amendments.;03/22/2017 - In SENATE. Read second time and amended. Re-

Bill No. Author	Title	IRWD Position	Summary/Effects	Status
			public body issuing bonds is a conduit financing provider, as defined.	referred to Committee on GOVERNANCE AND FINANCE.
<u>SB 454</u> Moorlach (R)	Public Employees Health Benefits		Relates to the Public Employees' Medical and Hospital Care Act. Provides that, for state employees who are first employed and become members of the retirement system on or after a specified date, the employer contribution for annuitants shall be limited to a certain percent of the weighted average of the health benefit plan premiums for an active employee enrolled for self-alone. Makes other changes concerning employer contributions and prefunding of retiree health care.	03/02/2017 - To SENATE Committee on PUBLIC EMPLOYMENT AND RETIREMENT.
<u>SB 473</u> Hertzberg (D)	California Endangered Species Act		Amends the California Endangered Species Act to authorize the Department of Fish and Wildlife to develop certain programmatic incidental take permits. Makes changes concerning surface mining operations, agricultural activities, conservation easements, addition or removal of species from the endangered species list, and other matters.	03/28/2017 - From SENATE Committee on NATURAL RESOURCES AND WATER: Do pass to Committee on APPROPRIATIONS.
<u>SB 506</u> Nielsen (R)	Department of Fish and Wildlife: Lake or Streambed		Amends an existing law which prohibits an entity from diverting or obstructing the natural flow of, or substantially changing or using any material from the bed, channel, or bank of, any river, stream, or lake, or from depositing certain material where it may pass into any river, stream, or lake, without a specified notification, and entering into a lake or streambed alteration agreement to protect fish and wildlife resources. Limits the diversions and obstructions governed by these agreement requirements.	04/03/2017 - In SENATE. Read second time and amended. Re-referred to Committee on APPROPRIATIONS.
<u>SB 564</u> McGuire (D)	Water Bill Savings Act		Enacts the Water Bill Savings Act. Authorizes a joint powers authority to provide funding for a customer of a local agency or its publicly owned utility to acquire, install, or repair a water efficiency improvement on the customer's property served by the local agency or its publicly owned utility. Requires the customer to	03/02/2017 - To SENATE Committee on GOVERNANCE AND FINANCE.

Bill No. Author	Title	IRWD Position	Summary/Effects	Status
			repay the authority through an efficiency charge on the customer's water bill.	
<u>SB 580</u> Pan (D)	Water development projects: Sacramento-San Joaquin	12	Revises authorization for flood control projects along the American and Sacramento Rivers.	03/28/2017 - From SENATE Committee on NATURAL RESOURCES AND WATER: Do pass to Committee on APPROPRIATIONS.
<u>SB 623</u> Monning (D)	Safe and Affordable Drinking Water Fund		Establishes the Safe and Affordable Drinking Water Fund in the State Treasury and would provide that moneys in the fund are continuously appropriated to the Office of Sustainable Water Solutions. Requires the State Water Resources Control Board to administer the fund and expend moneys for grants, loans, contracts, or services to assist those without access to safe and affordable drinking water consistent with a fund implementation plan adopted annually by the board.	03/30/2017 - From SENATE Committee on ENVIRONMENTAL QUALITY with author's amendments.;03/30/2017 - In SENATE. Read second time and amended. Re- referred to Committee on ENVIRONMENTAL QUALITY.
<u>SB 634</u> Wilk (R)	Santa Clarita Valley Water District		Repeals the Castaic Lake Water Agency Law. Recognizes the Newhall County Water District and the Castaic Lake Water Agency into the Santa Clarita Valley Water District which prohibits the Castaic Lake Water Agency and the Newhall County Water District from operating as separate entities or exercising independent functions.	03/28/2017 - From SENATE Committee on NATURAL RESOURCES AND WATER: Do pass to Committee on GOVERNANCE AND FINANCE.
<u>SB 638</u> Leyva (D)	Heavy Duty Motor Vehicles		Requires the State Air Resource Board to adopt regulations that require owners or operators of heavy duty motor vehicles used for commercial purposes to perform regular inspections of their vehicles for compliance with emission standards of the State board. Requires a fleet of these vehicles to comply with the State boards emission standards in order for any vehicle of the fleet to be registered.	03/02/2017 - To SENATE Committees on TRANSPORTATION AND HOUSING and ENVIRONMENTAL QUALITY.
<u>SB 667</u> Atkins (D)	Riverine and Riparian Stewardship		Requires the Department of Water Resources to establish a program to implement watershed-based riverine and riparian stewardship improvements by providing technical and financial	03/09/2017 - To SENATE Committee on NATURAL RESOURCES AND WATER.

Bill No. Author	Title	IRWD Position	Summary/Effects	Status
			assistance in support of projects with certain benefits. Requires the program to support the purposes of and be coordinated with the Urban Stream Restoration Program, fish passage improvements, and other similar programs.	
<u>SB 686</u> Wilk (R)	Public Contracts: Claims Resolution		Requires a public entity to conduct a meet and confer conference within a specific period for the settlement of disputes.	03/09/2017 - To SENATE Committee on JUDICIARY.
<u>SB 740</u> Wiener (D)	Onsite Treated Water		Requires the State Water Resources Control Board to adopt regulations for a comprehensive risk-based framework to assist local jurisdictions in developing oversight and management of programs for onsite treatment of water for nonpotable use.	03/23/2017 - From SENATE Committee on ENVIRONMENTAL QUALITY with author's amendments.;03/23/2017 - In SENATE. Read second time and amended. Re- referred to Committee on ENVIRONMENTAL QUALITY.
<u>SB 748</u> Glazer (D)	Public Contracts		Amends an existing law which requires a state agency or department to follow specified rules regarding the negotiation of fees and execution of contracts for professional consulting services of a private architectural, engineering, land surveying, environmental, or construction project management firm. Requires certain negotiations to begin within a specified time period.	03/09/2017 - To SENATE Committee on GOVERNMENTAL ORGANIZATION.
<u>SB 771</u> de Leon (D)	California Environmental Quality Act		Relates to The California Environmental Quality Act. Establishes a continuing education requirement for employees of public agencies who have responsibility for overseeing compliance.	03/29/2017 - From SENATE Committee on ENVIRONMENTAL QUALITY: Do pass to Committee on APPROPRIATIONS.
<u>SB 778</u> Hertzberg (D)	Safe Drinking Water Fund		Creates the Safe Drinking Water Fund, and continuously appropriates moneys in the fund for the purposes of contracting with an administrator to provide administrative and managerial services to designated public water systems and ordering the designated public water system to accept the administrative and managerial services.	03/29/2017 - Re-referred to SENATE Committee on ENVIRONMENTAL QUALITY.

Bill No. Author	Title	IRWD Position	Summary/Effects	Status
<u>SB 780</u> Wiener (D)	Water Conservation in Landscaping Act		Requires the Department of Water Resources to develop watershed approach-focused landscaping policies and incentives, including an enhanced model water efficient landscape ordinance. Requires the Department of Water Resources to promote watershed approach- focused education and training for homeowners, contractors, certified community conservation corps, and other landscape professionals.	04/04/2017 - In SENATE. Read second time and amended. Re-referred to Committee on ENVIRONMENTAL QUALITY.
SCA 4 Hertzberg (D)	Water Conservation		Declares the intent of the Legislature to amend the California Constitution to provide a program that would ensure that affordable water is available to all Californians and to ensure that water conservation is given a permanent role in California's future.	02/16/2017 - To SENATE Committee on RULES.
HR 23 Valadao (R)	Drought Relief in the State of California		Provides drought relief in the State of California.	02/10/2017 - In HOUSE Committee on NATURAL RESOURCES: Referred to Subcommittee on WATER, POWER AND OCEANS.
HR 434 Denham (R)	Water Project Financing Program Pilot Project		Authorizes a pilot project for an innovative water project financing program.	02/07/2017 - In HOUSE Committee on NATURAL RESOURCES: Referred to Subcommittee on WATER, POWER AND OCEANS.
<u>HR 448</u> Huffman (D)	Conservation Subsidies Water Conservation Exclusion		Amends the Internal Revenue Code of 1986, expands the exclusion for certain conservation subsidies to include subsidies for water conservation or efficiency measures and storm water management measures.	01/11/2017 - INTRODUCED.;01/11/2017 - To HOUSE Committee on WAYS AND MEANS.

Exhibit "B"

2017 Legislative Update Report: Links to Bill Texts (as of April 14, 2017)

Bill Number/Version Date	Link to Bill Text
AB 869 (Rubio),	http://leginfo.legislature.ca.gov/faces/billNavClient.xhtml?bill
as amended	id=201720180AB869
AB 968 (Rubio),	http://leginfo.legislature.ca.gov/faces/billNavClient.xhtml?bill
as amended	id=201720180AB968
AB 1041 (Levine),	http://leginfo.legislature.ca.gov/faces/billNavClient.xhtml?bill
as introduced	id=201720180AB1041
AB 1323 (Weber),	http://leginfo.legislature.ca.gov/faces/billNavClient.xhtml?bill
as introduced	id=201720180AB1323
AB 1654 (Rubio),	http://leginfo.legislature.ca.gov/faces/billNavClient.xhtml?bill
as amended	id=201720180AB1654
AB 1668 (Friedman)	http://leginfo.legislature.ca.gov/faces/billNavClient.xhtml?bill
as introduced	id=201720180AB1667
AB 1669 (Friedman)	http://leginfo.legislature.ca.gov/faces/billNavClient.xhtml?bill
as amended	_id=201720180AB1669
SB 231 (Hertzberg),	http://leginfo.legislature.ca.gov/faces/billNavClient.xhtml?bill
as introduced	id=201720180SB231
SB 252 (Dodd),	http://leginfo.legislature.ca.gov/faces/billNavClient.xhtml?bill
as amended	id=201720180SB252

SB 623 (Monning),	http://leginfo.legislature.ca.gov/faces/billNavClient.xhtml?bill
as amended	id=201720180SB623
SB 778 (Hertzberg),	http://leginfo.legislature.ca.gov/faces/billNavClient.xhtml?bill
as amended	id=201720180SB778
SCA 4 (Hertzberg),	http://leginfo.legislature.ca.gov/faces/billNavClient.xhtml?bill
as introduced	id=201720180SCA4
Budget Trailer Bill: "Water Conservation as a California Way of Life"	http://www.dof.ca.gov/Budget/Trailer_Bill_Language/docum ents/810WaterConservationasaCaliforniaWayofLife.pdf

April 24, 2017 Prepared and submitted by: K. Burton Kub Approved by: Paul Cook

ACTION CALENDAR

OUT-OF-AREA SERVICE AGREEMENT WITH ORANGE COUNTY SANITATION DISTRICT FOR PORTIONS OF LAKE FOREST

SUMMARY:

An Out-of-Area Service Agreement with Orange County Sanitation District (OCSD) is required to allow sewage from two areas of IRWD's service area within the City of Lake Forest to be conveyed to Revenue Area 14 within OCSD's jurisdictional boundary. Staff recommends that the Board authorize the General Manager to execute the Out-of-Area Service Agreement with Orange County Sanitation District for portions of Lake forest, subject to non-substantive changes.

BACKGROUND:

OCSD maintains two separate Revenue Areas, the Consolidated Revenue Area (CRA) and Revenue Area 14 (RA14), to provide for segregated accounting of revenues and expenses. RA14 is entirely within IRWD's jurisdictional boundary, and within the boundary IRWD provides the local sewage collection and treatment service. IRWD delivers a portion of the sewage collected to OCSD's trunk sewer and treatment plant facilities for treatment and disposal, pursuant to the terms and conditions of agreements between IRWD and OCSD, as the successor to County Sanitation District No. 14 of Orange County (RA14 Agreements). RA14 encompasses the portion of IRWD's service area from which sewage flows are discharged either to IRWD's Michelson Water Recycling Plant (MWRP) or to OCSD's regional treatment facilities. Under the RA14 Agreements, IRWD is not allowed to convey sewage into OCSD's service area that may reach OCSD's facilities without OCSD's authorization.

Out-of-Area Service Agreement:

Portions of IRWD's service area within the City of Lake Forest have historically or were originally proposed to discharge sewage to IRWD's Los Alisos Water Recycling Plant (LAWRP) or Santa Margarita Water District's Chiquita Water Recycling Plant (CWRP), both within the jurisdictional boundary of the South Orange County Wastewater Authority (SOCWA).

Portola Hills: A portion of Portola Hills (Area 1) was historically served by a temporary IRWD lift station that pumped sewage to a gravity sewer owned by Trabuco Canyon Water District (TCWD) along El Toro Road through which sewage could flow to LAWRP or be pumped further by TCWD to CWRP. In 2013, IRWD constructed a new gravity sewer in Glenn Ranch Road and abandoned the temporary lift station serving Portola Hills. The new sewer in Glenn Ranch Road is tributary to the MWRP within OCSD's jurisdictional boundary.

Baker Ranch: A portion of Baker Ranch (Area 2), which is currently under construction, was originally proposed to be served by a lift station that would pump sewage from Alton Parkway to

Action Calendar: Out-of-Area Service Agreement with Orange County Sanitation District for Portions of Lake Forest April 24, 2017 Page 2

Bake Parkway where the sewage would flow by gravity to LAWRP. In 2012 when the extension of Alton Parkway was completed between Irvine Boulevard and Towne Centre Drive, IRWD revised its sewer master plan to eliminate the proposed lift station in favor of a gravity sewer in Alton Parkway. The sewer within Alton Parkway is tributary to the MWRP within OCSD's jurisdictional boundary.

The locations of Areas 1 and 2 are shown in the figure in Exhibit "A".

An Out-of-Area Service Agreement is required because Areas 1 and 2 are tributary to MWRP within OCSD's jurisdictional boundary. Staff coordinated with OCSD to develop an agreement that addresses the out-of-area sewage flows and the associated operation, maintenance and capital costs in the same manner as other RA14 flows per the RA14 Agreements. The Agreement has a term of three years from the date of execution during which OCSD and IRWD will seek annexation of the two areas into OCSD. IRWD will serve as the applicant to the Local Agency Formation Commission for the annexation.

The Agreement, attached as Exhibit "A", has been reviewed by both IRWD's and OCSD's legal counsels. OCSD will present the Agreement to its Board in April 2017. SOCWA has no objection to the proposed Agreement.

FISCAL IMPACTS:

The out-of-area sewage flows have been conveyed to the MWRP since 2012 and the operation and maintenance costs are already included in the FY 16-17 operating budget.

ENVIRONMENTAL COMPLIANCE:

This item is categorically exempt from CEQA (categorical exemption Class 20) as a project consisting of changes in organization of local agencies not changing the area in which existing powers are exercised, under the California Environmental Quality Act Code of Regulations, Title 14, Article 19, Section 15320.

COMMITTEE STATUS:

This item was reviewed by the Engineering and Operations Committee on April 18, 2017.

RECOMMENDATION:

THAT THE BOARD AUTHORIZE THE GENERAL MANAGER TO EXECUTE THE OUT-OF-AREA SERVICE AGREEMENT WITH ORANGE COUNTY SANITATION DISTRICT FOR THE CONVEYANCE OF SEWAGE IN TWO PORTIONS OF IRWD'S SERVICE AREA WITHIN THE CITY OF LAKE FOREST TO ORANGE COUNTY SANITATION DISTRICT'S JURISDICTIONAL BOUNDARY, SUBJECT TO NON-SUBSTANTIVE CHANGES.

LIST OF EXHIBITS:

Exhibit "A" - Out-of-Area Service Agreement with OCSD

EXHIBIT "A"

AGREEMENT RELATING TO IRVINE RANCH WATER DISTRICT LOS ALISOS AREA AND INCLUSION OF FLOWS IN REVENUE AREA 14 FLOW CALCULATIONS

THIS AGREEMENT is made and entered into, to be effective this ____ day of _____, 2017, by and between ORANGE COUNTY SANITATION DISTRICT, a County Sanitation District, hereinafter referred to as "OCSD," and IRVINE RANCH WATER DISTRICT, hereinafter referred to as "IRWD."

RECITALS

WHEREAS, OCSD is a duly organized County Sanitation District, existing pursuant to the County Sanitation District Act, California Health & Safety Code Sections 4700 et seq., providing for the ownership, operation, and maintenance of sewage collection, treatment, and disposal facilities; and

WHEREAS, IRWD is organized and existing pursuant to the California Water District Law, California Water Code Section 34000 et seq., and also owns, operates, and maintains sewage collection, treatment, recycling and disposal facilities pursuant to powers granted by such Law; and

WHEREAS, OCSD has established and maintains two (2) separate Revenue Areas, the Consolidated Revenue Area (CRA) and Revenue Area 14 (RA14), to provide for, among other things, segregated accounting of revenues and expenses; and

WHEREAS, RA14 is entirely within IRWD's jurisdictional boundaries, and within said boundaries IRWD provides local sewage collection service and delivers a portion of the sewage collected within IRWD's service area to OCSD's trunk sewer and treatment plant facilities for treatment and disposal, pursuant to the terms and conditions of those certain agreements between IRWD and OCSD, as the successor to County Sanitation District No. 14 of Orange County ("RA14 Agreements"); and

WHEREAS, the RA14 Agreements provide for IRWD's use and funding of capacity and ownership equity on the basis of OCSD's annual integration adjustment and Capital Outlay Revolving Fund ("CORF")-sharing formulas, utilizing flows generated within RA14; and

WHEREAS, RA14 encompasses the portions of IRWD's service area from which sewage flows are diverted to OCSD's regional treatment facilities or are capable of being discharged either to IRWD's Michelson Water Recycling Plant ("MWRP") or OCSD's regional treatment facilities, and through RA14 and OCSD trunk sewers, OCSD conveys to its regional treatment and disposal facilities the sewage flows from the portion of the IRWD service area that are in excess of the amount of sewage IRWD delivers to MWRP; and

WHEREAS, OCSD, in partnership with Orange County Water District, is engaged in the indirect potable reuse of sewage through the Ground Water Replenishment System, and the treated effluent tributary to the Ground Water Replenishment System, including all sewage and urban runoff diversions from RA14, is subject to advanced source control requirements to limit substances that would render the sewage unsuitable for subsequent indirect potable reuse; and

WHEREAS, IRWD is prohibited from bringing sewage into OCSD's service area that may reach OCSD's facilities, directly or indirectly, without OCSD authorization; and

WHEREAS, IRWD's service territory also includes areas that discharge sewage to IRWD's Los Alisos Water Recycling Plant ("LAWRP") and/or other treatment facilities, as depicted in Exhibit "A," attached hereto and incorporated herein by this reference (the "Los Alisos Area"); and

1213387.3

2

WHEREAS, IRWD currently is not authorized to discharge from LAWRP to MWRP via

the San Diego Creek Interceptor Sewer, since this flow originates from outside of OCSD's

service area; and

WHEREAS, more particularly, the Los Alisos Area includes the following subareas,

depicted in Exhibit "A," attached hereto and incorporated herein by this reference:

- Portion of Portola Hills ("Area 1") flows were delivered by a lift station to Santa Margarita Water District's Chiquita Water Recycling Plant. IRWD has removed the lift station and constructed a gravity sewer that conveys Area 1 flows to MWRP;
- Portion of Baker Ranch ("Area 2") when Area 2 is developed, flows from a portion of the area will be tributary to MWRP, and flows from the remainder will be tributary to LAWRP;
- The former Los Alisos Water District (LAWD) service area, consolidated with IRWD on December 31, 2000, with IRWD as the consolidated successor district, ("Area 3") – flows are tributary to LAWRP, but could also be delivered to MWRP with system modifications; and

WHEREAS, Areas 1, 2 and 3 of the Los Alisos Area are located outside of, but in close

proximity to, the jurisdictional boundary of OCSD, and to provide for discharge capability from

areas outside the OCSD boundary to RA14, an out-of-area service agreement is required between

IRWD and OCSD; and

WHEREAS, OCSD and IRWD intend to set forth the terms and conditions for an out-of-

area service agreement that will initially cover Areas 1 and 2 (referred to hereafter as the

"Included Area"); and

WHEREAS, IRWD does not intend to send sewage, treated sewage or solids from Area 3

to MWRP, or by extension to OCSD facilities at this time; and

WHEREAS, because the flows to RA14 from the Included Area, as measured through the

1213387.3

Main Street Flume as sewage or diverted solids, constitute flows that are tributary to MWRP, the Parties have determined that the formula adjustment of flows to highest-four-months, specified in the RA14 Agreements for purposes of calculating IRWD's annual integration adjustment and CORF-sharing allocation, shall be applicable to flows from the Included Area conveyed to the RA14 and OCSD regional collection, treatment and disposal facilities;

AGREEMENT

NOW, THEREFORE, in consideration of the mutual promises set forth herein, the parties hereto agree as follows:

<u>Section 1</u>: <u>Out of Area Service</u>. OCSD and IRWD agree that the Included Area shall receive out-of-area service from OCSD under the terms and conditions of this Agreement. At the effective date of this Agreement, the Included Area shall consist of Area 1 and Area 2 only. Area 3 is specifically excluded from this Agreement at this time and flows from Area 3 will not be allowed to be conveyed to RA14 or by extension to MWRP as these flows of sewage and sludge would be tributary to OCSD.

Section 2: Delivery to RA14 and OCSD. OCSD agrees to IRWD's connection of its sewage collection systems serving the Included Area to IRWD's trunk sewer system having the capability of delivering flows to RA14 and OCSD facilities for conveyance, treatment and disposal.

<u>Section 3</u>: <u>Addition of Included Areas Flows to RA14 Flows</u>. For purposes of determining the RA14 share of the OCSD CORF and operation and maintenance costs, RA14 will be charged for flows and/or solids delivered from the Included Area to OCSD's regional trunk sewer system in the same manner as for other RA14 flows measured at the Main Street Flume, pursuant to the RA14 Agreements. This flow information shall be displayed via the

4

A - 4

Monthly Gallonage Summary Report that is generated by OCSD.

<u>Section 4</u>: <u>Inclusion in RA14 Cost Sharing To Be In Lieu of OCSD Charges</u>. In consideration of the application of the funding obligations with respect to the Los Alisos Area flows as described in Section 2, no capital facilities charges, connection charges or other charges shall be owed to OCSD for the Included Area.

<u>Section 5:</u> <u>Industrial Waste Monitoring</u>. The parties agree that Area 1 and 2 shall, upon becoming an Included Area, be subject to the Memorandum of Understanding between County Sanitation District No. 14 of Orange County, California and Irvine Ranch Water District Governing Industrial Waste Program Administration, dated February 11, 1987. All Class 1, Class 2, Urban Runoff, and Special Purpose Dischargers shall obtain permits from OCSD per OCSD Ordinance 48, which may be amended from time to time. IRWD and OCSD shall bring the Included Area into permit compliance within 120 days of the effective date of this Agreement. All OCSD permit fees and charges shall be billed to IRWD as any RA14 permit would be billed. IRWD shall collect any user fees directly from customers.

Section 6: <u>Termination</u>. This agreement shall terminate three years after the effective date. This term will allow for the lawful conveyance of sewage from the Included Area while the Parties work to agree on a longer-term plan for the service provision to the Los Alisos Area. The Parties acknowledge their mutual intention that the longer-term plan will be implemented by seeking annexation of the Included Area to OCSD, along with OCSD's administrative inclusion of the Included Area in RA14. The Parties agree to work diligently and in good faith to pursue such actions as expeditiously as possible. IRWD agrees to serve as the applicant to the Local Agency Formation Commission for the annexation of the Included Area to OCSD.

Section 7: Entire Agreement. This instrument contains the entire agreement between

5

A - 5

the parties relating to the rights herein granted and the obligations herein assumed.

IN WITNESS WHEREOF, this Agreement has been executed in duplicate in the names of the respective Districts by their duly authorized officers, effective as of the day and year first above written.

ORANGE COUNTY SANITATION DISTRICT

By____

Chair, Board of Directors

By_____ Clerk of the Board

APPROVED AS TO FORM: BRADLEY R. HOGIN, DISTRICT COUNSEL

Ву_____

IRVINE RANCH WATER DISTRICT

Ву____

General Manager

By_____ Secretary

APPROVED AS TO FORM: BOWIE, ARNESON, WILES & GIANNONE

Ву_____



April 24, 2017 Prepared by: T. Lynch/J. Moeder/R. Mori Submitted by: K. Burton Approved by: Paul Cook .

ACTION CALENDAR

IRVINE LAKE PIPELINE NORTH CONVERSION RESERVOIR CONTRACT CHANGE ORDER

SUMMARY:

Pascal & Ludwig (P&L) is constructing the Irvine Lake Pipeline (ILP) North Conversion Reservoir that is approximately 15% complete. Staff recommends that the Board approve Contract Change Order No. 4 in the amount of \$351,014 for modified work hours and additional soils handling and disposal activities for the ILP North Conversion Reservoir project.

BACKGROUND:

As part of IRWD's strategic plan to increase recycled water usage and reduce reliance on imported water supplies, IRWD is converting a significant portion of the ILP from untreated water to recycled water. The ILP North Conversion Reservoir project includes construction of a 2.4 million gallon buried concrete reservoir, modifications at the Rattlesnake complex, and modifications at the Orchard Hills Strainer Facility. Construction of the ILP North Conversion Reservoir project began October 2016.

Contract Change Order No. 4:

Staff and P&L completed negotiations for Contract Change Order No. 4, attached as Exhibit "A", for modified work hours and additional soils handling and disposal activities at the Santiago Hills Reservoir site. The change order consists of two change requests described below.

Modified Work Hours: Per the Contract Documents, the contractor is allowed to start work at 7:00 a.m. Once the excavation activities began and the contractor began hauling soils from the reservoir site, traffic on Santiago Canyon Road was immediately impacted and became significantly congested. Staff quickly coordinated with the City of Orange to modify the start time of the hauling activities from 7:00 a.m. to 8:30 a.m., which immediately improved the traffic conditions. With the later start time, the contractor's workday was reduced by 1.5 hours which decreased the contractor's daily production level and increased the overall duration of the hauling activities. The cost associated with this item is \$83,970, and P&L is requesting that 10 additional calendar days be added to the contract time to account for the reduced daily working hours and extended duration of the hauling activities.

Additional Soils Handling and Disposal: The design for the reservoir included an estimate that a total quantity of 56,000 cubic yards of excess soil material would need to be exported from the reservoir site and disposed. The contractor has nearly completed the exporting operation and has determined that a total of 76,000 cubic yards of excess soil requires exporting, which includes material associated with removing a portion of the berm along Santiago Canyon Road, removal of unsuitable structural backfill, and removal of non-structural backfill to provide adequate space

Action Calendar: ILP North Conversion Reservoir Contract Change Order April 24, 2017 Page 2

to construct the reservoir. Below is a summary of the three major contributors to the additional disposal quantity.

- Staff directed the contractor to remove a portion of the existing berm along the site frontage to reduce the overall amount of excavation work that the future pipeline contractor would be required to perform during construction of the reservoir inlet and outlet pipelines. This berm was initially intended to be removed during the Irvine Company's road widening project, but since that project has been delayed, staff determined that it would be more cost effective for the reservoir contractor to perform the berm removal rather than the pipeline contractor.
- The original 56,000 cubic yard estimate was based on the engineer's determination that a portion of the excavated soils would be suitable for reuse as structural and non-structural backfill for the reservoir. As the excavation progressed, geotechnical testing of the excavated soils identified that the onsite soils were unsuitable for reuse as structural backfill and therefore required exporting for disposal.
- The geotechnical testing also identified that the onsite material could be used for nonstructural backfill. Although the onsite material met non-structural backfill requirements and could be reused, the contractor and staff examined various options for staging the material onsite and determined that due to the site constraints, the contractor would need to export and dispose of the non-structural backfill to provide adequate space to construct the reservoir.

As a result of the above items, the contractor removed an additional 20,000 cubic yards of material beyond what was originally identified in the Contract Documents. The cost associated with this work is \$267,044, and P&L is requesting that 10 additional calendar days be added to the contract time to account for the time needed to complete the additional work. Soils handling and disposal was identified as a unit price item in the bid form, and staff confirmed that the submitted cost is based on the unit price included in the original bid.

Staff reviewed the change order and recommends approval of Contract Change Order No. 4 in the amount of \$351,014 and for 20 additional calendar days. A summary of change orders to date is provided as Exhibit "B".

FISCAL IMPACTS:

Project 05407 is included in the FY 2016-17 Capital Budget. The existing budget is sufficient to fund the contract change order.

The ILP North Conversion Project, which includes the reservoir and associated off-site pipelines, is receiving grant funding from the United States Department of Bureau of Reclamation (USBR) and the State Water Resources Control Board. The USBR funding, in the amount of \$300,000, is being provided through the Drought Resiliency Grant program with 75 percent IRWD matching requirements. The State Board is providing Proposition 1 Recycled Water Program grand funds,

Action Calendar: ILP North Conversion Reservoir Contract Change Order April 24, 2017 Page 3

which will contribute up to a 35 percent match on eligible construction costs up to a maximum of \$29,510,300 in project costs.

ENVIRONMENTAL COMPLIANCE:

This project is subject to the California Environmental Quality Act (CEQA) and in conformance with California Code of Regulations Title 14, Chapter 3, Article 6, a Notice of Intent to adopt a Mitigated Negative Declaration was filed with the County of Orange on November 3, 2015. Pursuant to State Guideline § 15073, the Initial Study/Mitigated Negative Declaration (IS/MND) was made available for public review for a period of 30 days from November 4, 2015 through December 3, 2015. The IS/MND was adopted by IRWD Board of Directors at its January 11, 2016 meeting. A Notice of Determination was filed with the Orange County Clerk/Recorder and the CA State Clearinghouse on January 12, 2016.

COMMITTEE STATUS:

This item was reviewed by the Engineering and Operations Committee on April 18, 2017.

RECOMMENDATION:

THAT THE BOARD APPROVE CONTRACT CHANGE ORDER NO. 4 IN THE AMOUNT OF \$351,014 AND AN ADDITIONAL 20 CONTRACT DAYS WITH PASCAL & LUDWIG FOR THE ILP NORTH CONVERSION RESERVOIR, PROJECT 05407.

LIST OF EXHIBITS:

Exhibit "A" – Contract Change Order No. 4 Exhibit "B" – Contract Change Order Summary Log

EXHIBIT "A"

CONTRACT CHANGE ORDER

	1	1
1	1	V.
6	1	/
		~

Irvine Ranch Water District 15600 Sand Canyon Avenue P.O. Box 57000 Irvine, CA 92619-7000 (949) 453-5300

C.O .	No.	04
	Final	

Project No.

05407

ILP N. Conversion Santiago Hills Zone C+ Reservoir

Project Title		Date: 3/3	1/2017
THE FOLLOWING CHANGE TO CONTRACT, DRAWINGS AND SPECIFICATIONS IS PROPOSED.	\$ ADDITIONS	\$ DELETIONS	DAYS <u>+</u>
 Change Request 09 - City of Orange Modified Work Hours. This change request includes impacts associated with the City imposed modified work hours in the City's encroachment permit. Change Request 13 - Additional Handling and Disposal. This change 	\$ 83,970.00	s -	10
request includes disposing of an additional 20,000 cubic yards of material at the unit rate of \$11.11/cy plus the \$2.11/cy processing fee.	\$ 267,044.00	\$-	10
Note: With the execution of this contract change order, the revised contract completion date is 10/2/2018.			
TOTAL	\$ 351,014.00	\$ -	20
the second s			DAYS±

1. NET AMOUNT THIS CHANGE ORDER	=	\$ 351,014.00	20
2. ORIGINAL CONTRACT AMOUNT	=	\$ 9,038,010.00	690
3. TOTAL PREVIOUS CHANGE ORDER(S)	=	\$ 42,527.00	73
4. TOTAL BEFORE THIS CHANGE ORDER (2+3)	=	\$ 9,080,537.00	763
5. PROPOSED REVISED CONTRACT AMOUNT TO DATE (1+4)	=	\$ 9,431,551.00	783

We hereby agree to make the above change subject to the terms of this change order for the sum of:

Three Hundred Fifty One Thousand Fourteen and 0/100

y One Thousand Fourteen a	nd 0/100	Dollars
7 Pasca	1 & Ludwia	Aut. Fland
Contractor)	By
GNATURE	DATE	APPROVAL LEVEL REQUIRED
Journanner gulting Engineer	4/6/17 Date 04/06/17	Department Director Approval Required Executive Director Approval Required General Manager Approval Required
But	Date 4/10/17	Board Approval Required
ngineering & Water Quality	Date	
1 1 1 1	Date	Purchase Order No.
	Z Pasca Contractor GNATURE Julting Engineer	Contractor GNATURE DATE Jack 4/6/17 Julting Engineer Date Jack 04/06/17 Date 4/10/17 Date 4/10/17

NOTE: The documents supporting this Change Order, including any drawings and estimates of cost, if required are attached hereto and made a part hereof. This Change Order shall not be considered as such until it has been signed by the Owner and the Contractor. Upon final approval, distribution of copies will be made as required. The parties mutually agree the pricing set forth in this Change Order are complete and fair compensation for the entirety of the work authorized under this Change Order and that no additional compensation is warranted nor shall it be allowed.

CHANGES: All workmanship and materials called for by this Change Order shall be fully in accord with the original Contract Documents insofar as the same may be applied without conflict to the conditions set forth by this Change Order. The time for completing the contract will not be extended unless expressly provided for in this Change Order.

EXHIBIT "B"

ILP N. Conversion Santiago Hills Zone C+ Reservoir Project PR 5407 Construction Change Order Summary

Date: April 6, 2017 Contractor: Pascal & Ludwig Design Engineer: Kleinfelder

				Contract Amount						Original Completion Date:			
			-			Origina	I Contract Amount:	\$9,038,010.00		Or	iginal Days:	690	7/1/2018
Change Order No.	Description	Category	Change Order Line Item Amount	Change Order Amount	Previous Change Orders	Cumulative Total of Change Orders		Revised Contract Amount	Change Order Days	Previous Change Order Days	Cum Change Order Days	Revised Total Contract Days	Revised Completion Date
1	Approved by Executive Director of Eng and WQ Approved on November 22, 2016 <u>CR-1</u> : Addition of 4-inch water line at Santiago Canyon Reservoir Site <u>CR-2</u> : Modifications of fencing along Santiago Canyon Road <u>CR-3</u> : Modifications to the strainer backwash pumps <u>CR-4</u> : Modifications to the fencing plan at the Santiago Canyon Hills Reservoir Site	B D D C	\$10,628 00 \$818.00 \$1,491.00 \$7,159.00	\$ 20,846.00	\$ -	\$ 20,846.00	0.23%	\$9,058,856.00	c	0	0	690	7/1/2018
2	<u>CR-5</u> : Addition of a project sign at the Irvine Company disposal site Approved by Executive Director of Eng and WQ Approved on March 28, 2017 <u>CR-6</u> : Additional potholing at Rattlesnake Complex <u>CR-7</u> : Addition of mulch at Rattlesnake Complex <u>CR-8</u> : Modification to the stainless steel tapping sleeve <u>CR-10</u> : Addition of Proposition 1 Funding Agreement requirements <u>CR-11</u> : Addition of remote control station on 30-inch ball valve <u>CR-12</u> : Time extension request for weather delays	C B C A C D B	\$750.00 \$3,283.00 \$2,065.00 \$12,605.00 \$0.00 \$3,728.00 \$0.00	\$21,681.00	\$ 20,846.00		0.47%	\$9,080,537 00	48		48		
3	Approved by Executive Director of Eng and WQ Approved on March 31, 2017 <u>CR-15</u> : Additional time for delay in disposal site availability	в		\$0 00	\$ 42,527 00	\$ 42,527 00	0 47%	\$9,080,537 00	2:		73	763	9/12/201
4	Approved by Board Approved on <u>CR-9</u> : City of Orange modified work hours <u>CR-13</u> : Additional handling and disposal	C B	\$83,970 00 \$267,044 00	\$351,014 00	\$ 42,527 00	\$ 393,541.00	4.35%	\$9,431,551 00	20 10 10	73	93	783	10/2/201

Category	Total Amount	Contract
A - Owner Directed Change	\$12,605.00	0.14%
B - Differing/Unknown Condition	\$280,955.00	3.11%
C - External Agency, Regulatory, and/or Permit Required Change	\$93,944.00	1.04%
D - Design Oversight	\$6,037.00	0.07%
E - Design Error	\$0.00	0.00%
Total Change Order Amount $(A + B + C + D + E)$	\$393,541.00	4.35%

April 24, 2017 Prepared by: H. Cho/M. Cortez Submitted by: K. Burton Approved by: Paul Cook A. Cort.

ACTION CALENDAR

DYER ROAD WELLFIELD SURGE TANKS BUDGET INCREASE, CONSTRUCTION AWARD AND CONSULTANT SELECTION

SUMMARY:

The Dyer Road Wellfield (DRWF) Surge Tanks project will replace the existing surge tanks at Well 11 and Well 15 that are corroding and will install new surge tanks at Well 5 and Well 7 to provide protection against pressure surges in the Zone 1 system. Staff recommends that the Board:

- Authorize a budget increase for Project 05473 in the amount of \$2,412,900, from \$1,213,300 to \$3,626,200, and a budget increase for Project 06165 in the amount of \$721,900 from \$528,600 to \$1,250,500;
- Authorize the General Manager to execute a construction contract with Pascal & Ludwig in the amount of \$3,693,000 for the DRWF Surge Tanks; and
- Authorize the General Manager to execute a Professional Services Agreement with Tetra Tech for construction phase services in the amount of \$126,000 for the DRWF Surge Tanks.

BACKGROUND:

The DRWF was constructed in the 1990s as a domestic water source for IRWD and consists of 18 wells located in Santa Ana. The wells were constructed with surge tanks located underground at Well 11 and Well 15 and aboveground at Well 13 to protect against pressure surges. The surge tanks at Well 11 and Well 15 are mostly buried with one end located in a vault that includes a tank manway. Inspection of the surge tank walls in the vaults at Well 11 and Well 15 indicate that the walls of both surge tanks are thinning from corrosion and are near the end of their useful lives. As part of the investigation into their replacement, Flow Science was retained to complete a comprehensive surge analysis of the entire DRWF Zone 1 system including the Well 21/22 Treatment Plant. Flow Science recommended new surge tanks at Well 5, Well 7, and Well 16 that have room for the proposed surge tanks in addition to replacing the two existing surge tanks at Well 11 and Well 15.

The DRWF Surge Tanks project will replace the existing surge tanks at Well 11 and Well 15 and install new surge tanks at Well 5 and Well 7. The four well sites are shown in Exhibit "A". The surge tank at Well 16 is currently being built as part of the Initial Disinfection Facility (IDF) Sodium Hypochlorite Storage and Feed System project since Well 16 and IDF are located on the same site.

Tetra Tech was retained to provide design plans and project manual to replace the surge tanks at Wells 11 and 15 and to construct new surge tanks at Wells 5 and 7. To eliminate tank corrosion, the tanks are designed so they are not directly buried in the ground. At Well 11, the surge tank will be constructed in a recessed pit 12 feet below ground surface similar to the surge tank at OPA

Action Calendar: Dyer Road Wellfield Surge Tanks Budget Increase, Construction Award and Consultant Selection April 24, 2017 Page 2

Well 1. At Well 15, the surge tank will be constructed in an underground vault due to the lack space at the site. The surge tanks at Wells 5 and 7 will be constructed aboveground. Tetra Tech completed the design in March 2017.

Construction Award:

The project was advertised for construction bidding on March 20, 2017 to a select bidders list of 17 mechanical contractors. The bid opening occurred on April 18, 2017, and four contractors submitted bids. The apparent low bidder is Pascal & Ludwig with a bid of \$3,693,000; the engineer's estimate was \$5,500,000. The low bid represents the true construction cost as the top three contractor bids were within a range of \$70,000 as shown in the bid summary in Exhibit "B". The engineer's estimate was high as the estimate included higher costs for the procurement and installation of the surge tank at all four sites. Additionally, the engineer's estimate included higher unit costs for the programmable logic control units at the four sites as compared to the low bid.

Consultant Selection for Construction Phase Services:

Staff solicited a proposal from Tetra Tech for construction phase engineering services; Tetra Tech's proposal is in the amount of \$126,000 as shown in Exhibit "C". Staff reviewed the proposal and found it in line with proposal amounts for other projects with similar scopes of work, e.g. the OPA Well 1 Project construction bid was \$5,341,000 and the construction phase services contract with URS Corporation was \$156,900. Since Tetra Tech completed the design and is most familiar with the project, staff recommends awarding a Professional Services Agreement to Tetra Tech for construction phase services.

FISCAL IMPACTS:

The cost for the DRWF Surge Tanks Project is split between Projects 05473 and 06165. The replacement of the surge tanks at Well 11 and Well 15 will be funded by Project 05473, and the construction of the new surge tanks at Well 5 and Well 7 will be funded by Project 06165. Projects 05473 and 06165 are included in the FY 2016-17 Capital Budget. Budget increases are required to fund the construction and construction phase services for the project as shown in the table below.

Project	Current Budget	Addition	Total
No.	_	<reduction></reduction>	Budget
05473	\$1,213,300	\$2,412,900	\$3,626,200
06165	\$528,600	\$721,900	\$1,250,500
Total	\$1,741,900	\$3,134,800	\$4,876,700

ENVIRONMENTAL COMPLIANCE:

This activity is categorically exempt from the California Environmental Quality Act (CEQA) as authorized under the California Code of Regulations, Title 14, Chapter 3, Section 15301 (b) which provides exclusion for minor alteration of public facilities; Section 15302 which provides

Action Calendar: Dyer Road Wellfield Surge Tanks Budget Increase, Construction Award and Consultant Selection April 24, 2017 Page 3

for replacement or reconstruction of existing structures and facilities where the new structure will be located on the same site as the structure replaced and will have substantially the same purpose; and Section 15303 which consists of exclusion for minor alteration of public facilities such as water and other utility extensions. A Notice of Exemption was filed with the Orange County Clerk-Recorder on May 25, 2016.

COMMITTEE STATUS:

Construction awards are not routinely taken to Committee prior to submittal to the Board. The selection of Tetra Tech to provide construction phase services was reviewed by the Engineering and Operations Committee on April 18, 2017.

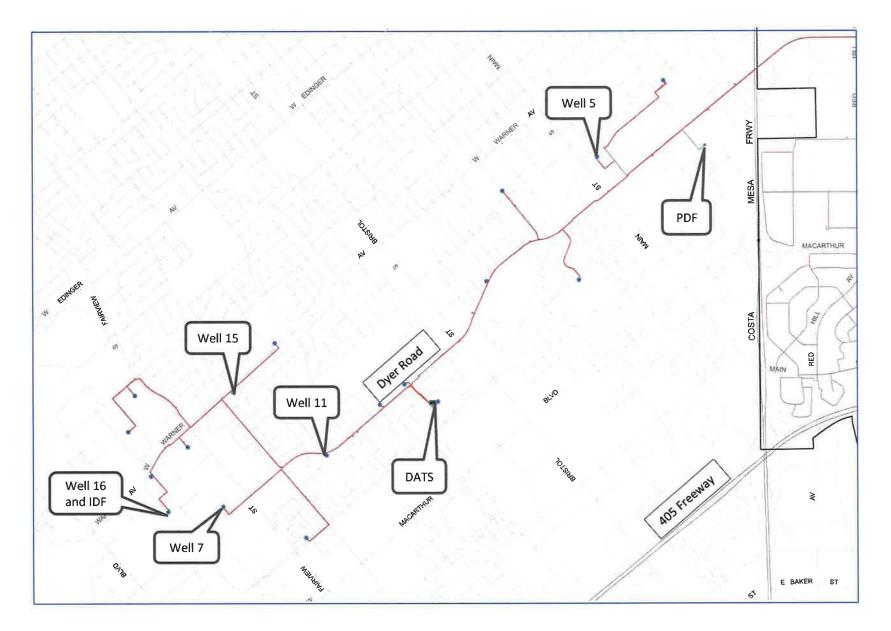
RECOMMENDATION:

THAT THE BOARD AUTHORIZE A BUDGET INCREASE IN THE AMOUNT OF \$2,412,900, FROM \$1,213,300 TO \$3,626,200, FOR PROJECT 05473 AND A BUDGET INCREASE IN THE AMOUNT OF \$721,900, FROM \$528,600 TO \$1,250,500 FOR PROJECT 06165; AUTHORIZE THE GENERAL MANAGER TO EXECUTE A CONSTRUCTION CONTRACT IN THE AMOUNT OF \$3,693,000 WITH PASCAL & LUDWIG; AND AUTHORIZE THE GENERAL MANAGER TO EXECUTE A PROFESSIONAL SERVICES AGREEMENT WITH TETRA TECH FOR CONSTRUCTION PHASE SERVICES IN THE AMOUNT OF \$126,000 FOR THE DYER ROAD WELLFIELD SURGE TANKS, PROJECTS 05473 AND 06165.

LIST OF EXHIBITS:

Exhibit "A" – Site Location Map Exhibit "B" – Bid Summary Exhibit "C" – Tetra Tech Proposal

EXHIBIT "A" DRWF Surge Tank Project



lrvine Ranch Water District Bid Summary For Dyer Road Well Field Surge Tanks PR 05473 AND 06165, Code 6885

						1	-		2		3	DC Faster	4 Comparation	
				Engineer's E	stimate	Pascal & Ludwig Constructors Ontario, CA		Norman A. Olsson Construction, Inc. Orange, CA				RC Foster Corporation Corona, CA		
								and the second se		Unit	is, CA Total	Unit	Total	
Item	Description			Unit	Total	Unit Price	Total Amount	Unit Price	Total Amount	Price	Amount	Price	Amount	
No		Qty	Unit	Price	Amount	Price	Amount	Price	Amount	File	Amount	The	Autount	
ENERA	L ITEMS OF WORK		a.1	8(0.000	5340 000 I	\$26,000.00	\$104,000 00	\$37,500,00	\$150,000 00	\$37,500.00	\$150,000 00	\$5,000 00	\$20,000.00	
1	Mobilization, demobilization and cleanup at each well site		EA	\$60,000	\$240,000								\$27,000.00	
2	Traffic Control		LS	\$10,000	\$10,000	\$53,000 00	\$53,000.00	\$10,000 00	\$10,000.00	\$14,300 00	\$14,300.00	\$27,000.00	\$27,000.00	
3	Start-up testing and training		LS	\$25,000	\$25,000	\$27,000.00	\$27,000.00	\$1,000.00	\$1,000.00	\$10,900.00	\$10,900 00	\$4,000 00	\$1,500.00	
4	Prepare Operations and Maintenance manuals		LS	\$5,000	\$5,000	\$500.00	\$500.00	\$1,000 00	\$1,000.00	\$3,300.00	\$3,300.00	\$1,500.00 \$1,500.00	\$1,500.00	
5	Prepare Record Drawings		LS	\$10,000	\$10,000	\$500.00	\$500.00	\$1,000.00	\$1,000.00	\$900.00	\$900.00	\$1,300.00	\$1,500.00	
6	Furnish and install Erosion Control Measures		LS	\$20,000	\$20,000	\$37,000 00	\$37,000 00	\$1,000,00	\$1,000 00	\$8,700.00	\$8,700.00		,	
7	Project Dewatering: Procure and conform to NPDES permit	1	LS	\$155,000	\$155,000	\$114,000.00	\$114,000 00	\$52,000.00	\$52,000.00	\$73,400 00	\$73,400 00	\$250,000 00	\$250,000 00	
VELL 1												-	-	
8	Perform demolition of existing surge tank, piping, valve, structure and SCE transformer pad	1	LS	\$65,000	\$65,000	\$123,000.00	\$123,000.00	\$90,000.00	\$90,000.00	\$32,700.00	\$32,700 00	\$75,000.00	\$75,000 00	
9	Furnish and install surge tank recessed foundation structure	1	LS	\$330,000	\$330,000	\$243,000 00	\$243,000.00	\$500,000 00	\$500,000.00	\$493,600,00	\$493,600 00	\$400,000.00	\$400,000 00	
10	Furnish and install surge tank	1	LS	\$890,000	\$890,000	\$257,000.00	\$257,000.00	\$300,000.00	\$300,000.00	\$194,400.00	\$194,400.00	\$320,000.00	\$320,000.00	
11	Furnish and install above-ground mechanical piping, valves and appurtenances		LS	\$30,000	\$30,000	\$22,000.00	\$22,000 00	\$30,000.00	\$30,000.00	\$45,000.00	\$45,000 00	\$70,000 00	\$70,000.00	
12	Furnish and install buried piping and appurtenances	1	LS	\$55,000	\$55,000	\$20,000 00	\$20,000 00	\$20,000.00	\$20,000.00	\$6,600.00	\$6,600.00	\$50,000.00	\$50,000.00	
12	Furnish and install building improvements		LS	\$10,000	\$10,000	\$193,000.00	\$193,000.00	\$5,000.00	\$5,000.00	\$3,000.00	\$3,000.00	\$31,000.00	\$31,000.00	
13	Furnish and install site improvements		LS	\$130,000	\$130,000	\$151,000.00	\$151,000.00	\$140,000 00	\$140,000.00	\$125,000.00	\$125,000.00	\$135,000.00	\$135,000.00	
14	Furnish and install connection to existing 24-inch pipeline		LS	\$10,000	\$10,000	\$39,000 00	\$39,000 00	\$60,000.00	\$60,000 00	\$44,600.00	\$44,600.00	\$15,000.00	\$15,000,00	
16	Furnish and install electrical and instrumentation equipment and facilities	1	LS	\$250,000	\$250,000	\$109,000 00	\$109,000 00	\$121,000 00	\$121,000,00	\$108,400.00	\$108,400.00	\$145,000.00	\$145,000.00	
17	Sheeting, Shoring and Bracing	1	LS	\$250,000	\$250,000	\$240,000.00	\$240,000 00	\$500,000.00	\$500,000 00	\$333,100.00	\$333,100.00	\$335,000.00	\$335,000 00	
WELL 1			201											
18	Perform demolition of existing surge tank, piping, valve and structure	1	LS	\$60,000	\$60,000	\$98,000.00	\$98,000.00	\$50,000_00	\$50,000.00	\$26,600.00	\$26,600,00	\$46,000.00	\$46,000.00	
19	Furnish and install surge tank vault sturcture	1	LS	\$460,000	\$460,000	\$324,000.00	\$324,000 00	\$365,000.00	\$365,000.00	\$457,200 00	\$457,200,00	\$445,000.00	\$445,000.00	
20	Furnish and install surge tank		LS	\$510,000	\$510,000	\$186,000.00	\$186,000.00	\$160,000.00	\$160,000 00	\$135,800.00	\$135,800.00	\$195,000,00	\$195,000.00	
20	Furnish and install above-ground mechanical piping, valves and appurtenances		LS	\$25,000	\$25,000	\$12,000 00	\$12,000.00	\$25,000.00	\$25,000 00	\$33,900.00	\$33,900.00	\$44,000.00	\$44,000.00	
22	Furnish and install buried piping and appurtenances	1	LS	\$35,000	\$35,000	\$57,000.00	\$57,000.00	\$35,000.00	\$35,000,00	\$10,100.00	\$10,100.00	\$26,000.00	\$26,000 00	
22 23	Furnish and install building improvements	1	LS	\$10,000	\$10,000	\$64,000.00	\$64,000 00	\$5,000.00	\$5,000.00	\$3,000.00	\$3,000.00	\$31,000.00	\$31,000 00	
23	Furnish and install site improvements	-	LS	\$55,000	\$55,000	\$60,000.00	\$60,000 00	\$55,000.00	\$55,000.00	\$37,500.00	\$37,500 00	\$76,000.00	\$76,000 00	
24	Furnish and install connection to existing 12-inch pipeline	-	LS	\$10,000	\$10,000	\$14,000.00	\$14,000 00	\$45,000 00	\$45,000 00	\$26,700.00	\$26,700 00	\$27,000 00	\$27,000 00	
26	Furnish and install electrical and instrumentation equipment and facilities	1	LS	\$180,000	\$180,000	\$103,000.00	\$103,000 00	\$90,000.00	\$90,000 00	\$95,000.00	\$95,000 00	\$116,000 00	\$116,000 00	
27	Sheeting, Shoring and Bracing	1	LS	\$290,000	\$290,000	\$172,000.00	\$172,000.00	\$185,000.00	\$185,000 00	\$334,700.00	\$334,700 00	\$335,000.00	\$335,000.00	
WELL 7														
28	Furnish and install surge tank foundation		LS	\$30,000	\$30,000	\$26,000.00	\$26,000.00		\$30,000.00		\$15,400.00	and the second s	\$27,000.00	
29	Furnish and install surge tank		LS	\$450,000	\$450,000	\$180,000.00	\$180,000 00		\$170,000 00		\$311,400.00	and the second	\$155,000.00	
30	Furnish and install above-ground mechanical piping, valves and appurtenances	-	LS	\$20,000	\$20,000	\$18,000.00	\$18,000.00	\$40,000.00	\$40,000 00		\$61,600.00	\$70,000 00	\$70,000 00	
31	Furnish and install buried piping, valves and appurtenances	1	I LS	\$40,000	\$40,000	\$45,000.00	\$45,000 00	\$40,000.00	\$40,000 00	\$4,000 00	\$4,000.00	\$100,000 00	\$100,000.00	

Irvine Ranch Water District Bid Summary For Dyer Road Well Field Surge Tanks PR 05473 AND 06165, Code 6885

							1		2		3		4
			-	Engineer's	Estimate	Pascal & Ludy	vig Constructors	Norman A. Ols	son Construction, Inc.	Pacific Hydro	tech Corporation	RC Foste	r Corporation
				Engineer	Engliteer o Estimate		Ontario, CA		Orange, CA		ris, CA	Corona, CA	
Item				Unit	Total	Unit	Total	Unit	Total	Unit	Total	Unit	Total
No	Description	Qty I	Jnit	Price	Amount	Price	Amount	Price	Amount	Price	Amount	Price	Amount
32	Furnish and install site improvements	1	151	\$30,000	\$30,000	\$74,000 00	\$74,000.00	\$45,000.00	\$45,000 00	\$35,300.00	\$35,300.00	\$45,000.00	\$45,000.00
33	Furnish and install connection to existing 12-inch	i		\$10,000	\$10,000	\$11,000.00	\$11,000.00	\$30,000.00	\$30,000 00	\$34,600.00	\$34,600.00	\$15,000.00	\$15,000 00
55	pipeline		20	,									
34	Furnish and install electrical and instrumentation	1	LS	\$175,000	\$175,000	\$69,000 00	\$69,000.00	\$70,000.00	\$70,000.00	\$71,400.00	\$71,400 00	\$76,000 00	\$76,000.00
21	equipment and facilities										1 million 1		
ELL 5		-	-										
35	Perform demolition of existing fence and drain line	1	LS	\$10,000	\$10,000	\$49,000.00	\$49,000 00	\$6,000 00	\$6,000.00	\$8,700.00	\$8,700_00	\$10,000_00	\$10,000 00
36	Furnish and install surge tank foundation		LS	\$30,000	\$30,000	\$25,000.00	\$25,000.00	\$21,000.00	\$21,000 00	\$13,100.00	\$13,100 00	\$10,000.00	\$10,000 00
37	Furnish and install surge tank		LS	\$320,000	\$320,000	\$150,000.00	\$150,000.00	\$120,000.00	\$120,000 00	\$203,900.00	\$203,900 00	\$200,000.00	\$200,000 00
38	Furnish and install above-ground mechanical piping,	1		\$20,000	\$20,000	\$19,000.00	\$19,000.00	\$22,000.00	\$22,000.00	\$65,100.00	\$65,100.00	\$45,000.00	\$45,000_00
50	valves and appurtenances	1											
39	Furnish and install buried piping, valves and	1	LS	\$35,000	\$35,000	\$42,000 00	\$42,000.00	\$45,000 00	\$45,000 00	\$12,500.00	\$12,500.00	\$15,000.00	\$15,000 00
	appurtenances		_										
40	Furnish and install site improvements	1	LS	\$25,000	\$25,000	\$74,000.00	\$74,000 00	\$25,000.00	\$25,000 00	\$15,900.00	\$15,900.00	\$10,000.00	\$10,000 00
41	Furnish and install connection to existing 16-inch	1		\$10,000	\$10,000	\$13,000.00	\$13,000 00	\$35,000.00	\$35,000.00	\$28,500.00	\$28,500.00	\$10,000.00	\$10,000 00
	pipeline												
42	Furnish and install electrical and instrumentation	1	LS	\$175,000	\$175,000	\$75,000.00	\$75,000.00	\$65,000.00	\$65,000.00	\$72,300.00	\$72,300,00	\$75,000.00	\$75,000.00
	equipment and facilities					1					and a local product	A	
	Subtotal				\$5,500,000.00	N	\$3,693,000.00		\$3,761,000.00		\$3,762,100.00		\$4,088,000.00
	Adjustment (+ or -)				and the second second second								
	TOTAL AMOUNT OF BID			1	\$5,500,000.00	· · · · · · · ·	\$3,693,000.00		\$3,761,000.00		\$3,762,100,00		\$4,088,000.00
				Iter	<u>n</u>	Manuf	acturers:		ufacturers:	Manu	ufacturers:		facturers:
				Surge Tank		Pressure	Vessel Tech	Pressure V	essel Technologies		Сгитр		Engineering
			1.1	Air Compressor		Ingen	sol Rand	Ing	ersoll-Rand		rsoll Rand		rsoll-Rand
				Butterfly Valves (EPI	DM)	F	ratt		Dezurik	(Crispin		Crispin
				Control Panels		Control 7	echnologies		Soffa		Essco		ge T Hall
				Programmable Logic	Controller	Mo	odicon	1	Modicon	N	Iodicon	N	lodicon
_			_			-	1711 J. Acidea	-			- Deliver -	C 1.	
							ntractors:		contractors:		ontractors:		ntractors: truction & Shoring
			_				emco		& D Steel		an Paving		no Fence
							Roofing	-	com Fence		nal Coatings le Roofing		an Paving
			-				ce Corp Ilcyon	-	C Painting		ono Fence		y Masonry
							Painting		ne Roofing t Construction		n Steel Placers		and Lining Compar
_			-				& Harper		ed Electric		Construction		and Lining Compar IA Group
			-				Steel Placers	Le			d Electric		kup Company
			_			American	DICCI FIACCIS	-			Construction		Griffin
			- 1								01.04 400001		





March 31, 2017

Mr. Malcolm Cortez, P.E. Irvine Ranch Water District 3512 Michelson Drive Irvine, CA 92612

Reference: Proposal to Provide Construction Phase Services for the Dyer Road Well Field Surge Tanks, Project Nos. 05473 & 06165

Dear Mr. Cortez:

Tetra Tech has completed the design and is currently providing bid phase services for the Dyer Road Well Field Surge Tanks Project under Purchase Order No. 529097. Our original approved budget was for \$290,000 and did not include construction support services. Variance No. 1 was approved for \$64,000 and was for replacing the PLCs, relocating the SCE transformer, designing sunshade at Well 11 and miscellaneous other items of work.

By this correspondence, Tetra Tech is requesting approval of this proposal to provide construction phase services for the Dyer Road Well Field Surge Tanks Project.

SCOPE OF WORK

The construction support services depend greatly on the Contractor's construction schedule, the adequacy of his submittals, and the amount of issues/conflicts that arise during the construction of the project. Tetra Tech does not control the amount of the submittals, RFIs or the issues that arise during the construction process. Based on the Contract Documents, the time for completion shall be within 420 calendar days (about 14 months) from the date of the Notice of Award.

Task 1 - Project Management

Services will include preparation of monthly invoices and invoice backup spreadsheets. We are assuming a duration of fourteen (14) months.

Task 2 – Project Meetings

Attend twenty (20) project meetings of two (2) hours each at IRWD and provide minutes for each meeting.

Task 3 - Contractor's Request for Information

Respond to forty (40) Request for Information. We have assumed that ten (10) of these responses will require a sketch or exhibit.

Task 4 – Minor Plan Revisions

Provide sixty (60) hours of staff time for minor plan revisions to the construction drawings.

Task 5 – Site Visits

Conduct ten (10) site visits of two (2) hours each as needed during construction.

 Tetra Tech, Inc.

 17885 Von Karman Avenue, Suite 500, Irvine, CA 92614-6213

 Tel 949.809.5000
 Fax 949.809.5010
 www.tetratech.com

Mr. Malcolm Cortez, P.E. March 31, 2017 Page 2

Task 6 - Shop Drawing Submittals

Review and respond to one hundred (100) shop drawing submittals. We have assumed that fifty (50) submittals will require a second review.

Task 7 – Record Drawings

Prepare record drawings on 24-inch by 36-inch mylars at the construction completion using Contractor's and District Inspector's red-lines. Deliver final mylars, reissued signed mylars (as needed) and AutoCAD electronic files.

BUDGET

Tetra Tech will perform the above services on a Time and Material Basis and will provide status summaries to the District each month. The following is our requested budget for the Construction Support Services:

Hourly but Not-to-Exceed Budget	\$ 126,000
Task 7 – Record Drawings	<u>\$_17,300</u>
Task 6 - Shop Drawing Submittals (100/50)	\$ 68,000
Task 5 – Site Visits (10)	\$ 3,500
Task 4 - Minor Plan Revisions (60 hours)	\$ 8,000
Task 3 - Contractor's Request for Information (40/10)	\$ 19,700
Task 2 – Project Meetings (20)	\$ 6,900
Task 1 – Project Management (14 months)	\$ 2,600

The following page provides our person-hour estimate per task for this work. The fee is based on a salary multiplier of 3.1. Tetra Tech is pleased to submit this proposal to provide the above scope of services for a not-to-exceed fee amount of \$ 126,000. It is our understanding that this work will be performed under a new Agreement for Professional Services including the corresponding new purchase order.

If you have any questions or require additional information, please do not hesitate to call.

Sincerely.

Tom Epperson, P.E. Project Manager Water, Environment & Infrastructure

TE/te P\135-09368-16001\ProjMgmt\Correspondence\Drafts\Construction Support Services Proposal.doc Attachment

Task Description							Fees		
	Senior Project Manager	Project Engineer	Designer / CADD	Construction Observer	WP	Totał Hours	Labor	Sub-Contractors Re-imbursables	TOTALS
Construction Phase Services									
Project Management (14 months)	8	0	0	0	0	8	\$2,584	\$16	\$2,600
Project Meetings (20)	0	40	0	0	0	40	\$6,600	\$300	\$6,900
Request for Information (40/10)	0	60	40	40	O	140	\$19,700	\$0	\$19,700
Minor Plan Revisions (60 hours)	0	8	o	52	o	80	\$7,978	\$24	\$8,000
Site Visits (10)	Ô	20	0	0	0	20	\$3,300	\$200	\$3,500
Shop Drawing Submittals (100/50)	16	150	280	34	8	498	\$67,942	\$58	\$68,000
Record Drawings	٥	2	10	84	2	98	\$12,480	\$4,820	\$17,300
Budget Request	24	280	330	210	10	854	\$120,582	\$5,418	\$126,000
TOTAL	24	280	330	210	10	854	\$120,582	\$5,418	\$126,000

Irvine Ranch Water District Dyer Road Well Field Surge Tanks Project Construction Phase Services Fée Proposai

C - 3

April 24, 2017 Prepared by: K. Welch Submitted by: F. Sanchez/P. Weghorst Approved by: Paul Cook *f. Corf.*

ACTION CALENDAR

AMENDMENT NO. 1 TO STOCKDALE INTEGRATED BANKING PROJECT OPERATING AGREEMENT

SUMMARY:

Rosedale-Rio Bravo Water Storage District and IRWD are jointly developing the Stockdale Integrated Water Banking Project in accordance with the Agreement for a Water Banking, Recovery and Exchange Program for the Stockdale West and Stockdale East Properties (Operating Agreement). IRWD is currently constructing recovery facilities on the Stockdale West property including connections to the Cross Valley Canal (CVC). In August 2016, the Board approved terms for and execution of an amendment to the Operating Agreement that would facilitate IRWD's purchase of one-third of the capacity in the Rosedale CVC Return Pipeline (Return Pipeline). The amendment has been prepared and expanded in scope to also provide for reimbursement of costs assessed to Rosedale by the Kern County Water Agency (KCWA) that are attributable to the construction of the CVC connections at the Stockdale West property. Staff recommends that the Board authorize the General Manager to execute Amendment No. 1 to the Operating Agreement, subject to non-substantive changes or to substantive changes as approved by the Supply Reliability Programs (SRP) Committee.

BACKGROUND:

In 2010, IRWD purchased the Stockdale West property located west of the Strand Ranch to expand IRWD's water banking projects. In 2015, Rosedale certified and IRWD approved the Stockdale Integrated Banking Project Final Environmental Impact Report (EIR). The EIR provides for the development of the IRWD Stockdale West and the Rosedale Stockdale East properties to allow both agencies to utilize available storage in the Kern River Fan Area through the construction and operation of recharge and recovery facilities. The project will integrate the developed capacities and facilities into the Rosedale Conjunctive Use Program and will provide dry year water supply reliability for IRWD customers.

Project Operating Agreement:

On February 4, 2016, IRWD and Rosedale executed the Operating Agreement that specifies terms for the development and operation of a long-term water banking and exchange program on the Stockdale West and East properties. The Operating Agreement provides for IRWD and Rosedale to each pay for the design and construction of water banking facilities on their own properties.

Construction of Facilities:

IRWD constructed recharge facilities on the Stockdale West Ranch in 2010 and these facilities are fully operational. Currently, IRWD is constructing recovery facilities on the Stockdale West property including three wells, pipelines and connections to the CVC. The connections are

Action Calendar: Amendment No. 1 to Stockdale Integrated Banking Project Operating Agreement April 24, 2017 Page 2

comprised of a turn-out from the CVC to the recharge basins that is shown on Exhibit "A" and a pipeline connection from the wells on the project to the Return Pipeline that is shown in Exhibit "B". Construction of the connection to the Return Pipeline is now complete and was facilitated through a license agreement where IRWD's future use of the Return Pipeline is subject to execution of an amendment to the Operating Agreement that will facilitate IRWD purchasing one-third of the reserved capacity in the Return Pipeline.

Previous Approval of Capacity Purchase:

In August 2016, the Board approved terms for IRWD to acquire one-third of the capacity in the Return Pipeline for \$201,000 and authorized staff to work with Rosedale to develop and execute an amendment to the Operating Agreement to purchase the capacity rights in accordance with the approved terms. Since that approval, staff has identified a need to expand the amendment to allow IRWD to reimburse Rosedale for costs associated with the construction of the CVC turn-out to the Stockdale West Ranch.

Reimbursement of Costs to Rosedale:

Rosedale is a member agency of KCWA, which owns and operates the CVC and approves construction of all CVC connections. During the design process for the Stockdale Recovery Facilities Project, Rosedale, on behalf of IRWD, entered into an agreement with KCWA for the construction of the Stockdale West CVC turnout structure. Among other things, the agreement between Rosedale and KCWA required that Rosedale pay all costs incurred by KCWA related to the Stockdale West CVC turnout. Subsequently, it was determined that the Operating Agreement did not specifically provide for IRWD to reimburse Rosedale for KCWA's costs with respect to the proposed Stockdale West CVC turnout. A Memorandum of Understanding (MOU) was developed as a result of this determination.

Memorandum of Understanding:

In October 2016, IRWD and Rosedale executed an MOU that established that it was the parties' intent that the "Stockdale West Facilities," as defined in the Operating Agreement, include the Stockdale West CVC turn-out and turn-in structures. The MOU facilitated the parties working together in the preparation of an amendment to the Operating Agreement that would incorporate the missing language.

Amendment No. 1 to Operating Agreement:

IRWD's legal counsel prepared Amendment No. 1 to the Operating Agreement, included as Exhibit "C", that memorializes the reimbursement terms established in the MOU and that provides for IRWD's acquisition of capacity rights in the Return Pipeline. Specifically, the amendment modifies the Operating Agreement to allow for:

• IRWD capital cost participation in the amount of \$201,000 to purchase one-third of the capacity in the Rosedale CVC Return Pipeline, and

Action Calendar: Amendment No. 1 to Stockdale Integrated Banking Project Operating Agreement April 24, 2017 Page 3

• IRWD reimbursement to Rosedale for IRWD's share of costs associated with the construction of the CVC turn-out to the Stockdale West Ranch recharge facilities.

The proposed Amendment No. 1 has been reviewed by Rosedale and their comments have been incorporated into the document. Staff recommends that the Board authorize the General Manager to execute Amendment No. 1 to the Operating Agreement, subject to non-substantive changes or to substantive changes as approved by the SRP Committee.

FISCAL IMPACTS:

Project 03766 is included in the FY 2016-17 Capital Budget to provide for the construction of the Stockdale West Recovery Facilities. Sufficient funds exist to acquire capacity rights in the Rosedale CVC Return Pipeline for \$201,000 as well as to reimburse Rosedale for costs assessed to Rosedale by KCWA that are attributable to the construction of the Stockdale West turn-out.

ENVIRONMENTAL COMPLIANCE:

This project is subject to the California Environmental Quality Act (CEQA). In compliance with CEQA, the California Public Resources Code Section 21000 et. seq., and per the California CEQA Guidelines in the Code of Regulations, Title 14, Division 6, Chapter 3, Rosedale as lead agency, filed a Notice of Determination with the County of Kern on December 8, 2015, and with the California State Clearinghouse on December 9, 2015, for the Stockdale Integrated Banking Project Final Environmental Impact Report. IRWD, as a Responsible Agency, filed a Notice of Determination with the County of Kern on December 14, 2015, with the California State Clearinghouse on December 14, 2015, with the California State Clearinghouse on December 14, 2015, with the California State Clearinghouse on December 14, 2015, with the California State Clearinghouse on December 14, 2015, with the California State Clearinghouse on December 15, 2015, and with the County of Kern on December 21, 2015.

COMMITTEE STATUS:

This item was reviewed by the Supply Reliability Programs Committee on April 20, 2017.

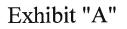
RECOMMENDATION:

THAT THE BOARD AUTHORIZE THE GENERAL MANAGER TO EXECUTE AMENDMENT NO. 1 TO THE AGREEMENT FOR A WATER BANKING, RECOVERY AND EXCHANGE PROGRAM FOR THE STOCKDALE WEST AND STOCKDALE EAST PROPERTIES, SUBJECT TO NO-SUBSTANTIVE CHANGES OR TO SUBSTANTIVE CHANGES AS APPROVED BY THE SUPPLY RELIABILITY PROGRAMS COMMITTEE.

LIST OF EXHIBITS:

- Exhibit "A" Cross Valley Canal Turn-out from the Stockdale West Ranch
- Exhibit "B" Connection to the Rosedale Cross Valley Canal Return Pipeline

Exhibit "C" – Amendment No. 1 to the Agreement for a Water Banking, Recovery and Exchange Program for the Stockdale West and Stockdale East Properties



Cross Valley Canal Turnout to Stockdale West Ranch

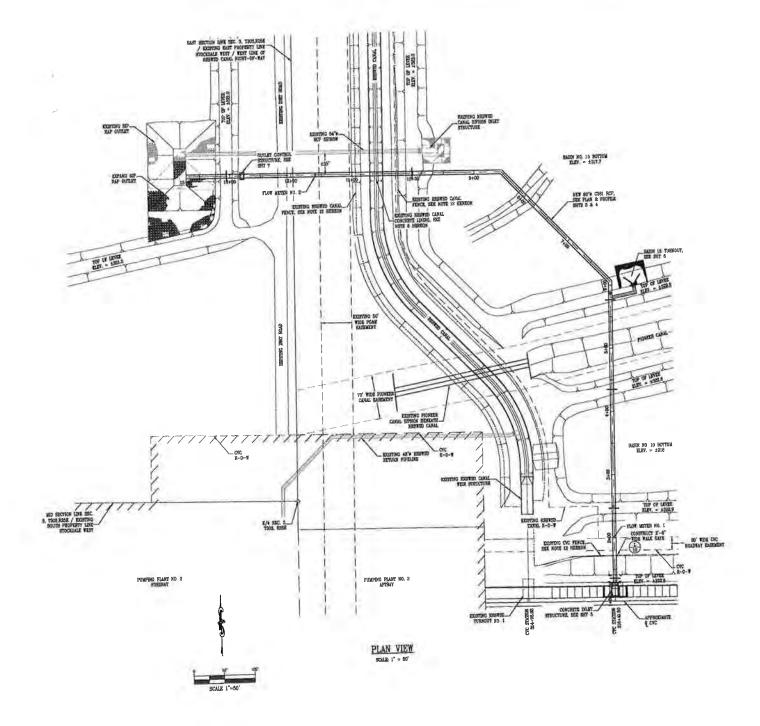


Exhibit "B"

Connection to Rosedale Cross Valley Canal Return Pipeline

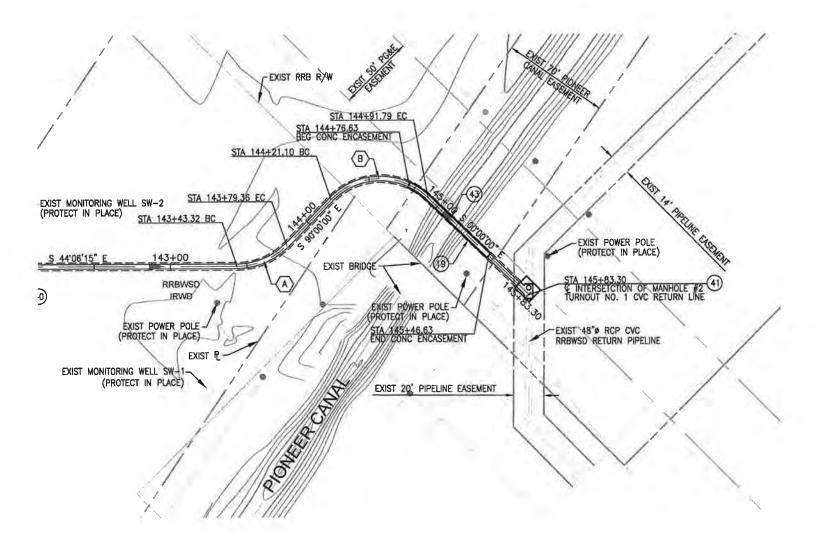


EXHIBIT "C"

AMENDMENT NO. 1 to

AGREEMENT ROSEDALE-RIO BRAVO WATER STORAGE DISTRICT AND IRVINE RANCH WATER DISTRICT FOR A WATER BANKING AND EXCHANGE PROGRAM [Stockdale West and Stockdale East Properties]

This Amendment ("Amendment") is executed by the Parties on ______, 2016, to amend the below-recited agreement (Water Banking Agreement).

RECITALS:

A. The Parties entered into the agreement between IRWD and Rosedale entitled Agreement – Rosedale-Rio Bravo Water Storage District and Irvine Ranch Water District for a Water Banking, Recovery and Exchange Program (Stockdale West and Stockdale East Properties), including any mutually agreeable extensions, with an effective date of February 4, 2016 ("Water Banking Agreement"). Capitalized terms used herein shall have the meanings ascribed hereto in the Water Banking Agreement.

B. In connection with the use of the Stockdale West Property under the Water Banking Agreement, the parties have agreed to enter into a "Pipeline License Agreement For Connection Into And Use Of District's CVC Turnout No. 1 CVC Return Line Kern County APN: 160-020-04" (the "License").

C. Rosedale-Rio Bravo Water Storage District ("RRB") constructed the Return Line, defined below, as described in the Project EIR, without cost participation by Irvine Ranch Water District ("IRWD"). The Return Line is depicted in Exhibit "A" hereto.

D. Prior to the effectiveness of the License, the Parties desire to set forth terms for IRWD's capital cost reimbursement for, and priority rights in, the Return Line, proportional to the capacity therein that will be allocated to IRWD for use with IRWD's wells on its Stockdale West property and future approved IRWD projects.

E. The Parties have determined that as payment for its proportional share of RRB's capital cost of the Return Pipeline, IRWD shall pay to RRB the amount \$201,000, agreed by the Parties to represent one-third of RRB's capital cost for the design and construction of the Return Pipeline.

F. The Parties intend that upon payment of the proportional share of the Return Pipeline to RRB, IRWD shall receive first priority to the use of one-third of the Return Pipeline's permitted 80 cubic feet per second ("cfs") of capacity (~26.6 cfs) and one-third of the Return Pipeline's unpermitted 120 cfs of capacity (~40 cfs; total of 33 1/3 % or 66.6 cfs of permitted and unpermitted) for IRWD's use in conveying water from IRWD's Stockdale West return facilities and future approved IRWD projects, subject to permitting as to the use of currently unpermitted capacity.

G. IRWD is installing the CVC Connections, defined herein, as part of the Stockdale West project. In connection with the installation of the CVC Connections, RRB has or will incur KCWA charges.

H. The Effective date of this Amendment ("Effective Date") shall be the date it is executed by the second Party to execute it.

AMENDMENT

- 1. The Water Banking Agreement is amended as provided below, for the purpose of (1) setting forth the capital cost participation, priority use rights and operation of the Return Line as part of the Stockdale West Facilities and (2) setting forth IRWD's obligation to pay and reimburse RRB for IRWD's share of all costs, including KCWA charges, attributable to the construction of the CVC Connections as part of the Stockdale West Facilities. Provisions of the Water Banking Agreement will apply to the Return Line and the CVC Connections except as provided otherwise in this Amendment No. 1.
- 2. Subparagraph 1.B of the Water Banking Agreement is amended to read as follows:

B. Stockdale West Property. The Stockdale West property will be developed for recharge by constructing recharge basins of varying shape, size, and depth, with berms, in, over and upon up to approximately 265 acres (or 82%) of the Stockdale West property. The Stockdale West Property will be developed for recovery by constructing wells the number and location of which will be determined based on modeling of subsurface conditions at the site. The facilities constructed on the Stockdale West property are herein referred to as "Stockdale West Facilities". The Stockdale West Facilities shall include, but are not limited to, the CVC Turnout located approximately 125 feet east of the existing RRB Turnout No. 1 in Pool 3 of the CVC in the northern portion of the Strand Ranch Integrated Banking Project, and the CVC Turn-in located primarily on the Stockdale West property and connecting to the Return Line, defined

below (collectively, the CVC Turnout and CVC Turn-in are defined as the "CVC Connections").

3. Subparagraph 1.E is added to the Water Banking Agreement, to read as follows:

E. Return Line. The Project Facilities and the Stockdale West Facilities will also include IRWD's connection to and participation in a one third share of the permitted and unpermitted (by KCWA) capacity ($66\frac{2}{3}$ cfs of 200 cfs) of the CVC Turnout No. 1 CVC Return Line (the "Return Line"). On or prior to the Effective Date of this Amendment, IRWD shall pay to Rosedale the amount of \$201,000, agreed by the parties to represent one-third of Rosedale's capital cost for the design and construction of the Return Line.

4. Subparagraph 2.A.(1) is amended to read as follows:

A. Priority Rights/Unused Capacity. Except as provided in Section 2.B. below:

(1) IRWD shall have the priority right to use all recharge and recovery capacity of the Stockdale West Facilities for Project purposes. This shall include the IRWD one-third share of the permitted and unpermitted (by KCWA) capacity of <u>RRB's Return Line (66</u> $\frac{2}{3}$ cfs of 200 cfs). More particularly, IRWD shall have a priority right to the use of one-third of the Return Pipeline's permitted 80 cubic feet per second ("cfs") of capacity (~26.6 cfs) and one-third of the Return Pipeline's unpermitted 120 cfs of capacity (~40 cfs). RRB shall have the right to use any and all recharge and recovery capacity of the Stockdale West Facilities, including the Return Line, when not being used by IRWD. It is understood that rights to use capacity not permitted by KCWA will not be effective until such permitting occurs.

5. Subparagraph 4.C is added to the Water Banking Agreement, to read as follows:

C. Reimbursement of KCWA Charges Relating to Construction of CVC Connections. IRWD agrees to pay and reimburse RRB for IRWD's share of all costs, including KCWA charges, attributable to the construction of the CVC Connections, including costs and liability incurred by RRB pursuant to the Agreement Between the Kern County Water Agency and Rosedale-Rio Bravo Water Storage District For Construction, Operation, and Maintenance of Stockdale West Turnout, a Permanent Turnout Within the Cross Valley Canal Right Of Way (CVC # 15001), dated December 10, 2015.

6. The License shall become effective on the Effective Date.

 IRWD shall pay OME&R costs with respect to its use of the Return Line, as provided in Section 9.E of Water Banking Agreement. IRWD shall not be charged for any additional administrative or other costs with respect to the Return Line, except as expressly provided in this Amendment No. 1.

IN WITNESS WHEREOF, each Party has executed this Agreement on the date set forth below opposite its signature, said Agreement to be effective on the later of the two dates, i.e., when both Parties have signed this Agreement (the "Effective Date").

Date: _____

IRVINE RANCH WATER DISTRICT

By:_____

Title: _____

Date: _____

ROSEDALE-RIO BRAVO WATER STORAGE DISTRICT

By:		
By:	 	

C-4



