Exhibit "D"



1

CONNECTION FEES AND PROPERTY TAXES FY 2023-24 AND 2024-25

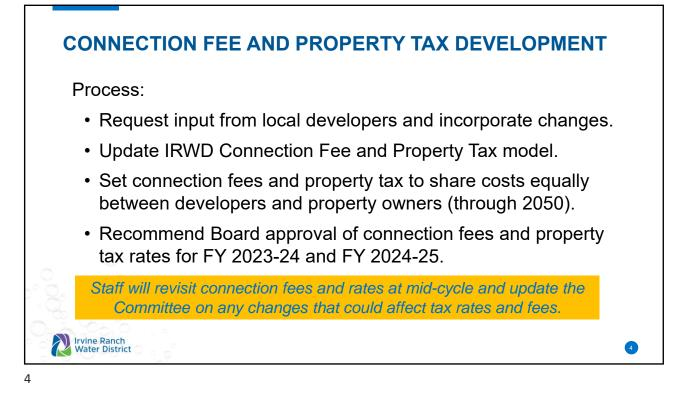
Presentation Agenda:

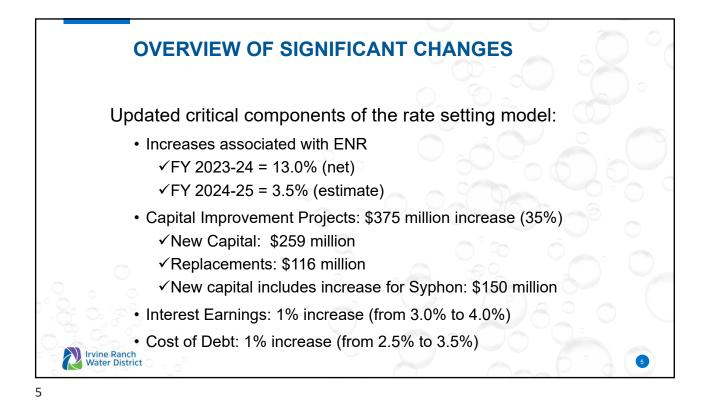
- Connection Fee and Tax Rate Development
- Overview of Significant Changes
- Proposed Connection Fees
- Proposed Property Taxes
- Staff Recommendation







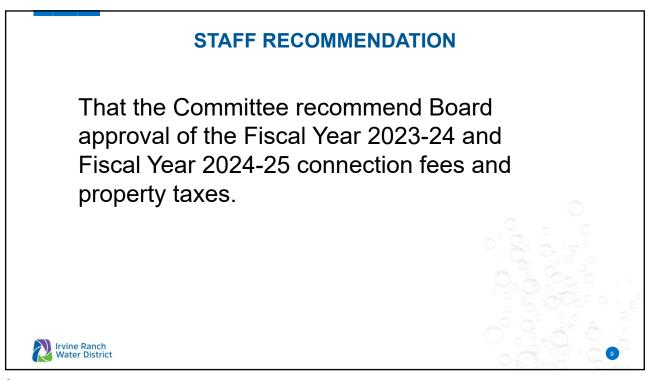






Improvement District	FY 2022-23	FY 2023-24	FY 2024-25
112/212	\$6,426	\$7,711	\$7,981
113/213	\$9,219	\$10,417	\$10,781
125/225	\$6,198	\$8,058	\$8,341
153/253	\$3,145	\$3,554	\$3,678
185/285	\$5,200	\$6,932	\$7,175
188/288	\$4,582	\$5,177	\$5,358

Improvement	FY	FY	FY
District	2022-23	2023-24	2024-25
112/212	\$ 0.0475	\$ 0.0475	\$0.0475
113/213	\$ 0.0990	\$ 0.0990	\$ 0.0990
125/225/240	\$ 0.0280	\$ 0.0280	\$ 0.0280
153/253	\$ 0.0220	\$0.0220	\$0.0220
185/285	\$ 0.0218	\$0.0218	\$ 0.0218
188/288	\$ 0.0394	\$0.0394	\$ 0.0394



Note: This page is intentionally left blank.